

# Global Free Fall Sensor Market Growth 2024-2030

https://marketpublishers.com/r/G72DF2C39B35EN.html

Date: June 2024

Pages: 121

Price: US\$ 3,660.00 (Single User License)

ID: G72DF2C39B35EN

## **Abstracts**

The report requires updating with new data and is sent in 48 hours after order is placed.

According to our LPI (LP Information) latest study, the global Free Fall Sensor market size was valued at US\$ million in 2023. With growing demand in downstream market, the Free Fall Sensor is forecast to a readjusted size of US\$ million by 2030 with a CAGR of % during review period.

The research report highlights the growth potential of the global Free Fall Sensor market. Free Fall Sensor are expected to show stable growth in the future market. However, product differentiation, reducing costs, and supply chain optimization remain crucial for the widespread adoption of Free Fall Sensor. Market players need to invest in research and development, forge strategic partnerships, and align their offerings with evolving consumer preferences to capitalize on the immense opportunities presented by the Free Fall Sensor market.

Free fall sensor is used to detect the same and can be integrated into any device to alert or monitor the free fall of that object.

#### Key Features:

The report on Free Fall Sensor market reflects various aspects and provide valuable insights into the industry.

Market Size and Growth: The research report provide an overview of the current size and growth of the Free Fall Sensor market. It may include historical data, market segmentation by Type (e.g., Automatic Fall Detection, Manual Fall Detection), and regional breakdowns.



Market Drivers and Challenges: The report can identify and analyse the factors driving the growth of the Free Fall Sensor market, such as government regulations, environmental concerns, technological advancements, and changing consumer preferences. It can also highlight the challenges faced by the industry, including infrastructure limitations, range anxiety, and high upfront costs.

Competitive Landscape: The research report provides analysis of the competitive landscape within the Free Fall Sensor market. It includes profiles of key players, their market share, strategies, and product offerings. The report can also highlight emerging players and their potential impact on the market.

Technological Developments: The research report can delve into the latest technological developments in the Free Fall Sensor industry. This include advancements in Free Fall Sensor technology, Free Fall Sensor new entrants, Free Fall Sensor new investment, and other innovations that are shaping the future of Free Fall Sensor.

Downstream Procumbent Preference: The report can shed light on customer procumbent behaviour and adoption trends in the Free Fall Sensor market. It includes factors influencing customer 'purchasing decisions, preferences for Free Fall Sensor product.

Government Policies and Incentives: The research report analyse the impact of government policies and incentives on the Free Fall Sensor market. This may include an assessment of regulatory frameworks, subsidies, tax incentives, and other measures aimed at promoting Free Fall Sensor market. The report also evaluates the effectiveness of these policies in driving market growth.

Environmental Impact and Sustainability: The research report assess the environmental impact and sustainability aspects of the Free Fall Sensor market.

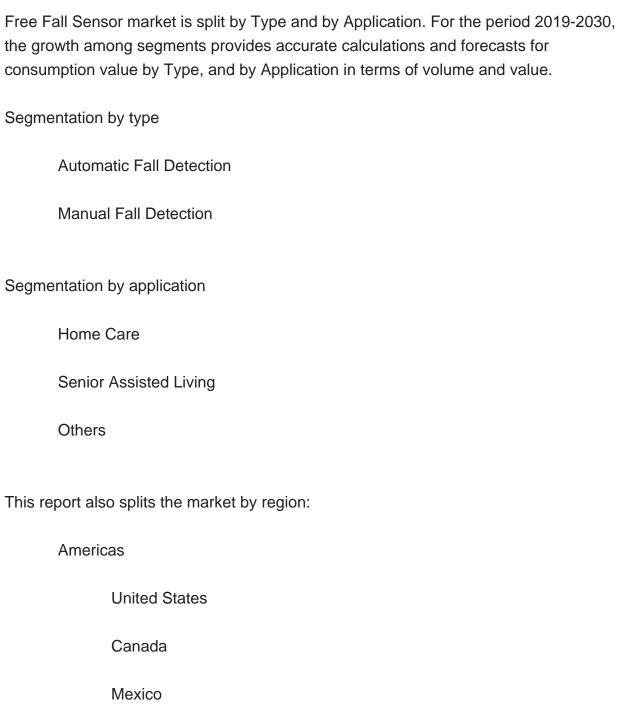
Market Forecasts and Future Outlook: Based on the analysis conducted, the research report provide market forecasts and outlook for the Free Fall Sensor industry. This includes projections of market size, growth rates, regional trends, and predictions on technological advancements and policy developments.

Recommendations and Opportunities: The report conclude with recommendations for industry stakeholders, policymakers, and investors. It highlights potential opportunities for market players to capitalize on emerging trends, overcome challenges, and



contribute to the growth and development of the Free Fall Sensor market.

Market Segmentation:

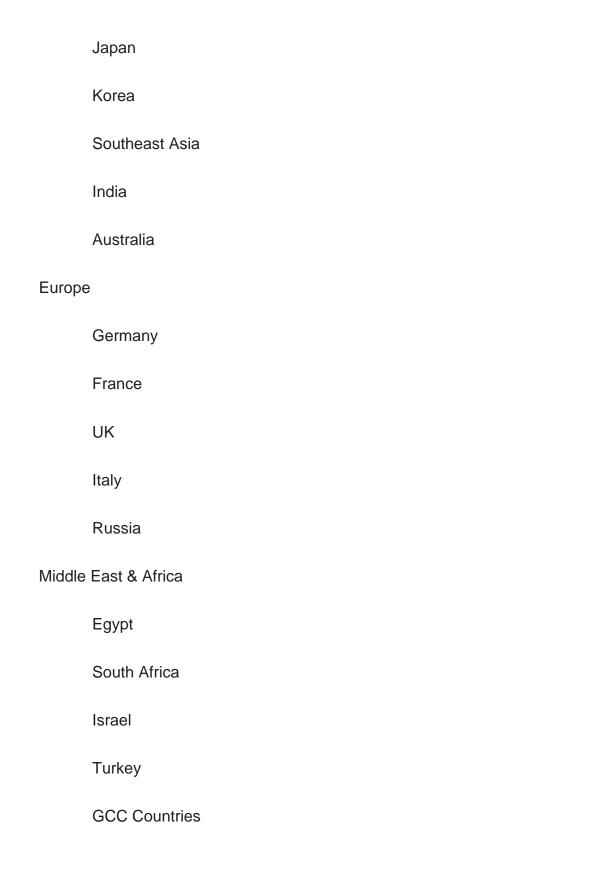


**APAC** 

China

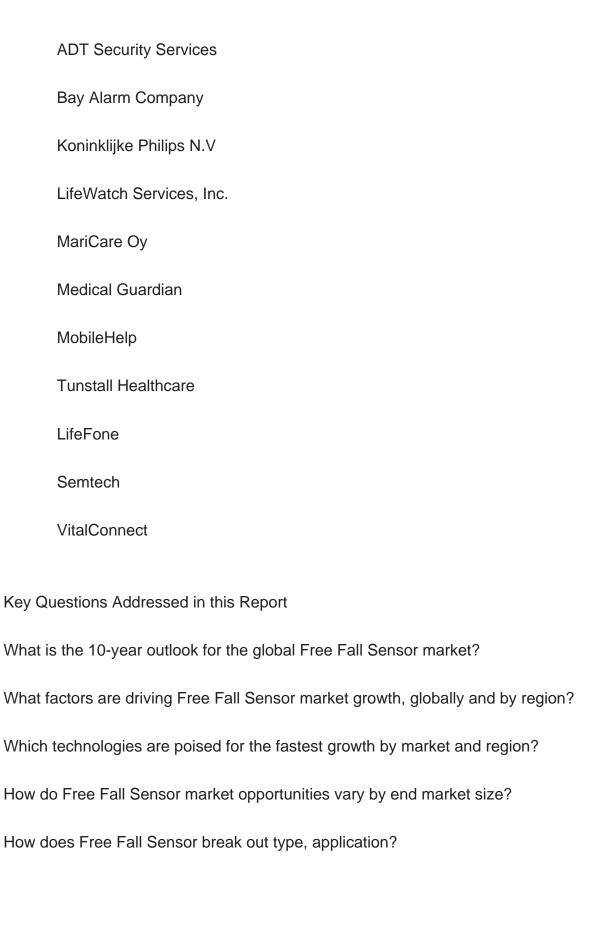
Brazil





The below companies that are profiled have been selected based on inputs gathered from primary experts and analyzing the company's coverage, product portfolio, its market penetration.







## **Contents**

#### 1 SCOPE OF THE REPORT

- 1.1 Market Introduction
- 1.2 Years Considered
- 1.3 Research Objectives
- 1.4 Market Research Methodology
- 1.5 Research Process and Data Source
- 1.6 Economic Indicators
- 1.7 Currency Considered
- 1.8 Market Estimation Caveats

#### 2 EXECUTIVE SUMMARY

- 2.1 World Market Overview
  - 2.1.1 Global Free Fall Sensor Annual Sales 2019-2030
- 2.1.2 World Current & Future Analysis for Free Fall Sensor by Geographic Region, 2019, 2023 & 2030
- 2.1.3 World Current & Future Analysis for Free Fall Sensor by Country/Region, 2019, 2023 & 2030
- 2.2 Free Fall Sensor Segment by Type
  - 2.2.1 Automatic Fall Detection
  - 2.2.2 Manual Fall Detection
- 2.3 Free Fall Sensor Sales by Type
  - 2.3.1 Global Free Fall Sensor Sales Market Share by Type (2019-2024)
  - 2.3.2 Global Free Fall Sensor Revenue and Market Share by Type (2019-2024)
  - 2.3.3 Global Free Fall Sensor Sale Price by Type (2019-2024)
- 2.4 Free Fall Sensor Segment by Application
  - 2.4.1 Home Care
  - 2.4.2 Senior Assisted Living
  - 2.4.3 Others
- 2.5 Free Fall Sensor Sales by Application
  - 2.5.1 Global Free Fall Sensor Sale Market Share by Application (2019-2024)
  - 2.5.2 Global Free Fall Sensor Revenue and Market Share by Application (2019-2024)
  - 2.5.3 Global Free Fall Sensor Sale Price by Application (2019-2024)

#### 3 GLOBAL FREE FALL SENSOR BY COMPANY



- 3.1 Global Free Fall Sensor Breakdown Data by Company
  - 3.1.1 Global Free Fall Sensor Annual Sales by Company (2019-2024)
  - 3.1.2 Global Free Fall Sensor Sales Market Share by Company (2019-2024)
- 3.2 Global Free Fall Sensor Annual Revenue by Company (2019-2024)
  - 3.2.1 Global Free Fall Sensor Revenue by Company (2019-2024)
  - 3.2.2 Global Free Fall Sensor Revenue Market Share by Company (2019-2024)
- 3.3 Global Free Fall Sensor Sale Price by Company
- 3.4 Key Manufacturers Free Fall Sensor Producing Area Distribution, Sales Area, Product Type
  - 3.4.1 Key Manufacturers Free Fall Sensor Product Location Distribution
  - 3.4.2 Players Free Fall Sensor Products Offered
- 3.5 Market Concentration Rate Analysis
  - 3.5.1 Competition Landscape Analysis
  - 3.5.2 Concentration Ratio (CR3, CR5 and CR10) & (2019-2024)
- 3.6 New Products and Potential Entrants
- 3.7 Mergers & Acquisitions, Expansion

# 4 WORLD HISTORIC REVIEW FOR FREE FALL SENSOR BY GEOGRAPHIC REGION

- 4.1 World Historic Free Fall Sensor Market Size by Geographic Region (2019-2024)
- 4.1.1 Global Free Fall Sensor Annual Sales by Geographic Region (2019-2024)
- 4.1.2 Global Free Fall Sensor Annual Revenue by Geographic Region (2019-2024)
- 4.2 World Historic Free Fall Sensor Market Size by Country/Region (2019-2024)
  - 4.2.1 Global Free Fall Sensor Annual Sales by Country/Region (2019-2024)
- 4.2.2 Global Free Fall Sensor Annual Revenue by Country/Region (2019-2024)
- 4.3 Americas Free Fall Sensor Sales Growth
- 4.4 APAC Free Fall Sensor Sales Growth
- 4.5 Europe Free Fall Sensor Sales Growth
- 4.6 Middle East & Africa Free Fall Sensor Sales Growth

#### **5 AMERICAS**

- 5.1 Americas Free Fall Sensor Sales by Country
  - 5.1.1 Americas Free Fall Sensor Sales by Country (2019-2024)
  - 5.1.2 Americas Free Fall Sensor Revenue by Country (2019-2024)
- 5.2 Americas Free Fall Sensor Sales by Type
- 5.3 Americas Free Fall Sensor Sales by Application
- 5.4 United States



- 5.5 Canada
- 5.6 Mexico
- 5.7 Brazil

#### 6 APAC

- 6.1 APAC Free Fall Sensor Sales by Region
  - 6.1.1 APAC Free Fall Sensor Sales by Region (2019-2024)
  - 6.1.2 APAC Free Fall Sensor Revenue by Region (2019-2024)
- 6.2 APAC Free Fall Sensor Sales by Type
- 6.3 APAC Free Fall Sensor Sales by Application
- 6.4 China
- 6.5 Japan
- 6.6 South Korea
- 6.7 Southeast Asia
- 6.8 India
- 6.9 Australia
- 6.10 China Taiwan

#### **7 EUROPE**

- 7.1 Europe Free Fall Sensor by Country
  - 7.1.1 Europe Free Fall Sensor Sales by Country (2019-2024)
  - 7.1.2 Europe Free Fall Sensor Revenue by Country (2019-2024)
- 7.2 Europe Free Fall Sensor Sales by Type
- 7.3 Europe Free Fall Sensor Sales by Application
- 7.4 Germany
- 7.5 France
- 7.6 UK
- 7.7 Italy
- 7.8 Russia

#### **8 MIDDLE EAST & AFRICA**

- 8.1 Middle East & Africa Free Fall Sensor by Country
  - 8.1.1 Middle East & Africa Free Fall Sensor Sales by Country (2019-2024)
  - 8.1.2 Middle East & Africa Free Fall Sensor Revenue by Country (2019-2024)
- 8.2 Middle East & Africa Free Fall Sensor Sales by Type
- 8.3 Middle East & Africa Free Fall Sensor Sales by Application



- 8.4 Egypt
- 8.5 South Africa
- 8.6 Israel
- 8.7 Turkey
- 8.8 GCC Countries

### 9 MARKET DRIVERS, CHALLENGES AND TRENDS

- 9.1 Market Drivers & Growth Opportunities
- 9.2 Market Challenges & Risks
- 9.3 Industry Trends

#### 10 MANUFACTURING COST STRUCTURE ANALYSIS

- 10.1 Raw Material and Suppliers
- 10.2 Manufacturing Cost Structure Analysis of Free Fall Sensor
- 10.3 Manufacturing Process Analysis of Free Fall Sensor
- 10.4 Industry Chain Structure of Free Fall Sensor

#### 11 MARKETING, DISTRIBUTORS AND CUSTOMER

- 11.1 Sales Channel
  - 11.1.1 Direct Channels
  - 11.1.2 Indirect Channels
- 11.2 Free Fall Sensor Distributors
- 11.3 Free Fall Sensor Customer

# 12 WORLD FORECAST REVIEW FOR FREE FALL SENSOR BY GEOGRAPHIC REGION

- 12.1 Global Free Fall Sensor Market Size Forecast by Region
  - 12.1.1 Global Free Fall Sensor Forecast by Region (2025-2030)
- 12.1.2 Global Free Fall Sensor Annual Revenue Forecast by Region (2025-2030)
- 12.2 Americas Forecast by Country
- 12.3 APAC Forecast by Region
- 12.4 Europe Forecast by Country
- 12.5 Middle East & Africa Forecast by Country
- 12.6 Global Free Fall Sensor Forecast by Type
- 12.7 Global Free Fall Sensor Forecast by Application



#### 13 KEY PLAYERS ANALYSIS

- 13.1 ADT Security Services
  - 13.1.1 ADT Security Services Company Information
- 13.1.2 ADT Security Services Free Fall Sensor Product Portfolios and Specifications
- 13.1.3 ADT Security Services Free Fall Sensor Sales, Revenue, Price and Gross Margin (2019-2024)
  - 13.1.4 ADT Security Services Main Business Overview
  - 13.1.5 ADT Security Services Latest Developments
- 13.2 Bay Alarm Company
- 13.2.1 Bay Alarm Company Company Information
- 13.2.2 Bay Alarm Company Free Fall Sensor Product Portfolios and Specifications
- 13.2.3 Bay Alarm Company Free Fall Sensor Sales, Revenue, Price and Gross Margin (2019-2024)
  - 13.2.4 Bay Alarm Company Main Business Overview
  - 13.2.5 Bay Alarm Company Latest Developments
- 13.3 Koninklijke Philips N.V
  - 13.3.1 Koninklijke Philips N.V Company Information
  - 13.3.2 Koninklijke Philips N.V Free Fall Sensor Product Portfolios and Specifications
- 13.3.3 Koninklijke Philips N.V Free Fall Sensor Sales, Revenue, Price and Gross Margin (2019-2024)
  - 13.3.4 Koninklijke Philips N.V Main Business Overview
  - 13.3.5 Koninklijke Philips N.V Latest Developments
- 13.4 LifeWatch Services, Inc.
  - 13.4.1 LifeWatch Services, Inc. Company Information
  - 13.4.2 LifeWatch Services, Inc. Free Fall Sensor Product Portfolios and Specifications
- 13.4.3 LifeWatch Services, Inc. Free Fall Sensor Sales, Revenue, Price and Gross Margin (2019-2024)
  - 13.4.4 LifeWatch Services, Inc. Main Business Overview
  - 13.4.5 LifeWatch Services, Inc. Latest Developments
- 13.5 MariCare Oy
  - 13.5.1 MariCare Oy Company Information
  - 13.5.2 MariCare Oy Free Fall Sensor Product Portfolios and Specifications
- 13.5.3 MariCare Oy Free Fall Sensor Sales, Revenue, Price and Gross Margin (2019-2024)
  - 13.5.4 MariCare Oy Main Business Overview
  - 13.5.5 MariCare Oy Latest Developments
- 13.6 Medical Guardian



- 13.6.1 Medical Guardian Company Information
- 13.6.2 Medical Guardian Free Fall Sensor Product Portfolios and Specifications
- 13.6.3 Medical Guardian Free Fall Sensor Sales, Revenue, Price and Gross Margin (2019-2024)
  - 13.6.4 Medical Guardian Main Business Overview
  - 13.6.5 Medical Guardian Latest Developments
- 13.7 MobileHelp
  - 13.7.1 MobileHelp Company Information
  - 13.7.2 MobileHelp Free Fall Sensor Product Portfolios and Specifications
- 13.7.3 MobileHelp Free Fall Sensor Sales, Revenue, Price and Gross Margin (2019-2024)
  - 13.7.4 MobileHelp Main Business Overview
  - 13.7.5 MobileHelp Latest Developments
- 13.8 Tunstall Healthcare
  - 13.8.1 Tunstall Healthcare Company Information
- 13.8.2 Tunstall Healthcare Free Fall Sensor Product Portfolios and Specifications
- 13.8.3 Tunstall Healthcare Free Fall Sensor Sales, Revenue, Price and Gross Margin (2019-2024)
  - 13.8.4 Tunstall Healthcare Main Business Overview
  - 13.8.5 Tunstall Healthcare Latest Developments
- 13.9 LifeFone
  - 13.9.1 LifeFone Company Information
  - 13.9.2 LifeFone Free Fall Sensor Product Portfolios and Specifications
- 13.9.3 LifeFone Free Fall Sensor Sales, Revenue, Price and Gross Margin (2019-2024)
  - 13.9.4 LifeFone Main Business Overview
  - 13.9.5 LifeFone Latest Developments
- 13.10 Semtech
  - 13.10.1 Semtech Company Information
  - 13.10.2 Semtech Free Fall Sensor Product Portfolios and Specifications
- 13.10.3 Semtech Free Fall Sensor Sales, Revenue, Price and Gross Margin (2019-2024)
  - 13.10.4 Semtech Main Business Overview
  - 13.10.5 Semtech Latest Developments
- 13.11 VitalConnect
  - 13.11.1 VitalConnect Company Information
  - 13.11.2 VitalConnect Free Fall Sensor Product Portfolios and Specifications
- 13.11.3 VitalConnect Free Fall Sensor Sales, Revenue, Price and Gross Margin (2019-2024)



13.11.4 VitalConnect Main Business Overview13.11.5 VitalConnect Latest Developments

### 14 RESEARCH FINDINGS AND CONCLUSION



## **List Of Tables**

#### LIST OF TABLES

- Table 1. Free Fall Sensor Annual Sales CAGR by Geographic Region (2019, 2023 & 2030) & (\$ millions)
- Table 2. Free Fall Sensor Annual Sales CAGR by Country/Region (2019, 2023 & 2030) & (\$ millions)
- Table 3. Major Players of Automatic Fall Detection
- Table 4. Major Players of Manual Fall Detection
- Table 5. Global Free Fall Sensor Sales by Type (2019-2024) & (K Units)
- Table 6. Global Free Fall Sensor Sales Market Share by Type (2019-2024)
- Table 7. Global Free Fall Sensor Revenue by Type (2019-2024) & (\$ million)
- Table 8. Global Free Fall Sensor Revenue Market Share by Type (2019-2024)
- Table 9. Global Free Fall Sensor Sale Price by Type (2019-2024) & (US\$/Unit)
- Table 10. Global Free Fall Sensor Sales by Application (2019-2024) & (K Units)
- Table 11. Global Free Fall Sensor Sales Market Share by Application (2019-2024)
- Table 12. Global Free Fall Sensor Revenue by Application (2019-2024)
- Table 13. Global Free Fall Sensor Revenue Market Share by Application (2019-2024)
- Table 14. Global Free Fall Sensor Sale Price by Application (2019-2024) & (US\$/Unit)
- Table 15. Global Free Fall Sensor Sales by Company (2019-2024) & (K Units)
- Table 16. Global Free Fall Sensor Sales Market Share by Company (2019-2024)
- Table 17. Global Free Fall Sensor Revenue by Company (2019-2024) (\$ Millions)
- Table 18. Global Free Fall Sensor Revenue Market Share by Company (2019-2024)
- Table 19. Global Free Fall Sensor Sale Price by Company (2019-2024) & (US\$/Unit)
- Table 20. Key Manufacturers Free Fall Sensor Producing Area Distribution and Sales Area
- Table 21. Players Free Fall Sensor Products Offered
- Table 22. Free Fall Sensor Concentration Ratio (CR3, CR5 and CR10) & (2019-2024)
- Table 23. New Products and Potential Entrants
- Table 24. Mergers & Acquisitions, Expansion
- Table 25. Global Free Fall Sensor Sales by Geographic Region (2019-2024) & (K Units)
- Table 26. Global Free Fall Sensor Sales Market Share Geographic Region (2019-2024)
- Table 27. Global Free Fall Sensor Revenue by Geographic Region (2019-2024) & (\$ millions)
- Table 28. Global Free Fall Sensor Revenue Market Share by Geographic Region (2019-2024)
- Table 29. Global Free Fall Sensor Sales by Country/Region (2019-2024) & (K Units)
- Table 30. Global Free Fall Sensor Sales Market Share by Country/Region (2019-2024)



- Table 31. Global Free Fall Sensor Revenue by Country/Region (2019-2024) & (\$ millions)
- Table 32. Global Free Fall Sensor Revenue Market Share by Country/Region (2019-2024)
- Table 33. Americas Free Fall Sensor Sales by Country (2019-2024) & (K Units)
- Table 34. Americas Free Fall Sensor Sales Market Share by Country (2019-2024)
- Table 35. Americas Free Fall Sensor Revenue by Country (2019-2024) & (\$ Millions)
- Table 36. Americas Free Fall Sensor Revenue Market Share by Country (2019-2024)
- Table 37. Americas Free Fall Sensor Sales by Type (2019-2024) & (K Units)
- Table 38. Americas Free Fall Sensor Sales by Application (2019-2024) & (K Units)
- Table 39. APAC Free Fall Sensor Sales by Region (2019-2024) & (K Units)
- Table 40. APAC Free Fall Sensor Sales Market Share by Region (2019-2024)
- Table 41. APAC Free Fall Sensor Revenue by Region (2019-2024) & (\$ Millions)
- Table 42. APAC Free Fall Sensor Revenue Market Share by Region (2019-2024)
- Table 43. APAC Free Fall Sensor Sales by Type (2019-2024) & (K Units)
- Table 44. APAC Free Fall Sensor Sales by Application (2019-2024) & (K Units)
- Table 45. Europe Free Fall Sensor Sales by Country (2019-2024) & (K Units)
- Table 46. Europe Free Fall Sensor Sales Market Share by Country (2019-2024)
- Table 47. Europe Free Fall Sensor Revenue by Country (2019-2024) & (\$ Millions)
- Table 48. Europe Free Fall Sensor Revenue Market Share by Country (2019-2024)
- Table 49. Europe Free Fall Sensor Sales by Type (2019-2024) & (K Units)
- Table 50. Europe Free Fall Sensor Sales by Application (2019-2024) & (K Units)
- Table 51. Middle East & Africa Free Fall Sensor Sales by Country (2019-2024) & (K Units)
- Table 52. Middle East & Africa Free Fall Sensor Sales Market Share by Country (2019-2024)
- Table 53. Middle East & Africa Free Fall Sensor Revenue by Country (2019-2024) & (\$ Millions)
- Table 54. Middle East & Africa Free Fall Sensor Revenue Market Share by Country (2019-2024)
- Table 55. Middle East & Africa Free Fall Sensor Sales by Type (2019-2024) & (K Units)
- Table 56. Middle East & Africa Free Fall Sensor Sales by Application (2019-2024) & (K Units)
- Table 57. Key Market Drivers & Growth Opportunities of Free Fall Sensor
- Table 58. Key Market Challenges & Risks of Free Fall Sensor
- Table 59. Key Industry Trends of Free Fall Sensor
- Table 60. Free Fall Sensor Raw Material
- Table 61. Key Suppliers of Raw Materials
- Table 62. Free Fall Sensor Distributors List



- Table 63. Free Fall Sensor Customer List
- Table 64. Global Free Fall Sensor Sales Forecast by Region (2025-2030) & (K Units)
- Table 65. Global Free Fall Sensor Revenue Forecast by Region (2025-2030) & (\$ millions)
- Table 66. Americas Free Fall Sensor Sales Forecast by Country (2025-2030) & (K Units)
- Table 67. Americas Free Fall Sensor Revenue Forecast by Country (2025-2030) & (\$ millions)
- Table 68. APAC Free Fall Sensor Sales Forecast by Region (2025-2030) & (K Units)
- Table 69. APAC Free Fall Sensor Revenue Forecast by Region (2025-2030) & (\$ millions)
- Table 70. Europe Free Fall Sensor Sales Forecast by Country (2025-2030) & (K Units)
- Table 71. Europe Free Fall Sensor Revenue Forecast by Country (2025-2030) & (\$ millions)
- Table 72. Middle East & Africa Free Fall Sensor Sales Forecast by Country (2025-2030) & (K Units)
- Table 73. Middle East & Africa Free Fall Sensor Revenue Forecast by Country (2025-2030) & (\$ millions)
- Table 74. Global Free Fall Sensor Sales Forecast by Type (2025-2030) & (K Units)
- Table 75. Global Free Fall Sensor Revenue Forecast by Type (2025-2030) & (\$ Millions)
- Table 76. Global Free Fall Sensor Sales Forecast by Application (2025-2030) & (K Units)
- Table 77. Global Free Fall Sensor Revenue Forecast by Application (2025-2030) & (\$ Millions)
- Table 78. ADT Security Services Basic Information, Free Fall Sensor Manufacturing Base, Sales Area and Its Competitors
- Table 79. ADT Security Services Free Fall Sensor Product Portfolios and Specifications
- Table 80. ADT Security Services Free Fall Sensor Sales (K Units), Revenue (\$ Million),
- Price (US\$/Unit) and Gross Margin (2019-2024)
- Table 81. ADT Security Services Main Business
- Table 82. ADT Security Services Latest Developments
- Table 83. Bay Alarm Company Basic Information, Free Fall Sensor Manufacturing Base, Sales Area and Its Competitors
- Table 84. Bay Alarm Company Free Fall Sensor Product Portfolios and Specifications
- Table 85. Bay Alarm Company Free Fall Sensor Sales (K Units), Revenue (\$ Million),
- Price (US\$/Unit) and Gross Margin (2019-2024)
- Table 86. Bay Alarm Company Main Business
- Table 87. Bay Alarm Company Latest Developments



Table 88. Koninklijke Philips N.V Basic Information, Free Fall Sensor Manufacturing Base, Sales Area and Its Competitors

Table 89. Koninklijke Philips N.V Free Fall Sensor Product Portfolios and Specifications

Table 90. Koninklijke Philips N.V Free Fall Sensor Sales (K Units), Revenue (\$ Million),

Price (US\$/Unit) and Gross Margin (2019-2024)

Table 91. Koninklijke Philips N.V Main Business

Table 92. Koninklijke Philips N.V Latest Developments

Table 93. LifeWatch Services, Inc. Basic Information, Free Fall Sensor Manufacturing

Base, Sales Area and Its Competitors

Table 94. LifeWatch Services, Inc. Free Fall Sensor Product Portfolios and Specifications

Table 95. LifeWatch Services, Inc. Free Fall Sensor Sales (K Units), Revenue (\$

Million), Price (US\$/Unit) and Gross Margin (2019-2024)

Table 96. LifeWatch Services, Inc. Main Business

Table 97. LifeWatch Services, Inc. Latest Developments

Table 98. MariCare Oy Basic Information, Free Fall Sensor Manufacturing Base, Sales Area and Its Competitors

Table 99. MariCare Oy Free Fall Sensor Product Portfolios and Specifications

Table 100. MariCare Oy Free Fall Sensor Sales (K Units), Revenue (\$ Million), Price (US\$/Unit) and Gross Margin (2019-2024)

Table 101. MariCare Oy Main Business

Table 102. MariCare Oy Latest Developments

Table 103. Medical Guardian Basic Information, Free Fall Sensor Manufacturing Base,

Sales Area and Its Competitors

Table 104. Medical Guardian Free Fall Sensor Product Portfolios and Specifications

Table 105. Medical Guardian Free Fall Sensor Sales (K Units), Revenue (\$ Million),

Price (US\$/Unit) and Gross Margin (2019-2024)

Table 106. Medical Guardian Main Business

Table 107. Medical Guardian Latest Developments

Table 108. MobileHelp Basic Information, Free Fall Sensor Manufacturing Base, Sales Area and Its Competitors

Table 109. MobileHelp Free Fall Sensor Product Portfolios and Specifications

Table 110. MobileHelp Free Fall Sensor Sales (K Units), Revenue (\$ Million), Price

(US\$/Unit) and Gross Margin (2019-2024)

Table 111. MobileHelp Main Business

Table 112. MobileHelp Latest Developments

Table 113. Tunstall Healthcare Basic Information, Free Fall Sensor Manufacturing

Base, Sales Area and Its Competitors

Table 114. Tunstall Healthcare Free Fall Sensor Product Portfolios and Specifications



Table 115. Tunstall Healthcare Free Fall Sensor Sales (K Units), Revenue (\$ Million),

Price (US\$/Unit) and Gross Margin (2019-2024)

Table 116. Tunstall Healthcare Main Business

Table 117. Tunstall Healthcare Latest Developments

Table 118. LifeFone Basic Information, Free Fall Sensor Manufacturing Base, Sales Area and Its Competitors

Table 119. LifeFone Free Fall Sensor Product Portfolios and Specifications

Table 120. LifeFone Free Fall Sensor Sales (K Units), Revenue (\$ Million), Price

(US\$/Unit) and Gross Margin (2019-2024)

Table 121. LifeFone Main Business

Table 122. LifeFone Latest Developments

Table 123. Semtech Basic Information, Free Fall Sensor Manufacturing Base, Sales Area and Its Competitors

Table 124. Semtech Free Fall Sensor Product Portfolios and Specifications

Table 125. Semtech Free Fall Sensor Sales (K Units), Revenue (\$ Million), Price

(US\$/Unit) and Gross Margin (2019-2024)

Table 126. Semtech Main Business

Table 127. Semtech Latest Developments

Table 128. VitalConnect Basic Information, Free Fall Sensor Manufacturing Base, Sales Area and Its Competitors

Table 129. VitalConnect Free Fall Sensor Product Portfolios and Specifications

Table 130. VitalConnect Free Fall Sensor Sales (K Units), Revenue (\$ Million), Price

(US\$/Unit) and Gross Margin (2019-2024)

Table 131. VitalConnect Main Business

Table 132. VitalConnect Latest Developments



# **List Of Figures**

#### LIST OF FIGURES

- Figure 1. Picture of Free Fall Sensor
- Figure 2. Free Fall Sensor Report Years Considered
- Figure 3. Research Objectives
- Figure 4. Research Methodology
- Figure 5. Research Process and Data Source
- Figure 6. Global Free Fall Sensor Sales Growth Rate 2019-2030 (K Units)
- Figure 7. Global Free Fall Sensor Revenue Growth Rate 2019-2030 (\$ Millions)
- Figure 8. Free Fall Sensor Sales by Region (2019, 2023 & 2030) & (\$ Millions)
- Figure 9. Product Picture of Automatic Fall Detection
- Figure 10. Product Picture of Manual Fall Detection
- Figure 11. Global Free Fall Sensor Sales Market Share by Type in 2023
- Figure 12. Global Free Fall Sensor Revenue Market Share by Type (2019-2024)
- Figure 13. Free Fall Sensor Consumed in Home Care
- Figure 14. Global Free Fall Sensor Market: Home Care (2019-2024) & (K Units)
- Figure 15. Free Fall Sensor Consumed in Senior Assisted Living
- Figure 16. Global Free Fall Sensor Market: Senior Assisted Living (2019-2024) & (K Units)
- Figure 17. Free Fall Sensor Consumed in Others
- Figure 18. Global Free Fall Sensor Market: Others (2019-2024) & (K Units)
- Figure 19. Global Free Fall Sensor Sales Market Share by Application (2023)
- Figure 20. Global Free Fall Sensor Revenue Market Share by Application in 2023
- Figure 21. Free Fall Sensor Sales Market by Company in 2023 (K Units)
- Figure 22. Global Free Fall Sensor Sales Market Share by Company in 2023
- Figure 23. Free Fall Sensor Revenue Market by Company in 2023 (\$ Million)
- Figure 24. Global Free Fall Sensor Revenue Market Share by Company in 2023
- Figure 25. Global Free Fall Sensor Sales Market Share by Geographic Region (2019-2024)
- Figure 26. Global Free Fall Sensor Revenue Market Share by Geographic Region in 2023
- Figure 27. Americas Free Fall Sensor Sales 2019-2024 (K Units)
- Figure 28. Americas Free Fall Sensor Revenue 2019-2024 (\$ Millions)
- Figure 29. APAC Free Fall Sensor Sales 2019-2024 (K Units)
- Figure 30. APAC Free Fall Sensor Revenue 2019-2024 (\$ Millions)
- Figure 31. Europe Free Fall Sensor Sales 2019-2024 (K Units)
- Figure 32. Europe Free Fall Sensor Revenue 2019-2024 (\$ Millions)



- Figure 33. Middle East & Africa Free Fall Sensor Sales 2019-2024 (K Units)
- Figure 34. Middle East & Africa Free Fall Sensor Revenue 2019-2024 (\$ Millions)
- Figure 35. Americas Free Fall Sensor Sales Market Share by Country in 2023
- Figure 36. Americas Free Fall Sensor Revenue Market Share by Country in 2023
- Figure 37. Americas Free Fall Sensor Sales Market Share by Type (2019-2024)
- Figure 38. Americas Free Fall Sensor Sales Market Share by Application (2019-2024)
- Figure 39. United States Free Fall Sensor Revenue Growth 2019-2024 (\$ Millions)
- Figure 40. Canada Free Fall Sensor Revenue Growth 2019-2024 (\$ Millions)
- Figure 41. Mexico Free Fall Sensor Revenue Growth 2019-2024 (\$ Millions)
- Figure 42. Brazil Free Fall Sensor Revenue Growth 2019-2024 (\$ Millions)
- Figure 43. APAC Free Fall Sensor Sales Market Share by Region in 2023
- Figure 44. APAC Free Fall Sensor Revenue Market Share by Regions in 2023
- Figure 45. APAC Free Fall Sensor Sales Market Share by Type (2019-2024)
- Figure 46. APAC Free Fall Sensor Sales Market Share by Application (2019-2024)
- Figure 47. China Free Fall Sensor Revenue Growth 2019-2024 (\$ Millions)
- Figure 48. Japan Free Fall Sensor Revenue Growth 2019-2024 (\$ Millions)
- Figure 49. South Korea Free Fall Sensor Revenue Growth 2019-2024 (\$ Millions)
- Figure 50. Southeast Asia Free Fall Sensor Revenue Growth 2019-2024 (\$ Millions)
- Figure 51. India Free Fall Sensor Revenue Growth 2019-2024 (\$ Millions)
- Figure 52. Australia Free Fall Sensor Revenue Growth 2019-2024 (\$ Millions)
- Figure 53. China Taiwan Free Fall Sensor Revenue Growth 2019-2024 (\$ Millions)
- Figure 54. Europe Free Fall Sensor Sales Market Share by Country in 2023
- Figure 55. Europe Free Fall Sensor Revenue Market Share by Country in 2023
- Figure 56. Europe Free Fall Sensor Sales Market Share by Type (2019-2024)
- Figure 57. Europe Free Fall Sensor Sales Market Share by Application (2019-2024)
- Figure 58. Germany Free Fall Sensor Revenue Growth 2019-2024 (\$ Millions)
- Figure 59. France Free Fall Sensor Revenue Growth 2019-2024 (\$ Millions)
- Figure 60. UK Free Fall Sensor Revenue Growth 2019-2024 (\$ Millions)
- Figure 61. Italy Free Fall Sensor Revenue Growth 2019-2024 (\$ Millions)
- Figure 62. Russia Free Fall Sensor Revenue Growth 2019-2024 (\$ Millions)
- Figure 63. Middle East & Africa Free Fall Sensor Sales Market Share by Country in 2023
- Figure 64. Middle East & Africa Free Fall Sensor Revenue Market Share by Country in 2023
- Figure 65. Middle East & Africa Free Fall Sensor Sales Market Share by Type (2019-2024)
- Figure 66. Middle East & Africa Free Fall Sensor Sales Market Share by Application (2019-2024)
- Figure 67. Egypt Free Fall Sensor Revenue Growth 2019-2024 (\$ Millions)



- Figure 68. South Africa Free Fall Sensor Revenue Growth 2019-2024 (\$ Millions)
- Figure 69. Israel Free Fall Sensor Revenue Growth 2019-2024 (\$ Millions)
- Figure 70. Turkey Free Fall Sensor Revenue Growth 2019-2024 (\$ Millions)
- Figure 71. GCC Country Free Fall Sensor Revenue Growth 2019-2024 (\$ Millions)
- Figure 72. Manufacturing Cost Structure Analysis of Free Fall Sensor in 2023
- Figure 73. Manufacturing Process Analysis of Free Fall Sensor
- Figure 74. Industry Chain Structure of Free Fall Sensor
- Figure 75. Channels of Distribution
- Figure 76. Global Free Fall Sensor Sales Market Forecast by Region (2025-2030)
- Figure 77. Global Free Fall Sensor Revenue Market Share Forecast by Region (2025-2030)
- Figure 78. Global Free Fall Sensor Sales Market Share Forecast by Type (2025-2030)
- Figure 79. Global Free Fall Sensor Revenue Market Share Forecast by Type (2025-2030)
- Figure 80. Global Free Fall Sensor Sales Market Share Forecast by Application (2025-2030)
- Figure 81. Global Free Fall Sensor Revenue Market Share Forecast by Application (2025-2030)



#### I would like to order

Product name: Global Free Fall Sensor Market Growth 2024-2030

Product link: <a href="https://marketpublishers.com/r/G72DF2C39B35EN.html">https://marketpublishers.com/r/G72DF2C39B35EN.html</a>

Price: US\$ 3,660.00 (Single User License / Electronic Delivery)

If you want to order Corporate License or Hard Copy, please, contact our Customer

Service:

info@marketpublishers.com

# **Payment**

To pay by Credit Card (Visa, MasterCard, American Express, PayPal), please, click button on product page <a href="https://marketpublishers.com/r/G72DF2C39B35EN.html">https://marketpublishers.com/r/G72DF2C39B35EN.html</a>

To pay by Wire Transfer, please, fill in your contact details in the form below:

First name:	
Last name:	
Email:	
Company:	
Address:	
City:	
Zip code:	
Country:	
Tel:	
Fax:	
Your message:	
	**All fields are required
	Custumer signature

Please, note that by ordering from marketpublishers.com you are agreeing to our Terms & Conditions at <a href="https://marketpublishers.com/docs/terms.html">https://marketpublishers.com/docs/terms.html</a>

To place an order via fax simply print this form, fill in the information below and fax the completed form to +44 20 7900 3970