

Global Forged Hoist Ring Market Growth 2023-2029

https://marketpublishers.com/r/GB105867116DEN.html

Date: August 2023

Pages: 102

Price: US\$ 3,660.00 (Single User License)

ID: GB105867116DEN

Abstracts

The report requires updating with new data and is sent in 48 hours after order is placed.

According to our (LP Info Research) latest study, the global Forged Hoist Ring market size was valued at US\$ million in 2022. With growing demand in downstream market and recovery from influence of COVID-19 and the Russia-Ukraine War, the Forged Hoist Ring is forecast to a readjusted size of US\$ million by 2029 with a CAGR of % during review period.

The research report highlights the growth potential of the global Forged Hoist Ring market. With recovery from influence of COVID-19 and the Russia-Ukraine War, Forged Hoist Ring are expected to show stable growth in the future market. However, product differentiation, reducing costs, and supply chain optimization remain crucial for the widespread adoption of Forged Hoist Ring. Market players need to invest in research and development, forge strategic partnerships, and align their offerings with evolving consumer preferences to capitalize on the immense opportunities presented by the Forged Hoist Ring market.

Key Features:

The report on Forged Hoist Ring market reflects various aspects and provide valuable insights into the industry.

Market Size and Growth: The research report provide an overview of the current size and growth of the Forged Hoist Ring market. It may include historical data, market segmentation by Type (e.g., 360°Swivel, 180°Swivel), and regional breakdowns.

Market Drivers and Challenges: The report can identify and analyse the factors driving the growth of the Forged Hoist Ring market, such as government regulations,



environmental concerns, technological advancements, and changing consumer preferences. It can also highlight the challenges faced by the industry, including infrastructure limitations, range anxiety, and high upfront costs.

Competitive Landscape: The research report provides analysis of the competitive landscape within the Forged Hoist Ring market. It includes profiles of key players, their market share, strategies, and product offerings. The report can also highlight emerging players and their potential impact on the market.

Technological Developments: The research report can delve into the latest technological developments in the Forged Hoist Ring industry. This include advancements in Forged Hoist Ring technology, Forged Hoist Ring new entrants, Forged Hoist Ring new investment, and other innovations that are shaping the future of Forged Hoist Ring.

Downstream Procumbent Preference: The report can shed light on customer procumbent behaviour and adoption trends in the Forged Hoist Ring market. It includes factors influencing customer 'purchasing decisions, preferences for Forged Hoist Ring product.

Government Policies and Incentives: The research report analyse the impact of government policies and incentives on the Forged Hoist Ring market. This may include an assessment of regulatory frameworks, subsidies, tax incentives, and other measures aimed at promoting Forged Hoist Ring market. The report also evaluates the effectiveness of these policies in driving market growth.

Environmental Impact and Sustainability: The research report assess the environmental impact and sustainability aspects of the Forged Hoist Ring market.

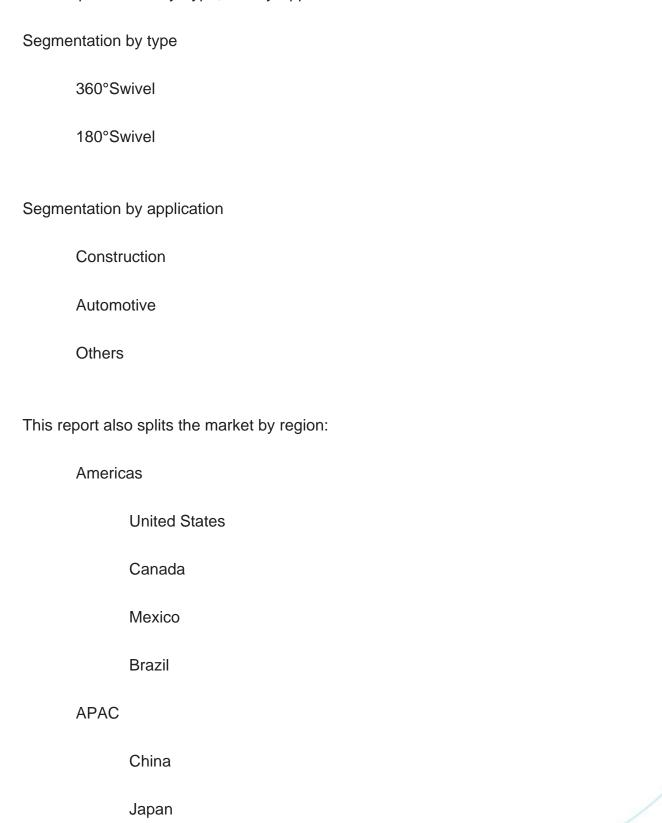
Market Forecasts and Future Outlook: Based on the analysis conducted, the research report provide market forecasts and outlook for the Forged Hoist Ring industry. This includes projections of market size, growth rates, regional trends, and predictions on technological advancements and policy developments.

Recommendations and Opportunities: The report conclude with recommendations for industry stakeholders, policymakers, and investors. It highlights potential opportunities for market players to capitalize on emerging trends, overcome challenges, and contribute to the growth and development of the Forged Hoist Ring market.

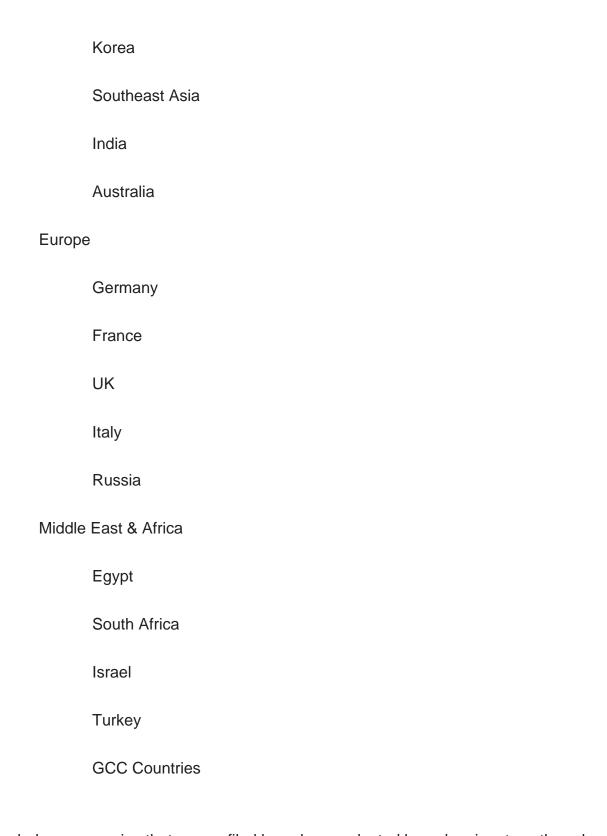


Market Segmentation:

Forged Hoist Ring market is split by Type and by Application. For the period 2018-2029, the growth among segments provides accurate calculations and forecasts for consumption value by Type, and by Application in terms of volume and value.



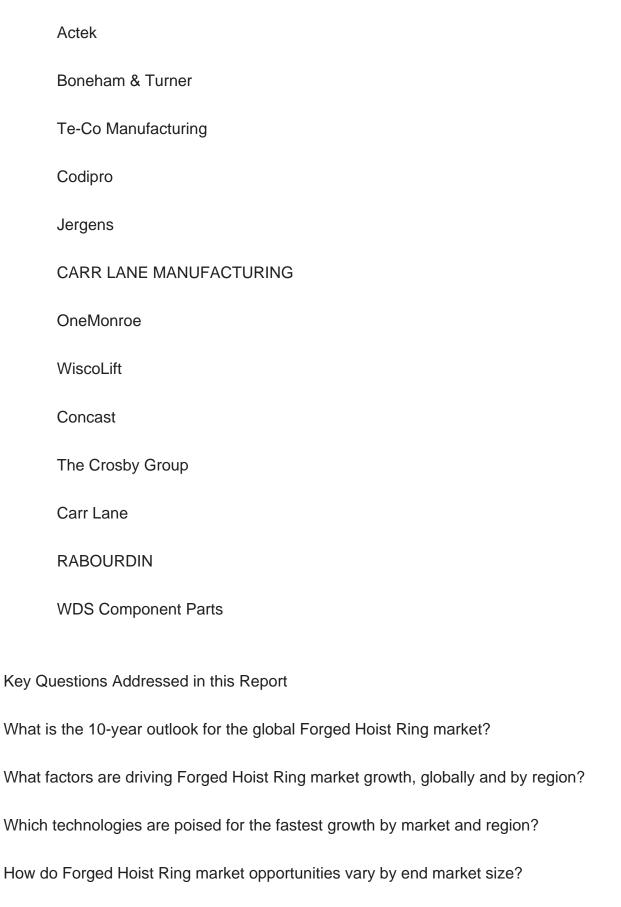




The below companies that are profiled have been selected based on inputs gathered from primary experts and analyzing the company's coverage, product portfolio, its market penetration.

RUD





Global Forged Hoist Ring Market Growth 2023-2029

How does Forged Hoist Ring break out type, application?



What are the influences of COVID-19 and Russia-Ukraine war?



Contents

1 SCOPE OF THE REPORT

- 1.1 Market Introduction
- 1.2 Years Considered
- 1.3 Research Objectives
- 1.4 Market Research Methodology
- 1.5 Research Process and Data Source
- 1.6 Economic Indicators
- 1.7 Currency Considered
- 1.8 Market Estimation Caveats

2 EXECUTIVE SUMMARY

- 2.1 World Market Overview
 - 2.1.1 Global Forged Hoist Ring Annual Sales 2018-2029
- 2.1.2 World Current & Future Analysis for Forged Hoist Ring by Geographic Region, 2018, 2022 & 2029
- 2.1.3 World Current & Future Analysis for Forged Hoist Ring by Country/Region, 2018, 2022 & 2029
- 2.2 Forged Hoist Ring Segment by Type
 - 2.2.1 360°Swivel
 - 2.2.2 180°Swivel
- 2.3 Forged Hoist Ring Sales by Type
 - 2.3.1 Global Forged Hoist Ring Sales Market Share by Type (2018-2023)
 - 2.3.2 Global Forged Hoist Ring Revenue and Market Share by Type (2018-2023)
 - 2.3.3 Global Forged Hoist Ring Sale Price by Type (2018-2023)
- 2.4 Forged Hoist Ring Segment by Application
 - 2.4.1 Construction
 - 2.4.2 Automotive
 - 2.4.3 Others
- 2.5 Forged Hoist Ring Sales by Application
 - 2.5.1 Global Forged Hoist Ring Sale Market Share by Application (2018-2023)
- 2.5.2 Global Forged Hoist Ring Revenue and Market Share by Application (2018-2023)
 - 2.5.3 Global Forged Hoist Ring Sale Price by Application (2018-2023)

3 GLOBAL FORGED HOIST RING BY COMPANY



- 3.1 Global Forged Hoist Ring Breakdown Data by Company
 - 3.1.1 Global Forged Hoist Ring Annual Sales by Company (2018-2023)
 - 3.1.2 Global Forged Hoist Ring Sales Market Share by Company (2018-2023)
- 3.2 Global Forged Hoist Ring Annual Revenue by Company (2018-2023)
 - 3.2.1 Global Forged Hoist Ring Revenue by Company (2018-2023)
 - 3.2.2 Global Forged Hoist Ring Revenue Market Share by Company (2018-2023)
- 3.3 Global Forged Hoist Ring Sale Price by Company
- 3.4 Key Manufacturers Forged Hoist Ring Producing Area Distribution, Sales Area, Product Type
 - 3.4.1 Key Manufacturers Forged Hoist Ring Product Location Distribution
 - 3.4.2 Players Forged Hoist Ring Products Offered
- 3.5 Market Concentration Rate Analysis
 - 3.5.1 Competition Landscape Analysis
 - 3.5.2 Concentration Ratio (CR3, CR5 and CR10) & (2018-2023)
- 3.6 New Products and Potential Entrants
- 3.7 Mergers & Acquisitions, Expansion

4 WORLD HISTORIC REVIEW FOR FORGED HOIST RING BY GEOGRAPHIC REGION

- 4.1 World Historic Forged Hoist Ring Market Size by Geographic Region (2018-2023)
- 4.1.1 Global Forged Hoist Ring Annual Sales by Geographic Region (2018-2023)
- 4.1.2 Global Forged Hoist Ring Annual Revenue by Geographic Region (2018-2023)
- 4.2 World Historic Forged Hoist Ring Market Size by Country/Region (2018-2023)
 - 4.2.1 Global Forged Hoist Ring Annual Sales by Country/Region (2018-2023)
 - 4.2.2 Global Forged Hoist Ring Annual Revenue by Country/Region (2018-2023)
- 4.3 Americas Forged Hoist Ring Sales Growth
- 4.4 APAC Forged Hoist Ring Sales Growth
- 4.5 Europe Forged Hoist Ring Sales Growth
- 4.6 Middle East & Africa Forged Hoist Ring Sales Growth

5 AMERICAS

- 5.1 Americas Forged Hoist Ring Sales by Country
 - 5.1.1 Americas Forged Hoist Ring Sales by Country (2018-2023)
 - 5.1.2 Americas Forged Hoist Ring Revenue by Country (2018-2023)
- 5.2 Americas Forged Hoist Ring Sales by Type
- 5.3 Americas Forged Hoist Ring Sales by Application



- 5.4 United States
- 5.5 Canada
- 5.6 Mexico
- 5.7 Brazil

6 APAC

- 6.1 APAC Forged Hoist Ring Sales by Region
 - 6.1.1 APAC Forged Hoist Ring Sales by Region (2018-2023)
 - 6.1.2 APAC Forged Hoist Ring Revenue by Region (2018-2023)
- 6.2 APAC Forged Hoist Ring Sales by Type
- 6.3 APAC Forged Hoist Ring Sales by Application
- 6.4 China
- 6.5 Japan
- 6.6 South Korea
- 6.7 Southeast Asia
- 6.8 India
- 6.9 Australia
- 6.10 China Taiwan

7 EUROPE

- 7.1 Europe Forged Hoist Ring by Country
 - 7.1.1 Europe Forged Hoist Ring Sales by Country (2018-2023)
 - 7.1.2 Europe Forged Hoist Ring Revenue by Country (2018-2023)
- 7.2 Europe Forged Hoist Ring Sales by Type
- 7.3 Europe Forged Hoist Ring Sales by Application
- 7.4 Germany
- 7.5 France
- 7.6 UK
- 7.7 Italy
- 7.8 Russia

8 MIDDLE EAST & AFRICA

- 8.1 Middle East & Africa Forged Hoist Ring by Country
 - 8.1.1 Middle East & Africa Forged Hoist Ring Sales by Country (2018-2023)
- 8.1.2 Middle East & Africa Forged Hoist Ring Revenue by Country (2018-2023)
- 8.2 Middle East & Africa Forged Hoist Ring Sales by Type



- 8.3 Middle East & Africa Forged Hoist Ring Sales by Application
- 8.4 Egypt
- 8.5 South Africa
- 8.6 Israel
- 8.7 Turkey
- 8.8 GCC Countries

9 MARKET DRIVERS, CHALLENGES AND TRENDS

- 9.1 Market Drivers & Growth Opportunities
- 9.2 Market Challenges & Risks
- 9.3 Industry Trends

10 MANUFACTURING COST STRUCTURE ANALYSIS

- 10.1 Raw Material and Suppliers
- 10.2 Manufacturing Cost Structure Analysis of Forged Hoist Ring
- 10.3 Manufacturing Process Analysis of Forged Hoist Ring
- 10.4 Industry Chain Structure of Forged Hoist Ring

11 MARKETING, DISTRIBUTORS AND CUSTOMER

- 11.1 Sales Channel
 - 11.1.1 Direct Channels
 - 11.1.2 Indirect Channels
- 11.2 Forged Hoist Ring Distributors
- 11.3 Forged Hoist Ring Customer

12 WORLD FORECAST REVIEW FOR FORGED HOIST RING BY GEOGRAPHIC REGION

- 12.1 Global Forged Hoist Ring Market Size Forecast by Region
 - 12.1.1 Global Forged Hoist Ring Forecast by Region (2024-2029)
 - 12.1.2 Global Forged Hoist Ring Annual Revenue Forecast by Region (2024-2029)
- 12.2 Americas Forecast by Country
- 12.3 APAC Forecast by Region
- 12.4 Europe Forecast by Country
- 12.5 Middle East & Africa Forecast by Country
- 12.6 Global Forged Hoist Ring Forecast by Type



12.7 Global Forged Hoist Ring Forecast by Application

13 KEY PLAYERS ANALYSIS

4	\sim	4			
7	٠.٧	7	-	U	1
	.)		1		

- 13.1.1 RUD Company Information
- 13.1.2 RUD Forged Hoist Ring Product Portfolios and Specifications
- 13.1.3 RUD Forged Hoist Ring Sales, Revenue, Price and Gross Margin (2018-2023)
- 13.1.4 RUD Main Business Overview
- 13.1.5 RUD Latest Developments

13.2 Actek

- 13.2.1 Actek Company Information
- 13.2.2 Actek Forged Hoist Ring Product Portfolios and Specifications
- 13.2.3 Actek Forged Hoist Ring Sales, Revenue, Price and Gross Margin (2018-2023)
- 13.2.4 Actek Main Business Overview
- 13.2.5 Actek Latest Developments
- 13.3 Boneham & Turner
 - 13.3.1 Boneham & Turner Company Information
 - 13.3.2 Boneham & Turner Forged Hoist Ring Product Portfolios and Specifications
- 13.3.3 Boneham & Turner Forged Hoist Ring Sales, Revenue, Price and Gross Margin (2018-2023)
 - 13.3.4 Boneham & Turner Main Business Overview
 - 13.3.5 Boneham & Turner Latest Developments
- 13.4 Te-Co Manufacturing
 - 13.4.1 Te-Co Manufacturing Company Information
 - 13.4.2 Te-Co Manufacturing Forged Hoist Ring Product Portfolios and Specifications
- 13.4.3 Te-Co Manufacturing Forged Hoist Ring Sales, Revenue, Price and Gross Margin (2018-2023)
 - 13.4.4 Te-Co Manufacturing Main Business Overview
 - 13.4.5 Te-Co Manufacturing Latest Developments
- 13.5 Codipro
 - 13.5.1 Codipro Company Information
 - 13.5.2 Codipro Forged Hoist Ring Product Portfolios and Specifications
- 13.5.3 Codipro Forged Hoist Ring Sales, Revenue, Price and Gross Margin (2018-2023)
 - 13.5.4 Codipro Main Business Overview
 - 13.5.5 Codipro Latest Developments
- 13.6 Jergens
 - 13.6.1 Jergens Company Information



- 13.6.2 Jergens Forged Hoist Ring Product Portfolios and Specifications
- 13.6.3 Jergens Forged Hoist Ring Sales, Revenue, Price and Gross Margin (2018-2023)
 - 13.6.4 Jergens Main Business Overview
 - 13.6.5 Jergens Latest Developments
- 13.7 CARR LANE MANUFACTURING
 - 13.7.1 CARR LANE MANUFACTURING Company Information
- 13.7.2 CARR LANE MANUFACTURING Forged Hoist Ring Product Portfolios and Specifications
- 13.7.3 CARR LANE MANUFACTURING Forged Hoist Ring Sales, Revenue, Price and Gross Margin (2018-2023)
 - 13.7.4 CARR LANE MANUFACTURING Main Business Overview
 - 13.7.5 CARR LANE MANUFACTURING Latest Developments
- 13.8 OneMonroe
 - 13.8.1 OneMonroe Company Information
 - 13.8.2 OneMonroe Forged Hoist Ring Product Portfolios and Specifications
- 13.8.3 OneMonroe Forged Hoist Ring Sales, Revenue, Price and Gross Margin (2018-2023)
 - 13.8.4 OneMonroe Main Business Overview
 - 13.8.5 OneMonroe Latest Developments
- 13.9 WiscoLift
 - 13.9.1 WiscoLift Company Information
 - 13.9.2 WiscoLift Forged Hoist Ring Product Portfolios and Specifications
- 13.9.3 WiscoLift Forged Hoist Ring Sales, Revenue, Price and Gross Margin (2018-2023)
 - 13.9.4 WiscoLift Main Business Overview
 - 13.9.5 WiscoLift Latest Developments
- 13.10 Concast
 - 13.10.1 Concast Company Information
 - 13.10.2 Concast Forged Hoist Ring Product Portfolios and Specifications
- 13.10.3 Concast Forged Hoist Ring Sales, Revenue, Price and Gross Margin (2018-2023)
 - 13.10.4 Concast Main Business Overview
 - 13.10.5 Concast Latest Developments
- 13.11 The Crosby Group
 - 13.11.1 The Crosby Group Company Information
 - 13.11.2 The Crosby Group Forged Hoist Ring Product Portfolios and Specifications
- 13.11.3 The Crosby Group Forged Hoist Ring Sales, Revenue, Price and Gross Margin (2018-2023)



- 13.11.4 The Crosby Group Main Business Overview
- 13.11.5 The Crosby Group Latest Developments
- 13.12 Carr Lane
 - 13.12.1 Carr Lane Company Information
 - 13.12.2 Carr Lane Forged Hoist Ring Product Portfolios and Specifications
- 13.12.3 Carr Lane Forged Hoist Ring Sales, Revenue, Price and Gross Margin (2018-2023)
 - 13.12.4 Carr Lane Main Business Overview
 - 13.12.5 Carr Lane Latest Developments
- 13.13 RABOURDIN
- 13.13.1 RABOURDIN Company Information
- 13.13.2 RABOURDIN Forged Hoist Ring Product Portfolios and Specifications
- 13.13.3 RABOURDIN Forged Hoist Ring Sales, Revenue, Price and Gross Margin (2018-2023)
 - 13.13.4 RABOURDIN Main Business Overview
 - 13.13.5 RABOURDIN Latest Developments
- 13.14 WDS Component Parts
 - 13.14.1 WDS Component Parts Company Information
- 13.14.2 WDS Component Parts Forged Hoist Ring Product Portfolios and Specifications
- 13.14.3 WDS Component Parts Forged Hoist Ring Sales, Revenue, Price and Gross Margin (2018-2023)
 - 13.14.4 WDS Component Parts Main Business Overview
 - 13.14.5 WDS Component Parts Latest Developments

14 RESEARCH FINDINGS AND CONCLUSION



List Of Tables

LIST OF TABLES

- Table 1. Forged Hoist Ring Annual Sales CAGR by Geographic Region (2018, 2022 &
- 2029) & (\$ millions)
- Table 2. Forged Hoist Ring Annual Sales CAGR by Country/Region (2018, 2022 &
- 2029) & (\$ millions)
- Table 3. Major Players of 360°Swivel
- Table 4. Major Players of 180°Swivel
- Table 5. Global Forged Hoist Ring Sales by Type (2018-2023) & (K Units)
- Table 6. Global Forged Hoist Ring Sales Market Share by Type (2018-2023)
- Table 7. Global Forged Hoist Ring Revenue by Type (2018-2023) & (\$ million)
- Table 8. Global Forged Hoist Ring Revenue Market Share by Type (2018-2023)
- Table 9. Global Forged Hoist Ring Sale Price by Type (2018-2023) & (US\$/Unit)
- Table 10. Global Forged Hoist Ring Sales by Application (2018-2023) & (K Units)
- Table 11. Global Forged Hoist Ring Sales Market Share by Application (2018-2023)
- Table 12. Global Forged Hoist Ring Revenue by Application (2018-2023)
- Table 13. Global Forged Hoist Ring Revenue Market Share by Application (2018-2023)
- Table 14. Global Forged Hoist Ring Sale Price by Application (2018-2023) & (US\$/Unit)
- Table 15. Global Forged Hoist Ring Sales by Company (2018-2023) & (K Units)
- Table 16. Global Forged Hoist Ring Sales Market Share by Company (2018-2023)
- Table 17. Global Forged Hoist Ring Revenue by Company (2018-2023) (\$ Millions)
- Table 18. Global Forged Hoist Ring Revenue Market Share by Company (2018-2023)
- Table 19. Global Forged Hoist Ring Sale Price by Company (2018-2023) & (US\$/Unit)
- Table 20. Key Manufacturers Forged Hoist Ring Producing Area Distribution and Sales Area
- Table 21. Players Forged Hoist Ring Products Offered
- Table 22. Forged Hoist Ring Concentration Ratio (CR3, CR5 and CR10) & (2018-2023)
- Table 23. New Products and Potential Entrants
- Table 24. Mergers & Acquisitions, Expansion
- Table 25. Global Forged Hoist Ring Sales by Geographic Region (2018-2023) & (K Units)
- Table 26. Global Forged Hoist Ring Sales Market Share Geographic Region (2018-2023)
- Table 27. Global Forged Hoist Ring Revenue by Geographic Region (2018-2023) & (\$ millions)
- Table 28. Global Forged Hoist Ring Revenue Market Share by Geographic Region (2018-2023)



- Table 29. Global Forged Hoist Ring Sales by Country/Region (2018-2023) & (K Units)
- Table 30. Global Forged Hoist Ring Sales Market Share by Country/Region (2018-2023)
- Table 31. Global Forged Hoist Ring Revenue by Country/Region (2018-2023) & (\$ millions)
- Table 32. Global Forged Hoist Ring Revenue Market Share by Country/Region (2018-2023)
- Table 33. Americas Forged Hoist Ring Sales by Country (2018-2023) & (K Units)
- Table 34. Americas Forged Hoist Ring Sales Market Share by Country (2018-2023)
- Table 35. Americas Forged Hoist Ring Revenue by Country (2018-2023) & (\$ Millions)
- Table 36. Americas Forged Hoist Ring Revenue Market Share by Country (2018-2023)
- Table 37. Americas Forged Hoist Ring Sales by Type (2018-2023) & (K Units)
- Table 38. Americas Forged Hoist Ring Sales by Application (2018-2023) & (K Units)
- Table 39. APAC Forged Hoist Ring Sales by Region (2018-2023) & (K Units)
- Table 40. APAC Forged Hoist Ring Sales Market Share by Region (2018-2023)
- Table 41. APAC Forged Hoist Ring Revenue by Region (2018-2023) & (\$ Millions)
- Table 42. APAC Forged Hoist Ring Revenue Market Share by Region (2018-2023)
- Table 43. APAC Forged Hoist Ring Sales by Type (2018-2023) & (K Units)
- Table 44. APAC Forged Hoist Ring Sales by Application (2018-2023) & (K Units)
- Table 45. Europe Forged Hoist Ring Sales by Country (2018-2023) & (K Units)
- Table 46. Europe Forged Hoist Ring Sales Market Share by Country (2018-2023)
- Table 47. Europe Forged Hoist Ring Revenue by Country (2018-2023) & (\$ Millions)
- Table 48. Europe Forged Hoist Ring Revenue Market Share by Country (2018-2023)
- Table 49. Europe Forged Hoist Ring Sales by Type (2018-2023) & (K Units)
- Table 50. Europe Forged Hoist Ring Sales by Application (2018-2023) & (K Units)
- Table 51. Middle East & Africa Forged Hoist Ring Sales by Country (2018-2023) & (K Units)
- Table 52. Middle East & Africa Forged Hoist Ring Sales Market Share by Country (2018-2023)
- Table 53. Middle East & Africa Forged Hoist Ring Revenue by Country (2018-2023) & (\$ Millions)
- Table 54. Middle East & Africa Forged Hoist Ring Revenue Market Share by Country (2018-2023)
- Table 55. Middle East & Africa Forged Hoist Ring Sales by Type (2018-2023) & (K Units)
- Table 56. Middle East & Africa Forged Hoist Ring Sales by Application (2018-2023) & (K Units)
- Table 57. Key Market Drivers & Growth Opportunities of Forged Hoist Ring
- Table 58. Key Market Challenges & Risks of Forged Hoist Ring



- Table 59. Key Industry Trends of Forged Hoist Ring
- Table 60. Forged Hoist Ring Raw Material
- Table 61. Key Suppliers of Raw Materials
- Table 62. Forged Hoist Ring Distributors List
- Table 63. Forged Hoist Ring Customer List
- Table 64. Global Forged Hoist Ring Sales Forecast by Region (2024-2029) & (K Units)
- Table 65. Global Forged Hoist Ring Revenue Forecast by Region (2024-2029) & (\$ millions)
- Table 66. Americas Forged Hoist Ring Sales Forecast by Country (2024-2029) & (K Units)
- Table 67. Americas Forged Hoist Ring Revenue Forecast by Country (2024-2029) & (\$ millions)
- Table 68. APAC Forged Hoist Ring Sales Forecast by Region (2024-2029) & (K Units)
- Table 69. APAC Forged Hoist Ring Revenue Forecast by Region (2024-2029) & (\$ millions)
- Table 70. Europe Forged Hoist Ring Sales Forecast by Country (2024-2029) & (K Units)
- Table 71. Europe Forged Hoist Ring Revenue Forecast by Country (2024-2029) & (\$ millions)
- Table 72. Middle East & Africa Forged Hoist Ring Sales Forecast by Country (2024-2029) & (K Units)
- Table 73. Middle East & Africa Forged Hoist Ring Revenue Forecast by Country (2024-2029) & (\$ millions)
- Table 74. Global Forged Hoist Ring Sales Forecast by Type (2024-2029) & (K Units)
- Table 75. Global Forged Hoist Ring Revenue Forecast by Type (2024-2029) & (\$ Millions)
- Table 76. Global Forged Hoist Ring Sales Forecast by Application (2024-2029) & (K Units)
- Table 77. Global Forged Hoist Ring Revenue Forecast by Application (2024-2029) & (\$ Millions)
- Table 78. RUD Basic Information, Forged Hoist Ring Manufacturing Base, Sales Area and Its Competitors
- Table 79. RUD Forged Hoist Ring Product Portfolios and Specifications
- Table 80. RUD Forged Hoist Ring Sales (K Units), Revenue (\$ Million), Price (US\$/Unit) and Gross Margin (2018-2023)
- Table 81. RUD Main Business
- Table 82. RUD Latest Developments
- Table 83. Actek Basic Information, Forged Hoist Ring Manufacturing Base, Sales Area and Its Competitors
- Table 84. Actek Forged Hoist Ring Product Portfolios and Specifications



Table 85. Actek Forged Hoist Ring Sales (K Units), Revenue (\$ Million), Price (US\$/Unit) and Gross Margin (2018-2023)

Table 86. Actek Main Business

Table 87. Actek Latest Developments

Table 88. Boneham & Turner Basic Information, Forged Hoist Ring Manufacturing Base, Sales Area and Its Competitors

Table 89. Boneham & Turner Forged Hoist Ring Product Portfolios and Specifications

Table 90. Boneham & Turner Forged Hoist Ring Sales (K Units), Revenue (\$ Million),

Price (US\$/Unit) and Gross Margin (2018-2023)

Table 91. Boneham & Turner Main Business

Table 92. Boneham & Turner Latest Developments

Table 93. Te-Co Manufacturing Basic Information, Forged Hoist Ring Manufacturing

Base, Sales Area and Its Competitors

Table 94. Te-Co Manufacturing Forged Hoist Ring Product Portfolios and Specifications

Table 95. Te-Co Manufacturing Forged Hoist Ring Sales (K Units), Revenue (\$ Million),

Price (US\$/Unit) and Gross Margin (2018-2023)

Table 96. Te-Co Manufacturing Main Business

Table 97. Te-Co Manufacturing Latest Developments

Table 98. Codipro Basic Information, Forged Hoist Ring Manufacturing Base, Sales

Area and Its Competitors

Table 99. Codipro Forged Hoist Ring Product Portfolios and Specifications

Table 100. Codipro Forged Hoist Ring Sales (K Units), Revenue (\$ Million), Price

(US\$/Unit) and Gross Margin (2018-2023)

Table 101. Codipro Main Business

Table 102. Codipro Latest Developments

Table 103. Jergens Basic Information, Forged Hoist Ring Manufacturing Base, Sales

Area and Its Competitors

Table 104. Jergens Forged Hoist Ring Product Portfolios and Specifications

Table 105. Jergens Forged Hoist Ring Sales (K Units), Revenue (\$ Million), Price

(US\$/Unit) and Gross Margin (2018-2023)

Table 106. Jergens Main Business

Table 107. Jergens Latest Developments

Table 108. CARR LANE MANUFACTURING Basic Information, Forged Hoist Ring

Manufacturing Base, Sales Area and Its Competitors

Table 109. CARR LANE MANUFACTURING Forged Hoist Ring Product Portfolios and

Specifications

Table 110. CARR LANE MANUFACTURING Forged Hoist Ring Sales (K Units),

Revenue (\$ Million), Price (US\$/Unit) and Gross Margin (2018-2023)

Table 111. CARR LANE MANUFACTURING Main Business



- Table 112. CARR LANE MANUFACTURING Latest Developments
- Table 113. OneMonroe Basic Information, Forged Hoist Ring Manufacturing Base,

Sales Area and Its Competitors

- Table 114. OneMonroe Forged Hoist Ring Product Portfolios and Specifications
- Table 115. OneMonroe Forged Hoist Ring Sales (K Units), Revenue (\$ Million), Price

(US\$/Unit) and Gross Margin (2018-2023)

- Table 116. OneMonroe Main Business
- Table 117. OneMonroe Latest Developments
- Table 118. WiscoLift Basic Information, Forged Hoist Ring Manufacturing Base, Sales Area and Its Competitors
- Table 119. WiscoLift Forged Hoist Ring Product Portfolios and Specifications
- Table 120. WiscoLift Forged Hoist Ring Sales (K Units), Revenue (\$ Million), Price

(US\$/Unit) and Gross Margin (2018-2023)

- Table 121. WiscoLift Main Business
- Table 122. WiscoLift Latest Developments
- Table 123. Concast Basic Information, Forged Hoist Ring Manufacturing Base, Sales Area and Its Competitors
- Table 124. Concast Forged Hoist Ring Product Portfolios and Specifications
- Table 125. Concast Forged Hoist Ring Sales (K Units), Revenue (\$ Million), Price

(US\$/Unit) and Gross Margin (2018-2023)

- Table 126. Concast Main Business
- Table 127. Concast Latest Developments
- Table 128. The Crosby Group Basic Information, Forged Hoist Ring Manufacturing

Base, Sales Area and Its Competitors

- Table 129. The Crosby Group Forged Hoist Ring Product Portfolios and Specifications
- Table 130. The Crosby Group Forged Hoist Ring Sales (K Units), Revenue (\$ Million),

Price (US\$/Unit) and Gross Margin (2018-2023)

- Table 131. The Crosby Group Main Business
- Table 132. The Crosby Group Latest Developments
- Table 133. Carr Lane Basic Information, Forged Hoist Ring Manufacturing Base, Sales Area and Its Competitors
- Table 134. Carr Lane Forged Hoist Ring Product Portfolios and Specifications
- Table 135. Carr Lane Forged Hoist Ring Sales (K Units), Revenue (\$ Million), Price

(US\$/Unit) and Gross Margin (2018-2023)

- Table 136. Carr Lane Main Business
- Table 137. Carr Lane Latest Developments
- Table 138. RABOURDIN Basic Information, Forged Hoist Ring Manufacturing Base,

Sales Area and Its Competitors

Table 139. RABOURDIN Forged Hoist Ring Product Portfolios and Specifications



Table 140. RABOURDIN Forged Hoist Ring Sales (K Units), Revenue (\$ Million), Price (US\$/Unit) and Gross Margin (2018-2023)

Table 141. RABOURDIN Main Business

Table 142. RABOURDIN Latest Developments

Table 143. WDS Component Parts Basic Information, Forged Hoist Ring Manufacturing

Base, Sales Area and Its Competitors

Table 144. WDS Component Parts Forged Hoist Ring Product Portfolios and Specifications

Table 145. WDS Component Parts Forged Hoist Ring Sales (K Units), Revenue (\$ Million), Price (US\$/Unit) and Gross Margin (2018-2023)

Table 146. WDS Component Parts Main Business

Table 147. WDS Component Parts Latest Developments



List Of Figures

LIST OF FIGURES

- Figure 1. Picture of Forged Hoist Ring
- Figure 2. Forged Hoist Ring Report Years Considered
- Figure 3. Research Objectives
- Figure 4. Research Methodology
- Figure 5. Research Process and Data Source
- Figure 6. Global Forged Hoist Ring Sales Growth Rate 2018-2029 (K Units)
- Figure 7. Global Forged Hoist Ring Revenue Growth Rate 2018-2029 (\$ Millions)
- Figure 8. Forged Hoist Ring Sales by Region (2018, 2022 & 2029) & (\$ Millions)
- Figure 9. Product Picture of 360°Swivel
- Figure 10. Product Picture of 180°Swivel
- Figure 11. Global Forged Hoist Ring Sales Market Share by Type in 2022
- Figure 12. Global Forged Hoist Ring Revenue Market Share by Type (2018-2023)
- Figure 13. Forged Hoist Ring Consumed in Construction
- Figure 14. Global Forged Hoist Ring Market: Construction (2018-2023) & (K Units)
- Figure 15. Forged Hoist Ring Consumed in Automotive
- Figure 16. Global Forged Hoist Ring Market: Automotive (2018-2023) & (K Units)
- Figure 17. Forged Hoist Ring Consumed in Others
- Figure 18. Global Forged Hoist Ring Market: Others (2018-2023) & (K Units)
- Figure 19. Global Forged Hoist Ring Sales Market Share by Application (2022)
- Figure 20. Global Forged Hoist Ring Revenue Market Share by Application in 2022
- Figure 21. Forged Hoist Ring Sales Market by Company in 2022 (K Units)
- Figure 22. Global Forged Hoist Ring Sales Market Share by Company in 2022
- Figure 23. Forged Hoist Ring Revenue Market by Company in 2022 (\$ Million)
- Figure 24. Global Forged Hoist Ring Revenue Market Share by Company in 2022
- Figure 25. Global Forged Hoist Ring Sales Market Share by Geographic Region (2018-2023)
- Figure 26. Global Forged Hoist Ring Revenue Market Share by Geographic Region in 2022
- Figure 27. Americas Forged Hoist Ring Sales 2018-2023 (K Units)
- Figure 28. Americas Forged Hoist Ring Revenue 2018-2023 (\$ Millions)
- Figure 29. APAC Forged Hoist Ring Sales 2018-2023 (K Units)
- Figure 30. APAC Forged Hoist Ring Revenue 2018-2023 (\$ Millions)
- Figure 31. Europe Forged Hoist Ring Sales 2018-2023 (K Units)
- Figure 32. Europe Forged Hoist Ring Revenue 2018-2023 (\$ Millions)
- Figure 33. Middle East & Africa Forged Hoist Ring Sales 2018-2023 (K Units)



- Figure 34. Middle East & Africa Forged Hoist Ring Revenue 2018-2023 (\$ Millions)
- Figure 35. Americas Forged Hoist Ring Sales Market Share by Country in 2022
- Figure 36. Americas Forged Hoist Ring Revenue Market Share by Country in 2022
- Figure 37. Americas Forged Hoist Ring Sales Market Share by Type (2018-2023)
- Figure 38. Americas Forged Hoist Ring Sales Market Share by Application (2018-2023)
- Figure 39. United States Forged Hoist Ring Revenue Growth 2018-2023 (\$ Millions)
- Figure 40. Canada Forged Hoist Ring Revenue Growth 2018-2023 (\$ Millions)
- Figure 41. Mexico Forged Hoist Ring Revenue Growth 2018-2023 (\$ Millions)
- Figure 42. Brazil Forged Hoist Ring Revenue Growth 2018-2023 (\$ Millions)
- Figure 43. APAC Forged Hoist Ring Sales Market Share by Region in 2022
- Figure 44. APAC Forged Hoist Ring Revenue Market Share by Regions in 2022
- Figure 45. APAC Forged Hoist Ring Sales Market Share by Type (2018-2023)
- Figure 46. APAC Forged Hoist Ring Sales Market Share by Application (2018-2023)
- Figure 47. China Forged Hoist Ring Revenue Growth 2018-2023 (\$ Millions)
- Figure 48. Japan Forged Hoist Ring Revenue Growth 2018-2023 (\$ Millions)
- Figure 49. South Korea Forged Hoist Ring Revenue Growth 2018-2023 (\$ Millions)
- Figure 50. Southeast Asia Forged Hoist Ring Revenue Growth 2018-2023 (\$ Millions)
- Figure 51. India Forged Hoist Ring Revenue Growth 2018-2023 (\$ Millions)
- Figure 52. Australia Forged Hoist Ring Revenue Growth 2018-2023 (\$ Millions)
- Figure 53. China Taiwan Forged Hoist Ring Revenue Growth 2018-2023 (\$ Millions)
- Figure 54. Europe Forged Hoist Ring Sales Market Share by Country in 2022
- Figure 55. Europe Forged Hoist Ring Revenue Market Share by Country in 2022
- Figure 56. Europe Forged Hoist Ring Sales Market Share by Type (2018-2023)
- Figure 57. Europe Forged Hoist Ring Sales Market Share by Application (2018-2023)
- Figure 58. Germany Forged Hoist Ring Revenue Growth 2018-2023 (\$ Millions)
- Figure 59. France Forged Hoist Ring Revenue Growth 2018-2023 (\$ Millions)
- Figure 60. UK Forged Hoist Ring Revenue Growth 2018-2023 (\$ Millions)
- Figure 61. Italy Forged Hoist Ring Revenue Growth 2018-2023 (\$ Millions)
- Figure 62. Russia Forged Hoist Ring Revenue Growth 2018-2023 (\$ Millions)
- Figure 63. Middle East & Africa Forged Hoist Ring Sales Market Share by Country in 2022
- Figure 64. Middle East & Africa Forged Hoist Ring Revenue Market Share by Country in 2022
- Figure 65. Middle East & Africa Forged Hoist Ring Sales Market Share by Type (2018-2023)
- Figure 66. Middle East & Africa Forged Hoist Ring Sales Market Share by Application (2018-2023)
- Figure 67. Egypt Forged Hoist Ring Revenue Growth 2018-2023 (\$ Millions)
- Figure 68. South Africa Forged Hoist Ring Revenue Growth 2018-2023 (\$ Millions)



- Figure 69. Israel Forged Hoist Ring Revenue Growth 2018-2023 (\$ Millions)
- Figure 70. Turkey Forged Hoist Ring Revenue Growth 2018-2023 (\$ Millions)
- Figure 71. GCC Country Forged Hoist Ring Revenue Growth 2018-2023 (\$ Millions)
- Figure 72. Manufacturing Cost Structure Analysis of Forged Hoist Ring in 2022
- Figure 73. Manufacturing Process Analysis of Forged Hoist Ring
- Figure 74. Industry Chain Structure of Forged Hoist Ring
- Figure 75. Channels of Distribution
- Figure 76. Global Forged Hoist Ring Sales Market Forecast by Region (2024-2029)
- Figure 77. Global Forged Hoist Ring Revenue Market Share Forecast by Region (2024-2029)
- Figure 78. Global Forged Hoist Ring Sales Market Share Forecast by Type (2024-2029)
- Figure 79. Global Forged Hoist Ring Revenue Market Share Forecast by Type (2024-2029)
- Figure 80. Global Forged Hoist Ring Sales Market Share Forecast by Application (2024-2029)
- Figure 81. Global Forged Hoist Ring Revenue Market Share Forecast by Application (2024-2029)



I would like to order

Product name: Global Forged Hoist Ring Market Growth 2023-2029

Product link: https://marketpublishers.com/r/GB105867116DEN.html

Price: US\$ 3,660.00 (Single User License / Electronic Delivery)

If you want to order Corporate License or Hard Copy, please, contact our Customer

Service:

info@marketpublishers.com

Payment

To pay by Credit Card (Visa, MasterCard, American Express, PayPal), please, click button on product page https://marketpublishers.com/r/GB105867116DEN.html

To pay by Wire Transfer, please, fill in your contact details in the form below:

First name:	
Last name:	
Email:	
Company:	
Address:	
City:	
Zip code:	
Country:	
Tel:	
Fax:	
Your message:	
	**All fields are required
	Custumer signature

Please, note that by ordering from marketpublishers.com you are agreeing to our Terms & Conditions at https://marketpublishers.com/docs/terms.html

To place an order via fax simply print this form, fill in the information below and fax the completed form to +44 20 7900 3970