

Global Food Grade Water-based Coated Kraft Paper Market Growth 2024-2030

https://marketpublishers.com/r/G601FB994BB6EN.html

Date: July 2024

Pages: 140

Price: US\$ 3,660.00 (Single User License)

ID: G601FB994BB6EN

Abstracts

The report requires updating with new data and is sent in 48 hours after order is placed.

Food-grade water-based coated kraft paper is coated with a high barrier and water and oil resistant coating on the surface, which can be recycled and directly pulped for papermaking. Plastic-free coated paper is coated with green and environmentally friendly plastic-free coating on the surface of the paper, the coating has a high barrier, which can reduce the adhesion of water on the paper surface, and has a strong hydrophobicity. Plastic-free coated paper coating does not contain plastic components and is biodegradable, recycling can be pulped and re-paper, fibres can be recycled, green and environmentally friendly.

The global Food Grade Water-based Coated Kraft Paper market size is projected to grow from US\$ million in 2024 to US\$ million in 2030; it is expected to grow at a CAGR of %from 2024 to 2030.

LP Information, Inc. (LPI) 'newest research report, the "Food Grade Water-based Coated Kraft Paper Industry Forecast" looks at past sales and reviews total world Food Grade Water-based Coated Kraft Paper sales in 2023, providing a comprehensive analysis by region and market sector of projected Food Grade Water-based Coated Kraft Paper sales for 2024 through 2030. With Food Grade Water-based Coated Kraft Paper sales broken down by region, market sector and sub-sector, this report provides a detailed analysis in US\$ millions of the world Food Grade Water-based Coated Kraft Paper industry.

This Insight Report provides a comprehensive analysis of the global Food Grade Waterbased Coated Kraft Paper landscape and highlights key trends related to product



segmentation, company formation, revenue, and market share, latest development, and M&A activity. This report also analyzes the strategies of leading global companies with a focus on Food Grade Water-based Coated Kraft Paper portfolios and capabilities, market entry strategies, market positions, and geographic footprints, to better understand these firms' unique position in an accelerating global Food Grade Water-based Coated Kraft Paper market.

This Insight Report evaluates the key market trends, drivers, and affecting factors shaping the global outlook for Food Grade Water-based Coated Kraft Paper and breaks down the forecast by Type, by Application, geography, and market size to highlight emerging pockets of opportunity. With a transparent methodology based on hundreds of bottom-up qualitative and quantitative market inputs, this study forecast offers a highly nuanced view of the current state and future trajectory in the global Food Grade Water-based Coated Kraft Paper.

United States market for Food Grade Water-based Coated Kraft Paper is estimated to increase from US\$ million in 2023 to US\$ million by 2030, at a CAGR of % from 2024 through 2030.

China market for Food Grade Water-based Coated Kraft Paper is estimated to increase from US\$ million in 2023 to US\$ million by 2030, at a CAGR of % from 2024 through 2030.

Europe market for Food Grade Water-based Coated Kraft Paper is estimated to increase from US\$ million in 2023 to US\$ million by 2030, at a CAGR of % from 2024 through 2030.

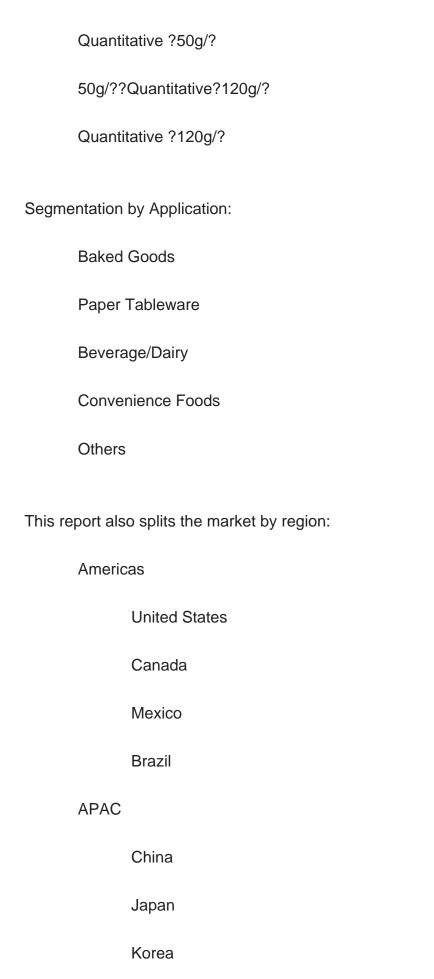
Global key Food Grade Water-based Coated Kraft Paper players cover UPM Specialty Papers, Sappi, Mondi Group, Billerud, Stora Enso, etc. In terms of revenue, the global two largest companies occupied for a share nearly

% in 2023.


This report presents a comprehensive overview, market shares, and growth opportunities of Food Grade Water-based Coated Kraft Paper market by product type, application, key manufacturers and key regions and countries.

Segmentation by Type:







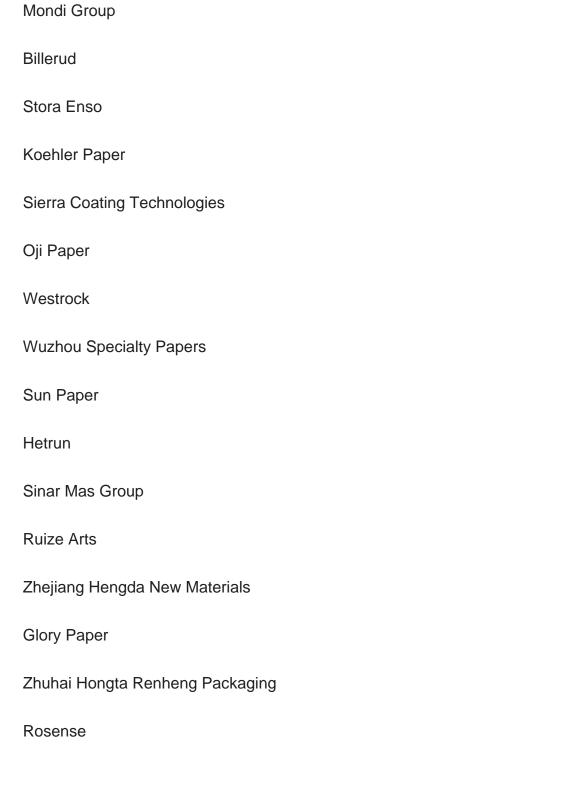


The below companies that are profiled have been selected based on inputs gathered from primary experts and analysing the company's coverage, product portfolio, its market penetration.

UPM Specialty Papers

Sappi





Key Questions Addressed in this Report

What is the 10-year outlook for the global Food Grade Water-based Coated Kraft Paper market?



What factors are driving Food Grade Water-based Coated Kraft Paper market growth, globally and by region?

Which technologies are poised for the fastest growth by market and region?

How do Food Grade Water-based Coated Kraft Paper market opportunities vary by end market size?

How does Food Grade Water-based Coated Kraft Paper break out by Type, by Application?



Contents

1 SCOPE OF THE REPORT

- 1.1 Market Introduction
- 1.2 Years Considered
- 1.3 Research Objectives
- 1.4 Market Research Methodology
- 1.5 Research Process and Data Source
- 1.6 Economic Indicators
- 1.7 Currency Considered
- 1.8 Market Estimation Caveats

2 EXECUTIVE SUMMARY

- 2.1 World Market Overview
 - 2.1.1 Global Food Grade Water-based Coated Kraft Paper Annual Sales 2019-2030
- 2.1.2 World Current & Future Analysis for Food Grade Water-based Coated Kraft Paper by Geographic Region, 2019, 2023 & 2030
- 2.1.3 World Current & Future Analysis for Food Grade Water-based Coated Kraft Paper by Country/Region, 2019, 2023 & 2030
- 2.2 Food Grade Water-based Coated Kraft Paper Segment by Type
 - 2.2.1 Quantitative ?50g/?
 - 2.2.2 50g/??Quantitative?120g/?
 - 2.2.3 Quantitative ?120g/?
- 2.3 Food Grade Water-based Coated Kraft Paper Sales by Type
- 2.3.1 Global Food Grade Water-based Coated Kraft Paper Sales Market Share by Type (2019-2024)
- 2.3.2 Global Food Grade Water-based Coated Kraft Paper Revenue and Market Share by Type (2019-2024)
- 2.3.3 Global Food Grade Water-based Coated Kraft Paper Sale Price by Type (2019-2024)
- 2.4 Food Grade Water-based Coated Kraft Paper Segment by Application
 - 2.4.1 Baked Goods
 - 2.4.2 Paper Tableware
 - 2.4.3 Beverage/Dairy
 - 2.4.4 Convenience Foods
 - 2.4.5 Others
- 2.5 Food Grade Water-based Coated Kraft Paper Sales by Application



- 2.5.1 Global Food Grade Water-based Coated Kraft Paper Sale Market Share by Application (2019-2024)
- 2.5.2 Global Food Grade Water-based Coated Kraft Paper Revenue and Market Share by Application (2019-2024)
- 2.5.3 Global Food Grade Water-based Coated Kraft Paper Sale Price by Application (2019-2024)

3 GLOBAL BY COMPANY

- 3.1 Global Food Grade Water-based Coated Kraft Paper Breakdown Data by Company
- 3.1.1 Global Food Grade Water-based Coated Kraft Paper Annual Sales by Company (2019-2024)
- 3.1.2 Global Food Grade Water-based Coated Kraft Paper Sales Market Share by Company (2019-2024)
- 3.2 Global Food Grade Water-based Coated Kraft Paper Annual Revenue by Company (2019-2024)
- 3.2.1 Global Food Grade Water-based Coated Kraft Paper Revenue by Company (2019-2024)
- 3.2.2 Global Food Grade Water-based Coated Kraft Paper Revenue Market Share by Company (2019-2024)
- 3.3 Global Food Grade Water-based Coated Kraft Paper Sale Price by Company
- 3.4 Key Manufacturers Food Grade Water-based Coated Kraft Paper Producing Area Distribution, Sales Area, Product Type
- 3.4.1 Key Manufacturers Food Grade Water-based Coated Kraft Paper Product Location Distribution
 - 3.4.2 Players Food Grade Water-based Coated Kraft Paper Products Offered
- 3.5 Market Concentration Rate Analysis
 - 3.5.1 Competition Landscape Analysis
 - 3.5.2 Concentration Ratio (CR3, CR5 and CR10) & (2019-2024)
- 3.6 New Products and Potential Entrants
- 3.7 Market M&A Activity & Strategy

4 WORLD HISTORIC REVIEW FOR FOOD GRADE WATER-BASED COATED KRAFT PAPER BY GEOGRAPHIC REGION

- 4.1 World Historic Food Grade Water-based Coated Kraft Paper Market Size by Geographic Region (2019-2024)
- 4.1.1 Global Food Grade Water-based Coated Kraft Paper Annual Sales by Geographic Region (2019-2024)



- 4.1.2 Global Food Grade Water-based Coated Kraft Paper Annual Revenue by Geographic Region (2019-2024)
- 4.2 World Historic Food Grade Water-based Coated Kraft Paper Market Size by Country/Region (2019-2024)
- 4.2.1 Global Food Grade Water-based Coated Kraft Paper Annual Sales by Country/Region (2019-2024)
- 4.2.2 Global Food Grade Water-based Coated Kraft Paper Annual Revenue by Country/Region (2019-2024)
- 4.3 Americas Food Grade Water-based Coated Kraft Paper Sales Growth
- 4.4 APAC Food Grade Water-based Coated Kraft Paper Sales Growth
- 4.5 Europe Food Grade Water-based Coated Kraft Paper Sales Growth
- 4.6 Middle East & Africa Food Grade Water-based Coated Kraft Paper Sales Growth

5 AMERICAS

- 5.1 Americas Food Grade Water-based Coated Kraft Paper Sales by Country
- 5.1.1 Americas Food Grade Water-based Coated Kraft Paper Sales by Country (2019-2024)
- 5.1.2 Americas Food Grade Water-based Coated Kraft Paper Revenue by Country (2019-2024)
- 5.2 Americas Food Grade Water-based Coated Kraft Paper Sales by Type (2019-2024)
- 5.3 Americas Food Grade Water-based Coated Kraft Paper Sales by Application (2019-2024)
- 5.4 United States
- 5.5 Canada
- 5.6 Mexico
- 5.7 Brazil

6 APAC

- 6.1 APAC Food Grade Water-based Coated Kraft Paper Sales by Region
- 6.1.1 APAC Food Grade Water-based Coated Kraft Paper Sales by Region (2019-2024)
- 6.1.2 APAC Food Grade Water-based Coated Kraft Paper Revenue by Region (2019-2024)
- 6.2 APAC Food Grade Water-based Coated Kraft Paper Sales by Type (2019-2024)
- 6.3 APAC Food Grade Water-based Coated Kraft Paper Sales by Application (2019-2024)
- 6.4 China



- 6.5 Japan
- 6.6 South Korea
- 6.7 Southeast Asia
- 6.8 India
- 6.9 Australia
- 6.10 China Taiwan

7 EUROPE

- 7.1 Europe Food Grade Water-based Coated Kraft Paper by Country
- 7.1.1 Europe Food Grade Water-based Coated Kraft Paper Sales by Country (2019-2024)
- 7.1.2 Europe Food Grade Water-based Coated Kraft Paper Revenue by Country (2019-2024)
- 7.2 Europe Food Grade Water-based Coated Kraft Paper Sales by Type (2019-2024)
- 7.3 Europe Food Grade Water-based Coated Kraft Paper Sales by Application (2019-2024)
- 7.4 Germany
- 7.5 France
- 7.6 UK
- 7.7 Italy
- 7.8 Russia

8 MIDDLE EAST & AFRICA

- 8.1 Middle East & Africa Food Grade Water-based Coated Kraft Paper by Country
- 8.1.1 Middle East & Africa Food Grade Water-based Coated Kraft Paper Sales by Country (2019-2024)
- 8.1.2 Middle East & Africa Food Grade Water-based Coated Kraft Paper Revenue by Country (2019-2024)
- 8.2 Middle East & Africa Food Grade Water-based Coated Kraft Paper Sales by Type (2019-2024)
- 8.3 Middle East & Africa Food Grade Water-based Coated Kraft Paper Sales by Application (2019-2024)
- 8.4 Egypt
- 8.5 South Africa
- 8.6 Israel
- 8.7 Turkey
- 8.8 GCC Countries



9 MARKET DRIVERS, CHALLENGES AND TRENDS

- 9.1 Market Drivers & Growth Opportunities
- 9.2 Market Challenges & Risks
- 9.3 Industry Trends

10 MANUFACTURING COST STRUCTURE ANALYSIS

- 10.1 Raw Material and Suppliers
- 10.2 Manufacturing Cost Structure Analysis of Food Grade Water-based Coated Kraft Paper
- 10.3 Manufacturing Process Analysis of Food Grade Water-based Coated Kraft Paper
- 10.4 Industry Chain Structure of Food Grade Water-based Coated Kraft Paper

11 MARKETING, DISTRIBUTORS AND CUSTOMER

- 11.1 Sales Channel
 - 11.1.1 Direct Channels
 - 11.1.2 Indirect Channels
- 11.2 Food Grade Water-based Coated Kraft Paper Distributors
- 11.3 Food Grade Water-based Coated Kraft Paper Customer

12 WORLD FORECAST REVIEW FOR FOOD GRADE WATER-BASED COATED KRAFT PAPER BY GEOGRAPHIC REGION

- 12.1 Global Food Grade Water-based Coated Kraft Paper Market Size Forecast by Region
- 12.1.1 Global Food Grade Water-based Coated Kraft Paper Forecast by Region (2025-2030)
- 12.1.2 Global Food Grade Water-based Coated Kraft Paper Annual Revenue Forecast by Region (2025-2030)
- 12.2 Americas Forecast by Country (2025-2030)
- 12.3 APAC Forecast by Region (2025-2030)
- 12.4 Europe Forecast by Country (2025-2030)
- 12.5 Middle East & Africa Forecast by Country (2025-2030)
- 12.6 Global Food Grade Water-based Coated Kraft Paper Forecast by Type (2025-2030)
- 12.7 Global Food Grade Water-based Coated Kraft Paper Forecast by Application



(2025-2030)

13 KEY PLAYERS ANALYSIS

- 13.1 UPM Specialty Papers
 - 13.1.1 UPM Specialty Papers Company Information
- 13.1.2 UPM Specialty Papers Food Grade Water-based Coated Kraft Paper Product Portfolios and Specifications
- 13.1.3 UPM Specialty Papers Food Grade Water-based Coated Kraft Paper Sales, Revenue, Price and Gross Margin (2019-2024)
 - 13.1.4 UPM Specialty Papers Main Business Overview
 - 13.1.5 UPM Specialty Papers Latest Developments
- 13.2 Sappi
 - 13.2.1 Sappi Company Information
- 13.2.2 Sappi Food Grade Water-based Coated Kraft Paper Product Portfolios and Specifications
- 13.2.3 Sappi Food Grade Water-based Coated Kraft Paper Sales, Revenue, Price and Gross Margin (2019-2024)
 - 13.2.4 Sappi Main Business Overview
 - 13.2.5 Sappi Latest Developments
- 13.3 Mondi Group
 - 13.3.1 Mondi Group Company Information
- 13.3.2 Mondi Group Food Grade Water-based Coated Kraft Paper Product Portfolios and Specifications
- 13.3.3 Mondi Group Food Grade Water-based Coated Kraft Paper Sales, Revenue, Price and Gross Margin (2019-2024)
 - 13.3.4 Mondi Group Main Business Overview
 - 13.3.5 Mondi Group Latest Developments
- 13.4 Billerud
 - 13.4.1 Billerud Company Information
- 13.4.2 Billerud Food Grade Water-based Coated Kraft Paper Product Portfolios and Specifications
- 13.4.3 Billerud Food Grade Water-based Coated Kraft Paper Sales, Revenue, Price and Gross Margin (2019-2024)
 - 13.4.4 Billerud Main Business Overview
 - 13.4.5 Billerud Latest Developments
- 13.5 Stora Enso
- 13.5.1 Stora Enso Company Information
- 13.5.2 Stora Enso Food Grade Water-based Coated Kraft Paper Product Portfolios



and Specifications

- 13.5.3 Stora Enso Food Grade Water-based Coated Kraft Paper Sales, Revenue, Price and Gross Margin (2019-2024)
 - 13.5.4 Stora Enso Main Business Overview
 - 13.5.5 Stora Enso Latest Developments
- 13.6 Koehler Paper
 - 13.6.1 Koehler Paper Company Information
- 13.6.2 Koehler Paper Food Grade Water-based Coated Kraft Paper Product Portfolios and Specifications
- 13.6.3 Koehler Paper Food Grade Water-based Coated Kraft Paper Sales, Revenue, Price and Gross Margin (2019-2024)
 - 13.6.4 Koehler Paper Main Business Overview
 - 13.6.5 Koehler Paper Latest Developments
- 13.7 Sierra Coating Technologies
 - 13.7.1 Sierra Coating Technologies Company Information
- 13.7.2 Sierra Coating Technologies Food Grade Water-based Coated Kraft Paper Product Portfolios and Specifications
- 13.7.3 Sierra Coating Technologies Food Grade Water-based Coated Kraft Paper Sales, Revenue, Price and Gross Margin (2019-2024)
 - 13.7.4 Sierra Coating Technologies Main Business Overview
 - 13.7.5 Sierra Coating Technologies Latest Developments
- 13.8 Oji Paper
 - 13.8.1 Oji Paper Company Information
- 13.8.2 Oji Paper Food Grade Water-based Coated Kraft Paper Product Portfolios and Specifications
- 13.8.3 Oji Paper Food Grade Water-based Coated Kraft Paper Sales, Revenue, Price and Gross Margin (2019-2024)
 - 13.8.4 Oji Paper Main Business Overview
 - 13.8.5 Oji Paper Latest Developments
- 13.9 Westrock
 - 13.9.1 Westrock Company Information
- 13.9.2 Westrock Food Grade Water-based Coated Kraft Paper Product Portfolios and Specifications
- 13.9.3 Westrock Food Grade Water-based Coated Kraft Paper Sales, Revenue, Price and Gross Margin (2019-2024)
 - 13.9.4 Westrock Main Business Overview
 - 13.9.5 Westrock Latest Developments
- 13.10 Wuzhou Specialty Papers
- 13.10.1 Wuzhou Specialty Papers Company Information



- 13.10.2 Wuzhou Specialty Papers Food Grade Water-based Coated Kraft Paper Product Portfolios and Specifications
- 13.10.3 Wuzhou Specialty Papers Food Grade Water-based Coated Kraft Paper Sales, Revenue, Price and Gross Margin (2019-2024)
- 13.10.4 Wuzhou Specialty Papers Main Business Overview
- 13.10.5 Wuzhou Specialty Papers Latest Developments
- 13.11 Sun Paper
 - 13.11.1 Sun Paper Company Information
- 13.11.2 Sun Paper Food Grade Water-based Coated Kraft Paper Product Portfolios and Specifications
- 13.11.3 Sun Paper Food Grade Water-based Coated Kraft Paper Sales, Revenue, Price and Gross Margin (2019-2024)
 - 13.11.4 Sun Paper Main Business Overview
- 13.11.5 Sun Paper Latest Developments
- 13.12 Hetrun
 - 13.12.1 Hetrun Company Information
- 13.12.2 Hetrun Food Grade Water-based Coated Kraft Paper Product Portfolios and Specifications
- 13.12.3 Hetrun Food Grade Water-based Coated Kraft Paper Sales, Revenue, Price and Gross Margin (2019-2024)
 - 13.12.4 Hetrun Main Business Overview
 - 13.12.5 Hetrun Latest Developments
- 13.13 Sinar Mas Group
 - 13.13.1 Sinar Mas Group Company Information
- 13.13.2 Sinar Mas Group Food Grade Water-based Coated Kraft Paper Product Portfolios and Specifications
- 13.13.3 Sinar Mas Group Food Grade Water-based Coated Kraft Paper Sales, Revenue, Price and Gross Margin (2019-2024)
- 13.13.4 Sinar Mas Group Main Business Overview
- 13.13.5 Sinar Mas Group Latest Developments
- 13.14 Ruize Arts
 - 13.14.1 Ruize Arts Company Information
- 13.14.2 Ruize Arts Food Grade Water-based Coated Kraft Paper Product Portfolios and Specifications
- 13.14.3 Ruize Arts Food Grade Water-based Coated Kraft Paper Sales, Revenue, Price and Gross Margin (2019-2024)
 - 13.14.4 Ruize Arts Main Business Overview
 - 13.14.5 Ruize Arts Latest Developments
- 13.15 Zhejiang Hengda New Materials



- 13.15.1 Zhejiang Hengda New Materials Company Information
- 13.15.2 Zhejiang Hengda New Materials Food Grade Water-based Coated Kraft Paper Product Portfolios and Specifications
- 13.15.3 Zhejiang Hengda New Materials Food Grade Water-based Coated Kraft Paper Sales, Revenue, Price and Gross Margin (2019-2024)
 - 13.15.4 Zhejiang Hengda New Materials Main Business Overview
 - 13.15.5 Zhejiang Hengda New Materials Latest Developments
- 13.16 Glory Paper
 - 13.16.1 Glory Paper Company Information
- 13.16.2 Glory Paper Food Grade Water-based Coated Kraft Paper Product Portfolios and Specifications
- 13.16.3 Glory Paper Food Grade Water-based Coated Kraft Paper Sales, Revenue, Price and Gross Margin (2019-2024)
 - 13.16.4 Glory Paper Main Business Overview
 - 13.16.5 Glory Paper Latest Developments
- 13.17 Zhuhai Hongta Renheng Packaging
 - 13.17.1 Zhuhai Hongta Renheng Packaging Company Information
- 13.17.2 Zhuhai Hongta Renheng Packaging Food Grade Water-based Coated Kraft Paper Product Portfolios and Specifications
- 13.17.3 Zhuhai Hongta Renheng Packaging Food Grade Water-based Coated Kraft Paper Sales, Revenue, Price and Gross Margin (2019-2024)
 - 13.17.4 Zhuhai Hongta Renheng Packaging Main Business Overview
 - 13.17.5 Zhuhai Hongta Renheng Packaging Latest Developments
- 13.18 Rosense
 - 13.18.1 Rosense Company Information
- 13.18.2 Rosense Food Grade Water-based Coated Kraft Paper Product Portfolios and Specifications
- 13.18.3 Rosense Food Grade Water-based Coated Kraft Paper Sales, Revenue, Price and Gross Margin (2019-2024)
 - 13.18.4 Rosense Main Business Overview
 - 13.18.5 Rosense Latest Developments

14 RESEARCH FINDINGS AND CONCLUSION



List Of Tables

LIST OF TABLES

Table 1. Food Grade Water-based Coated Kraft Paper Annual Sales CAGR by Geographic Region (2019, 2023 & 2030) & (\$ millions)

Table 2. Food Grade Water-based Coated Kraft Paper Annual Sales CAGR by Country/Region (2019, 2023 & 2030) & (\$ millions)

Table 3. Major Players of Quantitative ?50g/?

Table 4. Major Players of 50g/??Quantitative?120g/?

Table 5. Major Players of Quantitative ?120g/?

Table 6. Global Food Grade Water-based Coated Kraft Paper Sales by Type (2019-2024) & (Tons)

Table 7. Global Food Grade Water-based Coated Kraft Paper Sales Market Share by Type (2019-2024)

Table 8. Global Food Grade Water-based Coated Kraft Paper Revenue by Type (2019-2024) & (\$ million)

Table 9. Global Food Grade Water-based Coated Kraft Paper Revenue Market Share by Type (2019-2024)

Table 10. Global Food Grade Water-based Coated Kraft Paper Sale Price by Type (2019-2024) & (US\$/Ton)

Table 11. Global Food Grade Water-based Coated Kraft Paper Sale by Application (2019-2024) & (Tons)

Table 12. Global Food Grade Water-based Coated Kraft Paper Sale Market Share by Application (2019-2024)

Table 13. Global Food Grade Water-based Coated Kraft Paper Revenue by Application (2019-2024) & (\$ million)

Table 14. Global Food Grade Water-based Coated Kraft Paper Revenue Market Share by Application (2019-2024)

Table 15. Global Food Grade Water-based Coated Kraft Paper Sale Price by Application (2019-2024) & (US\$/Ton)

Table 16. Global Food Grade Water-based Coated Kraft Paper Sales by Company (2019-2024) & (Tons)

Table 17. Global Food Grade Water-based Coated Kraft Paper Sales Market Share by Company (2019-2024)

Table 18. Global Food Grade Water-based Coated Kraft Paper Revenue by Company (2019-2024) & (\$ millions)

Table 19. Global Food Grade Water-based Coated Kraft Paper Revenue Market Share by Company (2019-2024)



Table 20. Global Food Grade Water-based Coated Kraft Paper Sale Price by Company (2019-2024) & (US\$/Ton)

Table 21. Key Manufacturers Food Grade Water-based Coated Kraft Paper Producing Area Distribution and Sales Area

Table 22. Players Food Grade Water-based Coated Kraft Paper Products Offered

Table 23. Food Grade Water-based Coated Kraft Paper Concentration Ratio (CR3, CR5 and CR10) & (2019-2024)

Table 24. New Products and Potential Entrants

Table 25. Market M&A Activity & Strategy

Table 26. Global Food Grade Water-based Coated Kraft Paper Sales by Geographic Region (2019-2024) & (Tons)

Table 27. Global Food Grade Water-based Coated Kraft Paper Sales Market Share Geographic Region (2019-2024)

Table 28. Global Food Grade Water-based Coated Kraft Paper Revenue by Geographic Region (2019-2024) & (\$ millions)

Table 29. Global Food Grade Water-based Coated Kraft Paper Revenue Market Share by Geographic Region (2019-2024)

Table 30. Global Food Grade Water-based Coated Kraft Paper Sales by Country/Region (2019-2024) & (Tons)

Table 31. Global Food Grade Water-based Coated Kraft Paper Sales Market Share by Country/Region (2019-2024)

Table 32. Global Food Grade Water-based Coated Kraft Paper Revenue by Country/Region (2019-2024) & (\$ millions)

Table 33. Global Food Grade Water-based Coated Kraft Paper Revenue Market Share by Country/Region (2019-2024)

Table 34. Americas Food Grade Water-based Coated Kraft Paper Sales by Country (2019-2024) & (Tons)

Table 35. Americas Food Grade Water-based Coated Kraft Paper Sales Market Share by Country (2019-2024)

Table 36. Americas Food Grade Water-based Coated Kraft Paper Revenue by Country (2019-2024) & (\$ millions)

Table 37. Americas Food Grade Water-based Coated Kraft Paper Sales by Type (2019-2024) & (Tons)

Table 38. Americas Food Grade Water-based Coated Kraft Paper Sales by Application (2019-2024) & (Tons)

Table 39. APAC Food Grade Water-based Coated Kraft Paper Sales by Region (2019-2024) & (Tons)

Table 40. APAC Food Grade Water-based Coated Kraft Paper Sales Market Share by Region (2019-2024)



- Table 41. APAC Food Grade Water-based Coated Kraft Paper Revenue by Region (2019-2024) & (\$ millions)
- Table 42. APAC Food Grade Water-based Coated Kraft Paper Sales by Type (2019-2024) & (Tons)
- Table 43. APAC Food Grade Water-based Coated Kraft Paper Sales by Application (2019-2024) & (Tons)
- Table 44. Europe Food Grade Water-based Coated Kraft Paper Sales by Country (2019-2024) & (Tons)
- Table 45. Europe Food Grade Water-based Coated Kraft Paper Revenue by Country (2019-2024) & (\$ millions)
- Table 46. Europe Food Grade Water-based Coated Kraft Paper Sales by Type (2019-2024) & (Tons)
- Table 47. Europe Food Grade Water-based Coated Kraft Paper Sales by Application (2019-2024) & (Tons)
- Table 48. Middle East & Africa Food Grade Water-based Coated Kraft Paper Sales by Country (2019-2024) & (Tons)
- Table 49. Middle East & Africa Food Grade Water-based Coated Kraft Paper Revenue Market Share by Country (2019-2024)
- Table 50. Middle East & Africa Food Grade Water-based Coated Kraft Paper Sales by Type (2019-2024) & (Tons)
- Table 51. Middle East & Africa Food Grade Water-based Coated Kraft Paper Sales by Application (2019-2024) & (Tons)
- Table 52. Key Market Drivers & Growth Opportunities of Food Grade Water-based Coated Kraft Paper
- Table 53. Key Market Challenges & Risks of Food Grade Water-based Coated Kraft Paper
- Table 54. Key Industry Trends of Food Grade Water-based Coated Kraft Paper
- Table 55. Food Grade Water-based Coated Kraft Paper Raw Material
- Table 56. Key Suppliers of Raw Materials
- Table 57. Food Grade Water-based Coated Kraft Paper Distributors List
- Table 58. Food Grade Water-based Coated Kraft Paper Customer List
- Table 59. Global Food Grade Water-based Coated Kraft Paper Sales Forecast by Region (2025-2030) & (Tons)
- Table 60. Global Food Grade Water-based Coated Kraft Paper Revenue Forecast by Region (2025-2030) & (\$ millions)
- Table 61. Americas Food Grade Water-based Coated Kraft Paper Sales Forecast by Country (2025-2030) & (Tons)
- Table 62. Americas Food Grade Water-based Coated Kraft Paper Annual Revenue Forecast by Country (2025-2030) & (\$ millions)



Table 63. APAC Food Grade Water-based Coated Kraft Paper Sales Forecast by Region (2025-2030) & (Tons)

Table 64. APAC Food Grade Water-based Coated Kraft Paper Annual Revenue Forecast by Region (2025-2030) & (\$ millions)

Table 65. Europe Food Grade Water-based Coated Kraft Paper Sales Forecast by Country (2025-2030) & (Tons)

Table 66. Europe Food Grade Water-based Coated Kraft Paper Revenue Forecast by Country (2025-2030) & (\$ millions)

Table 67. Middle East & Africa Food Grade Water-based Coated Kraft Paper Sales Forecast by Country (2025-2030) & (Tons)

Table 68. Middle East & Africa Food Grade Water-based Coated Kraft Paper Revenue Forecast by Country (2025-2030) & (\$ millions)

Table 69. Global Food Grade Water-based Coated Kraft Paper Sales Forecast by Type (2025-2030) & (Tons)

Table 70. Global Food Grade Water-based Coated Kraft Paper Revenue Forecast by Type (2025-2030) & (\$ millions)

Table 71. Global Food Grade Water-based Coated Kraft Paper Sales Forecast by Application (2025-2030) & (Tons)

Table 72. Global Food Grade Water-based Coated Kraft Paper Revenue Forecast by Application (2025-2030) & (\$ millions)

Table 73. UPM Specialty Papers Basic Information, Food Grade Water-based Coated Kraft Paper Manufacturing Base, Sales Area and Its Competitors

Table 74. UPM Specialty Papers Food Grade Water-based Coated Kraft Paper Product Portfolios and Specifications

Table 75. UPM Specialty Papers Food Grade Water-based Coated Kraft Paper Sales (Tons), Revenue (\$ Million), Price (US\$/Ton) and Gross Margin (2019-2024)

Table 76. UPM Specialty Papers Main Business

Table 77. UPM Specialty Papers Latest Developments

Table 78. Sappi Basic Information, Food Grade Water-based Coated Kraft Paper Manufacturing Base, Sales Area and Its Competitors

Table 79. Sappi Food Grade Water-based Coated Kraft Paper Product Portfolios and Specifications

Table 80. Sappi Food Grade Water-based Coated Kraft Paper Sales (Tons), Revenue (\$ Million), Price (US\$/Ton) and Gross Margin (2019-2024)

Table 81. Sappi Main Business

Table 82. Sappi Latest Developments

Table 83. Mondi Group Basic Information, Food Grade Water-based Coated Kraft Paper Manufacturing Base, Sales Area and Its Competitors

Table 84. Mondi Group Food Grade Water-based Coated Kraft Paper Product Portfolios



and Specifications

Table 85. Mondi Group Food Grade Water-based Coated Kraft Paper Sales (Tons),

Revenue (\$ Million), Price (US\$/Ton) and Gross Margin (2019-2024)

Table 86. Mondi Group Main Business

Table 87. Mondi Group Latest Developments

Table 88. Billerud Basic Information, Food Grade Water-based Coated Kraft Paper

Manufacturing Base, Sales Area and Its Competitors

Table 89. Billerud Food Grade Water-based Coated Kraft Paper Product Portfolios and Specifications

Table 90. Billerud Food Grade Water-based Coated Kraft Paper Sales (Tons), Revenue (\$ Million), Price (US\$/Ton) and Gross Margin (2019-2024)

Table 91. Billerud Main Business

Table 92. Billerud Latest Developments

Table 93. Stora Enso Basic Information, Food Grade Water-based Coated Kraft Paper Manufacturing Base, Sales Area and Its Competitors

Table 94. Stora Enso Food Grade Water-based Coated Kraft Paper Product Portfolios and Specifications

Table 95. Stora Enso Food Grade Water-based Coated Kraft Paper Sales (Tons),

Revenue (\$ Million), Price (US\$/Ton) and Gross Margin (2019-2024)

Table 96. Stora Enso Main Business

Table 97. Stora Enso Latest Developments

Table 98. Koehler Paper Basic Information, Food Grade Water-based Coated Kraft

Paper Manufacturing Base, Sales Area and Its Competitors

Table 99. Koehler Paper Food Grade Water-based Coated Kraft Paper Product

Portfolios and Specifications

Table 100. Koehler Paper Food Grade Water-based Coated Kraft Paper Sales (Tons),

Revenue (\$ Million), Price (US\$/Ton) and Gross Margin (2019-2024)

Table 101. Koehler Paper Main Business

Table 102. Koehler Paper Latest Developments

Table 103. Sierra Coating Technologies Basic Information, Food Grade Water-based

Coated Kraft Paper Manufacturing Base, Sales Area and Its Competitors

Table 104. Sierra Coating Technologies Food Grade Water-based Coated Kraft Paper

Product Portfolios and Specifications

Table 105. Sierra Coating Technologies Food Grade Water-based Coated Kraft Paper

Sales (Tons), Revenue (\$ Million), Price (US\$/Ton) and Gross Margin (2019-2024)

Table 106. Sierra Coating Technologies Main Business

Table 107. Sierra Coating Technologies Latest Developments

Table 108. Oji Paper Basic Information, Food Grade Water-based Coated Kraft Paper

Manufacturing Base, Sales Area and Its Competitors



Table 109. Oji Paper Food Grade Water-based Coated Kraft Paper Product Portfolios and Specifications

Table 110. Oji Paper Food Grade Water-based Coated Kraft Paper Sales (Tons),

Revenue (\$ Million), Price (US\$/Ton) and Gross Margin (2019-2024)

Table 111. Oji Paper Main Business

Table 112. Oji Paper Latest Developments

Table 113. Westrock Basic Information, Food Grade Water-based Coated Kraft Paper Manufacturing Base, Sales Area and Its Competitors

Table 114. Westrock Food Grade Water-based Coated Kraft Paper Product Portfolios and Specifications

Table 115. Westrock Food Grade Water-based Coated Kraft Paper Sales (Tons),

Revenue (\$ Million), Price (US\$/Ton) and Gross Margin (2019-2024)

Table 116. Westrock Main Business

Table 117. Westrock Latest Developments

Table 118. Wuzhou Specialty Papers Basic Information, Food Grade Water-based

Coated Kraft Paper Manufacturing Base, Sales Area and Its Competitors

Table 119. Wuzhou Specialty Papers Food Grade Water-based Coated Kraft Paper Product Portfolios and Specifications

Table 120. Wuzhou Specialty Papers Food Grade Water-based Coated Kraft Paper

Sales (Tons), Revenue (\$ Million), Price (US\$/Ton) and Gross Margin (2019-2024)

Table 121. Wuzhou Specialty Papers Main Business

Table 122. Wuzhou Specialty Papers Latest Developments

Table 123. Sun Paper Basic Information, Food Grade Water-based Coated Kraft Paper Manufacturing Base, Sales Area and Its Competitors

Table 124. Sun Paper Food Grade Water-based Coated Kraft Paper Product Portfolios and Specifications

Table 125. Sun Paper Food Grade Water-based Coated Kraft Paper Sales (Tons),

Revenue (\$ Million), Price (US\$/Ton) and Gross Margin (2019-2024)

Table 126. Sun Paper Main Business

Table 127. Sun Paper Latest Developments

Table 128. Hetrun Basic Information, Food Grade Water-based Coated Kraft Paper Manufacturing Base, Sales Area and Its Competitors

Table 129. Hetrun Food Grade Water-based Coated Kraft Paper Product Portfolios and Specifications

Table 130. Hetrun Food Grade Water-based Coated Kraft Paper Sales (Tons), Revenue (\$ Million), Price (US\$/Ton) and Gross Margin (2019-2024)

Table 131. Hetrun Main Business

Table 132. Hetrun Latest Developments

Table 133. Sinar Mas Group Basic Information, Food Grade Water-based Coated Kraft



Paper Manufacturing Base, Sales Area and Its Competitors

Table 134. Sinar Mas Group Food Grade Water-based Coated Kraft Paper Product Portfolios and Specifications

Table 135. Sinar Mas Group Food Grade Water-based Coated Kraft Paper Sales (Tons), Revenue (\$ Million), Price (US\$/Ton) and Gross Margin (2019-2024)

Table 136. Sinar Mas Group Main Business

Table 137. Sinar Mas Group Latest Developments

Table 138. Ruize Arts Basic Information, Food Grade Water-based Coated Kraft Paper Manufacturing Base, Sales Area and Its Competitors

Table 139. Ruize Arts Food Grade Water-based Coated Kraft Paper Product Portfolios and Specifications

Table 140. Ruize Arts Food Grade Water-based Coated Kraft Paper Sales (Tons), Revenue (\$ Million), Price (US\$/Ton) and Gross Margin (2019-2024)

Table 141. Ruize Arts Main Business

Table 142. Ruize Arts Latest Developments

Table 143. Zhejiang Hengda New Materials Basic Information, Food Grade Water-

based Coated Kraft Paper Manufacturing Base, Sales Area and Its Competitors

Table 144. Zhejiang Hengda New Materials Food Grade Water-based Coated Kraft Paper Product Portfolios and Specifications

Table 145. Zhejiang Hengda New Materials Food Grade Water-based Coated Kraft Paper Sales (Tons), Revenue (\$ Million), Price (US\$/Ton) and Gross Margin (2019-2024)

Table 146. Zhejiang Hengda New Materials Main Business

Table 147. Zhejiang Hengda New Materials Latest Developments

Table 148. Glory Paper Basic Information, Food Grade Water-based Coated Kraft

Paper Manufacturing Base, Sales Area and Its Competitors

Table 149. Glory Paper Food Grade Water-based Coated Kraft Paper Product Portfolios and Specifications

Table 150. Glory Paper Food Grade Water-based Coated Kraft Paper Sales (Tons),

Revenue (\$ Million), Price (US\$/Ton) and Gross Margin (2019-2024)

Table 151. Glory Paper Main Business

Table 152. Glory Paper Latest Developments

Table 153. Zhuhai Hongta Renheng Packaging Basic Information, Food Grade Water-

based Coated Kraft Paper Manufacturing Base, Sales Area and Its Competitors

Table 154. Zhuhai Hongta Renheng Packaging Food Grade Water-based Coated Kraft Paper Product Portfolios and Specifications

Table 155. Zhuhai Hongta Renheng Packaging Food Grade Water-based Coated Kraft Paper Sales (Tons), Revenue (\$ Million), Price (US\$/Ton) and Gross Margin (2019-2024)



Table 156. Zhuhai Hongta Renheng Packaging Main Business

Table 157. Zhuhai Hongta Renheng Packaging Latest Developments

Table 158. Rosense Basic Information, Food Grade Water-based Coated Kraft Paper Manufacturing Base, Sales Area and Its Competitors

Table 159. Rosense Food Grade Water-based Coated Kraft Paper Product Portfolios and Specifications

Table 160. Rosense Food Grade Water-based Coated Kraft Paper Sales (Tons),

Revenue (\$ Million), Price (US\$/Ton) and Gross Margin (2019-2024)

Table 161. Rosense Main Business

Table 162. Rosense Latest Developments



List Of Figures

LIST OF FIGURES

- Figure 1. Picture of Food Grade Water-based Coated Kraft Paper
- Figure 2. Food Grade Water-based Coated Kraft Paper Report Years Considered
- Figure 3. Research Objectives
- Figure 4. Research Methodology
- Figure 5. Research Process and Data Source
- Figure 6. Global Food Grade Water-based Coated Kraft Paper Sales Growth Rate 2019-2030 (Tons)
- Figure 7. Global Food Grade Water-based Coated Kraft Paper Revenue Growth Rate 2019-2030 (\$ millions)
- Figure 8. Food Grade Water-based Coated Kraft Paper Sales by Geographic Region (2019, 2023 & 2030) & (\$ millions)
- Figure 9. Food Grade Water-based Coated Kraft Paper Sales Market Share by Country/Region (2023)
- Figure 10. Food Grade Water-based Coated Kraft Paper Sales Market Share by Country/Region (2019, 2023 & 2030)
- Figure 11. Product Picture of Quantitative ?50g/?
- Figure 12. Product Picture of 50g/??Quantitative?120g/?
- Figure 13. Product Picture of Quantitative ?120g/?
- Figure 14. Global Food Grade Water-based Coated Kraft Paper Sales Market Share by Type in 2023
- Figure 15. Global Food Grade Water-based Coated Kraft Paper Revenue Market Share by Type (2019-2024)
- Figure 16. Food Grade Water-based Coated Kraft Paper Consumed in Baked Goods
- Figure 17. Global Food Grade Water-based Coated Kraft Paper Market: Baked Goods (2019-2024) & (Tons)
- Figure 18. Food Grade Water-based Coated Kraft Paper Consumed in Paper Tableware
- Figure 19. Global Food Grade Water-based Coated Kraft Paper Market: Paper Tableware (2019-2024) & (Tons)
- Figure 20. Food Grade Water-based Coated Kraft Paper Consumed in Beverage/Dairy
- Figure 21. Global Food Grade Water-based Coated Kraft Paper Market: Beverage/Dairy (2019-2024) & (Tons)
- Figure 22. Food Grade Water-based Coated Kraft Paper Consumed in Convenience Foods
- Figure 23. Global Food Grade Water-based Coated Kraft Paper Market: Convenience



- Foods (2019-2024) & (Tons)
- Figure 24. Food Grade Water-based Coated Kraft Paper Consumed in Others
- Figure 25. Global Food Grade Water-based Coated Kraft Paper Market: Others (2019-2024) & (Tons)
- Figure 26. Global Food Grade Water-based Coated Kraft Paper Sale Market Share by Application (2023)
- Figure 27. Global Food Grade Water-based Coated Kraft Paper Revenue Market Share by Application in 2023
- Figure 28. Food Grade Water-based Coated Kraft Paper Sales by Company in 2023 (Tons)
- Figure 29. Global Food Grade Water-based Coated Kraft Paper Sales Market Share by Company in 2023
- Figure 30. Food Grade Water-based Coated Kraft Paper Revenue by Company in 2023 (\$ millions)
- Figure 31. Global Food Grade Water-based Coated Kraft Paper Revenue Market Share by Company in 2023
- Figure 32. Global Food Grade Water-based Coated Kraft Paper Sales Market Share by Geographic Region (2019-2024)
- Figure 33. Global Food Grade Water-based Coated Kraft Paper Revenue Market Share by Geographic Region in 2023
- Figure 34. Americas Food Grade Water-based Coated Kraft Paper Sales 2019-2024 (Tons)
- Figure 35. Americas Food Grade Water-based Coated Kraft Paper Revenue 2019-2024 (\$ millions)
- Figure 36. APAC Food Grade Water-based Coated Kraft Paper Sales 2019-2024 (Tons)
- Figure 37. APAC Food Grade Water-based Coated Kraft Paper Revenue 2019-2024 (\$ millions)
- Figure 38. Europe Food Grade Water-based Coated Kraft Paper Sales 2019-2024 (Tons)
- Figure 39. Europe Food Grade Water-based Coated Kraft Paper Revenue 2019-2024 (\$ millions)
- Figure 40. Middle East & Africa Food Grade Water-based Coated Kraft Paper Sales 2019-2024 (Tons)
- Figure 41. Middle East & Africa Food Grade Water-based Coated Kraft Paper Revenue 2019-2024 (\$ millions)
- Figure 42. Americas Food Grade Water-based Coated Kraft Paper Sales Market Share by Country in 2023
- Figure 43. Americas Food Grade Water-based Coated Kraft Paper Revenue Market Share by Country (2019-2024)



Figure 44. Americas Food Grade Water-based Coated Kraft Paper Sales Market Share by Type (2019-2024)

Figure 45. Americas Food Grade Water-based Coated Kraft Paper Sales Market Share by Application (2019-2024)

Figure 46. United States Food Grade Water-based Coated Kraft Paper Revenue Growth 2019-2024 (\$ millions)

Figure 47. Canada Food Grade Water-based Coated Kraft Paper Revenue Growth 2019-2024 (\$ millions)

Figure 48. Mexico Food Grade Water-based Coated Kraft Paper Revenue Growth 2019-2024 (\$ millions)

Figure 49. Brazil Food Grade Water-based Coated Kraft Paper Revenue Growth 2019-2024 (\$ millions)

Figure 50. APAC Food Grade Water-based Coated Kraft Paper Sales Market Share by Region in 2023

Figure 51. APAC Food Grade Water-based Coated Kraft Paper Revenue Market Share by Region (2019-2024)

Figure 52. APAC Food Grade Water-based Coated Kraft Paper Sales Market Share by Type (2019-2024)

Figure 53. APAC Food Grade Water-based Coated Kraft Paper Sales Market Share by Application (2019-2024)

Figure 54. China Food Grade Water-based Coated Kraft Paper Revenue Growth 2019-2024 (\$ millions)

Figure 55. Japan Food Grade Water-based Coated Kraft Paper Revenue Growth 2019-2024 (\$ millions)

Figure 56. South Korea Food Grade Water-based Coated Kraft Paper Revenue Growth 2019-2024 (\$ millions)

Figure 57. Southeast Asia Food Grade Water-based Coated Kraft Paper Revenue Growth 2019-2024 (\$ millions)

Figure 58. India Food Grade Water-based Coated Kraft Paper Revenue Growth 2019-2024 (\$ millions)

Figure 59. Australia Food Grade Water-based Coated Kraft Paper Revenue Growth 2019-2024 (\$ millions)

Figure 60. China Taiwan Food Grade Water-based Coated Kraft Paper Revenue Growth 2019-2024 (\$ millions)

Figure 61. Europe Food Grade Water-based Coated Kraft Paper Sales Market Share by Country in 2023

Figure 62. Europe Food Grade Water-based Coated Kraft Paper Revenue Market Share by Country (2019-2024)

Figure 63. Europe Food Grade Water-based Coated Kraft Paper Sales Market Share by



Type (2019-2024)

Figure 64. Europe Food Grade Water-based Coated Kraft Paper Sales Market Share by Application (2019-2024)

Figure 65. Germany Food Grade Water-based Coated Kraft Paper Revenue Growth 2019-2024 (\$ millions)

Figure 66. France Food Grade Water-based Coated Kraft Paper Revenue Growth 2019-2024 (\$ millions)

Figure 67. UK Food Grade Water-based Coated Kraft Paper Revenue Growth 2019-2024 (\$ millions)

Figure 68. Italy Food Grade Water-based Coated Kraft Paper Revenue Growth 2019-2024 (\$ millions)

Figure 69. Russia Food Grade Water-based Coated Kraft Paper Revenue Growth 2019-2024 (\$ millions)

Figure 70. Middle East & Africa Food Grade Water-based Coated Kraft Paper Sales Market Share by Country (2019-2024)

Figure 71. Middle East & Africa Food Grade Water-based Coated Kraft Paper Sales Market Share by Type (2019-2024)

Figure 72. Middle East & Africa Food Grade Water-based Coated Kraft Paper Sales Market Share by Application (2019-2024)

Figure 73. Egypt Food Grade Water-based Coated Kraft Paper Revenue Growth 2019-2024 (\$ millions)

Figure 74. South Africa Food Grade Water-based Coated Kraft Paper Revenue Growth 2019-2024 (\$ millions)

Figure 75. Israel Food Grade Water-based Coated Kraft Paper Revenue Growth 2019-2024 (\$ millions)

Figure 76. Turkey Food Grade Water-based Coated Kraft Paper Revenue Growth 2019-2024 (\$ millions)

Figure 77. GCC Countries Food Grade Water-based Coated Kraft Paper Revenue Growth 2019-2024 (\$ millions)

Figure 78. Manufacturing Cost Structure Analysis of Food Grade Water-based Coated Kraft Paper in 2023

Figure 79. Manufacturing Process Analysis of Food Grade Water-based Coated Kraft Paper

Figure 80. Industry Chain Structure of Food Grade Water-based Coated Kraft Paper

Figure 81. Channels of Distribution

Figure 82. Global Food Grade Water-based Coated Kraft Paper Sales Market Forecast by Region (2025-2030)

Figure 83. Global Food Grade Water-based Coated Kraft Paper Revenue Market Share Forecast by Region (2025-2030)



Figure 84. Global Food Grade Water-based Coated Kraft Paper Sales Market Share Forecast by Type (2025-2030)

Figure 85. Global Food Grade Water-based Coated Kraft Paper Revenue Market Share Forecast by Type (2025-2030)

Figure 86. Global Food Grade Water-based Coated Kraft Paper Sales Market Share Forecast by Application (2025-2030)

Figure 87. Global Food Grade Water-based Coated Kraft Paper Revenue Market Share Forecast by Application (2025-2030)



I would like to order

Product name: Global Food Grade Water-based Coated Kraft Paper Market Growth 2024-2030

Product link: https://marketpublishers.com/r/G601FB994BB6EN.html

Price: US\$ 3,660.00 (Single User License / Electronic Delivery)

If you want to order Corporate License or Hard Copy, please, contact our Customer

Service:

info@marketpublishers.com

Payment

To pay by Credit Card (Visa, MasterCard, American Express, PayPal), please, click button on product page https://marketpublishers.com/r/G601FB994BB6EN.html

To pay by Wire Transfer, please, fill in your contact details in the form below:

First name:	
Last name:	
Email:	
Company:	
Address:	
City:	
Zip code:	
Country:	
Tel:	
Fax:	
Your message:	
	**All fields are required
	Custumer signature

Please, note that by ordering from marketpublishers.com you are agreeing to our Terms & Conditions at https://marketpublishers.com/docs/terms.html

To place an order via fax simply print this form, fill in the information below and fax the completed form to +44 20 7900 3970