

Global Food Grade Titanium Dioxide Market Growth 2024-2030

https://marketpublishers.com/r/G9F065F1D14FEN.html

Date: June 2024

Pages: 118

Price: US\$ 3,660.00 (Single User License)

ID: G9F065F1D14FEN

Abstracts

The report requires updating with new data and is sent in 48 hours after order is placed.

According to our LPI (LP Information) latest study, the global Food Grade Titanium Dioxide market size was valued at US\$ million in 2023. With growing demand in downstream market, the Food Grade Titanium Dioxide is forecast to a readjusted size of US\$ million by 2030 with a CAGR of % during review period.

The research report highlights the growth potential of the global Food Grade Titanium Dioxide market. Food Grade Titanium Dioxide are expected to show stable growth in the future market. However, product differentiation, reducing costs, and supply chain optimization remain crucial for the widespread adoption of Food Grade Titanium Dioxide. Market players need to invest in research and development, forge strategic partnerships, and align their offerings with evolving consumer preferences to capitalize on the immense opportunities presented by the Food Grade Titanium Dioxide market.

Key Features:

The report on Food Grade Titanium Dioxide market reflects various aspects and provide valuable insights into the industry.

Market Size and Growth: The research report provide an overview of the current size and growth of the Food Grade Titanium Dioxide market. It may include historical data, market segmentation by Type (e.g., 98.0% min, 99.0% min), and regional breakdowns.

Market Drivers and Challenges: The report can identify and analyse the factors driving the growth of the Food Grade Titanium Dioxide market, such as government



regulations, environmental concerns, technological advancements, and changing consumer preferences. It can also highlight the challenges faced by the industry, including infrastructure limitations, range anxiety, and high upfront costs.

Competitive Landscape: The research report provides analysis of the competitive landscape within the Food Grade Titanium Dioxide market. It includes profiles of key players, their market share, strategies, and product offerings. The report can also highlight emerging players and their potential impact on the market.

Technological Developments: The research report can delve into the latest technological developments in the Food Grade Titanium Dioxide industry. This include advancements in Food Grade Titanium Dioxide technology, Food Grade Titanium Dioxide new entrants, Food Grade Titanium Dioxide new investment, and other innovations that are shaping the future of Food Grade Titanium Dioxide.

Downstream Procumbent Preference: The report can shed light on customer procumbent behaviour and adoption trends in the Food Grade Titanium Dioxide market. It includes factors influencing customer 'purchasing decisions, preferences for Food Grade Titanium Dioxide product.

Government Policies and Incentives: The research report analyse the impact of government policies and incentives on the Food Grade Titanium Dioxide market. This may include an assessment of regulatory frameworks, subsidies, tax incentives, and other measures aimed at promoting Food Grade Titanium Dioxide market. The report also evaluates the effectiveness of these policies in driving market growth.

Environmental Impact and Sustainability: The research report assess the environmental impact and sustainability aspects of the Food Grade Titanium Dioxide market.

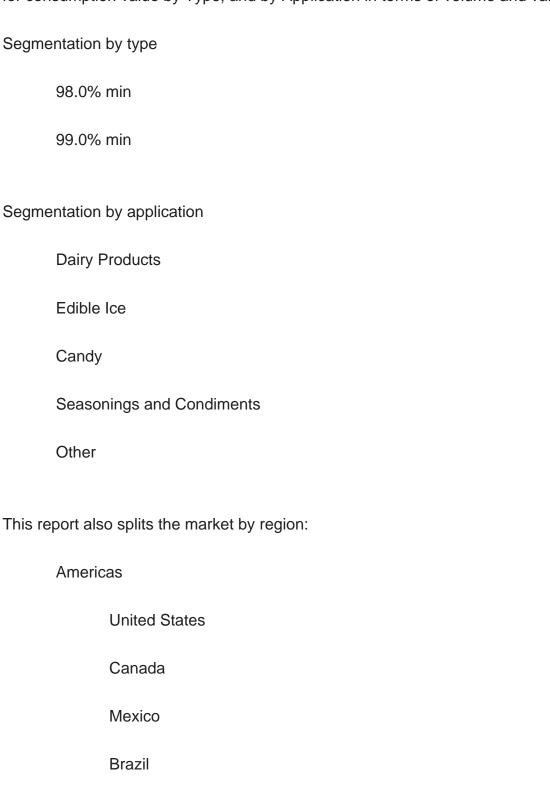
Market Forecasts and Future Outlook: Based on the analysis conducted, the research report provide market forecasts and outlook for the Food Grade Titanium Dioxide industry. This includes projections of market size, growth rates, regional trends, and predictions on technological advancements and policy developments.

Recommendations and Opportunities: The report conclude with recommendations for industry stakeholders, policymakers, and investors. It highlights potential opportunities for market players to capitalize on emerging trends, overcome challenges, and contribute to the growth and development of the Food Grade Titanium Dioxide market.



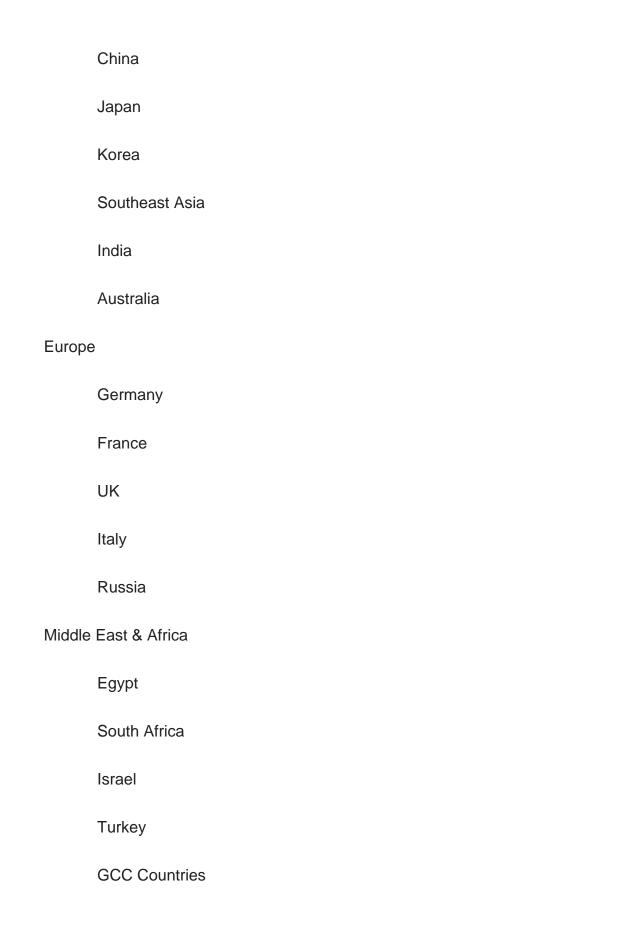
Market Segmentation:

Food Grade Titanium Dioxide market is split by Type and by Application. For the period 2019-2030, the growth among segments provides accurate calculations and forecasts for consumption value by Type, and by Application in terms of volume and value.



APAC

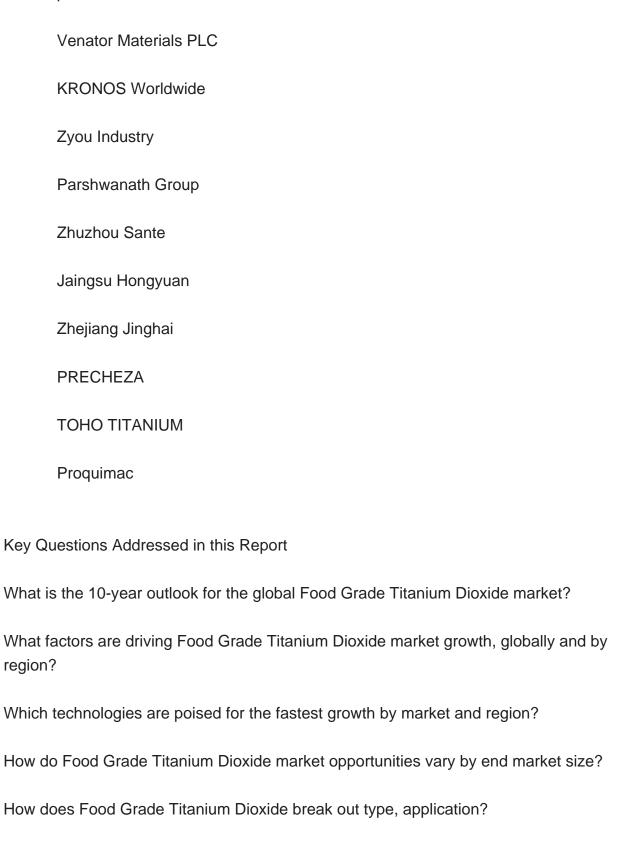




The below companies that are profiled have been selected based on inputs gathered



from primary experts and analyzing the company's coverage, product portfolio, its market penetration.





Contents

1 SCOPE OF THE REPORT

- 1.1 Market Introduction
- 1.2 Years Considered
- 1.3 Research Objectives
- 1.4 Market Research Methodology
- 1.5 Research Process and Data Source
- 1.6 Economic Indicators
- 1.7 Currency Considered
- 1.8 Market Estimation Caveats

2 EXECUTIVE SUMMARY

- 2.1 World Market Overview
 - 2.1.1 Global Food Grade Titanium Dioxide Annual Sales 2019-2030
- 2.1.2 World Current & Future Analysis for Food Grade Titanium Dioxide by Geographic Region, 2019, 2023 & 2030
- 2.1.3 World Current & Future Analysis for Food Grade Titanium Dioxide by Country/Region, 2019, 2023 & 2030
- 2.2 Food Grade Titanium Dioxide Segment by Type
 - 2.2.1 98.0% min
 - 2.2.2 99.0% min
- 2.3 Food Grade Titanium Dioxide Sales by Type
 - 2.3.1 Global Food Grade Titanium Dioxide Sales Market Share by Type (2019-2024)
- 2.3.2 Global Food Grade Titanium Dioxide Revenue and Market Share by Type (2019-2024)
- 2.3.3 Global Food Grade Titanium Dioxide Sale Price by Type (2019-2024)
- 2.4 Food Grade Titanium Dioxide Segment by Application
 - 2.4.1 Dairy Products
 - 2.4.2 Edible Ice
 - 2.4.3 Candy
 - 2.4.4 Seasonings and Condiments
 - 2.4.5 Other
- 2.5 Food Grade Titanium Dioxide Sales by Application
- 2.5.1 Global Food Grade Titanium Dioxide Sale Market Share by Application (2019-2024)
- 2.5.2 Global Food Grade Titanium Dioxide Revenue and Market Share by Application



(2019-2024)

2.5.3 Global Food Grade Titanium Dioxide Sale Price by Application (2019-2024)

3 GLOBAL FOOD GRADE TITANIUM DIOXIDE BY COMPANY

- 3.1 Global Food Grade Titanium Dioxide Breakdown Data by Company
- 3.1.1 Global Food Grade Titanium Dioxide Annual Sales by Company (2019-2024)
- 3.1.2 Global Food Grade Titanium Dioxide Sales Market Share by Company (2019-2024)
- 3.2 Global Food Grade Titanium Dioxide Annual Revenue by Company (2019-2024)
 - 3.2.1 Global Food Grade Titanium Dioxide Revenue by Company (2019-2024)
- 3.2.2 Global Food Grade Titanium Dioxide Revenue Market Share by Company (2019-2024)
- 3.3 Global Food Grade Titanium Dioxide Sale Price by Company
- 3.4 Key Manufacturers Food Grade Titanium Dioxide Producing Area Distribution, Sales Area, Product Type
 - 3.4.1 Key Manufacturers Food Grade Titanium Dioxide Product Location Distribution
 - 3.4.2 Players Food Grade Titanium Dioxide Products Offered
- 3.5 Market Concentration Rate Analysis
 - 3.5.1 Competition Landscape Analysis
 - 3.5.2 Concentration Ratio (CR3, CR5 and CR10) & (2019-2024)
- 3.6 New Products and Potential Entrants
- 3.7 Mergers & Acquisitions, Expansion

4 WORLD HISTORIC REVIEW FOR FOOD GRADE TITANIUM DIOXIDE BY GEOGRAPHIC REGION

- 4.1 World Historic Food Grade Titanium Dioxide Market Size by Geographic Region (2019-2024)
- 4.1.1 Global Food Grade Titanium Dioxide Annual Sales by Geographic Region (2019-2024)
- 4.1.2 Global Food Grade Titanium Dioxide Annual Revenue by Geographic Region (2019-2024)
- 4.2 World Historic Food Grade Titanium Dioxide Market Size by Country/Region (2019-2024)
- 4.2.1 Global Food Grade Titanium Dioxide Annual Sales by Country/Region (2019-2024)
- 4.2.2 Global Food Grade Titanium Dioxide Annual Revenue by Country/Region (2019-2024)



- 4.3 Americas Food Grade Titanium Dioxide Sales Growth
- 4.4 APAC Food Grade Titanium Dioxide Sales Growth
- 4.5 Europe Food Grade Titanium Dioxide Sales Growth
- 4.6 Middle East & Africa Food Grade Titanium Dioxide Sales Growth

5 AMERICAS

- 5.1 Americas Food Grade Titanium Dioxide Sales by Country
 - 5.1.1 Americas Food Grade Titanium Dioxide Sales by Country (2019-2024)
 - 5.1.2 Americas Food Grade Titanium Dioxide Revenue by Country (2019-2024)
- 5.2 Americas Food Grade Titanium Dioxide Sales by Type
- 5.3 Americas Food Grade Titanium Dioxide Sales by Application
- 5.4 United States
- 5.5 Canada
- 5.6 Mexico
- 5.7 Brazil

6 APAC

- 6.1 APAC Food Grade Titanium Dioxide Sales by Region
 - 6.1.1 APAC Food Grade Titanium Dioxide Sales by Region (2019-2024)
 - 6.1.2 APAC Food Grade Titanium Dioxide Revenue by Region (2019-2024)
- 6.2 APAC Food Grade Titanium Dioxide Sales by Type
- 6.3 APAC Food Grade Titanium Dioxide Sales by Application
- 6.4 China
- 6.5 Japan
- 6.6 South Korea
- 6.7 Southeast Asia
- 6.8 India
- 6.9 Australia
- 6.10 China Taiwan

7 EUROPE

- 7.1 Europe Food Grade Titanium Dioxide by Country
 - 7.1.1 Europe Food Grade Titanium Dioxide Sales by Country (2019-2024)
 - 7.1.2 Europe Food Grade Titanium Dioxide Revenue by Country (2019-2024)
- 7.2 Europe Food Grade Titanium Dioxide Sales by Type
- 7.3 Europe Food Grade Titanium Dioxide Sales by Application



- 7.4 Germany
- 7.5 France
- 7.6 UK
- 7.7 Italy
- 7.8 Russia

8 MIDDLE EAST & AFRICA

- 8.1 Middle East & Africa Food Grade Titanium Dioxide by Country
- 8.1.1 Middle East & Africa Food Grade Titanium Dioxide Sales by Country (2019-2024)
- 8.1.2 Middle East & Africa Food Grade Titanium Dioxide Revenue by Country (2019-2024)
- 8.2 Middle East & Africa Food Grade Titanium Dioxide Sales by Type
- 8.3 Middle East & Africa Food Grade Titanium Dioxide Sales by Application
- 8.4 Egypt
- 8.5 South Africa
- 8.6 Israel
- 8.7 Turkey
- 8.8 GCC Countries

9 MARKET DRIVERS, CHALLENGES AND TRENDS

- 9.1 Market Drivers & Growth Opportunities
- 9.2 Market Challenges & Risks
- 9.3 Industry Trends

10 MANUFACTURING COST STRUCTURE ANALYSIS

- 10.1 Raw Material and Suppliers
- 10.2 Manufacturing Cost Structure Analysis of Food Grade Titanium Dioxide
- 10.3 Manufacturing Process Analysis of Food Grade Titanium Dioxide
- 10.4 Industry Chain Structure of Food Grade Titanium Dioxide

11 MARKETING, DISTRIBUTORS AND CUSTOMER

- 11.1 Sales Channel
 - 11.1.1 Direct Channels
 - 11.1.2 Indirect Channels



- 11.2 Food Grade Titanium Dioxide Distributors
- 11.3 Food Grade Titanium Dioxide Customer

12 WORLD FORECAST REVIEW FOR FOOD GRADE TITANIUM DIOXIDE BY GEOGRAPHIC REGION

- 12.1 Global Food Grade Titanium Dioxide Market Size Forecast by Region
 - 12.1.1 Global Food Grade Titanium Dioxide Forecast by Region (2025-2030)
- 12.1.2 Global Food Grade Titanium Dioxide Annual Revenue Forecast by Region (2025-2030)
- 12.2 Americas Forecast by Country
- 12.3 APAC Forecast by Region
- 12.4 Europe Forecast by Country
- 12.5 Middle East & Africa Forecast by Country
- 12.6 Global Food Grade Titanium Dioxide Forecast by Type
- 12.7 Global Food Grade Titanium Dioxide Forecast by Application

13 KEY PLAYERS ANALYSIS

- 13.1 Venator Materials PLC
 - 13.1.1 Venator Materials PLC Company Information
- 13.1.2 Venator Materials PLC Food Grade Titanium Dioxide Product Portfolios and Specifications
- 13.1.3 Venator Materials PLC Food Grade Titanium Dioxide Sales, Revenue, Price and Gross Margin (2019-2024)
 - 13.1.4 Venator Materials PLC Main Business Overview
 - 13.1.5 Venator Materials PLC Latest Developments
- 13.2 KRONOS Worldwide
 - 13.2.1 KRONOS Worldwide Company Information
- 13.2.2 KRONOS Worldwide Food Grade Titanium Dioxide Product Portfolios and Specifications
- 13.2.3 KRONOS Worldwide Food Grade Titanium Dioxide Sales, Revenue, Price and Gross Margin (2019-2024)
 - 13.2.4 KRONOS Worldwide Main Business Overview
 - 13.2.5 KRONOS Worldwide Latest Developments
- 13.3 Zyou Industry
 - 13.3.1 Zyou Industry Company Information
- 13.3.2 Zyou Industry Food Grade Titanium Dioxide Product Portfolios and Specifications



- 13.3.3 Zyou Industry Food Grade Titanium Dioxide Sales, Revenue, Price and Gross Margin (2019-2024)
 - 13.3.4 Zyou Industry Main Business Overview
 - 13.3.5 Zyou Industry Latest Developments
- 13.4 Parshwanath Group
 - 13.4.1 Parshwanath Group Company Information
- 13.4.2 Parshwanath Group Food Grade Titanium Dioxide Product Portfolios and Specifications
- 13.4.3 Parshwanath Group Food Grade Titanium Dioxide Sales, Revenue, Price and Gross Margin (2019-2024)
 - 13.4.4 Parshwanath Group Main Business Overview
 - 13.4.5 Parshwanath Group Latest Developments
- 13.5 Zhuzhou Sante
 - 13.5.1 Zhuzhou Sante Company Information
- 13.5.2 Zhuzhou Sante Food Grade Titanium Dioxide Product Portfolios and Specifications
- 13.5.3 Zhuzhou Sante Food Grade Titanium Dioxide Sales, Revenue, Price and Gross Margin (2019-2024)
 - 13.5.4 Zhuzhou Sante Main Business Overview
 - 13.5.5 Zhuzhou Sante Latest Developments
- 13.6 Jaingsu Hongyuan
 - 13.6.1 Jaingsu Hongyuan Company Information
- 13.6.2 Jaingsu Hongyuan Food Grade Titanium Dioxide Product Portfolios and Specifications
- 13.6.3 Jaingsu Hongyuan Food Grade Titanium Dioxide Sales, Revenue, Price and Gross Margin (2019-2024)
 - 13.6.4 Jaingsu Hongyuan Main Business Overview
 - 13.6.5 Jaingsu Hongyuan Latest Developments
- 13.7 Zhejiang Jinghai
 - 13.7.1 Zhejiang Jinghai Company Information
- 13.7.2 Zhejiang Jinghai Food Grade Titanium Dioxide Product Portfolios and Specifications
- 13.7.3 Zhejiang Jinghai Food Grade Titanium Dioxide Sales, Revenue, Price and Gross Margin (2019-2024)
 - 13.7.4 Zhejiang Jinghai Main Business Overview
 - 13.7.5 Zhejiang Jinghai Latest Developments
- 13.8 PRECHEZA
 - 13.8.1 PRECHEZA Company Information
 - 13.8.2 PRECHEZA Food Grade Titanium Dioxide Product Portfolios and Specifications



- 13.8.3 PRECHEZA Food Grade Titanium Dioxide Sales, Revenue, Price and Gross Margin (2019-2024)
 - 13.8.4 PRECHEZA Main Business Overview
 - 13.8.5 PRECHEZA Latest Developments
- 13.9 TOHO TITANIUM
 - 13.9.1 TOHO TITANIUM Company Information
- 13.9.2 TOHO TITANIUM Food Grade Titanium Dioxide Product Portfolios and Specifications
- 13.9.3 TOHO TITANIUM Food Grade Titanium Dioxide Sales, Revenue, Price and Gross Margin (2019-2024)
 - 13.9.4 TOHO TITANIUM Main Business Overview
 - 13.9.5 TOHO TITANIUM Latest Developments
- 13.10 Proquimac
 - 13.10.1 Proquimac Company Information
 - 13.10.2 Proquimac Food Grade Titanium Dioxide Product Portfolios and Specifications
- 13.10.3 Proquimac Food Grade Titanium Dioxide Sales, Revenue, Price and Gross Margin (2019-2024)
 - 13.10.4 Proquimac Main Business Overview
 - 13.10.5 Proquimac Latest Developments

14 RESEARCH FINDINGS AND CONCLUSION



List Of Tables

LIST OF TABLES

- Table 1. Food Grade Titanium Dioxide Annual Sales CAGR by Geographic Region (2019, 2023 & 2030) & (\$ millions)
- Table 2. Food Grade Titanium Dioxide Annual Sales CAGR by Country/Region (2019, 2023 & 2030) & (\$ millions)
- Table 3. Major Players of 98.0% min
- Table 4. Major Players of 99.0% min
- Table 5. Global Food Grade Titanium Dioxide Sales by Type (2019-2024) & (Kiloton)
- Table 6. Global Food Grade Titanium Dioxide Sales Market Share by Type (2019-2024)
- Table 7. Global Food Grade Titanium Dioxide Revenue by Type (2019-2024) & (\$million)
- Table 8. Global Food Grade Titanium Dioxide Revenue Market Share by Type (2019-2024)
- Table 9. Global Food Grade Titanium Dioxide Sale Price by Type (2019-2024) & (US\$/Ton)
- Table 10. Global Food Grade Titanium Dioxide Sales by Application (2019-2024) & (Kiloton)
- Table 11. Global Food Grade Titanium Dioxide Sales Market Share by Application (2019-2024)
- Table 12. Global Food Grade Titanium Dioxide Revenue by Application (2019-2024)
- Table 13. Global Food Grade Titanium Dioxide Revenue Market Share by Application (2019-2024)
- Table 14. Global Food Grade Titanium Dioxide Sale Price by Application (2019-2024) & (US\$/Ton)
- Table 15. Global Food Grade Titanium Dioxide Sales by Company (2019-2024) & (Kiloton)
- Table 16. Global Food Grade Titanium Dioxide Sales Market Share by Company (2019-2024)
- Table 17. Global Food Grade Titanium Dioxide Revenue by Company (2019-2024) (\$ Millions)
- Table 18. Global Food Grade Titanium Dioxide Revenue Market Share by Company (2019-2024)
- Table 19. Global Food Grade Titanium Dioxide Sale Price by Company (2019-2024) & (US\$/Ton)
- Table 20. Key Manufacturers Food Grade Titanium Dioxide Producing Area Distribution and Sales Area



- Table 21. Players Food Grade Titanium Dioxide Products Offered
- Table 22. Food Grade Titanium Dioxide Concentration Ratio (CR3, CR5 and CR10) & (2019-2024)
- Table 23. New Products and Potential Entrants
- Table 24. Mergers & Acquisitions, Expansion
- Table 25. Global Food Grade Titanium Dioxide Sales by Geographic Region (2019-2024) & (Kiloton)
- Table 26. Global Food Grade Titanium Dioxide Sales Market Share Geographic Region (2019-2024)
- Table 27. Global Food Grade Titanium Dioxide Revenue by Geographic Region (2019-2024) & (\$ millions)
- Table 28. Global Food Grade Titanium Dioxide Revenue Market Share by Geographic Region (2019-2024)
- Table 29. Global Food Grade Titanium Dioxide Sales by Country/Region (2019-2024) & (Kiloton)
- Table 30. Global Food Grade Titanium Dioxide Sales Market Share by Country/Region (2019-2024)
- Table 31. Global Food Grade Titanium Dioxide Revenue by Country/Region (2019-2024) & (\$ millions)
- Table 32. Global Food Grade Titanium Dioxide Revenue Market Share by Country/Region (2019-2024)
- Table 33. Americas Food Grade Titanium Dioxide Sales by Country (2019-2024) & (Kiloton)
- Table 34. Americas Food Grade Titanium Dioxide Sales Market Share by Country (2019-2024)
- Table 35. Americas Food Grade Titanium Dioxide Revenue by Country (2019-2024) & (\$ Millions)
- Table 36. Americas Food Grade Titanium Dioxide Revenue Market Share by Country (2019-2024)
- Table 37. Americas Food Grade Titanium Dioxide Sales by Type (2019-2024) & (Kiloton)
- Table 38. Americas Food Grade Titanium Dioxide Sales by Application (2019-2024) & (Kiloton)
- Table 39. APAC Food Grade Titanium Dioxide Sales by Region (2019-2024) & (Kiloton)
- Table 40. APAC Food Grade Titanium Dioxide Sales Market Share by Region (2019-2024)
- Table 41. APAC Food Grade Titanium Dioxide Revenue by Region (2019-2024) & (\$ Millions)
- Table 42. APAC Food Grade Titanium Dioxide Revenue Market Share by Region



(2019-2024)

Table 43. APAC Food Grade Titanium Dioxide Sales by Type (2019-2024) & (Kiloton)

Table 44. APAC Food Grade Titanium Dioxide Sales by Application (2019-2024) & (Kiloton)

Table 45. Europe Food Grade Titanium Dioxide Sales by Country (2019-2024) & (Kiloton)

Table 46. Europe Food Grade Titanium Dioxide Sales Market Share by Country (2019-2024)

Table 47. Europe Food Grade Titanium Dioxide Revenue by Country (2019-2024) & (\$ Millions)

Table 48. Europe Food Grade Titanium Dioxide Revenue Market Share by Country (2019-2024)

Table 49. Europe Food Grade Titanium Dioxide Sales by Type (2019-2024) & (Kiloton)

Table 50. Europe Food Grade Titanium Dioxide Sales by Application (2019-2024) & (Kiloton)

Table 51. Middle East & Africa Food Grade Titanium Dioxide Sales by Country (2019-2024) & (Kiloton)

Table 52. Middle East & Africa Food Grade Titanium Dioxide Sales Market Share by Country (2019-2024)

Table 53. Middle East & Africa Food Grade Titanium Dioxide Revenue by Country (2019-2024) & (\$ Millions)

Table 54. Middle East & Africa Food Grade Titanium Dioxide Revenue Market Share by Country (2019-2024)

Table 55. Middle East & Africa Food Grade Titanium Dioxide Sales by Type (2019-2024) & (Kiloton)

Table 56. Middle East & Africa Food Grade Titanium Dioxide Sales by Application (2019-2024) & (Kiloton)

Table 57. Key Market Drivers & Growth Opportunities of Food Grade Titanium Dioxide

Table 58. Key Market Challenges & Risks of Food Grade Titanium Dioxide

Table 59. Key Industry Trends of Food Grade Titanium Dioxide

Table 60. Food Grade Titanium Dioxide Raw Material

Table 61. Key Suppliers of Raw Materials

Table 62. Food Grade Titanium Dioxide Distributors List

Table 63. Food Grade Titanium Dioxide Customer List

Table 64. Global Food Grade Titanium Dioxide Sales Forecast by Region (2025-2030) & (Kiloton)

Table 65. Global Food Grade Titanium Dioxide Revenue Forecast by Region (2025-2030) & (\$ millions)

Table 66. Americas Food Grade Titanium Dioxide Sales Forecast by Country



(2025-2030) & (Kiloton)

Table 67. Americas Food Grade Titanium Dioxide Revenue Forecast by Country (2025-2030) & (\$ millions)

Table 68. APAC Food Grade Titanium Dioxide Sales Forecast by Region (2025-2030) & (Kiloton)

Table 69. APAC Food Grade Titanium Dioxide Revenue Forecast by Region (2025-2030) & (\$ millions)

Table 70. Europe Food Grade Titanium Dioxide Sales Forecast by Country (2025-2030) & (Kiloton)

Table 71. Europe Food Grade Titanium Dioxide Revenue Forecast by Country (2025-2030) & (\$ millions)

Table 72. Middle East & Africa Food Grade Titanium Dioxide Sales Forecast by Country (2025-2030) & (Kiloton)

Table 73. Middle East & Africa Food Grade Titanium Dioxide Revenue Forecast by Country (2025-2030) & (\$ millions)

Table 74. Global Food Grade Titanium Dioxide Sales Forecast by Type (2025-2030) & (Kiloton)

Table 75. Global Food Grade Titanium Dioxide Revenue Forecast by Type (2025-2030) & (\$ Millions)

Table 76. Global Food Grade Titanium Dioxide Sales Forecast by Application (2025-2030) & (Kiloton)

Table 77. Global Food Grade Titanium Dioxide Revenue Forecast by Application (2025-2030) & (\$ Millions)

Table 78. Venator Materials PLC Basic Information, Food Grade Titanium Dioxide Manufacturing Base, Sales Area and Its Competitors

Table 79. Venator Materials PLC Food Grade Titanium Dioxide Product Portfolios and Specifications

Table 80. Venator Materials PLC Food Grade Titanium Dioxide Sales (Kiloton),

Revenue (\$ Million), Price (US\$/Ton) and Gross Margin (2019-2024)

Table 81. Venator Materials PLC Main Business

Table 82. Venator Materials PLC Latest Developments

Table 83. KRONOS Worldwide Basic Information, Food Grade Titanium Dioxide Manufacturing Base, Sales Area and Its Competitors

Table 84. KRONOS Worldwide Food Grade Titanium Dioxide Product Portfolios and Specifications

Table 85. KRONOS Worldwide Food Grade Titanium Dioxide Sales (Kiloton), Revenue (\$ Million), Price (US\$/Ton) and Gross Margin (2019-2024)

Table 86. KRONOS Worldwide Main Business

Table 87. KRONOS Worldwide Latest Developments



Table 88. Zyou Industry Basic Information, Food Grade Titanium Dioxide Manufacturing Base, Sales Area and Its Competitors

Table 89. Zyou Industry Food Grade Titanium Dioxide Product Portfolios and Specifications

Table 90. Zyou Industry Food Grade Titanium Dioxide Sales (Kiloton), Revenue (\$ Million), Price (US\$/Ton) and Gross Margin (2019-2024)

Table 91. Zyou Industry Main Business

Table 92. Zyou Industry Latest Developments

Table 93. Parshwanath Group Basic Information, Food Grade Titanium Dioxide Manufacturing Base, Sales Area and Its Competitors

Table 94. Parshwanath Group Food Grade Titanium Dioxide Product Portfolios and Specifications

Table 95. Parshwanath Group Food Grade Titanium Dioxide Sales (Kiloton), Revenue (\$ Million), Price (US\$/Ton) and Gross Margin (2019-2024)

Table 96. Parshwanath Group Main Business

Table 97. Parshwanath Group Latest Developments

Table 98. Zhuzhou Sante Basic Information, Food Grade Titanium Dioxide

Manufacturing Base, Sales Area and Its Competitors

Table 99. Zhuzhou Sante Food Grade Titanium Dioxide Product Portfolios and Specifications

Table 100. Zhuzhou Sante Food Grade Titanium Dioxide Sales (Kiloton), Revenue (\$ Million), Price (US\$/Ton) and Gross Margin (2019-2024)

Table 101. Zhuzhou Sante Main Business

Table 102. Zhuzhou Sante Latest Developments

Table 103. Jaingsu Hongyuan Basic Information, Food Grade Titanium Dioxide Manufacturing Base, Sales Area and Its Competitors

Table 104. Jaingsu Hongyuan Food Grade Titanium Dioxide Product Portfolios and Specifications

Table 105. Jaingsu Hongyuan Food Grade Titanium Dioxide Sales (Kiloton), Revenue (\$ Million), Price (US\$/Ton) and Gross Margin (2019-2024)

Table 106. Jaingsu Hongyuan Main Business

Table 107. Jaingsu Hongyuan Latest Developments

Table 108. Zhejiang Jinghai Basic Information, Food Grade Titanium Dioxide Manufacturing Base, Sales Area and Its Competitors

Table 109. Zhejiang Jinghai Food Grade Titanium Dioxide Product Portfolios and Specifications

Table 110. Zhejiang Jinghai Food Grade Titanium Dioxide Sales (Kiloton), Revenue (\$ Million), Price (US\$/Ton) and Gross Margin (2019-2024)

Table 111. Zhejiang Jinghai Main Business



Table 112. Zhejiang Jinghai Latest Developments

Table 113. PRECHEZA Basic Information, Food Grade Titanium Dioxide Manufacturing Base, Sales Area and Its Competitors

Table 114. PRECHEZA Food Grade Titanium Dioxide Product Portfolios and Specifications

Table 115. PRECHEZA Food Grade Titanium Dioxide Sales (Kiloton), Revenue (\$

Million), Price (US\$/Ton) and Gross Margin (2019-2024)

Table 116. PRECHEZA Main Business

Table 117. PRECHEZA Latest Developments

Table 118. TOHO TITANIUM Basic Information, Food Grade Titanium Dioxide

Manufacturing Base, Sales Area and Its Competitors

Table 119. TOHO TITANIUM Food Grade Titanium Dioxide Product Portfolios and Specifications

Table 120. TOHO TITANIUM Food Grade Titanium Dioxide Sales (Kiloton), Revenue (\$ Million), Price (US\$/Ton) and Gross Margin (2019-2024)

Table 121. TOHO TITANIUM Main Business

Table 122. TOHO TITANIUM Latest Developments

Table 123. Proquimac Basic Information, Food Grade Titanium Dioxide Manufacturing

Base, Sales Area and Its Competitors

Table 124. Proquimac Food Grade Titanium Dioxide Product Portfolios and Specifications

Table 125. Proquimac Food Grade Titanium Dioxide Sales (Kiloton), Revenue (\$

Million), Price (US\$/Ton) and Gross Margin (2019-2024)

Table 126. Proquimac Main Business

Table 127. Proquimac Latest Developments



List Of Figures

LIST OF FIGURES

- Figure 1. Picture of Food Grade Titanium Dioxide
- Figure 2. Food Grade Titanium Dioxide Report Years Considered
- Figure 3. Research Objectives
- Figure 4. Research Methodology
- Figure 5. Research Process and Data Source
- Figure 6. Global Food Grade Titanium Dioxide Sales Growth Rate 2019-2030 (Kiloton)
- Figure 7. Global Food Grade Titanium Dioxide Revenue Growth Rate 2019-2030 (\$ Millions)
- Figure 8. Food Grade Titanium Dioxide Sales by Region (2019, 2023 & 2030) & (\$ Millions)
- Figure 9. Product Picture of 98.0% min
- Figure 10. Product Picture of 99.0% min
- Figure 11. Global Food Grade Titanium Dioxide Sales Market Share by Type in 2023
- Figure 12. Global Food Grade Titanium Dioxide Revenue Market Share by Type (2019-2024)
- Figure 13. Food Grade Titanium Dioxide Consumed in Dairy Products
- Figure 14. Global Food Grade Titanium Dioxide Market: Dairy Products (2019-2024) & (Kiloton)
- Figure 15. Food Grade Titanium Dioxide Consumed in Edible Ice
- Figure 16. Global Food Grade Titanium Dioxide Market: Edible Ice (2019-2024) & (Kiloton)
- Figure 17. Food Grade Titanium Dioxide Consumed in Candy
- Figure 18. Global Food Grade Titanium Dioxide Market: Candy (2019-2024) & (Kiloton)
- Figure 19. Food Grade Titanium Dioxide Consumed in Seasonings and Condiments
- Figure 20. Global Food Grade Titanium Dioxide Market: Seasonings and Condiments (2019-2024) & (Kiloton)
- Figure 21. Food Grade Titanium Dioxide Consumed in Other
- Figure 22. Global Food Grade Titanium Dioxide Market: Other (2019-2024) & (Kiloton)
- Figure 23. Global Food Grade Titanium Dioxide Sales Market Share by Application (2023)
- Figure 24. Global Food Grade Titanium Dioxide Revenue Market Share by Application in 2023
- Figure 25. Food Grade Titanium Dioxide Sales Market by Company in 2023 (Kiloton)
- Figure 26. Global Food Grade Titanium Dioxide Sales Market Share by Company in 2023



- Figure 27. Food Grade Titanium Dioxide Revenue Market by Company in 2023 (\$ Million)
- Figure 28. Global Food Grade Titanium Dioxide Revenue Market Share by Company in 2023
- Figure 29. Global Food Grade Titanium Dioxide Sales Market Share by Geographic Region (2019-2024)
- Figure 30. Global Food Grade Titanium Dioxide Revenue Market Share by Geographic Region in 2023
- Figure 31. Americas Food Grade Titanium Dioxide Sales 2019-2024 (Kiloton)
- Figure 32. Americas Food Grade Titanium Dioxide Revenue 2019-2024 (\$ Millions)
- Figure 33. APAC Food Grade Titanium Dioxide Sales 2019-2024 (Kiloton)
- Figure 34. APAC Food Grade Titanium Dioxide Revenue 2019-2024 (\$ Millions)
- Figure 35. Europe Food Grade Titanium Dioxide Sales 2019-2024 (Kiloton)
- Figure 36. Europe Food Grade Titanium Dioxide Revenue 2019-2024 (\$ Millions)
- Figure 37. Middle East & Africa Food Grade Titanium Dioxide Sales 2019-2024 (Kiloton)
- Figure 38. Middle East & Africa Food Grade Titanium Dioxide Revenue 2019-2024 (\$ Millions)
- Figure 39. Americas Food Grade Titanium Dioxide Sales Market Share by Country in 2023
- Figure 40. Americas Food Grade Titanium Dioxide Revenue Market Share by Country in 2023
- Figure 41. Americas Food Grade Titanium Dioxide Sales Market Share by Type (2019-2024)
- Figure 42. Americas Food Grade Titanium Dioxide Sales Market Share by Application (2019-2024)
- Figure 43. United States Food Grade Titanium Dioxide Revenue Growth 2019-2024 (\$ Millions)
- Figure 44. Canada Food Grade Titanium Dioxide Revenue Growth 2019-2024 (\$ Millions)
- Figure 45. Mexico Food Grade Titanium Dioxide Revenue Growth 2019-2024 (\$ Millions)
- Figure 46. Brazil Food Grade Titanium Dioxide Revenue Growth 2019-2024 (\$ Millions)
- Figure 47. APAC Food Grade Titanium Dioxide Sales Market Share by Region in 2023
- Figure 48. APAC Food Grade Titanium Dioxide Revenue Market Share by Regions in 2023
- Figure 49. APAC Food Grade Titanium Dioxide Sales Market Share by Type (2019-2024)
- Figure 50. APAC Food Grade Titanium Dioxide Sales Market Share by Application (2019-2024)



- Figure 51. China Food Grade Titanium Dioxide Revenue Growth 2019-2024 (\$ Millions)
- Figure 52. Japan Food Grade Titanium Dioxide Revenue Growth 2019-2024 (\$ Millions)
- Figure 53. South Korea Food Grade Titanium Dioxide Revenue Growth 2019-2024 (\$ Millions)
- Figure 54. Southeast Asia Food Grade Titanium Dioxide Revenue Growth 2019-2024 (\$ Millions)
- Figure 55. India Food Grade Titanium Dioxide Revenue Growth 2019-2024 (\$ Millions)
- Figure 56. Australia Food Grade Titanium Dioxide Revenue Growth 2019-2024 (\$ Millions)
- Figure 57. China Taiwan Food Grade Titanium Dioxide Revenue Growth 2019-2024 (\$ Millions)
- Figure 58. Europe Food Grade Titanium Dioxide Sales Market Share by Country in 2023
- Figure 59. Europe Food Grade Titanium Dioxide Revenue Market Share by Country in 2023
- Figure 60. Europe Food Grade Titanium Dioxide Sales Market Share by Type (2019-2024)
- Figure 61. Europe Food Grade Titanium Dioxide Sales Market Share by Application (2019-2024)
- Figure 62. Germany Food Grade Titanium Dioxide Revenue Growth 2019-2024 (\$ Millions)
- Figure 63. France Food Grade Titanium Dioxide Revenue Growth 2019-2024 (\$ Millions)
- Figure 64. UK Food Grade Titanium Dioxide Revenue Growth 2019-2024 (\$ Millions)
- Figure 65. Italy Food Grade Titanium Dioxide Revenue Growth 2019-2024 (\$ Millions)
- Figure 66. Russia Food Grade Titanium Dioxide Revenue Growth 2019-2024 (\$ Millions)
- Figure 67. Middle East & Africa Food Grade Titanium Dioxide Sales Market Share by Country in 2023
- Figure 68. Middle East & Africa Food Grade Titanium Dioxide Revenue Market Share by Country in 2023
- Figure 69. Middle East & Africa Food Grade Titanium Dioxide Sales Market Share by Type (2019-2024)
- Figure 70. Middle East & Africa Food Grade Titanium Dioxide Sales Market Share by Application (2019-2024)
- Figure 71. Egypt Food Grade Titanium Dioxide Revenue Growth 2019-2024 (\$ Millions)
- Figure 72. South Africa Food Grade Titanium Dioxide Revenue Growth 2019-2024 (\$ Millions)
- Figure 73. Israel Food Grade Titanium Dioxide Revenue Growth 2019-2024 (\$ Millions)



Figure 74. Turkey Food Grade Titanium Dioxide Revenue Growth 2019-2024 (\$ Millions)

Figure 75. GCC Country Food Grade Titanium Dioxide Revenue Growth 2019-2024 (\$ Millions)

Figure 76. Manufacturing Cost Structure Analysis of Food Grade Titanium Dioxide in 2023

Figure 77. Manufacturing Process Analysis of Food Grade Titanium Dioxide

Figure 78. Industry Chain Structure of Food Grade Titanium Dioxide

Figure 79. Channels of Distribution

Figure 80. Global Food Grade Titanium Dioxide Sales Market Forecast by Region (2025-2030)

Figure 81. Global Food Grade Titanium Dioxide Revenue Market Share Forecast by Region (2025-2030)

Figure 82. Global Food Grade Titanium Dioxide Sales Market Share Forecast by Type (2025-2030)

Figure 83. Global Food Grade Titanium Dioxide Revenue Market Share Forecast by Type (2025-2030)

Figure 84. Global Food Grade Titanium Dioxide Sales Market Share Forecast by Application (2025-2030)

Figure 85. Global Food Grade Titanium Dioxide Revenue Market Share Forecast by Application (2025-2030)



I would like to order

Product name: Global Food Grade Titanium Dioxide Market Growth 2024-2030

Product link: https://marketpublishers.com/r/G9F065F1D14FEN.html

Price: US\$ 3,660.00 (Single User License / Electronic Delivery)

If you want to order Corporate License or Hard Copy, please, contact our Customer

Service:

info@marketpublishers.com

Payment

To pay by Credit Card (Visa, MasterCard, American Express, PayPal), please, click button on product page https://marketpublishers.com/r/G9F065F1D14FEN.html

To pay by Wire Transfer, please, fill in your contact details in the form below:

First name:		
Last name:		
Email:		
Company:		
Address:		
City:		
Zip code:		
Country:		
Tel:		
Fax:		
Your message:		
	**All fields are required	
	Custumer signature	

Please, note that by ordering from marketpublishers.com you are agreeing to our Terms & Conditions at https://marketpublishers.com/docs/terms.html

To place an order via fax simply print this form, fill in the information below and fax the completed form to +44 20 7900 3970