

Global Food-Grade Phosphate Market Growth 2024-2030

https://marketpublishers.com/r/G01199F7090EN.html

Date: January 2024

Pages: 156

Price: US\$ 3,660.00 (Single User License)

ID: G01199F7090EN

Abstracts

The report requires updating with new data and is sent in 48 hours after order is placed.

According to our LPI (LP Information) latest study, the global Food-Grade Phosphate market size was valued at US\$ 2552.3 million in 2023. With growing demand in downstream market, the Food-Grade Phosphate is forecast to a readjusted size of US\$ 2946.8 million by 2030 with a CAGR of 2.1% during review period.

The research report highlights the growth potential of the global Food-Grade Phosphate market. Food-Grade Phosphate are expected to show stable growth in the future market. However, product differentiation, reducing costs, and supply chain optimization remain crucial for the widespread adoption of Food-Grade Phosphate. Market players need to invest in research and development, forge strategic partnerships, and align their offerings with evolving consumer preferences to capitalize on the immense opportunities presented by the Food-Grade Phosphate market.

Food-grade phosphates are used in the production of foods to function as buffers, sequestrants, acidulants, bases, flavors, cryoprotectants, gel accelerants, dispersants, nutrients, precipitants, and as free-flow (anticaking) or ionexchange agents. The actions of phosphates affect the chemical leavening of cakes, cookies, pancakes, muffins, and doughnuts; the even melt of processed cheese; the structure of a frankfurter; the bind and hydration of delicatessen meats; the fluidity of evaporated milk; the distinctive flavor of cola beverages; the free flow of spice blends; the mineral content of isotonic beverages; and the light color of par-fried potato strips.

Global Food-Grade Phosphate key players include ICL PP, Prayon, Innophos, Xingfa Chemicals, Blue Sword Chemical, etc. Global top five manufacturers hold a share about



50%. Europe and North America is the largest market, both with a share over 30%, followed by China, with a share about 25 percent. In terms of product, STPP is the largest segment, with a share about 40%. And in terms of application, the largest application is Meat, followed by Seafood, Beverage.

Key Features:

The report on Food-Grade Phosphate market reflects various aspects and provide valuable insights into the industry.

Market Size and Growth: The research report provide an overview of the current size and growth of the Food-Grade Phosphate market. It may include historical data, market segmentation by Type (e.g., STPP, SHMP), and regional breakdowns.

Market Drivers and Challenges: The report can identify and analyse the factors driving the growth of the Food-Grade Phosphate market, such as government regulations, environmental concerns, technological advancements, and changing consumer preferences. It can also highlight the challenges faced by the industry, including infrastructure limitations, range anxiety, and high upfront costs.

Competitive Landscape: The research report provides analysis of the competitive landscape within the Food-Grade Phosphate market. It includes profiles of key players, their market share, strategies, and product offerings. The report can also highlight emerging players and their potential impact on the market.

Technological Developments: The research report can delve into the latest technological developments in the Food-Grade Phosphate industry. This include advancements in Food-Grade Phosphate technology, Food-Grade Phosphate new entrants, Food-Grade Phosphate new investment, and other innovations that are shaping the future of Food-Grade Phosphate.

Downstream Procumbent Preference: The report can shed light on customer procumbent behaviour and adoption trends in the Food-Grade Phosphate market. It includes factors influencing customer 'purchasing decisions, preferences for Food-Grade Phosphate product.

Government Policies and Incentives: The research report analyse the impact of government policies and incentives on the Food-Grade Phosphate market. This may include an assessment of regulatory frameworks, subsidies, tax incentives, and other



measures aimed at promoting Food-Grade Phosphate market. The report also evaluates the effectiveness of these policies in driving market growth.

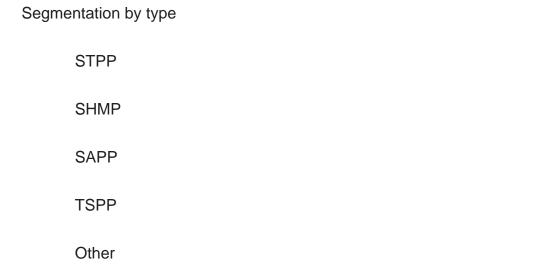
Environmental Impact and Sustainability: The research report assess the environmental impact and sustainability aspects of the Food-Grade Phosphate market.

Market Forecasts and Future Outlook: Based on the analysis conducted, the research report provide market forecasts and outlook for the Food-Grade Phosphate industry. This includes projections of market size, growth rates, regional trends, and predictions on technological advancements and policy developments.

Recommendations and Opportunities: The report conclude with recommendations for industry stakeholders, policymakers, and investors. It highlights potential opportunities for market players to capitalize on emerging trends, overcome challenges, and contribute to the growth and development of the Food-Grade Phosphate market.

Market Segmentation:

Food-Grade Phosphate market is split by Type and by Application. For the period 2019-2030, the growth among segments provides accurate calculations and forecasts for consumption value by Type, and by Application in terms of volume and value.



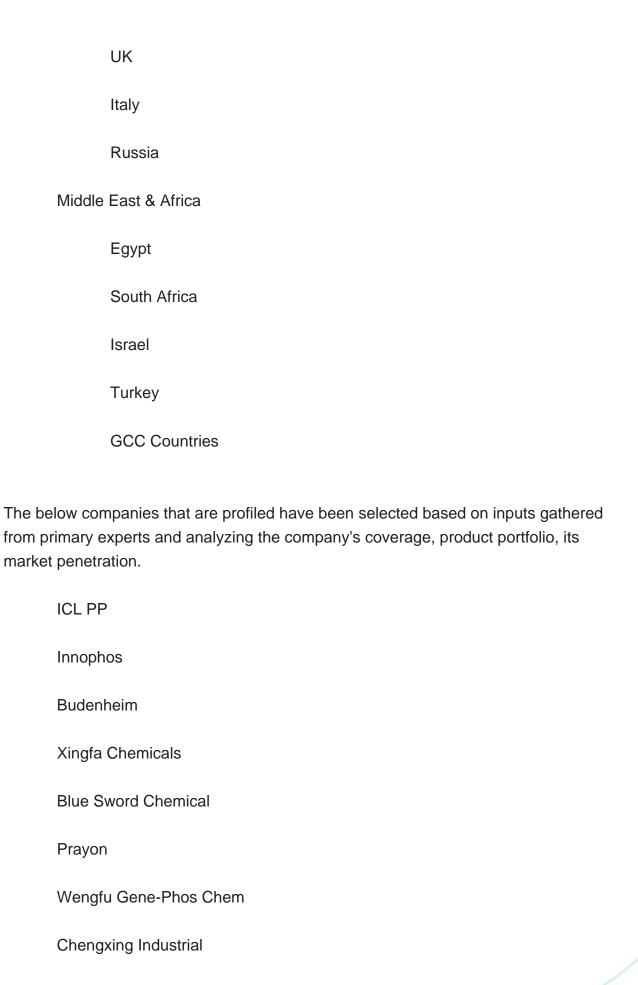
Segmentation by application

Meat

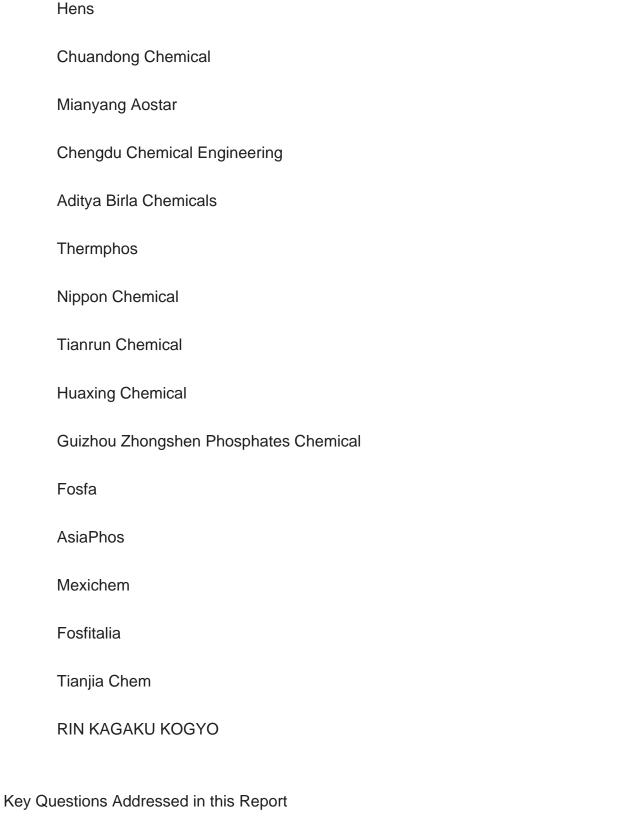


Seafood	
Beverage	
Other	
This report also splits the market by region:	
Americas	
	United States
	Canada
	Mexico
	Brazil
APAC	
	China
	Japan
	Korea
	Southeast Asia
	India
	Australia
Europe	
	Germany
	France









What is the 10-year outlook for the global Food-Grade Phosphate market?

What factors are driving Food-Grade Phosphate market growth, globally and by region?



Which technologies are poised for the fastest growth by market and region?

How do Food-Grade Phosphate market opportunities vary by end market size?

How does Food-Grade Phosphate break out type, application?



Contents

1 SCOPE OF THE REPORT

- 1.1 Market Introduction
- 1.2 Years Considered
- 1.3 Research Objectives
- 1.4 Market Research Methodology
- 1.5 Research Process and Data Source
- 1.6 Economic Indicators
- 1.7 Currency Considered
- 1.8 Market Estimation Caveats

2 EXECUTIVE SUMMARY

- 2.1 World Market Overview
- 2.1.1 Global Food-Grade Phosphate Annual Sales 2019-2030
- 2.1.2 World Current & Future Analysis for Food-Grade Phosphate by Geographic Region, 2019, 2023 & 2030
- 2.1.3 World Current & Future Analysis for Food-Grade Phosphate by Country/Region, 2019, 2023 & 2030
- 2.2 Food-Grade Phosphate Segment by Type
 - 2.2.1 STPP
 - 2.2.2 SHMP
 - 2.2.3 SAPP
 - 2.2.4 TSPP
 - 2.2.5 Other
- 2.3 Food-Grade Phosphate Sales by Type
 - 2.3.1 Global Food-Grade Phosphate Sales Market Share by Type (2019-2024)
 - 2.3.2 Global Food-Grade Phosphate Revenue and Market Share by Type (2019-2024)
 - 2.3.3 Global Food-Grade Phosphate Sale Price by Type (2019-2024)
- 2.4 Food-Grade Phosphate Segment by Application
 - 2.4.1 Meat
 - 2.4.2 Seafood
 - 2.4.3 Beverage
 - 2.4.4 Other
- 2.5 Food-Grade Phosphate Sales by Application
 - 2.5.1 Global Food-Grade Phosphate Sale Market Share by Application (2019-2024)
- 2.5.2 Global Food-Grade Phosphate Revenue and Market Share by Application



(2019-2024)

2.5.3 Global Food-Grade Phosphate Sale Price by Application (2019-2024)

3 GLOBAL FOOD-GRADE PHOSPHATE BY COMPANY

- 3.1 Global Food-Grade Phosphate Breakdown Data by Company
 - 3.1.1 Global Food-Grade Phosphate Annual Sales by Company (2019-2024)
- 3.1.2 Global Food-Grade Phosphate Sales Market Share by Company (2019-2024)
- 3.2 Global Food-Grade Phosphate Annual Revenue by Company (2019-2024)
- 3.2.1 Global Food-Grade Phosphate Revenue by Company (2019-2024)
- 3.2.2 Global Food-Grade Phosphate Revenue Market Share by Company (2019-2024)
- 3.3 Global Food-Grade Phosphate Sale Price by Company
- 3.4 Key Manufacturers Food-Grade Phosphate Producing Area Distribution, Sales Area, Product Type
 - 3.4.1 Key Manufacturers Food-Grade Phosphate Product Location Distribution
- 3.4.2 Players Food-Grade Phosphate Products Offered
- 3.5 Market Concentration Rate Analysis
 - 3.5.1 Competition Landscape Analysis
 - 3.5.2 Concentration Ratio (CR3, CR5 and CR10) & (2019-2024)
- 3.6 New Products and Potential Entrants
- 3.7 Mergers & Acquisitions, Expansion

4 WORLD HISTORIC REVIEW FOR FOOD-GRADE PHOSPHATE BY GEOGRAPHIC REGION

- 4.1 World Historic Food-Grade Phosphate Market Size by Geographic Region (2019-2024)
 - 4.1.1 Global Food-Grade Phosphate Annual Sales by Geographic Region (2019-2024)
- 4.1.2 Global Food-Grade Phosphate Annual Revenue by Geographic Region (2019-2024)
- 4.2 World Historic Food-Grade Phosphate Market Size by Country/Region (2019-2024)
 - 4.2.1 Global Food-Grade Phosphate Annual Sales by Country/Region (2019-2024)
 - 4.2.2 Global Food-Grade Phosphate Annual Revenue by Country/Region (2019-2024)
- 4.3 Americas Food-Grade Phosphate Sales Growth
- 4.4 APAC Food-Grade Phosphate Sales Growth
- 4.5 Europe Food-Grade Phosphate Sales Growth
- 4.6 Middle East & Africa Food-Grade Phosphate Sales Growth

5 AMERICAS



- 5.1 Americas Food-Grade Phosphate Sales by Country
 - 5.1.1 Americas Food-Grade Phosphate Sales by Country (2019-2024)
 - 5.1.2 Americas Food-Grade Phosphate Revenue by Country (2019-2024)
- 5.2 Americas Food-Grade Phosphate Sales by Type
- 5.3 Americas Food-Grade Phosphate Sales by Application
- 5.4 United States
- 5.5 Canada
- 5.6 Mexico
- 5.7 Brazil

6 APAC

- 6.1 APAC Food-Grade Phosphate Sales by Region
 - 6.1.1 APAC Food-Grade Phosphate Sales by Region (2019-2024)
- 6.1.2 APAC Food-Grade Phosphate Revenue by Region (2019-2024)
- 6.2 APAC Food-Grade Phosphate Sales by Type
- 6.3 APAC Food-Grade Phosphate Sales by Application
- 6.4 China
- 6.5 Japan
- 6.6 South Korea
- 6.7 Southeast Asia
- 6.8 India
- 6.9 Australia
- 6.10 China Taiwan

7 EUROPE

- 7.1 Europe Food-Grade Phosphate by Country
 - 7.1.1 Europe Food-Grade Phosphate Sales by Country (2019-2024)
 - 7.1.2 Europe Food-Grade Phosphate Revenue by Country (2019-2024)
- 7.2 Europe Food-Grade Phosphate Sales by Type
- 7.3 Europe Food-Grade Phosphate Sales by Application
- 7.4 Germany
- 7.5 France
- 7.6 UK
- 7.7 Italy
- 7.8 Russia



8 MIDDLE EAST & AFRICA

- 8.1 Middle East & Africa Food-Grade Phosphate by Country
 - 8.1.1 Middle East & Africa Food-Grade Phosphate Sales by Country (2019-2024)
 - 8.1.2 Middle East & Africa Food-Grade Phosphate Revenue by Country (2019-2024)
- 8.2 Middle East & Africa Food-Grade Phosphate Sales by Type
- 8.3 Middle East & Africa Food-Grade Phosphate Sales by Application
- 8.4 Egypt
- 8.5 South Africa
- 8.6 Israel
- 8.7 Turkey
- 8.8 GCC Countries

9 MARKET DRIVERS, CHALLENGES AND TRENDS

- 9.1 Market Drivers & Growth Opportunities
- 9.2 Market Challenges & Risks
- 9.3 Industry Trends

10 MANUFACTURING COST STRUCTURE ANALYSIS

- 10.1 Raw Material and Suppliers
- 10.2 Manufacturing Cost Structure Analysis of Food-Grade Phosphate
- 10.3 Manufacturing Process Analysis of Food-Grade Phosphate
- 10.4 Industry Chain Structure of Food-Grade Phosphate

11 MARKETING, DISTRIBUTORS AND CUSTOMER

- 11.1 Sales Channel
 - 11.1.1 Direct Channels
 - 11.1.2 Indirect Channels
- 11.2 Food-Grade Phosphate Distributors
- 11.3 Food-Grade Phosphate Customer

12 WORLD FORECAST REVIEW FOR FOOD-GRADE PHOSPHATE BY GEOGRAPHIC REGION

12.1 Global Food-Grade Phosphate Market Size Forecast by Region12.1.1 Global Food-Grade Phosphate Forecast by Region (2025-2030)



- 12.1.2 Global Food-Grade Phosphate Annual Revenue Forecast by Region (2025-2030)
- 12.2 Americas Forecast by Country
- 12.3 APAC Forecast by Region
- 12.4 Europe Forecast by Country
- 12.5 Middle East & Africa Forecast by Country
- 12.6 Global Food-Grade Phosphate Forecast by Type
- 12.7 Global Food-Grade Phosphate Forecast by Application

13 KEY PLAYERS ANALYSIS

- 13.1 ICL PP
 - 13.1.1 ICL PP Company Information
 - 13.1.2 ICL PP Food-Grade Phosphate Product Portfolios and Specifications
- 13.1.3 ICL PP Food-Grade Phosphate Sales, Revenue, Price and Gross Margin (2019-2024)
 - 13.1.4 ICL PP Main Business Overview
 - 13.1.5 ICL PP Latest Developments
- 13.2 Innophos
 - 13.2.1 Innophos Company Information
 - 13.2.2 Innophos Food-Grade Phosphate Product Portfolios and Specifications
- 13.2.3 Innophos Food-Grade Phosphate Sales, Revenue, Price and Gross Margin (2019-2024)
 - 13.2.4 Innophos Main Business Overview
 - 13.2.5 Innophos Latest Developments
- 13.3 Budenheim
 - 13.3.1 Budenheim Company Information
 - 13.3.2 Budenheim Food-Grade Phosphate Product Portfolios and Specifications
- 13.3.3 Budenheim Food-Grade Phosphate Sales, Revenue, Price and Gross Margin (2019-2024)
 - 13.3.4 Budenheim Main Business Overview
 - 13.3.5 Budenheim Latest Developments
- 13.4 Xingfa Chemicals
 - 13.4.1 Xingfa Chemicals Company Information
 - 13.4.2 Xingfa Chemicals Food-Grade Phosphate Product Portfolios and Specifications
- 13.4.3 Xingfa Chemicals Food-Grade Phosphate Sales, Revenue, Price and Gross Margin (2019-2024)
 - 13.4.4 Xingfa Chemicals Main Business Overview
 - 13.4.5 Xingfa Chemicals Latest Developments



- 13.5 Blue Sword Chemical
 - 13.5.1 Blue Sword Chemical Company Information
- 13.5.2 Blue Sword Chemical Food-Grade Phosphate Product Portfolios and Specifications
- 13.5.3 Blue Sword Chemical Food-Grade Phosphate Sales, Revenue, Price and Gross Margin (2019-2024)
 - 13.5.4 Blue Sword Chemical Main Business Overview
 - 13.5.5 Blue Sword Chemical Latest Developments
- 13.6 Prayon
 - 13.6.1 Prayon Company Information
 - 13.6.2 Prayon Food-Grade Phosphate Product Portfolios and Specifications
- 13.6.3 Prayon Food-Grade Phosphate Sales, Revenue, Price and Gross Margin (2019-2024)
 - 13.6.4 Prayon Main Business Overview
 - 13.6.5 Prayon Latest Developments
- 13.7 Wengfu Gene-Phos Chem
 - 13.7.1 Wengfu Gene-Phos Chem Company Information
- 13.7.2 Wengfu Gene-Phos Chem Food-Grade Phosphate Product Portfolios and Specifications
- 13.7.3 Wengfu Gene-Phos Chem Food-Grade Phosphate Sales, Revenue, Price and Gross Margin (2019-2024)
 - 13.7.4 Wengfu Gene-Phos Chem Main Business Overview
 - 13.7.5 Wengfu Gene-Phos Chem Latest Developments
- 13.8 Chengxing Industrial
 - 13.8.1 Chengxing Industrial Company Information
- 13.8.2 Chengxing Industrial Food-Grade Phosphate Product Portfolios and Specifications
- 13.8.3 Chengxing Industrial Food-Grade Phosphate Sales, Revenue, Price and Gross Margin (2019-2024)
 - 13.8.4 Chengxing Industrial Main Business Overview
 - 13.8.5 Chengxing Industrial Latest Developments
- 13.9 Hens
 - 13.9.1 Hens Company Information
 - 13.9.2 Hens Food-Grade Phosphate Product Portfolios and Specifications
- 13.9.3 Hens Food-Grade Phosphate Sales, Revenue, Price and Gross Margin (2019-2024)
 - 13.9.4 Hens Main Business Overview
 - 13.9.5 Hens Latest Developments
- 13.10 Chuandong Chemical



- 13.10.1 Chuandong Chemical Company Information
- 13.10.2 Chuandong Chemical Food-Grade Phosphate Product Portfolios and Specifications
- 13.10.3 Chuandong Chemical Food-Grade Phosphate Sales, Revenue, Price and Gross Margin (2019-2024)
 - 13.10.4 Chuandong Chemical Main Business Overview
 - 13.10.5 Chuandong Chemical Latest Developments
- 13.11 Mianyang Aostar
 - 13.11.1 Mianyang Aostar Company Information
 - 13.11.2 Mianyang Aostar Food-Grade Phosphate Product Portfolios and Specifications
- 13.11.3 Mianyang Aostar Food-Grade Phosphate Sales, Revenue, Price and Gross Margin (2019-2024)
- 13.11.4 Mianyang Aostar Main Business Overview
- 13.11.5 Mianyang Aostar Latest Developments
- 13.12 Chengdu Chemical Engineering
 - 13.12.1 Chengdu Chemical Engineering Company Information
- 13.12.2 Chengdu Chemical Engineering Food-Grade Phosphate Product Portfolios and Specifications
- 13.12.3 Chengdu Chemical Engineering Food-Grade Phosphate Sales, Revenue, Price and Gross Margin (2019-2024)
 - 13.12.4 Chengdu Chemical Engineering Main Business Overview
 - 13.12.5 Chengdu Chemical Engineering Latest Developments
- 13.13 Aditya Birla Chemicals
 - 13.13.1 Aditya Birla Chemicals Company Information
- 13.13.2 Aditya Birla Chemicals Food-Grade Phosphate Product Portfolios and Specifications
- 13.13.3 Aditya Birla Chemicals Food-Grade Phosphate Sales, Revenue, Price and Gross Margin (2019-2024)
 - 13.13.4 Aditya Birla Chemicals Main Business Overview
 - 13.13.5 Aditya Birla Chemicals Latest Developments
- 13.14 Thermphos
 - 13.14.1 Thermphos Company Information
 - 13.14.2 Thermphos Food-Grade Phosphate Product Portfolios and Specifications
- 13.14.3 Thermphos Food-Grade Phosphate Sales, Revenue, Price and Gross Margin (2019-2024)
 - 13.14.4 Thermphos Main Business Overview
 - 13.14.5 Thermphos Latest Developments
- 13.15 Nippon Chemical
 - 13.15.1 Nippon Chemical Company Information



- 13.15.2 Nippon Chemical Food-Grade Phosphate Product Portfolios and Specifications
- 13.15.3 Nippon Chemical Food-Grade Phosphate Sales, Revenue, Price and Gross Margin (2019-2024)
 - 13.15.4 Nippon Chemical Main Business Overview
 - 13.15.5 Nippon Chemical Latest Developments
- 13.16 Tianrun Chemical
 - 13.16.1 Tianrun Chemical Company Information
- 13.16.2 Tianrun Chemical Food-Grade Phosphate Product Portfolios and Specifications
- 13.16.3 Tianrun Chemical Food-Grade Phosphate Sales, Revenue, Price and Gross Margin (2019-2024)
 - 13.16.4 Tianrun Chemical Main Business Overview
 - 13.16.5 Tianrun Chemical Latest Developments
- 13.17 Huaxing Chemical
 - 13.17.1 Huaxing Chemical Company Information
- 13.17.2 Huaxing Chemical Food-Grade Phosphate Product Portfolios and Specifications
- 13.17.3 Huaxing Chemical Food-Grade Phosphate Sales, Revenue, Price and Gross Margin (2019-2024)
 - 13.17.4 Huaxing Chemical Main Business Overview
 - 13.17.5 Huaxing Chemical Latest Developments
- 13.18 Guizhou Zhongshen Phosphates Chemical
 - 13.18.1 Guizhou Zhongshen Phosphates Chemical Company Information
- 13.18.2 Guizhou Zhongshen Phosphates Chemical Food-Grade Phosphate Product Portfolios and Specifications
- 13.18.3 Guizhou Zhongshen Phosphates Chemical Food-Grade Phosphate Sales, Revenue, Price and Gross Margin (2019-2024)
- 13.18.4 Guizhou Zhongshen Phosphates Chemical Main Business Overview
- 13.18.5 Guizhou Zhongshen Phosphates Chemical Latest Developments
- 13.19 Fosfa
 - 13.19.1 Fosfa Company Information
 - 13.19.2 Fosfa Food-Grade Phosphate Product Portfolios and Specifications
- 13.19.3 Fosfa Food-Grade Phosphate Sales, Revenue, Price and Gross Margin (2019-2024)
 - 13.19.4 Fosfa Main Business Overview
 - 13.19.5 Fosfa Latest Developments
- 13.20 AsiaPhos
- 13.20.1 AsiaPhos Company Information



- 13.20.2 AsiaPhos Food-Grade Phosphate Product Portfolios and Specifications
- 13.20.3 AsiaPhos Food-Grade Phosphate Sales, Revenue, Price and Gross Margin (2019-2024)
 - 13.20.4 AsiaPhos Main Business Overview
 - 13.20.5 AsiaPhos Latest Developments
- 13.21 Mexichem
 - 13.21.1 Mexichem Company Information
 - 13.21.2 Mexichem Food-Grade Phosphate Product Portfolios and Specifications
- 13.21.3 Mexichem Food-Grade Phosphate Sales, Revenue, Price and Gross Margin (2019-2024)
 - 13.21.4 Mexichem Main Business Overview
 - 13.21.5 Mexichem Latest Developments
- 13.22 Fosfitalia
 - 13.22.1 Fosfitalia Company Information
 - 13.22.2 Fosfitalia Food-Grade Phosphate Product Portfolios and Specifications
- 13.22.3 Fosfitalia Food-Grade Phosphate Sales, Revenue, Price and Gross Margin (2019-2024)
 - 13.22.4 Fosfitalia Main Business Overview
 - 13.22.5 Fosfitalia Latest Developments
- 13.23 Tianjia Chem
 - 13.23.1 Tianjia Chem Company Information
 - 13.23.2 Tianjia Chem Food-Grade Phosphate Product Portfolios and Specifications
- 13.23.3 Tianjia Chem Food-Grade Phosphate Sales, Revenue, Price and Gross Margin (2019-2024)
 - 13.23.4 Tianjia Chem Main Business Overview
 - 13.23.5 Tianjia Chem Latest Developments
- 13.24 RIN KAGAKU KOGYO
- 13.24.1 RIN KAGAKU KOGYO Company Information
- 13.24.2 RIN KAGAKU KOGYO Food-Grade Phosphate Product Portfolios and Specifications
- 13.24.3 RIN KAGAKU KOGYO Food-Grade Phosphate Sales, Revenue, Price and Gross Margin (2019-2024)
 - 13.24.4 RIN KAGAKU KOGYO Main Business Overview
 - 13.24.5 RIN KAGAKU KOGYO Latest Developments

14 RESEARCH FINDINGS AND CONCLUSION



List Of Tables

LIST OF TABLES

- Table 1. Food-Grade Phosphate Annual Sales CAGR by Geographic Region (2019, 2023 & 2030) & (\$ millions)
- Table 2. Food-Grade Phosphate Annual Sales CAGR by Country/Region (2019, 2023 & 2030) & (\$ millions)
- Table 3. Major Players of STPP
- Table 4. Major Players of SHMP
- Table 5. Major Players of SAPP
- Table 6. Major Players of TSPP
- Table 7. Major Players of Other
- Table 8. Global Food-Grade Phosphate Sales by Type (2019-2024) & (K MT)
- Table 9. Global Food-Grade Phosphate Sales Market Share by Type (2019-2024)
- Table 10. Global Food-Grade Phosphate Revenue by Type (2019-2024) & (\$ million)
- Table 11. Global Food-Grade Phosphate Revenue Market Share by Type (2019-2024)
- Table 12. Global Food-Grade Phosphate Sale Price by Type (2019-2024) & (USD/MT)
- Table 13. Global Food-Grade Phosphate Sales by Application (2019-2024) & (K MT)
- Table 14. Global Food-Grade Phosphate Sales Market Share by Application (2019-2024)
- Table 15. Global Food-Grade Phosphate Revenue by Application (2019-2024)
- Table 16. Global Food-Grade Phosphate Revenue Market Share by Application (2019-2024)
- Table 17. Global Food-Grade Phosphate Sale Price by Application (2019-2024) & (USD/MT)
- Table 18. Global Food-Grade Phosphate Sales by Company (2019-2024) & (K MT)
- Table 19. Global Food-Grade Phosphate Sales Market Share by Company (2019-2024)
- Table 20. Global Food-Grade Phosphate Revenue by Company (2019-2024) (\$ Millions)
- Table 21. Global Food-Grade Phosphate Revenue Market Share by Company (2019-2024)
- Table 22. Global Food-Grade Phosphate Sale Price by Company (2019-2024) & (USD/MT)
- Table 23. Key Manufacturers Food-Grade Phosphate Producing Area Distribution and Sales Area
- Table 24. Players Food-Grade Phosphate Products Offered
- Table 25. Food-Grade Phosphate Concentration Ratio (CR3, CR5 and CR10) & (2019-2024)



- Table 26. New Products and Potential Entrants
- Table 27. Mergers & Acquisitions, Expansion
- Table 28. Global Food-Grade Phosphate Sales by Geographic Region (2019-2024) & (K MT)
- Table 29. Global Food-Grade Phosphate Sales Market Share Geographic Region (2019-2024)
- Table 30. Global Food-Grade Phosphate Revenue by Geographic Region (2019-2024) & (\$ millions)
- Table 31. Global Food-Grade Phosphate Revenue Market Share by Geographic Region (2019-2024)
- Table 32. Global Food-Grade Phosphate Sales by Country/Region (2019-2024) & (K MT)
- Table 33. Global Food-Grade Phosphate Sales Market Share by Country/Region (2019-2024)
- Table 34. Global Food-Grade Phosphate Revenue by Country/Region (2019-2024) & (\$ millions)
- Table 35. Global Food-Grade Phosphate Revenue Market Share by Country/Region (2019-2024)
- Table 36. Americas Food-Grade Phosphate Sales by Country (2019-2024) & (K MT)
- Table 37. Americas Food-Grade Phosphate Sales Market Share by Country (2019-2024)
- Table 38. Americas Food-Grade Phosphate Revenue by Country (2019-2024) & (\$ Millions)
- Table 39. Americas Food-Grade Phosphate Revenue Market Share by Country (2019-2024)
- Table 40. Americas Food-Grade Phosphate Sales by Type (2019-2024) & (K MT)
- Table 41. Americas Food-Grade Phosphate Sales by Application (2019-2024) & (K MT)
- Table 42. APAC Food-Grade Phosphate Sales by Region (2019-2024) & (K MT)
- Table 43. APAC Food-Grade Phosphate Sales Market Share by Region (2019-2024)
- Table 44. APAC Food-Grade Phosphate Revenue by Region (2019-2024) & (\$ Millions)
- Table 45. APAC Food-Grade Phosphate Revenue Market Share by Region (2019-2024)
- Table 46. APAC Food-Grade Phosphate Sales by Type (2019-2024) & (K MT)
- Table 47. APAC Food-Grade Phosphate Sales by Application (2019-2024) & (K MT)
- Table 48. Europe Food-Grade Phosphate Sales by Country (2019-2024) & (K MT)
- Table 49. Europe Food-Grade Phosphate Sales Market Share by Country (2019-2024)
- Table 50. Europe Food-Grade Phosphate Revenue by Country (2019-2024) & (\$ Millions)
- Table 51. Europe Food-Grade Phosphate Revenue Market Share by Country (2019-2024)



- Table 52. Europe Food-Grade Phosphate Sales by Type (2019-2024) & (K MT)
- Table 53. Europe Food-Grade Phosphate Sales by Application (2019-2024) & (K MT)
- Table 54. Middle East & Africa Food-Grade Phosphate Sales by Country (2019-2024) & (K MT)
- Table 55. Middle East & Africa Food-Grade Phosphate Sales Market Share by Country (2019-2024)
- Table 56. Middle East & Africa Food-Grade Phosphate Revenue by Country (2019-2024) & (\$ Millions)
- Table 57. Middle East & Africa Food-Grade Phosphate Revenue Market Share by Country (2019-2024)
- Table 58. Middle East & Africa Food-Grade Phosphate Sales by Type (2019-2024) & (K MT)
- Table 59. Middle East & Africa Food-Grade Phosphate Sales by Application (2019-2024) & (K MT)
- Table 60. Key Market Drivers & Growth Opportunities of Food-Grade Phosphate
- Table 61. Key Market Challenges & Risks of Food-Grade Phosphate
- Table 62. Key Industry Trends of Food-Grade Phosphate
- Table 63. Food-Grade Phosphate Raw Material
- Table 64. Key Suppliers of Raw Materials
- Table 65. Food-Grade Phosphate Distributors List
- Table 66. Food-Grade Phosphate Customer List
- Table 67. Global Food-Grade Phosphate Sales Forecast by Region (2025-2030) & (K MT)
- Table 68. Global Food-Grade Phosphate Revenue Forecast by Region (2025-2030) & (\$ millions)
- Table 69. Americas Food-Grade Phosphate Sales Forecast by Country (2025-2030) & (K MT)
- Table 70. Americas Food-Grade Phosphate Revenue Forecast by Country (2025-2030) & (\$ millions)
- Table 71. APAC Food-Grade Phosphate Sales Forecast by Region (2025-2030) & (K MT)
- Table 72. APAC Food-Grade Phosphate Revenue Forecast by Region (2025-2030) & (\$ millions)
- Table 73. Europe Food-Grade Phosphate Sales Forecast by Country (2025-2030) & (K MT)
- Table 74. Europe Food-Grade Phosphate Revenue Forecast by Country (2025-2030) & (\$ millions)
- Table 75. Middle East & Africa Food-Grade Phosphate Sales Forecast by Country (2025-2030) & (K MT)



Table 76. Middle East & Africa Food-Grade Phosphate Revenue Forecast by Country (2025-2030) & (\$ millions)

Table 77. Global Food-Grade Phosphate Sales Forecast by Type (2025-2030) & (K MT)

Table 78. Global Food-Grade Phosphate Revenue Forecast by Type (2025-2030) & (\$ Millions)

Table 79. Global Food-Grade Phosphate Sales Forecast by Application (2025-2030) & (K MT)

Table 80. Global Food-Grade Phosphate Revenue Forecast by Application (2025-2030) & (\$ Millions)

Table 81. ICL PP Basic Information, Food-Grade Phosphate Manufacturing Base, Sales Area and Its Competitors

Table 82. ICL PP Food-Grade Phosphate Product Portfolios and Specifications

Table 83. ICL PP Food-Grade Phosphate Sales (K MT), Revenue (\$ Million), Price (USD/MT) and Gross Margin (2019-2024)

Table 84. ICL PP Main Business

Table 85. ICL PP Latest Developments

Table 86. Innophos Basic Information, Food-Grade Phosphate Manufacturing Base, Sales Area and Its Competitors

Table 87. Innophos Food-Grade Phosphate Product Portfolios and Specifications

Table 88. Innophos Food-Grade Phosphate Sales (K MT), Revenue (\$ Million), Price (USD/MT) and Gross Margin (2019-2024)

Table 89. Innophos Main Business

Table 90. Innophos Latest Developments

Table 91. Budenheim Basic Information, Food-Grade Phosphate Manufacturing Base, Sales Area and Its Competitors

Table 92. Budenheim Food-Grade Phosphate Product Portfolios and Specifications

Table 93. Budenheim Food-Grade Phosphate Sales (K MT), Revenue (\$ Million), Price (USD/MT) and Gross Margin (2019-2024)

Table 94. Budenheim Main Business

Table 95. Budenheim Latest Developments

Table 96. Xingfa Chemicals Basic Information, Food-Grade Phosphate Manufacturing Base, Sales Area and Its Competitors

Table 97. Xingfa Chemicals Food-Grade Phosphate Product Portfolios and Specifications

Table 98. Xingfa Chemicals Food-Grade Phosphate Sales (K MT), Revenue (\$ Million),

Price (USD/MT) and Gross Margin (2019-2024)

Table 99. Xingfa Chemicals Main Business

Table 100. Xingfa Chemicals Latest Developments

Table 101. Blue Sword Chemical Basic Information, Food-Grade Phosphate



Manufacturing Base, Sales Area and Its Competitors

Table 102. Blue Sword Chemical Food-Grade Phosphate Product Portfolios and Specifications

Table 103. Blue Sword Chemical Food-Grade Phosphate Sales (K MT), Revenue (\$ Million), Price (USD/MT) and Gross Margin (2019-2024)

Table 104. Blue Sword Chemical Main Business

Table 105. Blue Sword Chemical Latest Developments

Table 106. Prayon Basic Information, Food-Grade Phosphate Manufacturing Base,

Sales Area and Its Competitors

Table 107. Prayon Food-Grade Phosphate Product Portfolios and Specifications

Table 108. Prayon Food-Grade Phosphate Sales (K MT), Revenue (\$ Million), Price (USD/MT) and Gross Margin (2019-2024)

Table 109. Prayon Main Business

Table 110. Prayon Latest Developments

Table 111. Wengfu Gene-Phos Chem Basic Information, Food-Grade Phosphate Manufacturing Base, Sales Area and Its Competitors

Table 112. Wengfu Gene-Phos Chem Food-Grade Phosphate Product Portfolios and Specifications

Table 113. Wengfu Gene-Phos Chem Food-Grade Phosphate Sales (K MT), Revenue (\$ Million), Price (USD/MT) and Gross Margin (2019-2024)

Table 114. Wengfu Gene-Phos Chem Main Business

Table 115. Wengfu Gene-Phos Chem Latest Developments

Table 116. Chengxing Industrial Basic Information, Food-Grade Phosphate

Manufacturing Base, Sales Area and Its Competitors

Table 117. Chengxing Industrial Food-Grade Phosphate Product Portfolios and Specifications

Table 118. Chengxing Industrial Food-Grade Phosphate Sales (K MT), Revenue (\$

Million), Price (USD/MT) and Gross Margin (2019-2024)

Table 119. Chengxing Industrial Main Business

Table 120. Chengxing Industrial Latest Developments

Table 121. Hens Basic Information, Food-Grade Phosphate Manufacturing Base, Sales Area and Its Competitors

Table 122. Hens Food-Grade Phosphate Product Portfolios and Specifications

Table 123. Hens Food-Grade Phosphate Sales (K MT), Revenue (\$ Million), Price

(USD/MT) and Gross Margin (2019-2024)

Table 124. Hens Main Business

Table 125. Hens Latest Developments

Table 126. Chuandong Chemical Basic Information, Food-Grade Phosphate

Manufacturing Base, Sales Area and Its Competitors



Table 127. Chuandong Chemical Food-Grade Phosphate Product Portfolios and Specifications

Table 128. Chuandong Chemical Food-Grade Phosphate Sales (K MT), Revenue (\$

Million), Price (USD/MT) and Gross Margin (2019-2024)

Table 129. Chuandong Chemical Main Business

Table 130. Chuandong Chemical Latest Developments

Table 131. Mianyang Aostar Basic Information, Food-Grade Phosphate Manufacturing

Base, Sales Area and Its Competitors

Table 132. Mianyang Aostar Food-Grade Phosphate Product Portfolios and Specifications

Table 133. Mianyang Aostar Food-Grade Phosphate Sales (K MT), Revenue (\$ Million),

Price (USD/MT) and Gross Margin (2019-2024)

Table 134. Mianyang Aostar Main Business

Table 135. Mianyang Aostar Latest Developments

Table 136. Chengdu Chemical Engineering Basic Information, Food-Grade Phosphate

Manufacturing Base, Sales Area and Its Competitors

Table 137. Chengdu Chemical Engineering Food-Grade Phosphate Product Portfolios and Specifications

Table 138. Chengdu Chemical Engineering Food-Grade Phosphate Sales (K MT),

Revenue (\$ Million), Price (USD/MT) and Gross Margin (2019-2024)

Table 139. Chengdu Chemical Engineering Main Business

Table 140. Chengdu Chemical Engineering Latest Developments

Table 141. Aditya Birla Chemicals Basic Information, Food-Grade Phosphate

Manufacturing Base, Sales Area and Its Competitors

Table 142. Aditya Birla Chemicals Food-Grade Phosphate Product Portfolios and Specifications

Table 143. Aditya Birla Chemicals Food-Grade Phosphate Sales (K MT), Revenue (\$

Million), Price (USD/MT) and Gross Margin (2019-2024)

Table 144. Aditya Birla Chemicals Main Business

Table 145. Aditya Birla Chemicals Latest Developments

Table 146. Thermphos Basic Information, Food-Grade Phosphate Manufacturing Base,

Sales Area and Its Competitors

Table 147. Thermphos Food-Grade Phosphate Product Portfolios and Specifications

Table 148. Thermphos Food-Grade Phosphate Sales (K MT), Revenue (\$ Million), Price

(USD/MT) and Gross Margin (2019-2024)

Table 149. Thermphos Main Business

Table 150. Thermphos Latest Developments

Table 151. Nippon Chemical Basic Information, Food-Grade Phosphate Manufacturing

Base, Sales Area and Its Competitors



Table 152. Nippon Chemical Food-Grade Phosphate Product Portfolios and Specifications

Table 153. Nippon Chemical Food-Grade Phosphate Sales (K MT), Revenue (\$ Million),

Price (USD/MT) and Gross Margin (2019-2024)

Table 154. Nippon Chemical Main Business

Table 155. Nippon Chemical Latest Developments

Table 156. Tianrun Chemical Basic Information, Food-Grade Phosphate Manufacturing

Base, Sales Area and Its Competitors

Table 157. Tianrun Chemical Food-Grade Phosphate Product Portfolios and Specifications

Table 158. Tianrun Chemical Food-Grade Phosphate Sales (K MT), Revenue (\$

Million), Price (USD/MT) and Gross Margin (2019-2024)

Table 159. Tianrun Chemical Main Business

Table 160. Tianrun Chemical Latest Developments

Table 161. Huaxing Chemical Basic Information, Food-Grade Phosphate Manufacturing

Base, Sales Area and Its Competitors

Table 162. Huaxing Chemical Food-Grade Phosphate Product Portfolios and Specifications

Table 163. Huaxing Chemical Food-Grade Phosphate Sales (K MT), Revenue (\$

Million), Price (USD/MT) and Gross Margin (2019-2024)

Table 164. Huaxing Chemical Main Business

Table 165. Huaxing Chemical Latest Developments

Table 166. Guizhou Zhongshen Phosphates Chemical Basic Information, Food-Grade

Phosphate Manufacturing Base, Sales Area and Its Competitors

Table 167. Guizhou Zhongshen Phosphates Chemical Food-Grade Phosphate Product Portfolios and Specifications

Table 168. Guizhou Zhongshen Phosphates Chemical Food-Grade Phosphate Sales (K

MT), Revenue (\$ Million), Price (USD/MT) and Gross Margin (2019-2024)

Table 169. Guizhou Zhongshen Phosphates Chemical Main Business

Table 170. Guizhou Zhongshen Phosphates Chemical Latest Developments

Table 171. Fosfa Basic Information, Food-Grade Phosphate Manufacturing Base, Sales Area and Its Competitors

Table 172. Fosfa Food-Grade Phosphate Product Portfolios and Specifications

Table 173. Fosfa Food-Grade Phosphate Sales (K MT), Revenue (\$ Million), Price

(USD/MT) and Gross Margin (2019-2024)

Table 174. Fosfa Main Business

Table 175. Fosfa Latest Developments

Table 176. AsiaPhos Basic Information, Food-Grade Phosphate Manufacturing Base,

Sales Area and Its Competitors



Table 177. AsiaPhos Food-Grade Phosphate Product Portfolios and Specifications

Table 178. AsiaPhos Food-Grade Phosphate Sales (K MT), Revenue (\$ Million), Price

(USD/MT) and Gross Margin (2019-2024)

Table 179. AsiaPhos Main Business

Table 180. AsiaPhos Latest Developments

Table 181. Mexichem Basic Information, Food-Grade Phosphate Manufacturing Base,

Sales Area and Its Competitors

Table 182. Mexichem Food-Grade Phosphate Product Portfolios and Specifications

Table 183. Mexichem Food-Grade Phosphate Sales (K MT), Revenue (\$ Million), Price

(USD/MT) and Gross Margin (2019-2024)

Table 184. Mexichem Main Business

Table 185. Mexichem Latest Developments

Table 186. Fosfitalia Basic Information, Food-Grade Phosphate Manufacturing Base,

Sales Area and Its Competitors

Table 187. Fosfitalia Food-Grade Phosphate Product Portfolios and Specifications

Table 188. Fosfitalia Food-Grade Phosphate Sales (K MT), Revenue (\$ Million), Price

(USD/MT) and Gross Margin (2019-2024)

Table 189. Fosfitalia Main Business

Table 190. Fosfitalia Latest Developments

Table 191. Tianjia Chem Basic Information, Food-Grade Phosphate Manufacturing

Base, Sales Area and Its Competitors

Table 192. Tianjia Chem Food-Grade Phosphate Product Portfolios and Specifications

Table 193. Tianjia Chem Food-Grade Phosphate Sales (K MT), Revenue (\$ Million),

Price (USD/MT) and Gross Margin (2019-2024)

Table 194. Tianjia Chem Main Business

Table 195. Tianjia Chem Latest Developments

Table 196. RIN KAGAKU KOGYO Basic Information, Food-Grade Phosphate

Manufacturing Base, Sales Area and Its Competitors

Table 197. RIN KAGAKU KOGYO Food-Grade Phosphate Product Portfolios and

Specifications

Table 198. RIN KAGAKU KOGYO Food-Grade Phosphate Sales (K MT), Revenue (\$

Million), Price (USD/MT) and Gross Margin (2019-2024)

Table 199. RIN KAGAKU KOGYO Main Business

Table 200. RIN KAGAKU KOGYO Latest Developments



List Of Figures

LIST OF FIGURES

- Figure 1. Picture of Food-Grade Phosphate
- Figure 2. Food-Grade Phosphate Report Years Considered
- Figure 3. Research Objectives
- Figure 4. Research Methodology
- Figure 5. Research Process and Data Source
- Figure 6. Global Food-Grade Phosphate Sales Growth Rate 2019-2030 (K MT)
- Figure 7. Global Food-Grade Phosphate Revenue Growth Rate 2019-2030 (\$ Millions)
- Figure 8. Food-Grade Phosphate Sales by Region (2019, 2023 & 2030) & (\$ Millions)
- Figure 9. Product Picture of STPP
- Figure 10. Product Picture of SHMP
- Figure 11. Product Picture of SAPP
- Figure 12. Product Picture of TSPP
- Figure 13. Product Picture of Other
- Figure 14. Global Food-Grade Phosphate Sales Market Share by Type in 2023
- Figure 15. Global Food-Grade Phosphate Revenue Market Share by Type (2019-2024)
- Figure 16. Food-Grade Phosphate Consumed in Meat
- Figure 17. Global Food-Grade Phosphate Market: Meat (2019-2024) & (K MT)
- Figure 18. Food-Grade Phosphate Consumed in Seafood
- Figure 19. Global Food-Grade Phosphate Market: Seafood (2019-2024) & (K MT)
- Figure 20. Food-Grade Phosphate Consumed in Beverage
- Figure 21. Global Food-Grade Phosphate Market: Beverage (2019-2024) & (K MT)
- Figure 22. Food-Grade Phosphate Consumed in Other
- Figure 23. Global Food-Grade Phosphate Market: Other (2019-2024) & (K MT)
- Figure 24. Global Food-Grade Phosphate Sales Market Share by Application (2023)
- Figure 25. Global Food-Grade Phosphate Revenue Market Share by Application in 2023
- Figure 26. Food-Grade Phosphate Sales Market by Company in 2023 (K MT)
- Figure 27. Global Food-Grade Phosphate Sales Market Share by Company in 2023
- Figure 28. Food-Grade Phosphate Revenue Market by Company in 2023 (\$ Million)
- Figure 29. Global Food-Grade Phosphate Revenue Market Share by Company in 2023
- Figure 30. Global Food-Grade Phosphate Sales Market Share by Geographic Region (2019-2024)
- Figure 31. Global Food-Grade Phosphate Revenue Market Share by Geographic Region in 2023
- Figure 32. Americas Food-Grade Phosphate Sales 2019-2024 (K MT)



- Figure 33. Americas Food-Grade Phosphate Revenue 2019-2024 (\$ Millions)
- Figure 34. APAC Food-Grade Phosphate Sales 2019-2024 (K MT)
- Figure 35. APAC Food-Grade Phosphate Revenue 2019-2024 (\$ Millions)
- Figure 36. Europe Food-Grade Phosphate Sales 2019-2024 (K MT)
- Figure 37. Europe Food-Grade Phosphate Revenue 2019-2024 (\$ Millions)
- Figure 38. Middle East & Africa Food-Grade Phosphate Sales 2019-2024 (K MT)
- Figure 39. Middle East & Africa Food-Grade Phosphate Revenue 2019-2024 (\$ Millions)
- Figure 40. Americas Food-Grade Phosphate Sales Market Share by Country in 2023
- Figure 41. Americas Food-Grade Phosphate Revenue Market Share by Country in 2023
- Figure 42. Americas Food-Grade Phosphate Sales Market Share by Type (2019-2024)
- Figure 43. Americas Food-Grade Phosphate Sales Market Share by Application (2019-2024)
- Figure 44. United States Food-Grade Phosphate Revenue Growth 2019-2024 (\$ Millions)
- Figure 45. Canada Food-Grade Phosphate Revenue Growth 2019-2024 (\$ Millions)
- Figure 46. Mexico Food-Grade Phosphate Revenue Growth 2019-2024 (\$ Millions)
- Figure 47. Brazil Food-Grade Phosphate Revenue Growth 2019-2024 (\$ Millions)
- Figure 48. APAC Food-Grade Phosphate Sales Market Share by Region in 2023
- Figure 49. APAC Food-Grade Phosphate Revenue Market Share by Regions in 2023
- Figure 50. APAC Food-Grade Phosphate Sales Market Share by Type (2019-2024)
- Figure 51. APAC Food-Grade Phosphate Sales Market Share by Application (2019-2024)
- Figure 52. China Food-Grade Phosphate Revenue Growth 2019-2024 (\$ Millions)
- Figure 53. Japan Food-Grade Phosphate Revenue Growth 2019-2024 (\$ Millions)
- Figure 54. South Korea Food-Grade Phosphate Revenue Growth 2019-2024 (\$ Millions)
- Figure 55. Southeast Asia Food-Grade Phosphate Revenue Growth 2019-2024 (\$ Millions)
- Figure 56. India Food-Grade Phosphate Revenue Growth 2019-2024 (\$ Millions)
- Figure 57. Australia Food-Grade Phosphate Revenue Growth 2019-2024 (\$ Millions)
- Figure 58. China Taiwan Food-Grade Phosphate Revenue Growth 2019-2024 (\$ Millions)
- Figure 59. Europe Food-Grade Phosphate Sales Market Share by Country in 2023
- Figure 60. Europe Food-Grade Phosphate Revenue Market Share by Country in 2023
- Figure 61. Europe Food-Grade Phosphate Sales Market Share by Type (2019-2024)
- Figure 62. Europe Food-Grade Phosphate Sales Market Share by Application (2019-2024)
- Figure 63. Germany Food-Grade Phosphate Revenue Growth 2019-2024 (\$ Millions)
- Figure 64. France Food-Grade Phosphate Revenue Growth 2019-2024 (\$ Millions)



- Figure 65. UK Food-Grade Phosphate Revenue Growth 2019-2024 (\$ Millions)
- Figure 66. Italy Food-Grade Phosphate Revenue Growth 2019-2024 (\$ Millions)
- Figure 67. Russia Food-Grade Phosphate Revenue Growth 2019-2024 (\$ Millions)
- Figure 68. Middle East & Africa Food-Grade Phosphate Sales Market Share by Country in 2023
- Figure 69. Middle East & Africa Food-Grade Phosphate Revenue Market Share by Country in 2023
- Figure 70. Middle East & Africa Food-Grade Phosphate Sales Market Share by Type (2019-2024)
- Figure 71. Middle East & Africa Food-Grade Phosphate Sales Market Share by Application (2019-2024)
- Figure 72. Egypt Food-Grade Phosphate Revenue Growth 2019-2024 (\$ Millions)
- Figure 73. South Africa Food-Grade Phosphate Revenue Growth 2019-2024 (\$ Millions)
- Figure 74. Israel Food-Grade Phosphate Revenue Growth 2019-2024 (\$ Millions)
- Figure 75. Turkey Food-Grade Phosphate Revenue Growth 2019-2024 (\$ Millions)
- Figure 76. GCC Country Food-Grade Phosphate Revenue Growth 2019-2024 (\$ Millions)
- Figure 77. Manufacturing Cost Structure Analysis of Food-Grade Phosphate in 2023
- Figure 78. Manufacturing Process Analysis of Food-Grade Phosphate
- Figure 79. Industry Chain Structure of Food-Grade Phosphate
- Figure 80. Channels of Distribution
- Figure 81. Global Food-Grade Phosphate Sales Market Forecast by Region (2025-2030)
- Figure 82. Global Food-Grade Phosphate Revenue Market Share Forecast by Region (2025-2030)
- Figure 83. Global Food-Grade Phosphate Sales Market Share Forecast by Type (2025-2030)
- Figure 84. Global Food-Grade Phosphate Revenue Market Share Forecast by Type (2025-2030)
- Figure 85. Global Food-Grade Phosphate Sales Market Share Forecast by Application (2025-2030)
- Figure 86. Global Food-Grade Phosphate Revenue Market Share Forecast by Application (2025-2030)



I would like to order

Product name: Global Food-Grade Phosphate Market Growth 2024-2030

Product link: https://marketpublishers.com/r/G01199F7090EN.html

Price: US\$ 3,660.00 (Single User License / Electronic Delivery)

If you want to order Corporate License or Hard Copy, please, contact our Customer

Service:

info@marketpublishers.com

Payment

To pay by Credit Card (Visa, MasterCard, American Express, PayPal), please, click button on product page https://marketpublishers.com/r/G01199F7090EN.html

To pay by Wire Transfer, please, fill in your contact details in the form below:

First name:	
Last name:	
Email:	
Company:	
Address:	
City:	
Zip code:	
Country:	
Tel:	
Fax:	
Your message:	
	**All fields are required
	Custumer signature

Please, note that by ordering from marketpublishers.com you are agreeing to our Terms & Conditions at https://marketpublishers.com/docs/terms.html

To place an order via fax simply print this form, fill in the information below and fax the completed form to +44 20 7900 3970