

# Global Food Grade Nitrous Oxide Market Growth 2023-2029

https://marketpublishers.com/r/G523FEBCEB9FEN.html

Date: August 2023

Pages: 99

Price: US\$ 3,660.00 (Single User License)

ID: G523FEBCEB9FEN

### **Abstracts**

The report requires updating with new data and is sent in 48 hours after order is placed.

According to our (LP Info Research) latest study, the global Food Grade Nitrous Oxide market size was valued at US\$ million in 2022. With growing demand in downstream market and recovery from influence of COVID-19 and the Russia-Ukraine War, the Food Grade Nitrous Oxide is forecast to a readjusted size of US\$ million by 2029 with a CAGR of % during review period.

The research report highlights the growth potential of the global Food Grade Nitrous Oxide market. With recovery from influence of COVID-19 and the Russia-Ukraine War, Food Grade Nitrous Oxide are expected to show stable growth in the future market. However, product differentiation, reducing costs, and supply chain optimization remain crucial for the widespread adoption of Food Grade Nitrous Oxide. Market players need to invest in research and development, forge strategic partnerships, and align their offerings with evolving consumer preferences to capitalize on the immense opportunities presented by the Food Grade Nitrous Oxide market.

#### Key Features:

The report on Food Grade Nitrous Oxide market reflects various aspects and provide valuable insights into the industry.

Market Size and Growth: The research report provide an overview of the current size and growth of the Food Grade Nitrous Oxide market. It may include historical data, market segmentation by Type (e.g., Purity ? 99.5%, Purity > 99.5%), and regional breakdowns.



Market Drivers and Challenges: The report can identify and analyse the factors driving the growth of the Food Grade Nitrous Oxide market, such as government regulations, environmental concerns, technological advancements, and changing consumer preferences. It can also highlight the challenges faced by the industry, including infrastructure limitations, range anxiety, and high upfront costs.

Competitive Landscape: The research report provides analysis of the competitive landscape within the Food Grade Nitrous Oxide market. It includes profiles of key players, their market share, strategies, and product offerings. The report can also highlight emerging players and their potential impact on the market.

Technological Developments: The research report can delve into the latest technological developments in the Food Grade Nitrous Oxide industry. This include advancements in Food Grade Nitrous Oxide technology, Food Grade Nitrous Oxide new entrants, Food Grade Nitrous Oxide new investment, and other innovations that are shaping the future of Food Grade Nitrous Oxide.

Downstream Procumbent Preference: The report can shed light on customer procumbent behaviour and adoption trends in the Food Grade Nitrous Oxide market. It includes factors influencing customer 'purchasing decisions, preferences for Food Grade Nitrous Oxide product.

Government Policies and Incentives: The research report analyse the impact of government policies and incentives on the Food Grade Nitrous Oxide market. This may include an assessment of regulatory frameworks, subsidies, tax incentives, and other measures aimed at promoting Food Grade Nitrous Oxide market. The report also evaluates the effectiveness of these policies in driving market growth.

Environmental Impact and Sustainability: The research report assess the environmental impact and sustainability aspects of the Food Grade Nitrous Oxide market.

Market Forecasts and Future Outlook: Based on the analysis conducted, the research report provide market forecasts and outlook for the Food Grade Nitrous Oxide industry. This includes projections of market size, growth rates, regional trends, and predictions on technological advancements and policy developments.

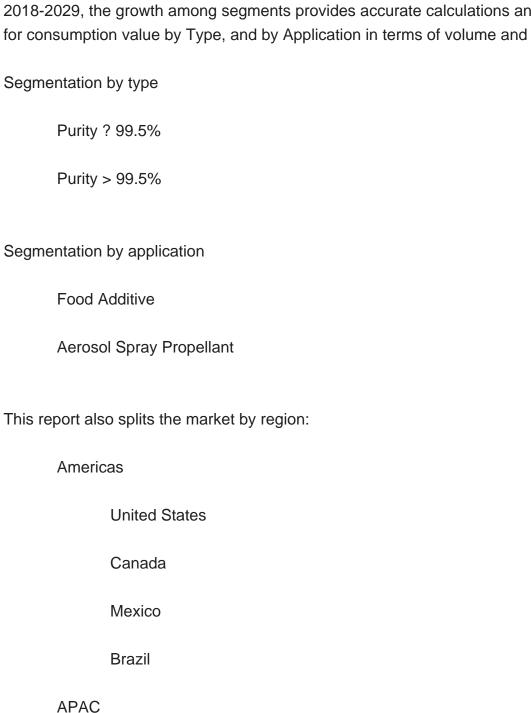
Recommendations and Opportunities: The report conclude with recommendations for industry stakeholders, policymakers, and investors. It highlights potential opportunities



for market players to capitalize on emerging trends, overcome challenges, and contribute to the growth and development of the Food Grade Nitrous Oxide market.

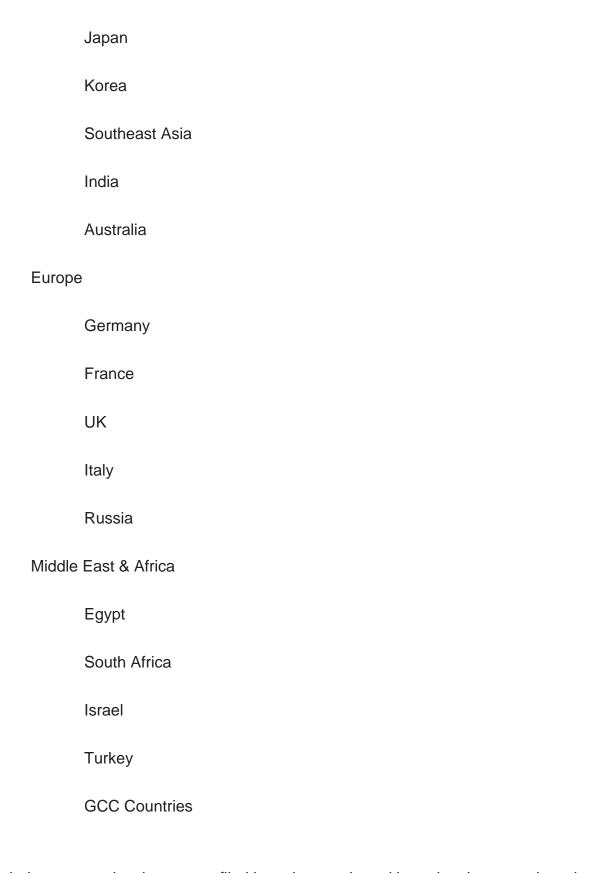
Market Segmentation:

Food Grade Nitrous Oxide market is split by Type and by Application. For the period 2018-2029, the growth among segments provides accurate calculations and forecasts for consumption value by Type, and by Application in terms of volume and value.



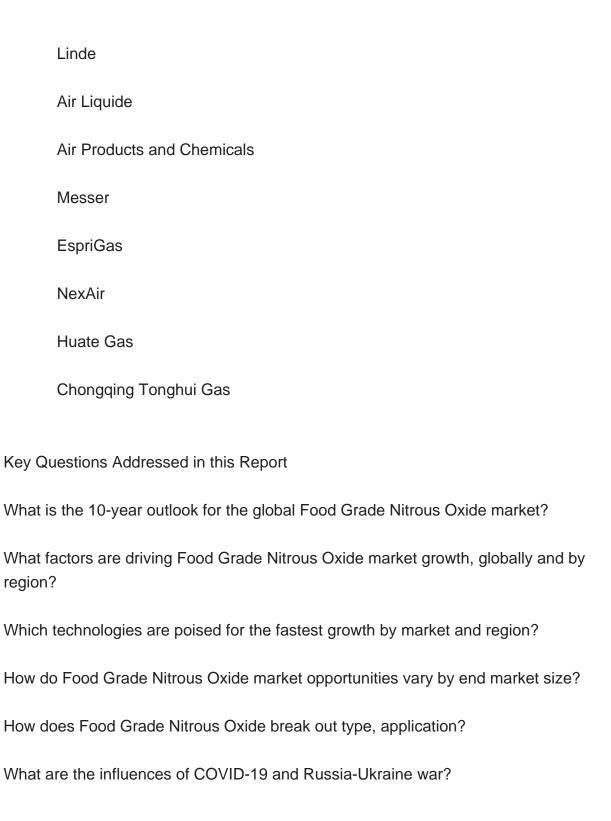
China





The below companies that are profiled have been selected based on inputs gathered from primary experts and analyzing the company's coverage, product portfolio, its market penetration.







#### **Contents**

#### 1 SCOPE OF THE REPORT

- 1.1 Market Introduction
- 1.2 Years Considered
- 1.3 Research Objectives
- 1.4 Market Research Methodology
- 1.5 Research Process and Data Source
- 1.6 Economic Indicators
- 1.7 Currency Considered
- 1.8 Market Estimation Caveats

#### **2 EXECUTIVE SUMMARY**

- 2.1 World Market Overview
  - 2.1.1 Global Food Grade Nitrous Oxide Annual Sales 2018-2029
- 2.1.2 World Current & Future Analysis for Food Grade Nitrous Oxide by Geographic Region, 2018, 2022 & 2029
- 2.1.3 World Current & Future Analysis for Food Grade Nitrous Oxide by Country/Region, 2018, 2022 & 2029
- 2.2 Food Grade Nitrous Oxide Segment by Type
  - 2.2.1 Purity ? 99.5%
  - 2.2.2 Purity > 99.5%
- 2.3 Food Grade Nitrous Oxide Sales by Type
  - 2.3.1 Global Food Grade Nitrous Oxide Sales Market Share by Type (2018-2023)
- 2.3.2 Global Food Grade Nitrous Oxide Revenue and Market Share by Type (2018-2023)
- 2.3.3 Global Food Grade Nitrous Oxide Sale Price by Type (2018-2023)
- 2.4 Food Grade Nitrous Oxide Segment by Application
  - 2.4.1 Food Additive
  - 2.4.2 Aerosol Spray Propellant
- 2.5 Food Grade Nitrous Oxide Sales by Application
- 2.5.1 Global Food Grade Nitrous Oxide Sale Market Share by Application (2018-2023)
- 2.5.2 Global Food Grade Nitrous Oxide Revenue and Market Share by Application (2018-2023)
  - 2.5.3 Global Food Grade Nitrous Oxide Sale Price by Application (2018-2023)

#### 3 GLOBAL FOOD GRADE NITROUS OXIDE BY COMPANY



- 3.1 Global Food Grade Nitrous Oxide Breakdown Data by Company
  - 3.1.1 Global Food Grade Nitrous Oxide Annual Sales by Company (2018-2023)
  - 3.1.2 Global Food Grade Nitrous Oxide Sales Market Share by Company (2018-2023)
- 3.2 Global Food Grade Nitrous Oxide Annual Revenue by Company (2018-2023)
  - 3.2.1 Global Food Grade Nitrous Oxide Revenue by Company (2018-2023)
- 3.2.2 Global Food Grade Nitrous Oxide Revenue Market Share by Company (2018-2023)
- 3.3 Global Food Grade Nitrous Oxide Sale Price by Company
- 3.4 Key Manufacturers Food Grade Nitrous Oxide Producing Area Distribution, Sales Area, Product Type
  - 3.4.1 Key Manufacturers Food Grade Nitrous Oxide Product Location Distribution
  - 3.4.2 Players Food Grade Nitrous Oxide Products Offered
- 3.5 Market Concentration Rate Analysis
  - 3.5.1 Competition Landscape Analysis
  - 3.5.2 Concentration Ratio (CR3, CR5 and CR10) & (2018-2023)
- 3.6 New Products and Potential Entrants
- 3.7 Mergers & Acquisitions, Expansion

# 4 WORLD HISTORIC REVIEW FOR FOOD GRADE NITROUS OXIDE BY GEOGRAPHIC REGION

- 4.1 World Historic Food Grade Nitrous Oxide Market Size by Geographic Region (2018-2023)
- 4.1.1 Global Food Grade Nitrous Oxide Annual Sales by Geographic Region (2018-2023)
- 4.1.2 Global Food Grade Nitrous Oxide Annual Revenue by Geographic Region (2018-2023)
- 4.2 World Historic Food Grade Nitrous Oxide Market Size by Country/Region (2018-2023)
  - 4.2.1 Global Food Grade Nitrous Oxide Annual Sales by Country/Region (2018-2023)
- 4.2.2 Global Food Grade Nitrous Oxide Annual Revenue by Country/Region (2018-2023)
- 4.3 Americas Food Grade Nitrous Oxide Sales Growth
- 4.4 APAC Food Grade Nitrous Oxide Sales Growth
- 4.5 Europe Food Grade Nitrous Oxide Sales Growth
- 4.6 Middle East & Africa Food Grade Nitrous Oxide Sales Growth

#### **5 AMERICAS**



- 5.1 Americas Food Grade Nitrous Oxide Sales by Country
  - 5.1.1 Americas Food Grade Nitrous Oxide Sales by Country (2018-2023)
  - 5.1.2 Americas Food Grade Nitrous Oxide Revenue by Country (2018-2023)
- 5.2 Americas Food Grade Nitrous Oxide Sales by Type
- 5.3 Americas Food Grade Nitrous Oxide Sales by Application
- 5.4 United States
- 5.5 Canada
- 5.6 Mexico
- 5.7 Brazil

#### 6 APAC

- 6.1 APAC Food Grade Nitrous Oxide Sales by Region
  - 6.1.1 APAC Food Grade Nitrous Oxide Sales by Region (2018-2023)
  - 6.1.2 APAC Food Grade Nitrous Oxide Revenue by Region (2018-2023)
- 6.2 APAC Food Grade Nitrous Oxide Sales by Type
- 6.3 APAC Food Grade Nitrous Oxide Sales by Application
- 6.4 China
- 6.5 Japan
- 6.6 South Korea
- 6.7 Southeast Asia
- 6.8 India
- 6.9 Australia
- 6.10 China Taiwan

#### **7 EUROPE**

- 7.1 Europe Food Grade Nitrous Oxide by Country
  - 7.1.1 Europe Food Grade Nitrous Oxide Sales by Country (2018-2023)
  - 7.1.2 Europe Food Grade Nitrous Oxide Revenue by Country (2018-2023)
- 7.2 Europe Food Grade Nitrous Oxide Sales by Type
- 7.3 Europe Food Grade Nitrous Oxide Sales by Application
- 7.4 Germany
- 7.5 France
- 7.6 UK
- 7.7 Italy
- 7.8 Russia



#### **8 MIDDLE EAST & AFRICA**

- 8.1 Middle East & Africa Food Grade Nitrous Oxide by Country
  - 8.1.1 Middle East & Africa Food Grade Nitrous Oxide Sales by Country (2018-2023)
- 8.1.2 Middle East & Africa Food Grade Nitrous Oxide Revenue by Country (2018-2023)
- 8.2 Middle East & Africa Food Grade Nitrous Oxide Sales by Type
- 8.3 Middle East & Africa Food Grade Nitrous Oxide Sales by Application
- 8.4 Egypt
- 8.5 South Africa
- 8.6 Israel
- 8.7 Turkey
- 8.8 GCC Countries

#### 9 MARKET DRIVERS, CHALLENGES AND TRENDS

- 9.1 Market Drivers & Growth Opportunities
- 9.2 Market Challenges & Risks
- 9.3 Industry Trends

#### 10 MANUFACTURING COST STRUCTURE ANALYSIS

- 10.1 Raw Material and Suppliers
- 10.2 Manufacturing Cost Structure Analysis of Food Grade Nitrous Oxide
- 10.3 Manufacturing Process Analysis of Food Grade Nitrous Oxide
- 10.4 Industry Chain Structure of Food Grade Nitrous Oxide

#### 11 MARKETING, DISTRIBUTORS AND CUSTOMER

- 11.1 Sales Channel
  - 11.1.1 Direct Channels
- 11.1.2 Indirect Channels
- 11.2 Food Grade Nitrous Oxide Distributors
- 11.3 Food Grade Nitrous Oxide Customer

# 12 WORLD FORECAST REVIEW FOR FOOD GRADE NITROUS OXIDE BY GEOGRAPHIC REGION

12.1 Global Food Grade Nitrous Oxide Market Size Forecast by Region



- 12.1.1 Global Food Grade Nitrous Oxide Forecast by Region (2024-2029)
- 12.1.2 Global Food Grade Nitrous Oxide Annual Revenue Forecast by Region (2024-2029)
- 12.2 Americas Forecast by Country
- 12.3 APAC Forecast by Region
- 12.4 Europe Forecast by Country
- 12.5 Middle East & Africa Forecast by Country
- 12.6 Global Food Grade Nitrous Oxide Forecast by Type
- 12.7 Global Food Grade Nitrous Oxide Forecast by Application

#### 13 KEY PLAYERS ANALYSIS

- 13.1 Linde
  - 13.1.1 Linde Company Information
  - 13.1.2 Linde Food Grade Nitrous Oxide Product Portfolios and Specifications
- 13.1.3 Linde Food Grade Nitrous Oxide Sales, Revenue, Price and Gross Margin (2018-2023)
- 13.1.4 Linde Main Business Overview
- 13.1.5 Linde Latest Developments
- 13.2 Air Liquide
  - 13.2.1 Air Liquide Company Information
  - 13.2.2 Air Liquide Food Grade Nitrous Oxide Product Portfolios and Specifications
- 13.2.3 Air Liquide Food Grade Nitrous Oxide Sales, Revenue, Price and Gross Margin (2018-2023)
  - 13.2.4 Air Liquide Main Business Overview
  - 13.2.5 Air Liquide Latest Developments
- 13.3 Air Products and Chemicals
  - 13.3.1 Air Products and Chemicals Company Information
- 13.3.2 Air Products and Chemicals Food Grade Nitrous Oxide Product Portfolios and Specifications
- 13.3.3 Air Products and Chemicals Food Grade Nitrous Oxide Sales, Revenue, Price and Gross Margin (2018-2023)
  - 13.3.4 Air Products and Chemicals Main Business Overview
  - 13.3.5 Air Products and Chemicals Latest Developments
- 13.4 Messer
  - 13.4.1 Messer Company Information
  - 13.4.2 Messer Food Grade Nitrous Oxide Product Portfolios and Specifications
- 13.4.3 Messer Food Grade Nitrous Oxide Sales, Revenue, Price and Gross Margin (2018-2023)



- 13.4.4 Messer Main Business Overview
- 13.4.5 Messer Latest Developments
- 13.5 EspriGas
  - 13.5.1 EspriGas Company Information
  - 13.5.2 EspriGas Food Grade Nitrous Oxide Product Portfolios and Specifications
- 13.5.3 EspriGas Food Grade Nitrous Oxide Sales, Revenue, Price and Gross Margin (2018-2023)
  - 13.5.4 EspriGas Main Business Overview
  - 13.5.5 EspriGas Latest Developments
- 13.6 NexAir
- 13.6.1 NexAir Company Information
- 13.6.2 NexAir Food Grade Nitrous Oxide Product Portfolios and Specifications
- 13.6.3 NexAir Food Grade Nitrous Oxide Sales, Revenue, Price and Gross Margin (2018-2023)
  - 13.6.4 NexAir Main Business Overview
  - 13.6.5 NexAir Latest Developments
- 13.7 Huate Gas
  - 13.7.1 Huate Gas Company Information
  - 13.7.2 Huate Gas Food Grade Nitrous Oxide Product Portfolios and Specifications
- 13.7.3 Huate Gas Food Grade Nitrous Oxide Sales, Revenue, Price and Gross Margin (2018-2023)
  - 13.7.4 Huate Gas Main Business Overview
  - 13.7.5 Huate Gas Latest Developments
- 13.8 Chongqing Tonghui Gas
  - 13.8.1 Chongqing Tonghui Gas Company Information
- 13.8.2 Chongqing Tonghui Gas Food Grade Nitrous Oxide Product Portfolios and Specifications
- 13.8.3 Chongqing Tonghui Gas Food Grade Nitrous Oxide Sales, Revenue, Price and Gross Margin (2018-2023)
  - 13.8.4 Chongqing Tonghui Gas Main Business Overview
  - 13.8.5 Chongqing Tonghui Gas Latest Developments

#### 14 RESEARCH FINDINGS AND CONCLUSION



#### **List Of Tables**

#### LIST OF TABLES

- Table 1. Food Grade Nitrous Oxide Annual Sales CAGR by Geographic Region (2018, 2022 & 2029) & (\$ millions)
- Table 2. Food Grade Nitrous Oxide Annual Sales CAGR by Country/Region (2018, 2022 & 2029) & (\$ millions)
- Table 3. Major Players of Purity ? 99.5%
- Table 4. Major Players of Purity > 99.5%
- Table 5. Global Food Grade Nitrous Oxide Sales by Type (2018-2023) & (Tons)
- Table 6. Global Food Grade Nitrous Oxide Sales Market Share by Type (2018-2023)
- Table 7. Global Food Grade Nitrous Oxide Revenue by Type (2018-2023) & (\$ million)
- Table 8. Global Food Grade Nitrous Oxide Revenue Market Share by Type (2018-2023)
- Table 9. Global Food Grade Nitrous Oxide Sale Price by Type (2018-2023) & (US\$/Ton)
- Table 10. Global Food Grade Nitrous Oxide Sales by Application (2018-2023) & (Tons)
- Table 11. Global Food Grade Nitrous Oxide Sales Market Share by Application (2018-2023)
- Table 12. Global Food Grade Nitrous Oxide Revenue by Application (2018-2023)
- Table 13. Global Food Grade Nitrous Oxide Revenue Market Share by Application (2018-2023)
- Table 14. Global Food Grade Nitrous Oxide Sale Price by Application (2018-2023) & (US\$/Ton)
- Table 15. Global Food Grade Nitrous Oxide Sales by Company (2018-2023) & (Tons)
- Table 16. Global Food Grade Nitrous Oxide Sales Market Share by Company (2018-2023)
- Table 17. Global Food Grade Nitrous Oxide Revenue by Company (2018-2023) (\$ Millions)
- Table 18. Global Food Grade Nitrous Oxide Revenue Market Share by Company (2018-2023)
- Table 19. Global Food Grade Nitrous Oxide Sale Price by Company (2018-2023) & (US\$/Ton)
- Table 20. Key Manufacturers Food Grade Nitrous Oxide Producing Area Distribution and Sales Area
- Table 21. Players Food Grade Nitrous Oxide Products Offered
- Table 22. Food Grade Nitrous Oxide Concentration Ratio (CR3, CR5 and CR10) & (2018-2023)
- Table 23. New Products and Potential Entrants
- Table 24. Mergers & Acquisitions, Expansion



- Table 25. Global Food Grade Nitrous Oxide Sales by Geographic Region (2018-2023) & (Tons)
- Table 26. Global Food Grade Nitrous Oxide Sales Market Share Geographic Region (2018-2023)
- Table 27. Global Food Grade Nitrous Oxide Revenue by Geographic Region (2018-2023) & (\$ millions)
- Table 28. Global Food Grade Nitrous Oxide Revenue Market Share by Geographic Region (2018-2023)
- Table 29. Global Food Grade Nitrous Oxide Sales by Country/Region (2018-2023) & (Tons)
- Table 30. Global Food Grade Nitrous Oxide Sales Market Share by Country/Region (2018-2023)
- Table 31. Global Food Grade Nitrous Oxide Revenue by Country/Region (2018-2023) & (\$ millions)
- Table 32. Global Food Grade Nitrous Oxide Revenue Market Share by Country/Region (2018-2023)
- Table 33. Americas Food Grade Nitrous Oxide Sales by Country (2018-2023) & (Tons)
- Table 34. Americas Food Grade Nitrous Oxide Sales Market Share by Country (2018-2023)
- Table 35. Americas Food Grade Nitrous Oxide Revenue by Country (2018-2023) & (\$ Millions)
- Table 36. Americas Food Grade Nitrous Oxide Revenue Market Share by Country (2018-2023)
- Table 37. Americas Food Grade Nitrous Oxide Sales by Type (2018-2023) & (Tons)
- Table 38. Americas Food Grade Nitrous Oxide Sales by Application (2018-2023) & (Tons)
- Table 39. APAC Food Grade Nitrous Oxide Sales by Region (2018-2023) & (Tons)
- Table 40. APAC Food Grade Nitrous Oxide Sales Market Share by Region (2018-2023)
- Table 41. APAC Food Grade Nitrous Oxide Revenue by Region (2018-2023) & (\$ Millions)
- Table 42. APAC Food Grade Nitrous Oxide Revenue Market Share by Region (2018-2023)
- Table 43. APAC Food Grade Nitrous Oxide Sales by Type (2018-2023) & (Tons)
- Table 44. APAC Food Grade Nitrous Oxide Sales by Application (2018-2023) & (Tons)
- Table 45. Europe Food Grade Nitrous Oxide Sales by Country (2018-2023) & (Tons)
- Table 46. Europe Food Grade Nitrous Oxide Sales Market Share by Country (2018-2023)
- Table 47. Europe Food Grade Nitrous Oxide Revenue by Country (2018-2023) & (\$ Millions)



- Table 48. Europe Food Grade Nitrous Oxide Revenue Market Share by Country (2018-2023)
- Table 49. Europe Food Grade Nitrous Oxide Sales by Type (2018-2023) & (Tons)
- Table 50. Europe Food Grade Nitrous Oxide Sales by Application (2018-2023) & (Tons)
- Table 51. Middle East & Africa Food Grade Nitrous Oxide Sales by Country (2018-2023) & (Tons)
- Table 52. Middle East & Africa Food Grade Nitrous Oxide Sales Market Share by Country (2018-2023)
- Table 53. Middle East & Africa Food Grade Nitrous Oxide Revenue by Country (2018-2023) & (\$ Millions)
- Table 54. Middle East & Africa Food Grade Nitrous Oxide Revenue Market Share by Country (2018-2023)
- Table 55. Middle East & Africa Food Grade Nitrous Oxide Sales by Type (2018-2023) & (Tons)
- Table 56. Middle East & Africa Food Grade Nitrous Oxide Sales by Application (2018-2023) & (Tons)
- Table 57. Key Market Drivers & Growth Opportunities of Food Grade Nitrous Oxide
- Table 58. Key Market Challenges & Risks of Food Grade Nitrous Oxide
- Table 59. Key Industry Trends of Food Grade Nitrous Oxide
- Table 60. Food Grade Nitrous Oxide Raw Material
- Table 61. Key Suppliers of Raw Materials
- Table 62. Food Grade Nitrous Oxide Distributors List
- Table 63. Food Grade Nitrous Oxide Customer List
- Table 64. Global Food Grade Nitrous Oxide Sales Forecast by Region (2024-2029) & (Tons)
- Table 65. Global Food Grade Nitrous Oxide Revenue Forecast by Region (2024-2029) & (\$ millions)
- Table 66. Americas Food Grade Nitrous Oxide Sales Forecast by Country (2024-2029) & (Tons)
- Table 67. Americas Food Grade Nitrous Oxide Revenue Forecast by Country (2024-2029) & (\$ millions)
- Table 68. APAC Food Grade Nitrous Oxide Sales Forecast by Region (2024-2029) & (Tons)
- Table 69. APAC Food Grade Nitrous Oxide Revenue Forecast by Region (2024-2029) & (\$ millions)
- Table 70. Europe Food Grade Nitrous Oxide Sales Forecast by Country (2024-2029) & (Tons)
- Table 71. Europe Food Grade Nitrous Oxide Revenue Forecast by Country (2024-2029) & (\$ millions)



Table 72. Middle East & Africa Food Grade Nitrous Oxide Sales Forecast by Country (2024-2029) & (Tons)

Table 73. Middle East & Africa Food Grade Nitrous Oxide Revenue Forecast by Country (2024-2029) & (\$ millions)

Table 74. Global Food Grade Nitrous Oxide Sales Forecast by Type (2024-2029) & (Tons)

Table 75. Global Food Grade Nitrous Oxide Revenue Forecast by Type (2024-2029) & (\$ Millions)

Table 76. Global Food Grade Nitrous Oxide Sales Forecast by Application (2024-2029) & (Tons)

Table 77. Global Food Grade Nitrous Oxide Revenue Forecast by Application (2024-2029) & (\$ Millions)

Table 78. Linde Basic Information, Food Grade Nitrous Oxide Manufacturing Base, Sales Area and Its Competitors

Table 79. Linde Food Grade Nitrous Oxide Product Portfolios and Specifications

Table 80. Linde Food Grade Nitrous Oxide Sales (Tons), Revenue (\$ Million), Price (US\$/Ton) and Gross Margin (2018-2023)

Table 81. Linde Main Business

Table 82. Linde Latest Developments

Table 83. Air Liquide Basic Information, Food Grade Nitrous Oxide Manufacturing Base, Sales Area and Its Competitors

Table 84. Air Liquide Food Grade Nitrous Oxide Product Portfolios and Specifications

Table 85. Air Liquide Food Grade Nitrous Oxide Sales (Tons), Revenue (\$ Million),

Price (US\$/Ton) and Gross Margin (2018-2023)

Table 86. Air Liquide Main Business

Table 87. Air Liquide Latest Developments

Table 88. Air Products and Chemicals Basic Information, Food Grade Nitrous Oxide Manufacturing Base, Sales Area and Its Competitors

Table 89. Air Products and Chemicals Food Grade Nitrous Oxide Product Portfolios and Specifications

Table 90. Air Products and Chemicals Food Grade Nitrous Oxide Sales (Tons),

Revenue (\$ Million), Price (US\$/Ton) and Gross Margin (2018-2023)

Table 91. Air Products and Chemicals Main Business

Table 92. Air Products and Chemicals Latest Developments

Table 93. Messer Basic Information, Food Grade Nitrous Oxide Manufacturing Base, Sales Area and Its Competitors

Table 94. Messer Food Grade Nitrous Oxide Product Portfolios and Specifications

Table 95. Messer Food Grade Nitrous Oxide Sales (Tons), Revenue (\$ Million), Price (US\$/Ton) and Gross Margin (2018-2023)



Table 96. Messer Main Business

Table 97. Messer Latest Developments

Table 98. EspriGas Basic Information, Food Grade Nitrous Oxide Manufacturing Base,

Sales Area and Its Competitors

Table 99. EspriGas Food Grade Nitrous Oxide Product Portfolios and Specifications

Table 100. EspriGas Food Grade Nitrous Oxide Sales (Tons), Revenue (\$ Million),

Price (US\$/Ton) and Gross Margin (2018-2023)

Table 101. EspriGas Main Business

Table 102. EspriGas Latest Developments

Table 103. NexAir Basic Information, Food Grade Nitrous Oxide Manufacturing Base,

Sales Area and Its Competitors

Table 104. NexAir Food Grade Nitrous Oxide Product Portfolios and Specifications

Table 105. NexAir Food Grade Nitrous Oxide Sales (Tons), Revenue (\$ Million), Price

(US\$/Ton) and Gross Margin (2018-2023)

Table 106. NexAir Main Business

Table 107. NexAir Latest Developments

Table 108. Huate Gas Basic Information, Food Grade Nitrous Oxide Manufacturing

Base, Sales Area and Its Competitors

Table 109. Huate Gas Food Grade Nitrous Oxide Product Portfolios and Specifications

Table 110. Huate Gas Food Grade Nitrous Oxide Sales (Tons), Revenue (\$ Million),

Price (US\$/Ton) and Gross Margin (2018-2023)

Table 111. Huate Gas Main Business

Table 112. Huate Gas Latest Developments

Table 113. Chongqing Tonghui Gas Basic Information, Food Grade Nitrous Oxide

Manufacturing Base, Sales Area and Its Competitors

Table 114. Chongqing Tonghui Gas Food Grade Nitrous Oxide Product Portfolios and

**Specifications** 

Table 115. Chongqing Tonghui Gas Food Grade Nitrous Oxide Sales (Tons), Revenue

(\$ Million), Price (US\$/Ton) and Gross Margin (2018-2023)

Table 116. Chongqing Tonghui Gas Main Business

Table 117. Chongqing Tonghui Gas Latest Developments



## **List Of Figures**

#### LIST OF FIGURES

- Figure 1. Picture of Food Grade Nitrous Oxide
- Figure 2. Food Grade Nitrous Oxide Report Years Considered
- Figure 3. Research Objectives
- Figure 4. Research Methodology
- Figure 5. Research Process and Data Source
- Figure 6. Global Food Grade Nitrous Oxide Sales Growth Rate 2018-2029 (Tons)
- Figure 7. Global Food Grade Nitrous Oxide Revenue Growth Rate 2018-2029 (\$ Millions)
- Figure 8. Food Grade Nitrous Oxide Sales by Region (2018, 2022 & 2029) & (\$ Millions)
- Figure 9. Product Picture of Purity ? 99.5%
- Figure 10. Product Picture of Purity > 99.5%
- Figure 11. Global Food Grade Nitrous Oxide Sales Market Share by Type in 2022
- Figure 12. Global Food Grade Nitrous Oxide Revenue Market Share by Type (2018-2023)
- Figure 13. Food Grade Nitrous Oxide Consumed in Food Additive
- Figure 14. Global Food Grade Nitrous Oxide Market: Food Additive (2018-2023) & (Tons)
- Figure 15. Food Grade Nitrous Oxide Consumed in Aerosol Spray Propellant
- Figure 16. Global Food Grade Nitrous Oxide Market: Aerosol Spray Propellant (2018-2023) & (Tons)
- Figure 17. Global Food Grade Nitrous Oxide Sales Market Share by Application (2022)
- Figure 18. Global Food Grade Nitrous Oxide Revenue Market Share by Application in 2022
- Figure 19. Food Grade Nitrous Oxide Sales Market by Company in 2022 (Tons)
- Figure 20. Global Food Grade Nitrous Oxide Sales Market Share by Company in 2022
- Figure 21. Food Grade Nitrous Oxide Revenue Market by Company in 2022 (\$ Million)
- Figure 22. Global Food Grade Nitrous Oxide Revenue Market Share by Company in 2022
- Figure 23. Global Food Grade Nitrous Oxide Sales Market Share by Geographic Region (2018-2023)
- Figure 24. Global Food Grade Nitrous Oxide Revenue Market Share by Geographic Region in 2022
- Figure 25. Americas Food Grade Nitrous Oxide Sales 2018-2023 (Tons)
- Figure 26. Americas Food Grade Nitrous Oxide Revenue 2018-2023 (\$ Millions)
- Figure 27. APAC Food Grade Nitrous Oxide Sales 2018-2023 (Tons)



- Figure 28. APAC Food Grade Nitrous Oxide Revenue 2018-2023 (\$ Millions)
- Figure 29. Europe Food Grade Nitrous Oxide Sales 2018-2023 (Tons)
- Figure 30. Europe Food Grade Nitrous Oxide Revenue 2018-2023 (\$ Millions)
- Figure 31. Middle East & Africa Food Grade Nitrous Oxide Sales 2018-2023 (Tons)
- Figure 32. Middle East & Africa Food Grade Nitrous Oxide Revenue 2018-2023 (\$ Millions)
- Figure 33. Americas Food Grade Nitrous Oxide Sales Market Share by Country in 2022
- Figure 34. Americas Food Grade Nitrous Oxide Revenue Market Share by Country in 2022
- Figure 35. Americas Food Grade Nitrous Oxide Sales Market Share by Type (2018-2023)
- Figure 36. Americas Food Grade Nitrous Oxide Sales Market Share by Application (2018-2023)
- Figure 37. United States Food Grade Nitrous Oxide Revenue Growth 2018-2023 (\$ Millions)
- Figure 38. Canada Food Grade Nitrous Oxide Revenue Growth 2018-2023 (\$ Millions)
- Figure 39. Mexico Food Grade Nitrous Oxide Revenue Growth 2018-2023 (\$ Millions)
- Figure 40. Brazil Food Grade Nitrous Oxide Revenue Growth 2018-2023 (\$ Millions)
- Figure 41. APAC Food Grade Nitrous Oxide Sales Market Share by Region in 2022
- Figure 42. APAC Food Grade Nitrous Oxide Revenue Market Share by Regions in 2022
- Figure 43. APAC Food Grade Nitrous Oxide Sales Market Share by Type (2018-2023)
- Figure 44. APAC Food Grade Nitrous Oxide Sales Market Share by Application (2018-2023)
- Figure 45. China Food Grade Nitrous Oxide Revenue Growth 2018-2023 (\$ Millions)
- Figure 46. Japan Food Grade Nitrous Oxide Revenue Growth 2018-2023 (\$ Millions)
- Figure 47. South Korea Food Grade Nitrous Oxide Revenue Growth 2018-2023 (\$ Millions)
- Figure 48. Southeast Asia Food Grade Nitrous Oxide Revenue Growth 2018-2023 (\$ Millions)
- Figure 49. India Food Grade Nitrous Oxide Revenue Growth 2018-2023 (\$ Millions)
- Figure 50. Australia Food Grade Nitrous Oxide Revenue Growth 2018-2023 (\$ Millions)
- Figure 51. China Taiwan Food Grade Nitrous Oxide Revenue Growth 2018-2023 (\$ Millions)
- Figure 52. Europe Food Grade Nitrous Oxide Sales Market Share by Country in 2022
- Figure 53. Europe Food Grade Nitrous Oxide Revenue Market Share by Country in 2022
- Figure 54. Europe Food Grade Nitrous Oxide Sales Market Share by Type (2018-2023)
- Figure 55. Europe Food Grade Nitrous Oxide Sales Market Share by Application (2018-2023)



- Figure 56. Germany Food Grade Nitrous Oxide Revenue Growth 2018-2023 (\$ Millions)
- Figure 57. France Food Grade Nitrous Oxide Revenue Growth 2018-2023 (\$ Millions)
- Figure 58. UK Food Grade Nitrous Oxide Revenue Growth 2018-2023 (\$ Millions)
- Figure 59. Italy Food Grade Nitrous Oxide Revenue Growth 2018-2023 (\$ Millions)
- Figure 60. Russia Food Grade Nitrous Oxide Revenue Growth 2018-2023 (\$ Millions)
- Figure 61. Middle East & Africa Food Grade Nitrous Oxide Sales Market Share by Country in 2022
- Figure 62. Middle East & Africa Food Grade Nitrous Oxide Revenue Market Share by Country in 2022
- Figure 63. Middle East & Africa Food Grade Nitrous Oxide Sales Market Share by Type (2018-2023)
- Figure 64. Middle East & Africa Food Grade Nitrous Oxide Sales Market Share by Application (2018-2023)
- Figure 65. Egypt Food Grade Nitrous Oxide Revenue Growth 2018-2023 (\$ Millions)
- Figure 66. South Africa Food Grade Nitrous Oxide Revenue Growth 2018-2023 (\$ Millions)
- Figure 67. Israel Food Grade Nitrous Oxide Revenue Growth 2018-2023 (\$ Millions)
- Figure 68. Turkey Food Grade Nitrous Oxide Revenue Growth 2018-2023 (\$ Millions)
- Figure 69. GCC Country Food Grade Nitrous Oxide Revenue Growth 2018-2023 (\$ Millions)
- Figure 70. Manufacturing Cost Structure Analysis of Food Grade Nitrous Oxide in 2022
- Figure 71. Manufacturing Process Analysis of Food Grade Nitrous Oxide
- Figure 72. Industry Chain Structure of Food Grade Nitrous Oxide
- Figure 73. Channels of Distribution
- Figure 74. Global Food Grade Nitrous Oxide Sales Market Forecast by Region (2024-2029)
- Figure 75. Global Food Grade Nitrous Oxide Revenue Market Share Forecast by Region (2024-2029)
- Figure 76. Global Food Grade Nitrous Oxide Sales Market Share Forecast by Type (2024-2029)
- Figure 77. Global Food Grade Nitrous Oxide Revenue Market Share Forecast by Type (2024-2029)
- Figure 78. Global Food Grade Nitrous Oxide Sales Market Share Forecast by Application (2024-2029)
- Figure 79. Global Food Grade Nitrous Oxide Revenue Market Share Forecast by Application (2024-2029)



#### I would like to order

Product name: Global Food Grade Nitrous Oxide Market Growth 2023-2029

Product link: <a href="https://marketpublishers.com/r/G523FEBCEB9FEN.html">https://marketpublishers.com/r/G523FEBCEB9FEN.html</a>

Price: US\$ 3,660.00 (Single User License / Electronic Delivery)

If you want to order Corporate License or Hard Copy, please, contact our Customer

Service:

info@marketpublishers.com

### **Payment**

To pay by Credit Card (Visa, MasterCard, American Express, PayPal), please, click button on product page <a href="https://marketpublishers.com/r/G523FEBCEB9FEN.html">https://marketpublishers.com/r/G523FEBCEB9FEN.html</a>

To pay by Wire Transfer, please, fill in your contact details in the form below:

First name:	
Last name:	
Email:	
Company:	
Address:	
City:	
Zip code:	
Country:	
Tel:	
Fax:	
Your message:	
	**All fields are required
	Custumer signature

To place an order via fax simply print this form, fill in the information below and fax the completed form to +44 20 7900 3970

& Conditions at https://marketpublishers.com/docs/terms.html

Please, note that by ordering from marketpublishers.com you are agreeing to our Terms