

# Global Folding Pull Handles Market Growth 2023-2029

https://marketpublishers.com/r/G6583BB791EEEN.html

Date: August 2023

Pages: 100

Price: US\$ 3,660.00 (Single User License)

ID: G6583BB791EEEN

## **Abstracts**

The report requires updating with new data and is sent in 48 hours after order is placed.

According to our (LP Info Research) latest study, the global Folding Pull Handles market size was valued at US\$ million in 2022. With growing demand in downstream market and recovery from influence of COVID-19 and the Russia-Ukraine War, the Folding Pull Handles is forecast to a readjusted size of US\$ million by 2029 with a CAGR of % during review period.

The research report highlights the growth potential of the global Folding Pull Handles market. With recovery from influence of COVID-19 and the Russia-Ukraine War, Folding Pull Handles are expected to show stable growth in the future market. However, product differentiation, reducing costs, and supply chain optimization remain crucial for the widespread adoption of Folding Pull Handles. Market players need to invest in research and development, forge strategic partnerships, and align their offerings with evolving consumer preferences to capitalize on the immense opportunities presented by the Folding Pull Handles market.

### Key Features:

The report on Folding Pull Handles market reflects various aspects and provide valuable insights into the industry.

Market Size and Growth: The research report provide an overview of the current size and growth of the Folding Pull Handles market. It may include historical data, market segmentation by Type (e.g., Stainless Steel, Plastic), and regional breakdowns.

Market Drivers and Challenges: The report can identify and analyse the factors driving the growth of the Folding Pull Handles market, such as government regulations,



environmental concerns, technological advancements, and changing consumer preferences. It can also highlight the challenges faced by the industry, including infrastructure limitations, range anxiety, and high upfront costs.

Competitive Landscape: The research report provides analysis of the competitive landscape within the Folding Pull Handles market. It includes profiles of key players, their market share, strategies, and product offerings. The report can also highlight emerging players and their potential impact on the market.

Technological Developments: The research report can delve into the latest technological developments in the Folding Pull Handles industry. This include advancements in Folding Pull Handles technology, Folding Pull Handles new entrants, Folding Pull Handles new investment, and other innovations that are shaping the future of Folding Pull Handles.

Downstream Procumbent Preference: The report can shed light on customer procumbent behaviour and adoption trends in the Folding Pull Handles market. It includes factors influencing customer 'purchasing decisions, preferences for Folding Pull Handles product.

Government Policies and Incentives: The research report analyse the impact of government policies and incentives on the Folding Pull Handles market. This may include an assessment of regulatory frameworks, subsidies, tax incentives, and other measures aimed at promoting Folding Pull Handles market. The report also evaluates the effectiveness of these policies in driving market growth.

Environmental Impact and Sustainability: The research report assess the environmental impact and sustainability aspects of the Folding Pull Handles market.

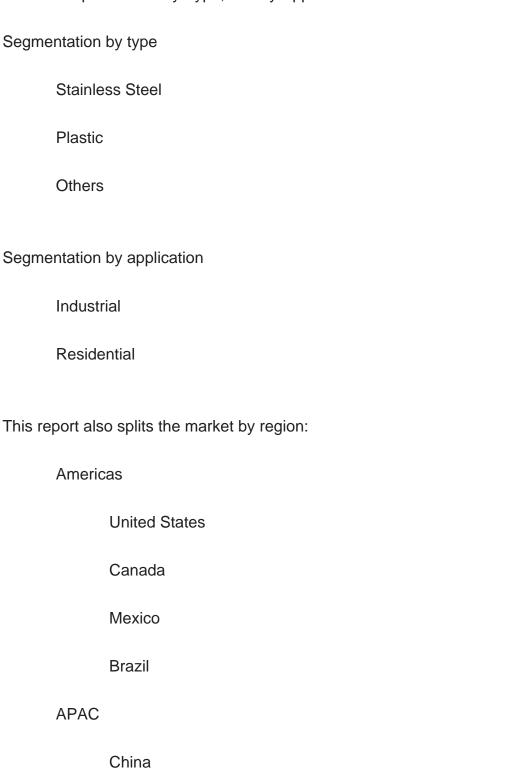
Market Forecasts and Future Outlook: Based on the analysis conducted, the research report provide market forecasts and outlook for the Folding Pull Handles industry. This includes projections of market size, growth rates, regional trends, and predictions on technological advancements and policy developments.

Recommendations and Opportunities: The report conclude with recommendations for industry stakeholders, policymakers, and investors. It highlights potential opportunities for market players to capitalize on emerging trends, overcome challenges, and contribute to the growth and development of the Folding Pull Handles market.



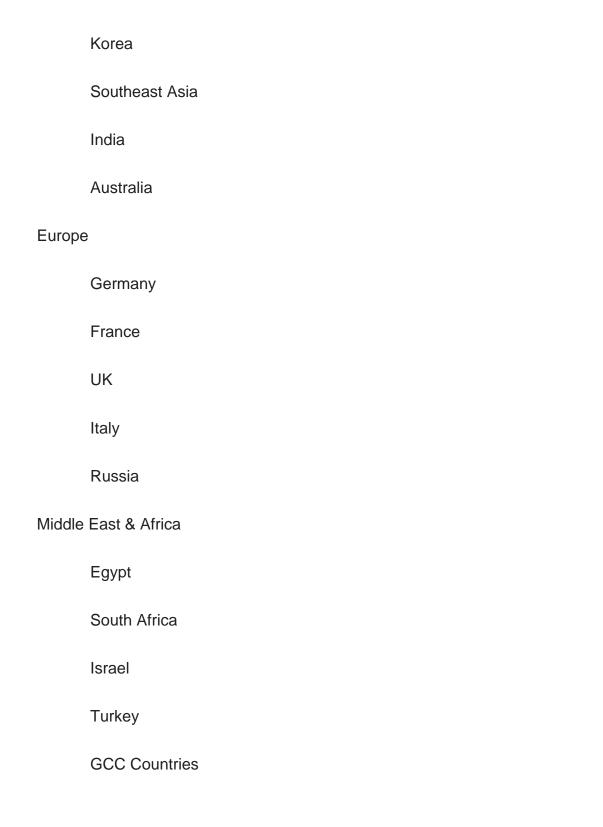
# Market Segmentation:

Folding Pull Handles market is split by Type and by Application. For the period 2018-2029, the growth among segments provides accurate calculations and forecasts for consumption value by Type, and by Application in terms of volume and value.



Japan

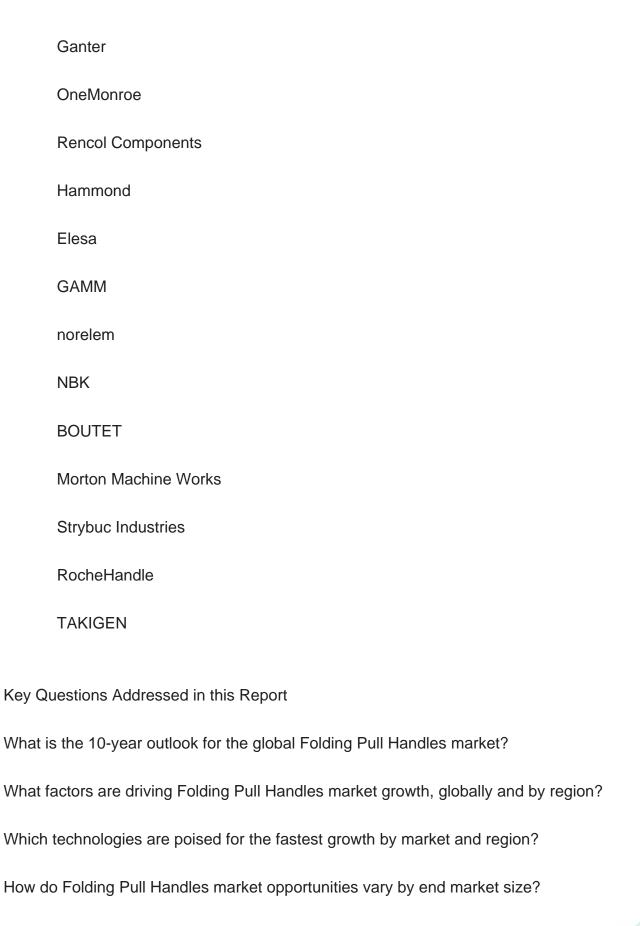




The below companies that are profiled have been selected based on inputs gathered from primary experts and analyzing the company's coverage, product portfolio, its market penetration.

**KIPP** 





How does Folding Pull Handles break out type, application?



What are the influences of COVID-19 and Russia-Ukraine war?



## **Contents**

#### 1 SCOPE OF THE REPORT

- 1.1 Market Introduction
- 1.2 Years Considered
- 1.3 Research Objectives
- 1.4 Market Research Methodology
- 1.5 Research Process and Data Source
- 1.6 Economic Indicators
- 1.7 Currency Considered
- 1.8 Market Estimation Caveats

#### **2 EXECUTIVE SUMMARY**

- 2.1 World Market Overview
  - 2.1.1 Global Folding Pull Handles Annual Sales 2018-2029
- 2.1.2 World Current & Future Analysis for Folding Pull Handles by Geographic Region, 2018, 2022 & 2029
- 2.1.3 World Current & Future Analysis for Folding Pull Handles by Country/Region, 2018, 2022 & 2029
- 2.2 Folding Pull Handles Segment by Type
  - 2.2.1 Stainless Steel
  - 2.2.2 Plastic
  - 2.2.3 Others
- 2.3 Folding Pull Handles Sales by Type
  - 2.3.1 Global Folding Pull Handles Sales Market Share by Type (2018-2023)
  - 2.3.2 Global Folding Pull Handles Revenue and Market Share by Type (2018-2023)
  - 2.3.3 Global Folding Pull Handles Sale Price by Type (2018-2023)
- 2.4 Folding Pull Handles Segment by Application
  - 2.4.1 Industrial
  - 2.4.2 Residential
- 2.5 Folding Pull Handles Sales by Application
  - 2.5.1 Global Folding Pull Handles Sale Market Share by Application (2018-2023)
- 2.5.2 Global Folding Pull Handles Revenue and Market Share by Application (2018-2023)
  - 2.5.3 Global Folding Pull Handles Sale Price by Application (2018-2023)

### 3 GLOBAL FOLDING PULL HANDLES BY COMPANY



- 3.1 Global Folding Pull Handles Breakdown Data by Company
  - 3.1.1 Global Folding Pull Handles Annual Sales by Company (2018-2023)
  - 3.1.2 Global Folding Pull Handles Sales Market Share by Company (2018-2023)
- 3.2 Global Folding Pull Handles Annual Revenue by Company (2018-2023)
  - 3.2.1 Global Folding Pull Handles Revenue by Company (2018-2023)
  - 3.2.2 Global Folding Pull Handles Revenue Market Share by Company (2018-2023)
- 3.3 Global Folding Pull Handles Sale Price by Company
- 3.4 Key Manufacturers Folding Pull Handles Producing Area Distribution, Sales Area, Product Type
  - 3.4.1 Key Manufacturers Folding Pull Handles Product Location Distribution
  - 3.4.2 Players Folding Pull Handles Products Offered
- 3.5 Market Concentration Rate Analysis
  - 3.5.1 Competition Landscape Analysis
  - 3.5.2 Concentration Ratio (CR3, CR5 and CR10) & (2018-2023)
- 3.6 New Products and Potential Entrants
- 3.7 Mergers & Acquisitions, Expansion

# 4 WORLD HISTORIC REVIEW FOR FOLDING PULL HANDLES BY GEOGRAPHIC REGION

- 4.1 World Historic Folding Pull Handles Market Size by Geographic Region (2018-2023)
- 4.1.1 Global Folding Pull Handles Annual Sales by Geographic Region (2018-2023)
- 4.1.2 Global Folding Pull Handles Annual Revenue by Geographic Region (2018-2023)
- 4.2 World Historic Folding Pull Handles Market Size by Country/Region (2018-2023)
  - 4.2.1 Global Folding Pull Handles Annual Sales by Country/Region (2018-2023)
  - 4.2.2 Global Folding Pull Handles Annual Revenue by Country/Region (2018-2023)
- 4.3 Americas Folding Pull Handles Sales Growth
- 4.4 APAC Folding Pull Handles Sales Growth
- 4.5 Europe Folding Pull Handles Sales Growth
- 4.6 Middle East & Africa Folding Pull Handles Sales Growth

#### **5 AMERICAS**

- 5.1 Americas Folding Pull Handles Sales by Country
  - 5.1.1 Americas Folding Pull Handles Sales by Country (2018-2023)
- 5.1.2 Americas Folding Pull Handles Revenue by Country (2018-2023)
- 5.2 Americas Folding Pull Handles Sales by Type



- 5.3 Americas Folding Pull Handles Sales by Application
- 5.4 United States
- 5.5 Canada
- 5.6 Mexico
- 5.7 Brazil

#### 6 APAC

- 6.1 APAC Folding Pull Handles Sales by Region
  - 6.1.1 APAC Folding Pull Handles Sales by Region (2018-2023)
  - 6.1.2 APAC Folding Pull Handles Revenue by Region (2018-2023)
- 6.2 APAC Folding Pull Handles Sales by Type
- 6.3 APAC Folding Pull Handles Sales by Application
- 6.4 China
- 6.5 Japan
- 6.6 South Korea
- 6.7 Southeast Asia
- 6.8 India
- 6.9 Australia
- 6.10 China Taiwan

#### **7 EUROPE**

- 7.1 Europe Folding Pull Handles by Country
  - 7.1.1 Europe Folding Pull Handles Sales by Country (2018-2023)
  - 7.1.2 Europe Folding Pull Handles Revenue by Country (2018-2023)
- 7.2 Europe Folding Pull Handles Sales by Type
- 7.3 Europe Folding Pull Handles Sales by Application
- 7.4 Germany
- 7.5 France
- 7.6 UK
- 7.7 Italy
- 7.8 Russia

## **8 MIDDLE EAST & AFRICA**

- 8.1 Middle East & Africa Folding Pull Handles by Country
  - 8.1.1 Middle East & Africa Folding Pull Handles Sales by Country (2018-2023)
  - 8.1.2 Middle East & Africa Folding Pull Handles Revenue by Country (2018-2023)



- 8.2 Middle East & Africa Folding Pull Handles Sales by Type
- 8.3 Middle East & Africa Folding Pull Handles Sales by Application
- 8.4 Egypt
- 8.5 South Africa
- 8.6 Israel
- 8.7 Turkey
- 8.8 GCC Countries

# 9 MARKET DRIVERS, CHALLENGES AND TRENDS

- 9.1 Market Drivers & Growth Opportunities
- 9.2 Market Challenges & Risks
- 9.3 Industry Trends

#### 10 MANUFACTURING COST STRUCTURE ANALYSIS

- 10.1 Raw Material and Suppliers
- 10.2 Manufacturing Cost Structure Analysis of Folding Pull Handles
- 10.3 Manufacturing Process Analysis of Folding Pull Handles
- 10.4 Industry Chain Structure of Folding Pull Handles

#### 11 MARKETING, DISTRIBUTORS AND CUSTOMER

- 11.1 Sales Channel
  - 11.1.1 Direct Channels
  - 11.1.2 Indirect Channels
- 11.2 Folding Pull Handles Distributors
- 11.3 Folding Pull Handles Customer

# 12 WORLD FORECAST REVIEW FOR FOLDING PULL HANDLES BY GEOGRAPHIC REGION

- 12.1 Global Folding Pull Handles Market Size Forecast by Region
- 12.1.1 Global Folding Pull Handles Forecast by Region (2024-2029)
- 12.1.2 Global Folding Pull Handles Annual Revenue Forecast by Region (2024-2029)
- 12.2 Americas Forecast by Country
- 12.3 APAC Forecast by Region
- 12.4 Europe Forecast by Country
- 12.5 Middle East & Africa Forecast by Country



- 12.6 Global Folding Pull Handles Forecast by Type
- 12.7 Global Folding Pull Handles Forecast by Application

#### 13 KEY PLAYERS ANALYSIS

- 13.1 KIPP
  - 13.1.1 KIPP Company Information
  - 13.1.2 KIPP Folding Pull Handles Product Portfolios and Specifications
- 13.1.3 KIPP Folding Pull Handles Sales, Revenue, Price and Gross Margin (2018-2023)
  - 13.1.4 KIPP Main Business Overview
  - 13.1.5 KIPP Latest Developments
- 13.2 Ganter
  - 13.2.1 Ganter Company Information
  - 13.2.2 Ganter Folding Pull Handles Product Portfolios and Specifications
- 13.2.3 Ganter Folding Pull Handles Sales, Revenue, Price and Gross Margin (2018-2023)
  - 13.2.4 Ganter Main Business Overview
  - 13.2.5 Ganter Latest Developments
- 13.3 OneMonroe
  - 13.3.1 OneMonroe Company Information
  - 13.3.2 OneMonroe Folding Pull Handles Product Portfolios and Specifications
- 13.3.3 OneMonroe Folding Pull Handles Sales, Revenue, Price and Gross Margin (2018-2023)
  - 13.3.4 OneMonroe Main Business Overview
  - 13.3.5 OneMonroe Latest Developments
- 13.4 Rencol Components
- 13.4.1 Rencol Components Company Information
- 13.4.2 Rencol Components Folding Pull Handles Product Portfolios and Specifications
- 13.4.3 Rencol Components Folding Pull Handles Sales, Revenue, Price and Gross Margin (2018-2023)
  - 13.4.4 Rencol Components Main Business Overview
  - 13.4.5 Rencol Components Latest Developments
- 13.5 Hammond
  - 13.5.1 Hammond Company Information
  - 13.5.2 Hammond Folding Pull Handles Product Portfolios and Specifications
- 13.5.3 Hammond Folding Pull Handles Sales, Revenue, Price and Gross Margin (2018-2023)
  - 13.5.4 Hammond Main Business Overview



#### 13.5.5 Hammond Latest Developments

#### 13.6 Elesa

- 13.6.1 Elesa Company Information
- 13.6.2 Elesa Folding Pull Handles Product Portfolios and Specifications
- 13.6.3 Elesa Folding Pull Handles Sales, Revenue, Price and Gross Margin (2018-2023)
  - 13.6.4 Elesa Main Business Overview
  - 13.6.5 Elesa Latest Developments

#### 13.7 GAMM

- 13.7.1 GAMM Company Information
- 13.7.2 GAMM Folding Pull Handles Product Portfolios and Specifications
- 13.7.3 GAMM Folding Pull Handles Sales, Revenue, Price and Gross Margin (2018-2023)
  - 13.7.4 GAMM Main Business Overview
  - 13.7.5 GAMM Latest Developments

#### 13.8 norelem

- 13.8.1 norelem Company Information
- 13.8.2 norelem Folding Pull Handles Product Portfolios and Specifications
- 13.8.3 norelem Folding Pull Handles Sales, Revenue, Price and Gross Margin (2018-2023)
  - 13.8.4 norelem Main Business Overview
  - 13.8.5 norelem Latest Developments

#### 13.9 NBK

- 13.9.1 NBK Company Information
- 13.9.2 NBK Folding Pull Handles Product Portfolios and Specifications
- 13.9.3 NBK Folding Pull Handles Sales, Revenue, Price and Gross Margin (2018-2023)
  - 13.9.4 NBK Main Business Overview
  - 13.9.5 NBK Latest Developments

#### **13.10 BOUTET**

- 13.10.1 BOUTET Company Information
- 13.10.2 BOUTET Folding Pull Handles Product Portfolios and Specifications
- 13.10.3 BOUTET Folding Pull Handles Sales, Revenue, Price and Gross Margin (2018-2023)
  - 13.10.4 BOUTET Main Business Overview
  - 13.10.5 BOUTET Latest Developments
- 13.11 Morton Machine Works
  - 13.11.1 Morton Machine Works Company Information
  - 13.11.2 Morton Machine Works Folding Pull Handles Product Portfolios and



# **Specifications**

- 13.11.3 Morton Machine Works Folding Pull Handles Sales, Revenue, Price and Gross Margin (2018-2023)
  - 13.11.4 Morton Machine Works Main Business Overview
  - 13.11.5 Morton Machine Works Latest Developments
- 13.12 Strybuc Industries
  - 13.12.1 Strybuc Industries Company Information
  - 13.12.2 Strybuc Industries Folding Pull Handles Product Portfolios and Specifications
- 13.12.3 Strybuc Industries Folding Pull Handles Sales, Revenue, Price and Gross Margin (2018-2023)
  - 13.12.4 Strybuc Industries Main Business Overview
  - 13.12.5 Strybuc Industries Latest Developments
- 13.13 RocheHandle
  - 13.13.1 RocheHandle Company Information
  - 13.13.2 RocheHandle Folding Pull Handles Product Portfolios and Specifications
- 13.13.3 RocheHandle Folding Pull Handles Sales, Revenue, Price and Gross Margin (2018-2023)
  - 13.13.4 RocheHandle Main Business Overview
  - 13.13.5 RocheHandle Latest Developments
- 13.14 TAKIGEN
  - 13.14.1 TAKIGEN Company Information
  - 13.14.2 TAKIGEN Folding Pull Handles Product Portfolios and Specifications
- 13.14.3 TAKIGEN Folding Pull Handles Sales, Revenue, Price and Gross Margin (2018-2023)
  - 13.14.4 TAKIGEN Main Business Overview
  - 13.14.5 TAKIGEN Latest Developments

#### 14 RESEARCH FINDINGS AND CONCLUSION



# **List Of Tables**

#### LIST OF TABLES

- Table 1. Folding Pull Handles Annual Sales CAGR by Geographic Region (2018, 2022
- & 2029) & (\$ millions)
- Table 2. Folding Pull Handles Annual Sales CAGR by Country/Region (2018, 2022 &
- 2029) & (\$ millions)
- Table 3. Major Players of Stainless Steel
- Table 4. Major Players of Plastic
- Table 5. Major Players of Others
- Table 6. Global Folding Pull Handles Sales by Type (2018-2023) & (K Units)
- Table 7. Global Folding Pull Handles Sales Market Share by Type (2018-2023)
- Table 8. Global Folding Pull Handles Revenue by Type (2018-2023) & (\$ million)
- Table 9. Global Folding Pull Handles Revenue Market Share by Type (2018-2023)
- Table 10. Global Folding Pull Handles Sale Price by Type (2018-2023) & (US\$/Unit)
- Table 11. Global Folding Pull Handles Sales by Application (2018-2023) & (K Units)
- Table 12. Global Folding Pull Handles Sales Market Share by Application (2018-2023)
- Table 13. Global Folding Pull Handles Revenue by Application (2018-2023)
- Table 14. Global Folding Pull Handles Revenue Market Share by Application (2018-2023)
- Table 15. Global Folding Pull Handles Sale Price by Application (2018-2023) & (US\$/Unit)
- Table 16. Global Folding Pull Handles Sales by Company (2018-2023) & (K Units)
- Table 17. Global Folding Pull Handles Sales Market Share by Company (2018-2023)
- Table 18. Global Folding Pull Handles Revenue by Company (2018-2023) (\$ Millions)
- Table 19. Global Folding Pull Handles Revenue Market Share by Company (2018-2023)
- Table 20. Global Folding Pull Handles Sale Price by Company (2018-2023) & (US\$/Unit)
- Table 21. Key Manufacturers Folding Pull Handles Producing Area Distribution and Sales Area
- Table 22. Players Folding Pull Handles Products Offered
- Table 23. Folding Pull Handles Concentration Ratio (CR3, CR5 and CR10) & (2018-2023)
- Table 24. New Products and Potential Entrants
- Table 25. Mergers & Acquisitions, Expansion
- Table 26. Global Folding Pull Handles Sales by Geographic Region (2018-2023) & (K Units)
- Table 27. Global Folding Pull Handles Sales Market Share Geographic Region



(2018-2023)

- Table 28. Global Folding Pull Handles Revenue by Geographic Region (2018-2023) & (\$ millions)
- Table 29. Global Folding Pull Handles Revenue Market Share by Geographic Region (2018-2023)
- Table 30. Global Folding Pull Handles Sales by Country/Region (2018-2023) & (K Units)
- Table 31. Global Folding Pull Handles Sales Market Share by Country/Region (2018-2023)
- Table 32. Global Folding Pull Handles Revenue by Country/Region (2018-2023) & (\$ millions)
- Table 33. Global Folding Pull Handles Revenue Market Share by Country/Region (2018-2023)
- Table 34. Americas Folding Pull Handles Sales by Country (2018-2023) & (K Units)
- Table 35. Americas Folding Pull Handles Sales Market Share by Country (2018-2023)
- Table 36. Americas Folding Pull Handles Revenue by Country (2018-2023) & (\$ Millions)
- Table 37. Americas Folding Pull Handles Revenue Market Share by Country (2018-2023)
- Table 38. Americas Folding Pull Handles Sales by Type (2018-2023) & (K Units)
- Table 39. Americas Folding Pull Handles Sales by Application (2018-2023) & (K Units)
- Table 40. APAC Folding Pull Handles Sales by Region (2018-2023) & (K Units)
- Table 41. APAC Folding Pull Handles Sales Market Share by Region (2018-2023)
- Table 42. APAC Folding Pull Handles Revenue by Region (2018-2023) & (\$ Millions)
- Table 43. APAC Folding Pull Handles Revenue Market Share by Region (2018-2023)
- Table 44. APAC Folding Pull Handles Sales by Type (2018-2023) & (K Units)
- Table 45. APAC Folding Pull Handles Sales by Application (2018-2023) & (K Units)
- Table 46. Europe Folding Pull Handles Sales by Country (2018-2023) & (K Units)
- Table 47. Europe Folding Pull Handles Sales Market Share by Country (2018-2023)
- Table 48. Europe Folding Pull Handles Revenue by Country (2018-2023) & (\$ Millions)
- Table 49. Europe Folding Pull Handles Revenue Market Share by Country (2018-2023)
- Table 50. Europe Folding Pull Handles Sales by Type (2018-2023) & (K Units)
- Table 51. Europe Folding Pull Handles Sales by Application (2018-2023) & (K Units)
- Table 52. Middle East & Africa Folding Pull Handles Sales by Country (2018-2023) & (K Units)
- Table 53. Middle East & Africa Folding Pull Handles Sales Market Share by Country (2018-2023)
- Table 54. Middle East & Africa Folding Pull Handles Revenue by Country (2018-2023) & (\$ Millions)
- Table 55. Middle East & Africa Folding Pull Handles Revenue Market Share by Country



(2018-2023)

- Table 56. Middle East & Africa Folding Pull Handles Sales by Type (2018-2023) & (K Units)
- Table 57. Middle East & Africa Folding Pull Handles Sales by Application (2018-2023) & (K Units)
- Table 58. Key Market Drivers & Growth Opportunities of Folding Pull Handles
- Table 59. Key Market Challenges & Risks of Folding Pull Handles
- Table 60. Key Industry Trends of Folding Pull Handles
- Table 61. Folding Pull Handles Raw Material
- Table 62. Key Suppliers of Raw Materials
- Table 63. Folding Pull Handles Distributors List
- Table 64. Folding Pull Handles Customer List
- Table 65. Global Folding Pull Handles Sales Forecast by Region (2024-2029) & (K Units)
- Table 66. Global Folding Pull Handles Revenue Forecast by Region (2024-2029) & (\$ millions)
- Table 67. Americas Folding Pull Handles Sales Forecast by Country (2024-2029) & (K Units)
- Table 68. Americas Folding Pull Handles Revenue Forecast by Country (2024-2029) & (\$ millions)
- Table 69. APAC Folding Pull Handles Sales Forecast by Region (2024-2029) & (K Units)
- Table 70. APAC Folding Pull Handles Revenue Forecast by Region (2024-2029) & (\$ millions)
- Table 71. Europe Folding Pull Handles Sales Forecast by Country (2024-2029) & (K Units)
- Table 72. Europe Folding Pull Handles Revenue Forecast by Country (2024-2029) & (\$ millions)
- Table 73. Middle East & Africa Folding Pull Handles Sales Forecast by Country (2024-2029) & (K Units)
- Table 74. Middle East & Africa Folding Pull Handles Revenue Forecast by Country (2024-2029) & (\$ millions)
- Table 75. Global Folding Pull Handles Sales Forecast by Type (2024-2029) & (K Units)
- Table 76. Global Folding Pull Handles Revenue Forecast by Type (2024-2029) & (\$ Millions)
- Table 77. Global Folding Pull Handles Sales Forecast by Application (2024-2029) & (K Units)
- Table 78. Global Folding Pull Handles Revenue Forecast by Application (2024-2029) & (\$ Millions)



Table 79. KIPP Basic Information, Folding Pull Handles Manufacturing Base, Sales Area and Its Competitors

Table 80. KIPP Folding Pull Handles Product Portfolios and Specifications

Table 81. KIPP Folding Pull Handles Sales (K Units), Revenue (\$ Million), Price (US\$/Unit) and Gross Margin (2018-2023)

Table 82. KIPP Main Business

Table 83. KIPP Latest Developments

Table 84. Ganter Basic Information, Folding Pull Handles Manufacturing Base, Sales Area and Its Competitors

Table 85. Ganter Folding Pull Handles Product Portfolios and Specifications

Table 86. Ganter Folding Pull Handles Sales (K Units), Revenue (\$ Million), Price (US\$/Unit) and Gross Margin (2018-2023)

Table 87. Ganter Main Business

Table 88. Ganter Latest Developments

Table 89. OneMonroe Basic Information, Folding Pull Handles Manufacturing Base,

Sales Area and Its Competitors

Table 90. OneMonroe Folding Pull Handles Product Portfolios and Specifications

Table 91. OneMonroe Folding Pull Handles Sales (K Units), Revenue (\$ Million), Price (US\$/Unit) and Gross Margin (2018-2023)

Table 92. OneMonroe Main Business

Table 93. OneMonroe Latest Developments

Table 94. Rencol Components Basic Information, Folding Pull Handles Manufacturing Base, Sales Area and Its Competitors

Table 95. Rencol Components Folding Pull Handles Product Portfolios and Specifications

Table 96. Rencol Components Folding Pull Handles Sales (K Units), Revenue (\$

Million), Price (US\$/Unit) and Gross Margin (2018-2023)

Table 97. Rencol Components Main Business

Table 98. Rencol Components Latest Developments

Table 99. Hammond Basic Information, Folding Pull Handles Manufacturing Base,

Sales Area and Its Competitors

Table 100. Hammond Folding Pull Handles Product Portfolios and Specifications

Table 101. Hammond Folding Pull Handles Sales (K Units), Revenue (\$ Million), Price (US\$/Unit) and Gross Margin (2018-2023)

Table 102. Hammond Main Business

Table 103. Hammond Latest Developments

Table 104. Elesa Basic Information, Folding Pull Handles Manufacturing Base, Sales Area and Its Competitors

Table 105. Elesa Folding Pull Handles Product Portfolios and Specifications



Table 106. Elesa Folding Pull Handles Sales (K Units), Revenue (\$ Million), Price

(US\$/Unit) and Gross Margin (2018-2023)

Table 107. Elesa Main Business

Table 108. Elesa Latest Developments

Table 109. GAMM Basic Information, Folding Pull Handles Manufacturing Base, Sales

Area and Its Competitors

Table 110. GAMM Folding Pull Handles Product Portfolios and Specifications

Table 111. GAMM Folding Pull Handles Sales (K Units), Revenue (\$ Million), Price

(US\$/Unit) and Gross Margin (2018-2023)

Table 112. GAMM Main Business

Table 113. GAMM Latest Developments

Table 114. norelem Basic Information, Folding Pull Handles Manufacturing Base, Sales

Area and Its Competitors

Table 115. norelem Folding Pull Handles Product Portfolios and Specifications

Table 116. norelem Folding Pull Handles Sales (K Units), Revenue (\$ Million), Price

(US\$/Unit) and Gross Margin (2018-2023)

Table 117. norelem Main Business

Table 118. norelem Latest Developments

Table 119. NBK Basic Information, Folding Pull Handles Manufacturing Base, Sales

Area and Its Competitors

Table 120. NBK Folding Pull Handles Product Portfolios and Specifications

Table 121. NBK Folding Pull Handles Sales (K Units), Revenue (\$ Million), Price

(US\$/Unit) and Gross Margin (2018-2023)

Table 122. NBK Main Business

Table 123. NBK Latest Developments

Table 124. BOUTET Basic Information, Folding Pull Handles Manufacturing Base,

Sales Area and Its Competitors

Table 125. BOUTET Folding Pull Handles Product Portfolios and Specifications

Table 126. BOUTET Folding Pull Handles Sales (K Units), Revenue (\$ Million), Price

(US\$/Unit) and Gross Margin (2018-2023)

Table 127. BOUTET Main Business

Table 128. BOUTET Latest Developments

Table 129. Morton Machine Works Basic Information, Folding Pull Handles

Manufacturing Base, Sales Area and Its Competitors

Table 130. Morton Machine Works Folding Pull Handles Product Portfolios and

Specifications

Table 131. Morton Machine Works Folding Pull Handles Sales (K Units), Revenue (\$

Million), Price (US\$/Unit) and Gross Margin (2018-2023)

Table 132. Morton Machine Works Main Business



Table 133. Morton Machine Works Latest Developments

Table 134. Strybuc Industries Basic Information, Folding Pull Handles Manufacturing

Base, Sales Area and Its Competitors

Table 135. Strybuc Industries Folding Pull Handles Product Portfolios and

Specifications

Table 136. Strybuc Industries Folding Pull Handles Sales (K Units), Revenue (\$ Million),

Price (US\$/Unit) and Gross Margin (2018-2023)

Table 137. Strybuc Industries Main Business

Table 138. Strybuc Industries Latest Developments

Table 139. RocheHandle Basic Information, Folding Pull Handles Manufacturing Base,

Sales Area and Its Competitors

Table 140. RocheHandle Folding Pull Handles Product Portfolios and Specifications

Table 141. RocheHandle Folding Pull Handles Sales (K Units), Revenue (\$ Million),

Price (US\$/Unit) and Gross Margin (2018-2023)

Table 142. RocheHandle Main Business

Table 143. RocheHandle Latest Developments

Table 144. TAKIGEN Basic Information, Folding Pull Handles Manufacturing Base,

Sales Area and Its Competitors

Table 145. TAKIGEN Folding Pull Handles Product Portfolios and Specifications

Table 146. TAKIGEN Folding Pull Handles Sales (K Units), Revenue (\$ Million), Price

(US\$/Unit) and Gross Margin (2018-2023)

Table 147. TAKIGEN Main Business

Table 148. TAKIGEN Latest Developments



# **List Of Figures**

#### LIST OF FIGURES

- Figure 1. Picture of Folding Pull Handles
- Figure 2. Folding Pull Handles Report Years Considered
- Figure 3. Research Objectives
- Figure 4. Research Methodology
- Figure 5. Research Process and Data Source
- Figure 6. Global Folding Pull Handles Sales Growth Rate 2018-2029 (K Units)
- Figure 7. Global Folding Pull Handles Revenue Growth Rate 2018-2029 (\$ Millions)
- Figure 8. Folding Pull Handles Sales by Region (2018, 2022 & 2029) & (\$ Millions)
- Figure 9. Product Picture of Stainless Steel
- Figure 10. Product Picture of Plastic
- Figure 11. Product Picture of Others
- Figure 12. Global Folding Pull Handles Sales Market Share by Type in 2022
- Figure 13. Global Folding Pull Handles Revenue Market Share by Type (2018-2023)
- Figure 14. Folding Pull Handles Consumed in Industrial
- Figure 15. Global Folding Pull Handles Market: Industrial (2018-2023) & (K Units)
- Figure 16. Folding Pull Handles Consumed in Residential
- Figure 17. Global Folding Pull Handles Market: Residential (2018-2023) & (K Units)
- Figure 18. Global Folding Pull Handles Sales Market Share by Application (2022)
- Figure 19. Global Folding Pull Handles Revenue Market Share by Application in 2022
- Figure 20. Folding Pull Handles Sales Market by Company in 2022 (K Units)
- Figure 21. Global Folding Pull Handles Sales Market Share by Company in 2022
- Figure 22. Folding Pull Handles Revenue Market by Company in 2022 (\$ Million)
- Figure 23. Global Folding Pull Handles Revenue Market Share by Company in 2022
- Figure 24. Global Folding Pull Handles Sales Market Share by Geographic Region (2018-2023)
- Figure 25. Global Folding Pull Handles Revenue Market Share by Geographic Region in 2022
- Figure 26. Americas Folding Pull Handles Sales 2018-2023 (K Units)
- Figure 27. Americas Folding Pull Handles Revenue 2018-2023 (\$ Millions)
- Figure 28. APAC Folding Pull Handles Sales 2018-2023 (K Units)
- Figure 29. APAC Folding Pull Handles Revenue 2018-2023 (\$ Millions)
- Figure 30. Europe Folding Pull Handles Sales 2018-2023 (K Units)
- Figure 31. Europe Folding Pull Handles Revenue 2018-2023 (\$ Millions)
- Figure 32. Middle East & Africa Folding Pull Handles Sales 2018-2023 (K Units)
- Figure 33. Middle East & Africa Folding Pull Handles Revenue 2018-2023 (\$ Millions)



- Figure 34. Americas Folding Pull Handles Sales Market Share by Country in 2022
- Figure 35. Americas Folding Pull Handles Revenue Market Share by Country in 2022
- Figure 36. Americas Folding Pull Handles Sales Market Share by Type (2018-2023)
- Figure 37. Americas Folding Pull Handles Sales Market Share by Application (2018-2023)
- Figure 38. United States Folding Pull Handles Revenue Growth 2018-2023 (\$ Millions)
- Figure 39. Canada Folding Pull Handles Revenue Growth 2018-2023 (\$ Millions)
- Figure 40. Mexico Folding Pull Handles Revenue Growth 2018-2023 (\$ Millions)
- Figure 41. Brazil Folding Pull Handles Revenue Growth 2018-2023 (\$ Millions)
- Figure 42. APAC Folding Pull Handles Sales Market Share by Region in 2022
- Figure 43. APAC Folding Pull Handles Revenue Market Share by Regions in 2022
- Figure 44. APAC Folding Pull Handles Sales Market Share by Type (2018-2023)
- Figure 45. APAC Folding Pull Handles Sales Market Share by Application (2018-2023)
- Figure 46. China Folding Pull Handles Revenue Growth 2018-2023 (\$ Millions)
- Figure 47. Japan Folding Pull Handles Revenue Growth 2018-2023 (\$ Millions)
- Figure 48. South Korea Folding Pull Handles Revenue Growth 2018-2023 (\$ Millions)
- Figure 49. Southeast Asia Folding Pull Handles Revenue Growth 2018-2023 (\$ Millions)
- Figure 50. India Folding Pull Handles Revenue Growth 2018-2023 (\$ Millions)
- Figure 51. Australia Folding Pull Handles Revenue Growth 2018-2023 (\$ Millions)
- Figure 52. China Taiwan Folding Pull Handles Revenue Growth 2018-2023 (\$ Millions)
- Figure 53. Europe Folding Pull Handles Sales Market Share by Country in 2022
- Figure 54. Europe Folding Pull Handles Revenue Market Share by Country in 2022
- Figure 55. Europe Folding Pull Handles Sales Market Share by Type (2018-2023)
- Figure 56. Europe Folding Pull Handles Sales Market Share by Application (2018-2023)
- Figure 57. Germany Folding Pull Handles Revenue Growth 2018-2023 (\$ Millions)
- Figure 58. France Folding Pull Handles Revenue Growth 2018-2023 (\$ Millions)
- Figure 59. UK Folding Pull Handles Revenue Growth 2018-2023 (\$ Millions)
- Figure 60. Italy Folding Pull Handles Revenue Growth 2018-2023 (\$ Millions)
- Figure 61. Russia Folding Pull Handles Revenue Growth 2018-2023 (\$ Millions)
- Figure 62. Middle East & Africa Folding Pull Handles Sales Market Share by Country in 2022
- Figure 63. Middle East & Africa Folding Pull Handles Revenue Market Share by Country in 2022
- Figure 64. Middle East & Africa Folding Pull Handles Sales Market Share by Type (2018-2023)
- Figure 65. Middle East & Africa Folding Pull Handles Sales Market Share by Application (2018-2023)
- Figure 66. Egypt Folding Pull Handles Revenue Growth 2018-2023 (\$ Millions)
- Figure 67. South Africa Folding Pull Handles Revenue Growth 2018-2023 (\$ Millions)



- Figure 68. Israel Folding Pull Handles Revenue Growth 2018-2023 (\$ Millions)
- Figure 69. Turkey Folding Pull Handles Revenue Growth 2018-2023 (\$ Millions)
- Figure 70. GCC Country Folding Pull Handles Revenue Growth 2018-2023 (\$ Millions)
- Figure 71. Manufacturing Cost Structure Analysis of Folding Pull Handles in 2022
- Figure 72. Manufacturing Process Analysis of Folding Pull Handles
- Figure 73. Industry Chain Structure of Folding Pull Handles
- Figure 74. Channels of Distribution
- Figure 75. Global Folding Pull Handles Sales Market Forecast by Region (2024-2029)
- Figure 76. Global Folding Pull Handles Revenue Market Share Forecast by Region (2024-2029)
- Figure 77. Global Folding Pull Handles Sales Market Share Forecast by Type (2024-2029)
- Figure 78. Global Folding Pull Handles Revenue Market Share Forecast by Type (2024-2029)
- Figure 79. Global Folding Pull Handles Sales Market Share Forecast by Application (2024-2029)
- Figure 80. Global Folding Pull Handles Revenue Market Share Forecast by Application (2024-2029)



### I would like to order

Product name: Global Folding Pull Handles Market Growth 2023-2029
Product link: <a href="https://marketpublishers.com/r/G6583BB791EEEN.html">https://marketpublishers.com/r/G6583BB791EEEN.html</a>

Price: US\$ 3,660.00 (Single User License / Electronic Delivery)

If you want to order Corporate License or Hard Copy, please, contact our Customer

Service:

info@marketpublishers.com

# **Payment**

First name:

To pay by Credit Card (Visa, MasterCard, American Express, PayPal), please, click button on product page <a href="https://marketpublishers.com/r/G6583BB791EEEN.html">https://marketpublishers.com/r/G6583BB791EEEN.html</a>

To pay by Wire Transfer, please, fill in your contact details in the form below:

Last name:	
Email:	
Company:	
Address:	
City:	
Zip code:	
Country:	
Tel:	
Fax:	
Your message:	
	**All fields are required
	Custumer signature

Please, note that by ordering from marketpublishers.com you are agreeing to our Terms & Conditions at <a href="https://marketpublishers.com/docs/terms.html">https://marketpublishers.com/docs/terms.html</a>

To place an order via fax simply print this form, fill in the information below and fax the completed form to +44 20 7900 3970