

# Global Foil Balloon Market Growth 2024-2030

https://marketpublishers.com/r/GAE6655CB3A6EN.html

Date: March 2024

Pages: 112

Price: US\$ 3,660.00 (Single User License)

ID: GAE6655CB3A6EN

## **Abstracts**

The report requires updating with new data and is sent in 48 hours after order is placed.

According to our LPI (LP Information) latest study, the global Foil Balloon market size was valued at US\$ million in 2023. With growing demand in downstream market, the Foil Balloon is forecast to a readjusted size of US\$ million by 2030 with a CAGR of % during review period.

The research report highlights the growth potential of the global Foil Balloon market. Foil Balloon are expected to show stable growth in the future market. However, product differentiation, reducing costs, and supply chain optimization remain crucial for the widespread adoption of Foil Balloon. Market players need to invest in research and development, forge strategic partnerships, and align their offerings with evolving consumer preferences to capitalize on the immense opportunities presented by the Foil Balloon market.

Foil balloons are made of nylon that is covered with a layer of aluminium. These materials are specially coated to give the balloon their foil-like appearance. They do not carry the risk of allergic reaction.

## Key Features:

The report on Foil Balloon market reflects various aspects and provide valuable insights into the industry.

Market Size and Growth: The research report provide an overview of the current size and growth of the Foil Balloon market. It may include historical data, market segmentation by Type (e.g., Plain, Numbers & Letters), and regional breakdowns.



Market Drivers and Challenges: The report can identify and analyse the factors driving the growth of the Foil Balloon market, such as government regulations, environmental concerns, technological advancements, and changing consumer preferences. It can also highlight the challenges faced by the industry, including infrastructure limitations, range anxiety, and high upfront costs.

Competitive Landscape: The research report provides analysis of the competitive landscape within the Foil Balloon market. It includes profiles of key players, their market share, strategies, and product offerings. The report can also highlight emerging players and their potential impact on the market.

Technological Developments: The research report can delve into the latest technological developments in the Foil Balloon industry. This include advancements in Foil Balloon technology, Foil Balloon new entrants, Foil Balloon new investment, and other innovations that are shaping the future of Foil Balloon.

Downstream Procumbent Preference: The report can shed light on customer procumbent behaviour and adoption trends in the Foil Balloon market. It includes factors influencing customer 'purchasing decisions, preferences for Foil Balloon product.

Government Policies and Incentives: The research report analyse the impact of government policies and incentives on the Foil Balloon market. This may include an assessment of regulatory frameworks, subsidies, tax incentives, and other measures aimed at promoting Foil Balloon market. The report also evaluates the effectiveness of these policies in driving market growth.

Environmental Impact and Sustainability: The research report assess the environmental impact and sustainability aspects of the Foil Balloon market.

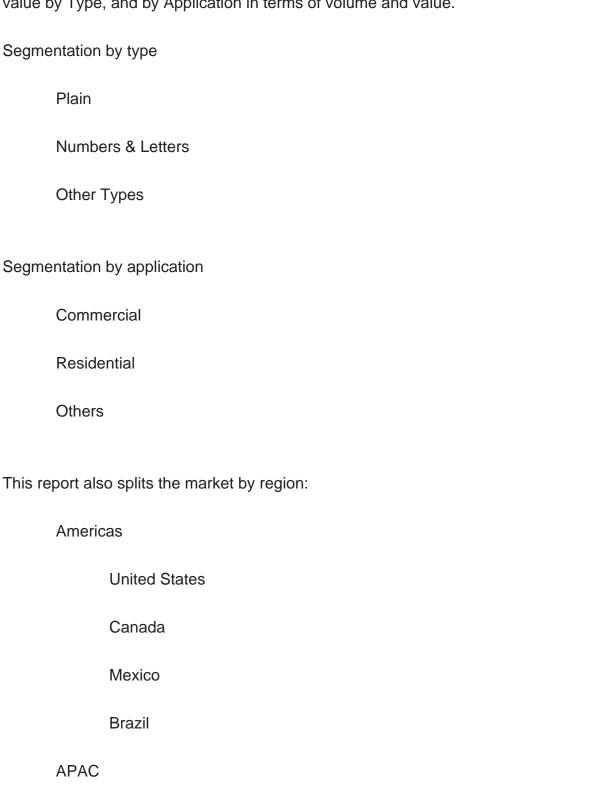
Market Forecasts and Future Outlook: Based on the analysis conducted, the research report provide market forecasts and outlook for the Foil Balloon industry. This includes projections of market size, growth rates, regional trends, and predictions on technological advancements and policy developments.

Recommendations and Opportunities: The report conclude with recommendations for industry stakeholders, policymakers, and investors. It highlights potential opportunities for market players to capitalize on emerging trends, overcome challenges, and contribute to the growth and development of the Foil Balloon market.



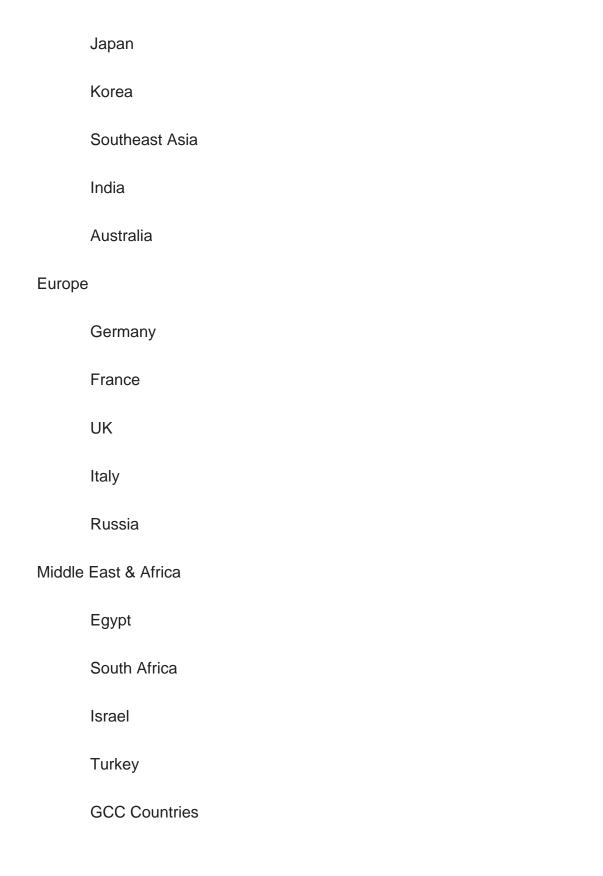
## Market Segmentation:

Foil Balloon market is split by Type and by Application. For the period 2019-2030, the growth among segments provides accurate calculations and forecasts for consumption value by Type, and by Application in terms of volume and value.



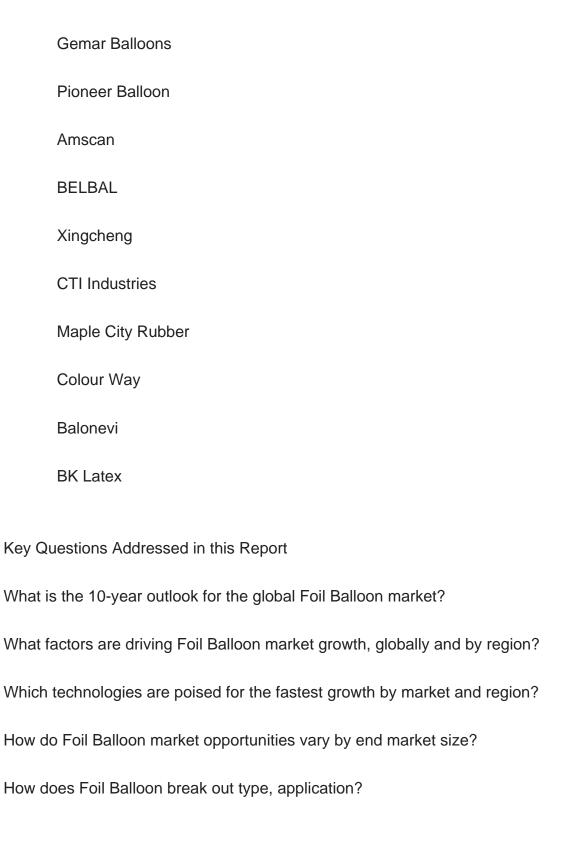
China





The below companies that are profiled have been selected based on inputs gathered from primary experts and analyzing the company's coverage, product portfolio, its market penetration.







## **Contents**

#### 1 SCOPE OF THE REPORT

- 1.1 Market Introduction
- 1.2 Years Considered
- 1.3 Research Objectives
- 1.4 Market Research Methodology
- 1.5 Research Process and Data Source
- 1.6 Economic Indicators
- 1.7 Currency Considered
- 1.8 Market Estimation Caveats

#### **2 EXECUTIVE SUMMARY**

- 2.1 World Market Overview
  - 2.1.1 Global Foil Balloon Annual Sales 2019-2030
- 2.1.2 World Current & Future Analysis for Foil Balloon by Geographic Region, 2019, 2023 & 2030
- 2.1.3 World Current & Future Analysis for Foil Balloon by Country/Region, 2019, 2023& 2030
- 2.2 Foil Balloon Segment by Type
  - 2.2.1 Plain
  - 2.2.2 Numbers & Letters
  - 2.2.3 Other Types
- 2.3 Foil Balloon Sales by Type
  - 2.3.1 Global Foil Balloon Sales Market Share by Type (2019-2024)
  - 2.3.2 Global Foil Balloon Revenue and Market Share by Type (2019-2024)
  - 2.3.3 Global Foil Balloon Sale Price by Type (2019-2024)
- 2.4 Foil Balloon Segment by Application
  - 2.4.1 Commercial
  - 2.4.2 Residential
  - 2.4.3 Others
- 2.5 Foil Balloon Sales by Application
  - 2.5.1 Global Foil Balloon Sale Market Share by Application (2019-2024)
  - 2.5.2 Global Foil Balloon Revenue and Market Share by Application (2019-2024)
  - 2.5.3 Global Foil Balloon Sale Price by Application (2019-2024)

## **3 GLOBAL FOIL BALLOON BY COMPANY**



- 3.1 Global Foil Balloon Breakdown Data by Company
  - 3.1.1 Global Foil Balloon Annual Sales by Company (2019-2024)
- 3.1.2 Global Foil Balloon Sales Market Share by Company (2019-2024)
- 3.2 Global Foil Balloon Annual Revenue by Company (2019-2024)
  - 3.2.1 Global Foil Balloon Revenue by Company (2019-2024)
  - 3.2.2 Global Foil Balloon Revenue Market Share by Company (2019-2024)
- 3.3 Global Foil Balloon Sale Price by Company
- 3.4 Key Manufacturers Foil Balloon Producing Area Distribution, Sales Area, Product Type
- 3.4.1 Key Manufacturers Foil Balloon Product Location Distribution
- 3.4.2 Players Foil Balloon Products Offered
- 3.5 Market Concentration Rate Analysis
  - 3.5.1 Competition Landscape Analysis
  - 3.5.2 Concentration Ratio (CR3, CR5 and CR10) & (2019-2024)
- 3.6 New Products and Potential Entrants
- 3.7 Mergers & Acquisitions, Expansion

## 4 WORLD HISTORIC REVIEW FOR FOIL BALLOON BY GEOGRAPHIC REGION

- 4.1 World Historic Foil Balloon Market Size by Geographic Region (2019-2024)
  - 4.1.1 Global Foil Balloon Annual Sales by Geographic Region (2019-2024)
- 4.1.2 Global Foil Balloon Annual Revenue by Geographic Region (2019-2024)
- 4.2 World Historic Foil Balloon Market Size by Country/Region (2019-2024)
  - 4.2.1 Global Foil Balloon Annual Sales by Country/Region (2019-2024)
  - 4.2.2 Global Foil Balloon Annual Revenue by Country/Region (2019-2024)
- 4.3 Americas Foil Balloon Sales Growth
- 4.4 APAC Foil Balloon Sales Growth
- 4.5 Europe Foil Balloon Sales Growth
- 4.6 Middle East & Africa Foil Balloon Sales Growth

#### **5 AMERICAS**

- 5.1 Americas Foil Balloon Sales by Country
  - 5.1.1 Americas Foil Balloon Sales by Country (2019-2024)
  - 5.1.2 Americas Foil Balloon Revenue by Country (2019-2024)
- 5.2 Americas Foil Balloon Sales by Type
- 5.3 Americas Foil Balloon Sales by Application
- 5.4 United States



- 5.5 Canada
- 5.6 Mexico
- 5.7 Brazil

#### 6 APAC

- 6.1 APAC Foil Balloon Sales by Region
  - 6.1.1 APAC Foil Balloon Sales by Region (2019-2024)
  - 6.1.2 APAC Foil Balloon Revenue by Region (2019-2024)
- 6.2 APAC Foil Balloon Sales by Type
- 6.3 APAC Foil Balloon Sales by Application
- 6.4 China
- 6.5 Japan
- 6.6 South Korea
- 6.7 Southeast Asia
- 6.8 India
- 6.9 Australia
- 6.10 China Taiwan

#### **7 EUROPE**

- 7.1 Europe Foil Balloon by Country
  - 7.1.1 Europe Foil Balloon Sales by Country (2019-2024)
  - 7.1.2 Europe Foil Balloon Revenue by Country (2019-2024)
- 7.2 Europe Foil Balloon Sales by Type
- 7.3 Europe Foil Balloon Sales by Application
- 7.4 Germany
- 7.5 France
- 7.6 UK
- 7.7 Italy
- 7.8 Russia

## **8 MIDDLE EAST & AFRICA**

- 8.1 Middle East & Africa Foil Balloon by Country
- 8.1.1 Middle East & Africa Foil Balloon Sales by Country (2019-2024)
- 8.1.2 Middle East & Africa Foil Balloon Revenue by Country (2019-2024)
- 8.2 Middle East & Africa Foil Balloon Sales by Type
- 8.3 Middle East & Africa Foil Balloon Sales by Application



- 8.4 Egypt
- 8.5 South Africa
- 8.6 Israel
- 8.7 Turkey
- 8.8 GCC Countries

## 9 MARKET DRIVERS, CHALLENGES AND TRENDS

- 9.1 Market Drivers & Growth Opportunities
- 9.2 Market Challenges & Risks
- 9.3 Industry Trends

#### 10 MANUFACTURING COST STRUCTURE ANALYSIS

- 10.1 Raw Material and Suppliers
- 10.2 Manufacturing Cost Structure Analysis of Foil Balloon
- 10.3 Manufacturing Process Analysis of Foil Balloon
- 10.4 Industry Chain Structure of Foil Balloon

## 11 MARKETING, DISTRIBUTORS AND CUSTOMER

- 11.1 Sales Channel
  - 11.1.1 Direct Channels
  - 11.1.2 Indirect Channels
- 11.2 Foil Balloon Distributors
- 11.3 Foil Balloon Customer

## 12 WORLD FORECAST REVIEW FOR FOIL BALLOON BY GEOGRAPHIC REGION

- 12.1 Global Foil Balloon Market Size Forecast by Region
  - 12.1.1 Global Foil Balloon Forecast by Region (2025-2030)
- 12.1.2 Global Foil Balloon Annual Revenue Forecast by Region (2025-2030)
- 12.2 Americas Forecast by Country
- 12.3 APAC Forecast by Region
- 12.4 Europe Forecast by Country
- 12.5 Middle East & Africa Forecast by Country
- 12.6 Global Foil Balloon Forecast by Type
- 12.7 Global Foil Balloon Forecast by Application



#### 13 KEY PLAYERS ANALYSIS

13.1 Gemar Ba	alloons
---------------	---------

- 13.1.1 Gemar Balloons Company Information
- 13.1.2 Gemar Balloons Foil Balloon Product Portfolios and Specifications
- 13.1.3 Gemar Balloons Foil Balloon Sales, Revenue, Price and Gross Margin (2019-2024)
  - 13.1.4 Gemar Balloons Main Business Overview
  - 13.1.5 Gemar Balloons Latest Developments
- 13.2 Pioneer Balloon
- 13.2.1 Pioneer Balloon Company Information
- 13.2.2 Pioneer Balloon Foil Balloon Product Portfolios and Specifications
- 13.2.3 Pioneer Balloon Foil Balloon Sales, Revenue, Price and Gross Margin (2019-2024)
  - 13.2.4 Pioneer Balloon Main Business Overview
  - 13.2.5 Pioneer Balloon Latest Developments
- 13.3 Amscan
  - 13.3.1 Amscan Company Information
  - 13.3.2 Amscan Foil Balloon Product Portfolios and Specifications
  - 13.3.3 Amscan Foil Balloon Sales, Revenue, Price and Gross Margin (2019-2024)
  - 13.3.4 Amscan Main Business Overview
- 13.3.5 Amscan Latest Developments
- 13.4 BELBAL
  - 13.4.1 BELBAL Company Information
  - 13.4.2 BELBAL Foil Balloon Product Portfolios and Specifications
  - 13.4.3 BELBAL Foil Balloon Sales, Revenue, Price and Gross Margin (2019-2024)
  - 13.4.4 BELBAL Main Business Overview
  - 13.4.5 BELBAL Latest Developments
- 13.5 Xingcheng
  - 13.5.1 Xingcheng Company Information
  - 13.5.2 Xingcheng Foil Balloon Product Portfolios and Specifications
  - 13.5.3 Xingcheng Foil Balloon Sales, Revenue, Price and Gross Margin (2019-2024)
  - 13.5.4 Xingcheng Main Business Overview
  - 13.5.5 Xingcheng Latest Developments
- 13.6 CTI Industries
  - 13.6.1 CTI Industries Company Information
  - 13.6.2 CTI Industries Foil Balloon Product Portfolios and Specifications
- 13.6.3 CTI Industries Foil Balloon Sales, Revenue, Price and Gross Margin (2019-2024)



- 13.6.4 CTI Industries Main Business Overview
- 13.6.5 CTI Industries Latest Developments
- 13.7 Maple City Rubber
  - 13.7.1 Maple City Rubber Company Information
  - 13.7.2 Maple City Rubber Foil Balloon Product Portfolios and Specifications
- 13.7.3 Maple City Rubber Foil Balloon Sales, Revenue, Price and Gross Margin (2019-2024)
  - 13.7.4 Maple City Rubber Main Business Overview
- 13.7.5 Maple City Rubber Latest Developments
- 13.8 Colour Way
  - 13.8.1 Colour Way Company Information
  - 13.8.2 Colour Way Foil Balloon Product Portfolios and Specifications
  - 13.8.3 Colour Way Foil Balloon Sales, Revenue, Price and Gross Margin (2019-2024)
- 13.8.4 Colour Way Main Business Overview
- 13.8.5 Colour Way Latest Developments
- 13.9 Balonevi
  - 13.9.1 Balonevi Company Information
  - 13.9.2 Balonevi Foil Balloon Product Portfolios and Specifications
  - 13.9.3 Balonevi Foil Balloon Sales, Revenue, Price and Gross Margin (2019-2024)
  - 13.9.4 Balonevi Main Business Overview
- 13.9.5 Balonevi Latest Developments
- 13.10 BK Latex
  - 13.10.1 BK Latex Company Information
  - 13.10.2 BK Latex Foil Balloon Product Portfolios and Specifications
  - 13.10.3 BK Latex Foil Balloon Sales, Revenue, Price and Gross Margin (2019-2024)
  - 13.10.4 BK Latex Main Business Overview
  - 13.10.5 BK Latex Latest Developments

#### 14 RESEARCH FINDINGS AND CONCLUSION



## **List Of Tables**

#### LIST OF TABLES

- Table 1. Foil Balloon Annual Sales CAGR by Geographic Region (2019, 2023 & 2030) & (\$ millions)
- Table 2. Foil Balloon Annual Sales CAGR by Country/Region (2019, 2023 & 2030) & (\$ millions)
- Table 3. Major Players of Plain
- Table 4. Major Players of Numbers & Letters
- Table 5. Major Players of Other Types
- Table 6. Global Foil Balloon Sales by Type (2019-2024) & (K Units)
- Table 7. Global Foil Balloon Sales Market Share by Type (2019-2024)
- Table 8. Global Foil Balloon Revenue by Type (2019-2024) & (\$ million)
- Table 9. Global Foil Balloon Revenue Market Share by Type (2019-2024)
- Table 10. Global Foil Balloon Sale Price by Type (2019-2024) & (USD/Unit)
- Table 11. Global Foil Balloon Sales by Application (2019-2024) & (K Units)
- Table 12. Global Foil Balloon Sales Market Share by Application (2019-2024)
- Table 13. Global Foil Balloon Revenue by Application (2019-2024)
- Table 14. Global Foil Balloon Revenue Market Share by Application (2019-2024)
- Table 15. Global Foil Balloon Sale Price by Application (2019-2024) & (USD/Unit)
- Table 16. Global Foil Balloon Sales by Company (2019-2024) & (K Units)
- Table 17. Global Foil Balloon Sales Market Share by Company (2019-2024)
- Table 18. Global Foil Balloon Revenue by Company (2019-2024) (\$ Millions)
- Table 19. Global Foil Balloon Revenue Market Share by Company (2019-2024)
- Table 20. Global Foil Balloon Sale Price by Company (2019-2024) & (USD/Unit)
- Table 21. Key Manufacturers Foil Balloon Producing Area Distribution and Sales Area
- Table 22. Players Foil Balloon Products Offered
- Table 23. Foil Balloon Concentration Ratio (CR3, CR5 and CR10) & (2019-2024)
- Table 24. New Products and Potential Entrants
- Table 25. Mergers & Acquisitions, Expansion
- Table 26. Global Foil Balloon Sales by Geographic Region (2019-2024) & (K Units)
- Table 27. Global Foil Balloon Sales Market Share Geographic Region (2019-2024)
- Table 28. Global Foil Balloon Revenue by Geographic Region (2019-2024) & (\$ millions)
- Table 29. Global Foil Balloon Revenue Market Share by Geographic Region (2019-2024)
- Table 30. Global Foil Balloon Sales by Country/Region (2019-2024) & (K Units)
- Table 31. Global Foil Balloon Sales Market Share by Country/Region (2019-2024)



- Table 32. Global Foil Balloon Revenue by Country/Region (2019-2024) & (\$ millions)
- Table 33. Global Foil Balloon Revenue Market Share by Country/Region (2019-2024)
- Table 34. Americas Foil Balloon Sales by Country (2019-2024) & (K Units)
- Table 35. Americas Foil Balloon Sales Market Share by Country (2019-2024)
- Table 36. Americas Foil Balloon Revenue by Country (2019-2024) & (\$ Millions)
- Table 37. Americas Foil Balloon Revenue Market Share by Country (2019-2024)
- Table 38. Americas Foil Balloon Sales by Type (2019-2024) & (K Units)
- Table 39. Americas Foil Balloon Sales by Application (2019-2024) & (K Units)
- Table 40. APAC Foil Balloon Sales by Region (2019-2024) & (K Units)
- Table 41. APAC Foil Balloon Sales Market Share by Region (2019-2024)
- Table 42. APAC Foil Balloon Revenue by Region (2019-2024) & (\$ Millions)
- Table 43. APAC Foil Balloon Revenue Market Share by Region (2019-2024)
- Table 44. APAC Foil Balloon Sales by Type (2019-2024) & (K Units)
- Table 45. APAC Foil Balloon Sales by Application (2019-2024) & (K Units)
- Table 46. Europe Foil Balloon Sales by Country (2019-2024) & (K Units)
- Table 47. Europe Foil Balloon Sales Market Share by Country (2019-2024)
- Table 48. Europe Foil Balloon Revenue by Country (2019-2024) & (\$ Millions)
- Table 49. Europe Foil Balloon Revenue Market Share by Country (2019-2024)
- Table 50. Europe Foil Balloon Sales by Type (2019-2024) & (K Units)
- Table 51. Europe Foil Balloon Sales by Application (2019-2024) & (K Units)
- Table 52. Middle East & Africa Foil Balloon Sales by Country (2019-2024) & (K Units)
- Table 53. Middle East & Africa Foil Balloon Sales Market Share by Country (2019-2024)
- Table 54. Middle East & Africa Foil Balloon Revenue by Country (2019-2024) & (\$ Millions)
- Table 55. Middle East & Africa Foil Balloon Revenue Market Share by Country (2019-2024)
- Table 56. Middle East & Africa Foil Balloon Sales by Type (2019-2024) & (K Units)
- Table 57. Middle East & Africa Foil Balloon Sales by Application (2019-2024) & (K Units)
- Table 58. Key Market Drivers & Growth Opportunities of Foil Balloon
- Table 59. Key Market Challenges & Risks of Foil Balloon
- Table 60. Key Industry Trends of Foil Balloon
- Table 61. Foil Balloon Raw Material
- Table 62. Key Suppliers of Raw Materials
- Table 63. Foil Balloon Distributors List
- Table 64. Foil Balloon Customer List
- Table 65. Global Foil Balloon Sales Forecast by Region (2025-2030) & (K Units)
- Table 66. Global Foil Balloon Revenue Forecast by Region (2025-2030) & (\$ millions)
- Table 67. Americas Foil Balloon Sales Forecast by Country (2025-2030) & (K Units)



- Table 68. Americas Foil Balloon Revenue Forecast by Country (2025-2030) & (\$ millions)
- Table 69. APAC Foil Balloon Sales Forecast by Region (2025-2030) & (K Units)
- Table 70. APAC Foil Balloon Revenue Forecast by Region (2025-2030) & (\$ millions)
- Table 71. Europe Foil Balloon Sales Forecast by Country (2025-2030) & (K Units)
- Table 72. Europe Foil Balloon Revenue Forecast by Country (2025-2030) & (\$ millions)
- Table 73. Middle East & Africa Foil Balloon Sales Forecast by Country (2025-2030) & (K Units)
- Table 74. Middle East & Africa Foil Balloon Revenue Forecast by Country (2025-2030) & (\$ millions)
- Table 75. Global Foil Balloon Sales Forecast by Type (2025-2030) & (K Units)
- Table 76. Global Foil Balloon Revenue Forecast by Type (2025-2030) & (\$ Millions)
- Table 77. Global Foil Balloon Sales Forecast by Application (2025-2030) & (K Units)
- Table 78. Global Foil Balloon Revenue Forecast by Application (2025-2030) & (\$ Millions)
- Table 79. Gemar Balloons Basic Information, Foil Balloon Manufacturing Base, Sales Area and Its Competitors
- Table 80. Gemar Balloons Foil Balloon Product Portfolios and Specifications
- Table 81. Gemar Balloons Foil Balloon Sales (K Units), Revenue (\$ Million), Price (USD/Unit) and Gross Margin (2019-2024)
- Table 82. Gemar Balloons Main Business
- Table 83. Gemar Balloons Latest Developments
- Table 84. Pioneer Balloon Basic Information, Foil Balloon Manufacturing Base, Sales Area and Its Competitors
- Table 85. Pioneer Balloon Foil Balloon Product Portfolios and Specifications
- Table 86. Pioneer Balloon Foil Balloon Sales (K Units), Revenue (\$ Million), Price (USD/Unit) and Gross Margin (2019-2024)
- Table 87. Pioneer Balloon Main Business
- Table 88. Pioneer Balloon Latest Developments
- Table 89. Amscan Basic Information, Foil Balloon Manufacturing Base, Sales Area and Its Competitors
- Table 90. Amscan Foil Balloon Product Portfolios and Specifications
- Table 91. Amscan Foil Balloon Sales (K Units), Revenue (\$ Million), Price (USD/Unit) and Gross Margin (2019-2024)
- Table 92. Amscan Main Business
- Table 93. Amscan Latest Developments
- Table 94. BELBAL Basic Information, Foil Balloon Manufacturing Base, Sales Area and Its Competitors
- Table 95. BELBAL Foil Balloon Product Portfolios and Specifications



Table 96. BELBAL Foil Balloon Sales (K Units), Revenue (\$ Million), Price (USD/Unit) and Gross Margin (2019-2024)

Table 97. BELBAL Main Business

Table 98. BELBAL Latest Developments

Table 99. Xingcheng Basic Information, Foil Balloon Manufacturing Base, Sales Area and Its Competitors

Table 100. Xingcheng Foil Balloon Product Portfolios and Specifications

Table 101. Xingcheng Foil Balloon Sales (K Units), Revenue (\$ Million), Price

(USD/Unit) and Gross Margin (2019-2024)

Table 102. Xingcheng Main Business

Table 103. Xingcheng Latest Developments

Table 104. CTI Industries Basic Information, Foil Balloon Manufacturing Base, Sales Area and Its Competitors

Table 105. CTI Industries Foil Balloon Product Portfolios and Specifications

Table 106. CTI Industries Foil Balloon Sales (K Units), Revenue (\$ Million), Price (USD/Unit) and Gross Margin (2019-2024)

Table 107. CTI Industries Main Business

Table 108. CTI Industries Latest Developments

Table 109. Maple City Rubber Basic Information, Foil Balloon Manufacturing Base,

Sales Area and Its Competitors

Table 110. Maple City Rubber Foil Balloon Product Portfolios and Specifications

Table 111. Maple City Rubber Foil Balloon Sales (K Units), Revenue (\$ Million), Price

(USD/Unit) and Gross Margin (2019-2024)

Table 112. Maple City Rubber Main Business

Table 113. Maple City Rubber Latest Developments

Table 114. Colour Way Basic Information, Foil Balloon Manufacturing Base, Sales Area and Its Competitors

Table 115. Colour Way Foil Balloon Product Portfolios and Specifications

Table 116. Colour Way Foil Balloon Sales (K Units), Revenue (\$ Million), Price

(USD/Unit) and Gross Margin (2019-2024)

Table 117. Colour Way Main Business

Table 118. Colour Way Latest Developments

Table 119. Balonevi Basic Information, Foil Balloon Manufacturing Base, Sales Area and Its Competitors

Table 120. Balonevi Foil Balloon Product Portfolios and Specifications

Table 121. Balonevi Foil Balloon Sales (K Units), Revenue (\$ Million), Price (USD/Unit)

and Gross Margin (2019-2024)

Table 122. Balonevi Main Business

Table 123. Balonevi Latest Developments



Table 124. BK Latex Basic Information, Foil Balloon Manufacturing Base, Sales Area and Its Competitors

Table 125. BK Latex Foil Balloon Product Portfolios and Specifications

Table 126. BK Latex Foil Balloon Sales (K Units), Revenue (\$ Million), Price (USD/Unit) and Gross Margin (2019-2024)

Table 127. BK Latex Main Business

Table 128. BK Latex Latest Developments



# **List Of Figures**

#### LIST OF FIGURES

- Figure 1. Picture of Foil Balloon
- Figure 2. Foil Balloon Report Years Considered
- Figure 3. Research Objectives
- Figure 4. Research Methodology
- Figure 5. Research Process and Data Source
- Figure 6. Global Foil Balloon Sales Growth Rate 2019-2030 (K Units)
- Figure 7. Global Foil Balloon Revenue Growth Rate 2019-2030 (\$ Millions)
- Figure 8. Foil Balloon Sales by Region (2019, 2023 & 2030) & (\$ Millions)
- Figure 9. Product Picture of Plain
- Figure 10. Product Picture of Numbers & Letters
- Figure 11. Product Picture of Other Types
- Figure 12. Global Foil Balloon Sales Market Share by Type in 2023
- Figure 13. Global Foil Balloon Revenue Market Share by Type (2019-2024)
- Figure 14. Foil Balloon Consumed in Commercial
- Figure 15. Global Foil Balloon Market: Commercial (2019-2024) & (K Units)
- Figure 16. Foil Balloon Consumed in Residential
- Figure 17. Global Foil Balloon Market: Residential (2019-2024) & (K Units)
- Figure 18. Foil Balloon Consumed in Others
- Figure 19. Global Foil Balloon Market: Others (2019-2024) & (K Units)
- Figure 20. Global Foil Balloon Sales Market Share by Application (2023)
- Figure 21. Global Foil Balloon Revenue Market Share by Application in 2023
- Figure 22. Foil Balloon Sales Market by Company in 2023 (K Units)
- Figure 23. Global Foil Balloon Sales Market Share by Company in 2023
- Figure 24. Foil Balloon Revenue Market by Company in 2023 (\$ Million)
- Figure 25. Global Foil Balloon Revenue Market Share by Company in 2023
- Figure 26. Global Foil Balloon Sales Market Share by Geographic Region (2019-2024)
- Figure 27. Global Foil Balloon Revenue Market Share by Geographic Region in 2023
- Figure 28. Americas Foil Balloon Sales 2019-2024 (K Units)
- Figure 29. Americas Foil Balloon Revenue 2019-2024 (\$ Millions)
- Figure 30. APAC Foil Balloon Sales 2019-2024 (K Units)
- Figure 31. APAC Foil Balloon Revenue 2019-2024 (\$ Millions)
- Figure 32. Europe Foil Balloon Sales 2019-2024 (K Units)
- Figure 33. Europe Foil Balloon Revenue 2019-2024 (\$ Millions)
- Figure 34. Middle East & Africa Foil Balloon Sales 2019-2024 (K Units)
- Figure 35. Middle East & Africa Foil Balloon Revenue 2019-2024 (\$ Millions)



- Figure 36. Americas Foil Balloon Sales Market Share by Country in 2023
- Figure 37. Americas Foil Balloon Revenue Market Share by Country in 2023
- Figure 38. Americas Foil Balloon Sales Market Share by Type (2019-2024)
- Figure 39. Americas Foil Balloon Sales Market Share by Application (2019-2024)
- Figure 40. United States Foil Balloon Revenue Growth 2019-2024 (\$ Millions)
- Figure 41. Canada Foil Balloon Revenue Growth 2019-2024 (\$ Millions)
- Figure 42. Mexico Foil Balloon Revenue Growth 2019-2024 (\$ Millions)
- Figure 43. Brazil Foil Balloon Revenue Growth 2019-2024 (\$ Millions)
- Figure 44. APAC Foil Balloon Sales Market Share by Region in 2023
- Figure 45. APAC Foil Balloon Revenue Market Share by Regions in 2023
- Figure 46. APAC Foil Balloon Sales Market Share by Type (2019-2024)
- Figure 47. APAC Foil Balloon Sales Market Share by Application (2019-2024)
- Figure 48. China Foil Balloon Revenue Growth 2019-2024 (\$ Millions)
- Figure 49. Japan Foil Balloon Revenue Growth 2019-2024 (\$ Millions)
- Figure 50. South Korea Foil Balloon Revenue Growth 2019-2024 (\$ Millions)
- Figure 51. Southeast Asia Foil Balloon Revenue Growth 2019-2024 (\$ Millions)
- Figure 52. India Foil Balloon Revenue Growth 2019-2024 (\$ Millions)
- Figure 53. Australia Foil Balloon Revenue Growth 2019-2024 (\$ Millions)
- Figure 54. China Taiwan Foil Balloon Revenue Growth 2019-2024 (\$ Millions)
- Figure 55. Europe Foil Balloon Sales Market Share by Country in 2023
- Figure 56. Europe Foil Balloon Revenue Market Share by Country in 2023
- Figure 57. Europe Foil Balloon Sales Market Share by Type (2019-2024)
- Figure 58. Europe Foil Balloon Sales Market Share by Application (2019-2024)
- Figure 59. Germany Foil Balloon Revenue Growth 2019-2024 (\$ Millions)
- Figure 60. France Foil Balloon Revenue Growth 2019-2024 (\$ Millions)
- Figure 61. UK Foil Balloon Revenue Growth 2019-2024 (\$ Millions)
- Figure 62. Italy Foil Balloon Revenue Growth 2019-2024 (\$ Millions)
- Figure 63. Russia Foil Balloon Revenue Growth 2019-2024 (\$ Millions)
- Figure 64. Middle East & Africa Foil Balloon Sales Market Share by Country in 2023
- Figure 65. Middle East & Africa Foil Balloon Revenue Market Share by Country in 2023
- Figure 66. Middle East & Africa Foil Balloon Sales Market Share by Type (2019-2024)
- Figure 67. Middle East & Africa Foil Balloon Sales Market Share by Application (2019-2024)
- Figure 68. Egypt Foil Balloon Revenue Growth 2019-2024 (\$ Millions)
- Figure 69. South Africa Foil Balloon Revenue Growth 2019-2024 (\$ Millions)
- Figure 70. Israel Foil Balloon Revenue Growth 2019-2024 (\$ Millions)
- Figure 71. Turkey Foil Balloon Revenue Growth 2019-2024 (\$ Millions)
- Figure 72. GCC Country Foil Balloon Revenue Growth 2019-2024 (\$ Millions)
- Figure 73. Manufacturing Cost Structure Analysis of Foil Balloon in 2023



- Figure 74. Manufacturing Process Analysis of Foil Balloon
- Figure 75. Industry Chain Structure of Foil Balloon
- Figure 76. Channels of Distribution
- Figure 77. Global Foil Balloon Sales Market Forecast by Region (2025-2030)
- Figure 78. Global Foil Balloon Revenue Market Share Forecast by Region (2025-2030)
- Figure 79. Global Foil Balloon Sales Market Share Forecast by Type (2025-2030)
- Figure 80. Global Foil Balloon Revenue Market Share Forecast by Type (2025-2030)
- Figure 81. Global Foil Balloon Sales Market Share Forecast by Application (2025-2030)
- Figure 82. Global Foil Balloon Revenue Market Share Forecast by Application (2025-2030)



## I would like to order

Product name: Global Foil Balloon Market Growth 2024-2030

Product link: https://marketpublishers.com/r/GAE6655CB3A6EN.html

Price: US\$ 3,660.00 (Single User License / Electronic Delivery)

If you want to order Corporate License or Hard Copy, please, contact our Customer

Service:

info@marketpublishers.com

## **Payment**

First name:

To pay by Credit Card (Visa, MasterCard, American Express, PayPal), please, click button on product page <a href="https://marketpublishers.com/r/GAE6655CB3A6EN.html">https://marketpublishers.com/r/GAE6655CB3A6EN.html</a>

To pay by Wire Transfer, please, fill in your contact details in the form below:

Last name:	
Email:	
Company:	
Address:	
City:	
Zip code:	
Country:	
Tel:	
Fax:	
Your message:	
	**All fields are required
	Custumer signature

Please, note that by ordering from marketpublishers.com you are agreeing to our Terms & Conditions at <a href="https://marketpublishers.com/docs/terms.html">https://marketpublishers.com/docs/terms.html</a>

To place an order via fax simply print this form, fill in the information below and fax the completed form to +44 20 7900 3970