

# Global FMDV Antibody Test Kit Market Growth 2023-2029

https://marketpublishers.com/r/GA4282EEF6B1EN.html

Date: August 2023

Pages: 116

Price: US\$ 3,660.00 (Single User License)

ID: GA4282EEF6B1EN

#### **Abstracts**

The report requires updating with new data and is sent in 48 hours after order is placed.

According to our (LP Info Research) latest study, the global FMDV Antibody Test Kit market size was valued at US\$ million in 2022. With growing demand in downstream market and recovery from influence of COVID-19 and the Russia-Ukraine War, the FMDV Antibody Test Kit is forecast to a readjusted size of US\$ million by 2029 with a CAGR of % during review period.

The research report highlights the growth potential of the global FMDV Antibody Test Kit market. With recovery from influence of COVID-19 and the Russia-Ukraine War, FMDV Antibody Test Kit are expected to show stable growth in the future market. However, product differentiation, reducing costs, and supply chain optimization remain crucial for the widespread adoption of FMDV Antibody Test Kit. Market players need to invest in research and development, forge strategic partnerships, and align their offerings with evolving consumer preferences to capitalize on the immense opportunities presented by the FMDV Antibody Test Kit market.

#### Key Features:

The report on FMDV Antibody Test Kit market reflects various aspects and provide valuable insights into the industry.

Market Size and Growth: The research report provide an overview of the current size and growth of the FMDV Antibody Test Kit market. It may include historical data, market segmentation by Type (e.g., FMD-Asia1-Ab, FMD-O-Ab), and regional breakdowns.



Market Drivers and Challenges: The report can identify and analyse the factors driving the growth of the FMDV Antibody Test Kit market, such as government regulations, environmental concerns, technological advancements, and changing consumer preferences. It can also highlight the challenges faced by the industry, including infrastructure limitations, range anxiety, and high upfront costs.

Competitive Landscape: The research report provides analysis of the competitive landscape within the FMDV Antibody Test Kit market. It includes profiles of key players, their market share, strategies, and product offerings. The report can also highlight emerging players and their potential impact on the market.

Technological Developments: The research report can delve into the latest technological developments in the FMDV Antibody Test Kit industry. This include advancements in FMDV Antibody Test Kit technology, FMDV Antibody Test Kit new entrants, FMDV Antibody Test Kit new investment, and other innovations that are shaping the future of FMDV Antibody Test Kit.

Downstream Procumbent Preference: The report can shed light on customer procumbent behaviour and adoption trends in the FMDV Antibody Test Kit market. It includes factors influencing customer 'purchasing decisions, preferences for FMDV Antibody Test Kit product.

Government Policies and Incentives: The research report analyse the impact of government policies and incentives on the FMDV Antibody Test Kit market. This may include an assessment of regulatory frameworks, subsidies, tax incentives, and other measures aimed at promoting FMDV Antibody Test Kit market. The report also evaluates the effectiveness of these policies in driving market growth.

Environmental Impact and Sustainability: The research report assess the environmental impact and sustainability aspects of the FMDV Antibody Test Kit market.

Market Forecasts and Future Outlook: Based on the analysis conducted, the research report provide market forecasts and outlook for the FMDV Antibody Test Kit industry. This includes projections of market size, growth rates, regional trends, and predictions on technological advancements and policy developments.

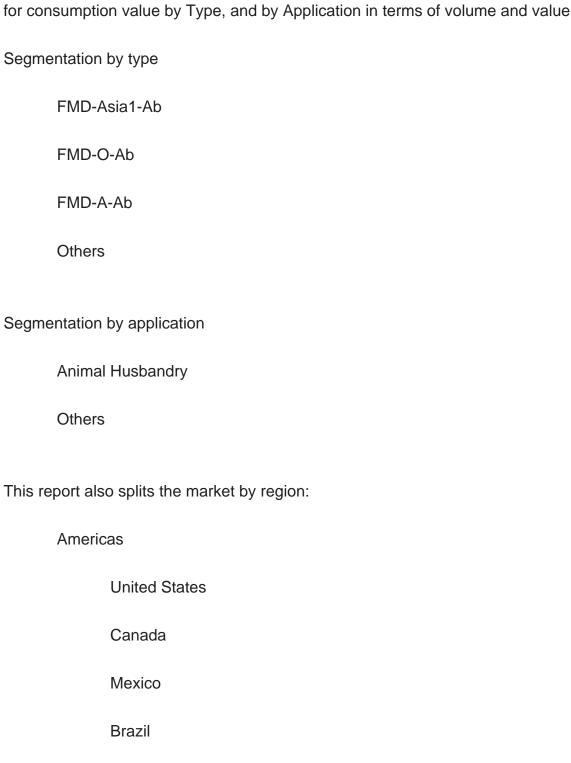
Recommendations and Opportunities: The report conclude with recommendations for industry stakeholders, policymakers, and investors. It highlights potential opportunities for market players to capitalize on emerging trends, overcome challenges, and



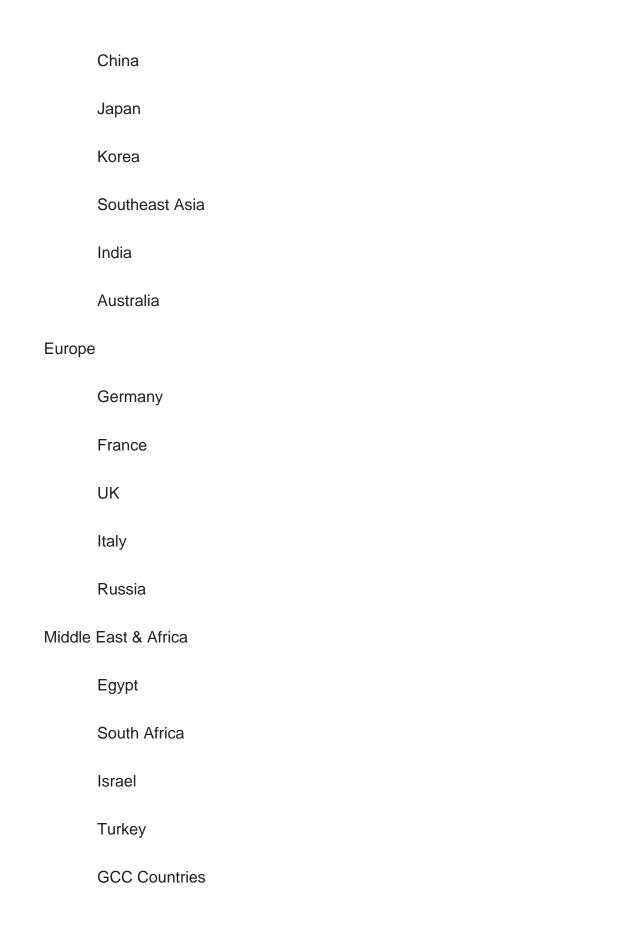
contribute to the growth and development of the FMDV Antibody Test Kit market.

Market Segmentation:

FMDV Antibody Test Kit market is split by Type and by Application. For the period 2018-2029, the growth among segments provides accurate calculations and forecasts for consumption value by Type, and by Application in terms of volume and value.



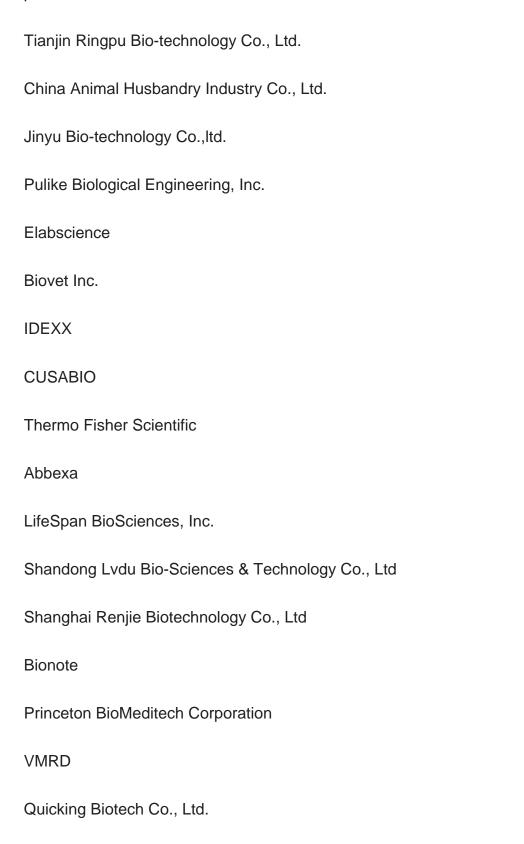




The below companies that are profiled have been selected based on inputs gathered



from primary experts and analyzing the company's coverage, product portfolio, its market penetration.



Key Questions Addressed in this Report



What is the 10-year outlook for the global FMDV Antibody Test Kit market?

What factors are driving FMDV Antibody Test Kit market growth, globally and by region?

Which technologies are poised for the fastest growth by market and region?

How do FMDV Antibody Test Kit market opportunities vary by end market size?

How does FMDV Antibody Test Kit break out type, application?

What are the influences of COVID-19 and Russia-Ukraine war?



#### **Contents**

#### 1 SCOPE OF THE REPORT

- 1.1 Market Introduction
- 1.2 Years Considered
- 1.3 Research Objectives
- 1.4 Market Research Methodology
- 1.5 Research Process and Data Source
- 1.6 Economic Indicators
- 1.7 Currency Considered
- 1.8 Market Estimation Caveats

#### 2 EXECUTIVE SUMMARY

- 2.1 World Market Overview
  - 2.1.1 Global FMDV Antibody Test Kit Annual Sales 2018-2029
- 2.1.2 World Current & Future Analysis for FMDV Antibody Test Kit by Geographic Region, 2018, 2022 & 2029
- 2.1.3 World Current & Future Analysis for FMDV Antibody Test Kit by Country/Region, 2018, 2022 & 2029
- 2.2 FMDV Antibody Test Kit Segment by Type
  - 2.2.1 FMD-Asia1-Ab
  - 2.2.2 FMD-O-Ab
  - 2.2.3 FMD-A-Ab
  - 2.2.4 Others
- 2.3 FMDV Antibody Test Kit Sales by Type
  - 2.3.1 Global FMDV Antibody Test Kit Sales Market Share by Type (2018-2023)
  - 2.3.2 Global FMDV Antibody Test Kit Revenue and Market Share by Type (2018-2023)
  - 2.3.3 Global FMDV Antibody Test Kit Sale Price by Type (2018-2023)
- 2.4 FMDV Antibody Test Kit Segment by Application
  - 2.4.1 Animal Husbandry
  - 2.4.2 Others
- 2.5 FMDV Antibody Test Kit Sales by Application
  - 2.5.1 Global FMDV Antibody Test Kit Sale Market Share by Application (2018-2023)
- 2.5.2 Global FMDV Antibody Test Kit Revenue and Market Share by Application (2018-2023)
  - 2.5.3 Global FMDV Antibody Test Kit Sale Price by Application (2018-2023)



#### 3 GLOBAL FMDV ANTIBODY TEST KIT BY COMPANY

- 3.1 Global FMDV Antibody Test Kit Breakdown Data by Company
- 3.1.1 Global FMDV Antibody Test Kit Annual Sales by Company (2018-2023)
- 3.1.2 Global FMDV Antibody Test Kit Sales Market Share by Company (2018-2023)
- 3.2 Global FMDV Antibody Test Kit Annual Revenue by Company (2018-2023)
  - 3.2.1 Global FMDV Antibody Test Kit Revenue by Company (2018-2023)
- 3.2.2 Global FMDV Antibody Test Kit Revenue Market Share by Company (2018-2023)
- 3.3 Global FMDV Antibody Test Kit Sale Price by Company
- 3.4 Key Manufacturers FMDV Antibody Test Kit Producing Area Distribution, Sales Area, Product Type
  - 3.4.1 Key Manufacturers FMDV Antibody Test Kit Product Location Distribution
  - 3.4.2 Players FMDV Antibody Test Kit Products Offered
- 3.5 Market Concentration Rate Analysis
  - 3.5.1 Competition Landscape Analysis
  - 3.5.2 Concentration Ratio (CR3, CR5 and CR10) & (2018-2023)
- 3.6 New Products and Potential Entrants
- 3.7 Mergers & Acquisitions, Expansion

# 4 WORLD HISTORIC REVIEW FOR FMDV ANTIBODY TEST KIT BY GEOGRAPHIC REGION

- 4.1 World Historic FMDV Antibody Test Kit Market Size by Geographic Region (2018-2023)
- 4.1.1 Global FMDV Antibody Test Kit Annual Sales by Geographic Region (2018-2023)
- 4.1.2 Global FMDV Antibody Test Kit Annual Revenue by Geographic Region (2018-2023)
- 4.2 World Historic FMDV Antibody Test Kit Market Size by Country/Region (2018-2023)
- 4.2.1 Global FMDV Antibody Test Kit Annual Sales by Country/Region (2018-2023)
- 4.2.2 Global FMDV Antibody Test Kit Annual Revenue by Country/Region (2018-2023)
- 4.3 Americas FMDV Antibody Test Kit Sales Growth
- 4.4 APAC FMDV Antibody Test Kit Sales Growth
- 4.5 Europe FMDV Antibody Test Kit Sales Growth
- 4.6 Middle East & Africa FMDV Antibody Test Kit Sales Growth

#### **5 AMERICAS**



- 5.1 Americas FMDV Antibody Test Kit Sales by Country
  - 5.1.1 Americas FMDV Antibody Test Kit Sales by Country (2018-2023)
  - 5.1.2 Americas FMDV Antibody Test Kit Revenue by Country (2018-2023)
- 5.2 Americas FMDV Antibody Test Kit Sales by Type
- 5.3 Americas FMDV Antibody Test Kit Sales by Application
- 5.4 United States
- 5.5 Canada
- 5.6 Mexico
- 5.7 Brazil

#### 6 APAC

- 6.1 APAC FMDV Antibody Test Kit Sales by Region
  - 6.1.1 APAC FMDV Antibody Test Kit Sales by Region (2018-2023)
  - 6.1.2 APAC FMDV Antibody Test Kit Revenue by Region (2018-2023)
- 6.2 APAC FMDV Antibody Test Kit Sales by Type
- 6.3 APAC FMDV Antibody Test Kit Sales by Application
- 6.4 China
- 6.5 Japan
- 6.6 South Korea
- 6.7 Southeast Asia
- 6.8 India
- 6.9 Australia
- 6.10 China Taiwan

#### **7 EUROPE**

- 7.1 Europe FMDV Antibody Test Kit by Country
  - 7.1.1 Europe FMDV Antibody Test Kit Sales by Country (2018-2023)
  - 7.1.2 Europe FMDV Antibody Test Kit Revenue by Country (2018-2023)
- 7.2 Europe FMDV Antibody Test Kit Sales by Type
- 7.3 Europe FMDV Antibody Test Kit Sales by Application
- 7.4 Germany
- 7.5 France
- 7.6 UK
- 7.7 Italy
- 7.8 Russia

#### 8 MIDDLE EAST & AFRICA



- 8.1 Middle East & Africa FMDV Antibody Test Kit by Country
  - 8.1.1 Middle East & Africa FMDV Antibody Test Kit Sales by Country (2018-2023)
  - 8.1.2 Middle East & Africa FMDV Antibody Test Kit Revenue by Country (2018-2023)
- 8.2 Middle East & Africa FMDV Antibody Test Kit Sales by Type
- 8.3 Middle East & Africa FMDV Antibody Test Kit Sales by Application
- 8.4 Egypt
- 8.5 South Africa
- 8.6 Israel
- 8.7 Turkey
- 8.8 GCC Countries

#### 9 MARKET DRIVERS, CHALLENGES AND TRENDS

- 9.1 Market Drivers & Growth Opportunities
- 9.2 Market Challenges & Risks
- 9.3 Industry Trends

#### 10 MANUFACTURING COST STRUCTURE ANALYSIS

- 10.1 Raw Material and Suppliers
- 10.2 Manufacturing Cost Structure Analysis of FMDV Antibody Test Kit
- 10.3 Manufacturing Process Analysis of FMDV Antibody Test Kit
- 10.4 Industry Chain Structure of FMDV Antibody Test Kit

#### 11 MARKETING, DISTRIBUTORS AND CUSTOMER

- 11.1 Sales Channel
  - 11.1.1 Direct Channels
  - 11.1.2 Indirect Channels
- 11.2 FMDV Antibody Test Kit Distributors
- 11.3 FMDV Antibody Test Kit Customer

## 12 WORLD FORECAST REVIEW FOR FMDV ANTIBODY TEST KIT BY GEOGRAPHIC REGION

- 12.1 Global FMDV Antibody Test Kit Market Size Forecast by Region
- 12.1.1 Global FMDV Antibody Test Kit Forecast by Region (2024-2029)
- 12.1.2 Global FMDV Antibody Test Kit Annual Revenue Forecast by Region



#### (2024-2029)

- 12.2 Americas Forecast by Country
- 12.3 APAC Forecast by Region
- 12.4 Europe Forecast by Country
- 12.5 Middle East & Africa Forecast by Country
- 12.6 Global FMDV Antibody Test Kit Forecast by Type
- 12.7 Global FMDV Antibody Test Kit Forecast by Application

#### 13 KEY PLAYERS ANALYSIS

- 13.1 Tianjin Ringpu Bio-technology Co., Ltd.
  - 13.1.1 Tianjin Ringpu Bio-technology Co., Ltd. Company Information
- 13.1.2 Tianjin Ringpu Bio-technology Co., Ltd. FMDV Antibody Test Kit Product Portfolios and Specifications
- 13.1.3 Tianjin Ringpu Bio-technology Co., Ltd. FMDV Antibody Test Kit Sales, Revenue, Price and Gross Margin (2018-2023)
- 13.1.4 Tianjin Ringpu Bio-technology Co., Ltd. Main Business Overview
- 13.1.5 Tianjin Ringpu Bio-technology Co., Ltd. Latest Developments
- 13.2 China Animal Husbandry Industry Co., Ltd.
  - 13.2.1 China Animal Husbandry Industry Co., Ltd. Company Information
- 13.2.2 China Animal Husbandry Industry Co., Ltd. FMDV Antibody Test Kit Product Portfolios and Specifications
- 13.2.3 China Animal Husbandry Industry Co., Ltd. FMDV Antibody Test Kit Sales, Revenue, Price and Gross Margin (2018-2023)
  - 13.2.4 China Animal Husbandry Industry Co., Ltd. Main Business Overview
- 13.2.5 China Animal Husbandry Industry Co., Ltd. Latest Developments
- 13.3 Jinyu Bio-technology Co.,ltd.
  - 13.3.1 Jinyu Bio-technology Co., ltd. Company Information
- 13.3.2 Jinyu Bio-technology Co.,ltd. FMDV Antibody Test Kit Product Portfolios and Specifications
- 13.3.3 Jinyu Bio-technology Co.,ltd. FMDV Antibody Test Kit Sales, Revenue, Price and Gross Margin (2018-2023)
  - 13.3.4 Jinyu Bio-technology Co., Itd. Main Business Overview
  - 13.3.5 Jinyu Bio-technology Co., ltd. Latest Developments
- 13.4 Pulike Biological Engineering, Inc.
  - 13.4.1 Pulike Biological Engineering, Inc. Company Information
- 13.4.2 Pulike Biological Engineering, Inc. FMDV Antibody Test Kit Product Portfolios and Specifications
  - 13.4.3 Pulike Biological Engineering, Inc. FMDV Antibody Test Kit Sales, Revenue,



#### Price and Gross Margin (2018-2023)

- 13.4.4 Pulike Biological Engineering, Inc. Main Business Overview
- 13.4.5 Pulike Biological Engineering, Inc. Latest Developments
- 13.5 Elabscience
  - 13.5.1 Elabscience Company Information
  - 13.5.2 Elabscience FMDV Antibody Test Kit Product Portfolios and Specifications
- 13.5.3 Elabscience FMDV Antibody Test Kit Sales, Revenue, Price and Gross Margin (2018-2023)
  - 13.5.4 Elabscience Main Business Overview
  - 13.5.5 Elabscience Latest Developments
- 13.6 Biovet Inc.
  - 13.6.1 Biovet Inc. Company Information
  - 13.6.2 Biovet Inc. FMDV Antibody Test Kit Product Portfolios and Specifications
- 13.6.3 Biovet Inc. FMDV Antibody Test Kit Sales, Revenue, Price and Gross Margin (2018-2023)
- 13.6.4 Biovet Inc. Main Business Overview
- 13.6.5 Biovet Inc. Latest Developments
- **13.7 IDEXX** 
  - 13.7.1 IDEXX Company Information
  - 13.7.2 IDEXX FMDV Antibody Test Kit Product Portfolios and Specifications
- 13.7.3 IDEXX FMDV Antibody Test Kit Sales, Revenue, Price and Gross Margin (2018-2023)
  - 13.7.4 IDEXX Main Business Overview
  - 13.7.5 IDEXX Latest Developments
- 13.8 CUSABIO
  - 13.8.1 CUSABIO Company Information
  - 13.8.2 CUSABIO FMDV Antibody Test Kit Product Portfolios and Specifications
- 13.8.3 CUSABIO FMDV Antibody Test Kit Sales, Revenue, Price and Gross Margin (2018-2023)
  - 13.8.4 CUSABIO Main Business Overview
  - 13.8.5 CUSABIO Latest Developments
- 13.9 Thermo Fisher Scientific
  - 13.9.1 Thermo Fisher Scientific Company Information
- 13.9.2 Thermo Fisher Scientific FMDV Antibody Test Kit Product Portfolios and Specifications
- 13.9.3 Thermo Fisher Scientific FMDV Antibody Test Kit Sales, Revenue, Price and Gross Margin (2018-2023)
  - 13.9.4 Thermo Fisher Scientific Main Business Overview
  - 13.9.5 Thermo Fisher Scientific Latest Developments



- 13.10 Abbexa
  - 13.10.1 Abbexa Company Information
  - 13.10.2 Abbexa FMDV Antibody Test Kit Product Portfolios and Specifications
- 13.10.3 Abbexa FMDV Antibody Test Kit Sales, Revenue, Price and Gross Margin (2018-2023)
  - 13.10.4 Abbexa Main Business Overview
  - 13.10.5 Abbexa Latest Developments
- 13.11 LifeSpan BioSciences, Inc.
  - 13.11.1 LifeSpan BioSciences, Inc. Company Information
- 13.11.2 LifeSpan BioSciences, Inc. FMDV Antibody Test Kit Product Portfolios and Specifications
- 13.11.3 LifeSpan BioSciences, Inc. FMDV Antibody Test Kit Sales, Revenue, Price and Gross Margin (2018-2023)
  - 13.11.4 LifeSpan BioSciences, Inc. Main Business Overview
  - 13.11.5 LifeSpan BioSciences, Inc. Latest Developments
- 13.12 Shandong Lvdu Bio-Sciences & Technology Co., Ltd
- 13.12.1 Shandong Lvdu Bio-Sciences & Technology Co., Ltd Company Information
- 13.12.2 Shandong Lvdu Bio-Sciences & Technology Co., Ltd FMDV Antibody Test Kit Product Portfolios and Specifications
- 13.12.3 Shandong Lvdu Bio-Sciences & Technology Co., Ltd FMDV Antibody Test Kit Sales, Revenue, Price and Gross Margin (2018-2023)
- 13.12.4 Shandong Lvdu Bio-Sciences & Technology Co., Ltd Main Business Overview
- 13.12.5 Shandong Lvdu Bio-Sciences & Technology Co., Ltd Latest Developments
- 13.13 Shanghai Renjie Biotechnology Co., Ltd
- 13.13.1 Shanghai Renjie Biotechnology Co., Ltd Company Information
- 13.13.2 Shanghai Renjie Biotechnology Co., Ltd FMDV Antibody Test Kit Product Portfolios and Specifications
- 13.13.3 Shanghai Renjie Biotechnology Co., Ltd FMDV Antibody Test Kit Sales, Revenue, Price and Gross Margin (2018-2023)
- 13.13.4 Shanghai Renjie Biotechnology Co., Ltd Main Business Overview
- 13.13.5 Shanghai Renjie Biotechnology Co., Ltd Latest Developments
- 13.14 Bionote
  - 13.14.1 Bionote Company Information
  - 13.14.2 Bionote FMDV Antibody Test Kit Product Portfolios and Specifications
- 13.14.3 Bionote FMDV Antibody Test Kit Sales, Revenue, Price and Gross Margin (2018-2023)
  - 13.14.4 Bionote Main Business Overview
- 13.14.5 Bionote Latest Developments
- 13.15 Princeton BioMeditech Corporation



- 13.15.1 Princeton BioMeditech Corporation Company Information
- 13.15.2 Princeton BioMeditech Corporation FMDV Antibody Test Kit Product Portfolios and Specifications
- 13.15.3 Princeton BioMeditech Corporation FMDV Antibody Test Kit Sales, Revenue, Price and Gross Margin (2018-2023)
  - 13.15.4 Princeton BioMeditech Corporation Main Business Overview
  - 13.15.5 Princeton BioMeditech Corporation Latest Developments
- 13.16 VMRD
  - 13.16.1 VMRD Company Information
  - 13.16.2 VMRD FMDV Antibody Test Kit Product Portfolios and Specifications
- 13.16.3 VMRD FMDV Antibody Test Kit Sales, Revenue, Price and Gross Margin (2018-2023)
  - 13.16.4 VMRD Main Business Overview
  - 13.16.5 VMRD Latest Developments
- 13.17 Quicking Biotech Co., Ltd.
  - 13.17.1 Quicking Biotech Co., Ltd. Company Information
- 13.17.2 Quicking Biotech Co., Ltd. FMDV Antibody Test Kit Product Portfolios and Specifications
- 13.17.3 Quicking Biotech Co., Ltd. FMDV Antibody Test Kit Sales, Revenue, Price and Gross Margin (2018-2023)
  - 13.17.4 Quicking Biotech Co., Ltd. Main Business Overview
  - 13.17.5 Quicking Biotech Co., Ltd. Latest Developments

#### 14 RESEARCH FINDINGS AND CONCLUSION



#### **List Of Tables**

#### LIST OF TABLES

- Table 1. FMDV Antibody Test Kit Annual Sales CAGR by Geographic Region (2018,
- 2022 & 2029) & (\$ millions)
- Table 2. FMDV Antibody Test Kit Annual Sales CAGR by Country/Region (2018, 2022
- & 2029) & (\$ millions)
- Table 3. Major Players of FMD-Asia1-Ab
- Table 4. Major Players of FMD-O-Ab
- Table 5. Major Players of FMD-A-Ab
- Table 6. Major Players of Others
- Table 7. Global FMDV Antibody Test Kit Sales by Type (2018-2023) & (K Units)
- Table 8. Global FMDV Antibody Test Kit Sales Market Share by Type (2018-2023)
- Table 9. Global FMDV Antibody Test Kit Revenue by Type (2018-2023) & (\$ million)
- Table 10. Global FMDV Antibody Test Kit Revenue Market Share by Type (2018-2023)
- Table 11. Global FMDV Antibody Test Kit Sale Price by Type (2018-2023) & (US\$/Unit)
- Table 12. Global FMDV Antibody Test Kit Sales by Application (2018-2023) & (K Units)
- Table 13. Global FMDV Antibody Test Kit Sales Market Share by Application (2018-2023)
- Table 14. Global FMDV Antibody Test Kit Revenue by Application (2018-2023)
- Table 15. Global FMDV Antibody Test Kit Revenue Market Share by Application (2018-2023)
- Table 16. Global FMDV Antibody Test Kit Sale Price by Application (2018-2023) & (US\$/Unit)
- Table 17. Global FMDV Antibody Test Kit Sales by Company (2018-2023) & (K Units)
- Table 18. Global FMDV Antibody Test Kit Sales Market Share by Company (2018-2023)
- Table 19. Global FMDV Antibody Test Kit Revenue by Company (2018-2023) (\$ Millions)
- Table 20. Global FMDV Antibody Test Kit Revenue Market Share by Company (2018-2023)
- Table 21. Global FMDV Antibody Test Kit Sale Price by Company (2018-2023) & (US\$/Unit)
- Table 22. Key Manufacturers FMDV Antibody Test Kit Producing Area Distribution and Sales Area
- Table 23. Players FMDV Antibody Test Kit Products Offered
- Table 24. FMDV Antibody Test Kit Concentration Ratio (CR3, CR5 and CR10) & (2018-2023)
- Table 25. New Products and Potential Entrants



- Table 26. Mergers & Acquisitions, Expansion
- Table 27. Global FMDV Antibody Test Kit Sales by Geographic Region (2018-2023) & (K Units)
- Table 28. Global FMDV Antibody Test Kit Sales Market Share Geographic Region (2018-2023)
- Table 29. Global FMDV Antibody Test Kit Revenue by Geographic Region (2018-2023) & (\$ millions)
- Table 30. Global FMDV Antibody Test Kit Revenue Market Share by Geographic Region (2018-2023)
- Table 31. Global FMDV Antibody Test Kit Sales by Country/Region (2018-2023) & (K Units)
- Table 32. Global FMDV Antibody Test Kit Sales Market Share by Country/Region (2018-2023)
- Table 33. Global FMDV Antibody Test Kit Revenue by Country/Region (2018-2023) & (\$ millions)
- Table 34. Global FMDV Antibody Test Kit Revenue Market Share by Country/Region (2018-2023)
- Table 35. Americas FMDV Antibody Test Kit Sales by Country (2018-2023) & (K Units)
- Table 36. Americas FMDV Antibody Test Kit Sales Market Share by Country (2018-2023)
- Table 37. Americas FMDV Antibody Test Kit Revenue by Country (2018-2023) & (\$ Millions)
- Table 38. Americas FMDV Antibody Test Kit Revenue Market Share by Country (2018-2023)
- Table 39. Americas FMDV Antibody Test Kit Sales by Type (2018-2023) & (K Units)
- Table 40. Americas FMDV Antibody Test Kit Sales by Application (2018-2023) & (K Units)
- Table 41. APAC FMDV Antibody Test Kit Sales by Region (2018-2023) & (K Units)
- Table 42. APAC FMDV Antibody Test Kit Sales Market Share by Region (2018-2023)
- Table 43. APAC FMDV Antibody Test Kit Revenue by Region (2018-2023) & (\$ Millions)
- Table 44. APAC FMDV Antibody Test Kit Revenue Market Share by Region (2018-2023)
- Table 45. APAC FMDV Antibody Test Kit Sales by Type (2018-2023) & (K Units)
- Table 46. APAC FMDV Antibody Test Kit Sales by Application (2018-2023) & (K Units)
- Table 47. Europe FMDV Antibody Test Kit Sales by Country (2018-2023) & (K Units)
- Table 48. Europe FMDV Antibody Test Kit Sales Market Share by Country (2018-2023)
- Table 49. Europe FMDV Antibody Test Kit Revenue by Country (2018-2023) & (\$ Millions)
- Table 50. Europe FMDV Antibody Test Kit Revenue Market Share by Country



(2018-2023)

Table 51. Europe FMDV Antibody Test Kit Sales by Type (2018-2023) & (K Units)

Table 52. Europe FMDV Antibody Test Kit Sales by Application (2018-2023) & (K Units)

Table 53. Middle East & Africa FMDV Antibody Test Kit Sales by Country (2018-2023) & (K Units)

Table 54. Middle East & Africa FMDV Antibody Test Kit Sales Market Share by Country (2018-2023)

Table 55. Middle East & Africa FMDV Antibody Test Kit Revenue by Country (2018-2023) & (\$ Millions)

Table 56. Middle East & Africa FMDV Antibody Test Kit Revenue Market Share by Country (2018-2023)

Table 57. Middle East & Africa FMDV Antibody Test Kit Sales by Type (2018-2023) & (K Units)

Table 58. Middle East & Africa FMDV Antibody Test Kit Sales by Application (2018-2023) & (K Units)

Table 59. Key Market Drivers & Growth Opportunities of FMDV Antibody Test Kit

Table 60. Key Market Challenges & Risks of FMDV Antibody Test Kit

Table 61. Key Industry Trends of FMDV Antibody Test Kit

Table 62. FMDV Antibody Test Kit Raw Material

Table 63. Key Suppliers of Raw Materials

Table 64. FMDV Antibody Test Kit Distributors List

Table 65. FMDV Antibody Test Kit Customer List

Table 66. Global FMDV Antibody Test Kit Sales Forecast by Region (2024-2029) & (K Units)

Table 67. Global FMDV Antibody Test Kit Revenue Forecast by Region (2024-2029) & (\$ millions)

Table 68. Americas FMDV Antibody Test Kit Sales Forecast by Country (2024-2029) & (K Units)

Table 69. Americas FMDV Antibody Test Kit Revenue Forecast by Country (2024-2029) & (\$ millions)

Table 70. APAC FMDV Antibody Test Kit Sales Forecast by Region (2024-2029) & (K Units)

Table 71. APAC FMDV Antibody Test Kit Revenue Forecast by Region (2024-2029) & (\$ millions)

Table 72. Europe FMDV Antibody Test Kit Sales Forecast by Country (2024-2029) & (K Units)

Table 73. Europe FMDV Antibody Test Kit Revenue Forecast by Country (2024-2029) & (\$ millions)

Table 74. Middle East & Africa FMDV Antibody Test Kit Sales Forecast by Country



(2024-2029) & (K Units)

Table 75. Middle East & Africa FMDV Antibody Test Kit Revenue Forecast by Country (2024-2029) & (\$ millions)

Table 76. Global FMDV Antibody Test Kit Sales Forecast by Type (2024-2029) & (K Units)

Table 77. Global FMDV Antibody Test Kit Revenue Forecast by Type (2024-2029) & (\$ Millions)

Table 78. Global FMDV Antibody Test Kit Sales Forecast by Application (2024-2029) & (K Units)

Table 79. Global FMDV Antibody Test Kit Revenue Forecast by Application (2024-2029) & (\$ Millions)

Table 80. Tianjin Ringpu Bio-technology Co., Ltd. Basic Information, FMDV Antibody Test Kit Manufacturing Base, Sales Area and Its Competitors

Table 81. Tianjin Ringpu Bio-technology Co., Ltd. FMDV Antibody Test Kit Product Portfolios and Specifications

Table 82. Tianjin Ringpu Bio-technology Co., Ltd. FMDV Antibody Test Kit Sales (K Units), Revenue (\$ Million), Price (US\$/Unit) and Gross Margin (2018-2023)

Table 83. Tianjin Ringpu Bio-technology Co., Ltd. Main Business

Table 84. Tianjin Ringpu Bio-technology Co., Ltd. Latest Developments

Table 85. China Animal Husbandry Industry Co., Ltd. Basic Information, FMDV Antibody Test Kit Manufacturing Base, Sales Area and Its Competitors

Table 86. China Animal Husbandry Industry Co., Ltd. FMDV Antibody Test Kit Product Portfolios and Specifications

Table 87. China Animal Husbandry Industry Co., Ltd. FMDV Antibody Test Kit Sales (K Units), Revenue (\$ Million), Price (US\$/Unit) and Gross Margin (2018-2023)

Table 88. China Animal Husbandry Industry Co., Ltd. Main Business

Table 89. China Animal Husbandry Industry Co., Ltd. Latest Developments

Table 90. Jinyu Bio-technology Co.,ltd. Basic Information, FMDV Antibody Test Kit Manufacturing Base, Sales Area and Its Competitors

Table 91. Jinyu Bio-technology Co.,ltd. FMDV Antibody Test Kit Product Portfolios and Specifications

Table 92. Jinyu Bio-technology Co.,ltd. FMDV Antibody Test Kit Sales (K Units),

Revenue (\$ Million), Price (US\$/Unit) and Gross Margin (2018-2023)

Table 93. Jinyu Bio-technology Co., Itd. Main Business

Table 94. Jinyu Bio-technology Co., ltd. Latest Developments

Table 95. Pulike Biological Engineering, Inc. Basic Information, FMDV Antibody Test Kit Manufacturing Base, Sales Area and Its Competitors

Table 96. Pulike Biological Engineering, Inc. FMDV Antibody Test Kit Product Portfolios and Specifications



Table 97. Pulike Biological Engineering, Inc. FMDV Antibody Test Kit Sales (K Units),

Revenue (\$ Million), Price (US\$/Unit) and Gross Margin (2018-2023)

Table 98. Pulike Biological Engineering, Inc. Main Business

Table 99. Pulike Biological Engineering, Inc. Latest Developments

Table 100. Elabscience Basic Information, FMDV Antibody Test Kit Manufacturing

Base, Sales Area and Its Competitors

Table 101. Elabscience FMDV Antibody Test Kit Product Portfolios and Specifications

Table 102. Elabscience FMDV Antibody Test Kit Sales (K Units), Revenue (\$ Million),

Price (US\$/Unit) and Gross Margin (2018-2023)

Table 103. Elabscience Main Business

Table 104. Elabscience Latest Developments

Table 105. Biovet Inc. Basic Information, FMDV Antibody Test Kit Manufacturing Base,

Sales Area and Its Competitors

Table 106. Biovet Inc. FMDV Antibody Test Kit Product Portfolios and Specifications

Table 107. Biovet Inc. FMDV Antibody Test Kit Sales (K Units), Revenue (\$ Million),

Price (US\$/Unit) and Gross Margin (2018-2023)

Table 108. Biovet Inc. Main Business

Table 109. Biovet Inc. Latest Developments

Table 110. IDEXX Basic Information, FMDV Antibody Test Kit Manufacturing Base,

Sales Area and Its Competitors

Table 111. IDEXX FMDV Antibody Test Kit Product Portfolios and Specifications

Table 112. IDEXX FMDV Antibody Test Kit Sales (K Units), Revenue (\$ Million), Price

(US\$/Unit) and Gross Margin (2018-2023)

Table 113. IDEXX Main Business

Table 114. IDEXX Latest Developments

Table 115. CUSABIO Basic Information, FMDV Antibody Test Kit Manufacturing Base,

Sales Area and Its Competitors

Table 116. CUSABIO FMDV Antibody Test Kit Product Portfolios and Specifications

Table 117. CUSABIO FMDV Antibody Test Kit Sales (K Units), Revenue (\$ Million),

Price (US\$/Unit) and Gross Margin (2018-2023)

Table 118. CUSABIO Main Business

Table 119. CUSABIO Latest Developments

Table 120. Thermo Fisher Scientific Basic Information, FMDV Antibody Test Kit

Manufacturing Base, Sales Area and Its Competitors

Table 121. Thermo Fisher Scientific FMDV Antibody Test Kit Product Portfolios and

Specifications

Table 122. Thermo Fisher Scientific FMDV Antibody Test Kit Sales (K Units), Revenue

(\$ Million), Price (US\$/Unit) and Gross Margin (2018-2023)

Table 123. Thermo Fisher Scientific Main Business



Table 124. Thermo Fisher Scientific Latest Developments

Table 125. Abbexa Basic Information, FMDV Antibody Test Kit Manufacturing Base, Sales Area and Its Competitors

Table 126. Abbexa FMDV Antibody Test Kit Product Portfolios and Specifications

Table 127. Abbexa FMDV Antibody Test Kit Sales (K Units), Revenue (\$ Million), Price (US\$/Unit) and Gross Margin (2018-2023)

Table 128. Abbexa Main Business

Table 129. Abbexa Latest Developments

Table 130. LifeSpan BioSciences, Inc. Basic Information, FMDV Antibody Test Kit Manufacturing Base, Sales Area and Its Competitors

Table 131. LifeSpan BioSciences, Inc. FMDV Antibody Test Kit Product Portfolios and Specifications

Table 132. LifeSpan BioSciences, Inc. FMDV Antibody Test Kit Sales (K Units),

Revenue (\$ Million), Price (US\$/Unit) and Gross Margin (2018-2023)

Table 133. LifeSpan BioSciences, Inc. Main Business

Table 134. LifeSpan BioSciences, Inc. Latest Developments

Table 135. Shandong Lvdu Bio-Sciences & Technology Co., Ltd Basic Information,

FMDV Antibody Test Kit Manufacturing Base, Sales Area and Its Competitors

Table 136. Shandong Lvdu Bio-Sciences & Technology Co., Ltd FMDV Antibody Test Kit Product Portfolios and Specifications

Table 137. Shandong Lvdu Bio-Sciences & Technology Co., Ltd FMDV Antibody Test Kit Sales (K Units), Revenue (\$ Million), Price (US\$/Unit) and Gross Margin (2018-2023)

Table 138. Shandong Lvdu Bio-Sciences & Technology Co., Ltd Main Business

Table 139. Shandong Lvdu Bio-Sciences & Technology Co., Ltd Latest Developments

Table 140. Shanghai Renjie Biotechnology Co., Ltd Basic Information, FMDV Antibody Test Kit Manufacturing Base, Sales Area and Its Competitors

Table 141. Shanghai Renjie Biotechnology Co., Ltd FMDV Antibody Test Kit Product Portfolios and Specifications

Table 142. Shanghai Renjie Biotechnology Co., Ltd FMDV Antibody Test Kit Sales (K Units), Revenue (\$ Million), Price (US\$/Unit) and Gross Margin (2018-2023)

Table 143. Shanghai Renjie Biotechnology Co., Ltd Main Business

Table 144. Shanghai Renjie Biotechnology Co., Ltd Latest Developments

Table 145. Bionote Basic Information, FMDV Antibody Test Kit Manufacturing Base, Sales Area and Its Competitors

Table 146. Bionote FMDV Antibody Test Kit Product Portfolios and Specifications

Table 147. Bionote FMDV Antibody Test Kit Sales (K Units), Revenue (\$ Million), Price (US\$/Unit) and Gross Margin (2018-2023)

Table 148. Bionote Main Business



Table 149. Bionote Latest Developments

Table 150. Princeton BioMeditech Corporation Basic Information, FMDV Antibody Test Kit Manufacturing Base, Sales Area and Its Competitors

Table 151. Princeton BioMeditech Corporation FMDV Antibody Test Kit Product Portfolios and Specifications

Table 152. Princeton BioMeditech Corporation FMDV Antibody Test Kit Sales (K Units), Revenue (\$ Million), Price (US\$/Unit) and Gross Margin (2018-2023)

Table 153. Princeton BioMeditech Corporation Main Business

Table 154. Princeton BioMeditech Corporation Latest Developments

Table 155. VMRD Basic Information, FMDV Antibody Test Kit Manufacturing Base, Sales Area and Its Competitors

Table 156. VMRD FMDV Antibody Test Kit Product Portfolios and Specifications

Table 157. VMRD FMDV Antibody Test Kit Sales (K Units), Revenue (\$ Million), Price (US\$/Unit) and Gross Margin (2018-2023)

Table 158. VMRD Main Business

Table 159. VMRD Latest Developments

Table 160. Quicking Biotech Co., Ltd. Basic Information, FMDV Antibody Test Kit Manufacturing Base, Sales Area and Its Competitors

Table 161. Quicking Biotech Co., Ltd. FMDV Antibody Test Kit Product Portfolios and Specifications

Table 162. Quicking Biotech Co., Ltd. FMDV Antibody Test Kit Sales (K Units),

Revenue (\$ Million), Price (US\$/Unit) and Gross Margin (2018-2023)

Table 163. Quicking Biotech Co., Ltd. Main Business

Table 164. Quicking Biotech Co., Ltd. Latest Developments



### **List Of Figures**

#### LIST OF FIGURES

- Figure 1. Picture of FMDV Antibody Test Kit
- Figure 2. FMDV Antibody Test Kit Report Years Considered
- Figure 3. Research Objectives
- Figure 4. Research Methodology
- Figure 5. Research Process and Data Source
- Figure 6. Global FMDV Antibody Test Kit Sales Growth Rate 2018-2029 (K Units)
- Figure 7. Global FMDV Antibody Test Kit Revenue Growth Rate 2018-2029 (\$ Millions)
- Figure 8. FMDV Antibody Test Kit Sales by Region (2018, 2022 & 2029) & (\$ Millions)
- Figure 9. Product Picture of FMD-Asia1-Ab
- Figure 10. Product Picture of FMD-O-Ab
- Figure 11. Product Picture of FMD-A-Ab
- Figure 12. Product Picture of Others
- Figure 13. Global FMDV Antibody Test Kit Sales Market Share by Type in 2022
- Figure 14. Global FMDV Antibody Test Kit Revenue Market Share by Type (2018-2023)
- Figure 15. FMDV Antibody Test Kit Consumed in Animal Husbandry
- Figure 16. Global FMDV Antibody Test Kit Market: Animal Husbandry (2018-2023) & (K Units)
- Figure 17. FMDV Antibody Test Kit Consumed in Others
- Figure 18. Global FMDV Antibody Test Kit Market: Others (2018-2023) & (K Units)
- Figure 19. Global FMDV Antibody Test Kit Sales Market Share by Application (2022)
- Figure 20. Global FMDV Antibody Test Kit Revenue Market Share by Application in 2022
- Figure 21. FMDV Antibody Test Kit Sales Market by Company in 2022 (K Units)
- Figure 22. Global FMDV Antibody Test Kit Sales Market Share by Company in 2022
- Figure 23. FMDV Antibody Test Kit Revenue Market by Company in 2022 (\$ Million)
- Figure 24. Global FMDV Antibody Test Kit Revenue Market Share by Company in 2022
- Figure 25. Global FMDV Antibody Test Kit Sales Market Share by Geographic Region (2018-2023)
- Figure 26. Global FMDV Antibody Test Kit Revenue Market Share by Geographic Region in 2022
- Figure 27. Americas FMDV Antibody Test Kit Sales 2018-2023 (K Units)
- Figure 28. Americas FMDV Antibody Test Kit Revenue 2018-2023 (\$ Millions)
- Figure 29. APAC FMDV Antibody Test Kit Sales 2018-2023 (K Units)
- Figure 30. APAC FMDV Antibody Test Kit Revenue 2018-2023 (\$ Millions)
- Figure 31. Europe FMDV Antibody Test Kit Sales 2018-2023 (K Units)



- Figure 32. Europe FMDV Antibody Test Kit Revenue 2018-2023 (\$ Millions)
- Figure 33. Middle East & Africa FMDV Antibody Test Kit Sales 2018-2023 (K Units)
- Figure 34. Middle East & Africa FMDV Antibody Test Kit Revenue 2018-2023 (\$ Millions)
- Figure 35. Americas FMDV Antibody Test Kit Sales Market Share by Country in 2022
- Figure 36. Americas FMDV Antibody Test Kit Revenue Market Share by Country in 2022
- Figure 37. Americas FMDV Antibody Test Kit Sales Market Share by Type (2018-2023)
- Figure 38. Americas FMDV Antibody Test Kit Sales Market Share by Application (2018-2023)
- Figure 39. United States FMDV Antibody Test Kit Revenue Growth 2018-2023 (\$ Millions)
- Figure 40. Canada FMDV Antibody Test Kit Revenue Growth 2018-2023 (\$ Millions)
- Figure 41. Mexico FMDV Antibody Test Kit Revenue Growth 2018-2023 (\$ Millions)
- Figure 42. Brazil FMDV Antibody Test Kit Revenue Growth 2018-2023 (\$ Millions)
- Figure 43. APAC FMDV Antibody Test Kit Sales Market Share by Region in 2022
- Figure 44. APAC FMDV Antibody Test Kit Revenue Market Share by Regions in 2022
- Figure 45. APAC FMDV Antibody Test Kit Sales Market Share by Type (2018-2023)
- Figure 46. APAC FMDV Antibody Test Kit Sales Market Share by Application (2018-2023)
- Figure 47. China FMDV Antibody Test Kit Revenue Growth 2018-2023 (\$ Millions)
- Figure 48. Japan FMDV Antibody Test Kit Revenue Growth 2018-2023 (\$ Millions)
- Figure 49. South Korea FMDV Antibody Test Kit Revenue Growth 2018-2023 (\$ Millions)
- Figure 50. Southeast Asia FMDV Antibody Test Kit Revenue Growth 2018-2023 (\$ Millions)
- Figure 51. India FMDV Antibody Test Kit Revenue Growth 2018-2023 (\$ Millions)
- Figure 52. Australia FMDV Antibody Test Kit Revenue Growth 2018-2023 (\$ Millions)
- Figure 53. China Taiwan FMDV Antibody Test Kit Revenue Growth 2018-2023 (\$ Millions)
- Figure 54. Europe FMDV Antibody Test Kit Sales Market Share by Country in 2022
- Figure 55. Europe FMDV Antibody Test Kit Revenue Market Share by Country in 2022
- Figure 56. Europe FMDV Antibody Test Kit Sales Market Share by Type (2018-2023)
- Figure 57. Europe FMDV Antibody Test Kit Sales Market Share by Application (2018-2023)
- Figure 58. Germany FMDV Antibody Test Kit Revenue Growth 2018-2023 (\$ Millions)
- Figure 59. France FMDV Antibody Test Kit Revenue Growth 2018-2023 (\$ Millions)
- Figure 60. UK FMDV Antibody Test Kit Revenue Growth 2018-2023 (\$ Millions)
- Figure 61. Italy FMDV Antibody Test Kit Revenue Growth 2018-2023 (\$ Millions)



- Figure 62. Russia FMDV Antibody Test Kit Revenue Growth 2018-2023 (\$ Millions)
- Figure 63. Middle East & Africa FMDV Antibody Test Kit Sales Market Share by Country in 2022
- Figure 64. Middle East & Africa FMDV Antibody Test Kit Revenue Market Share by Country in 2022
- Figure 65. Middle East & Africa FMDV Antibody Test Kit Sales Market Share by Type (2018-2023)
- Figure 66. Middle East & Africa FMDV Antibody Test Kit Sales Market Share by Application (2018-2023)
- Figure 67. Egypt FMDV Antibody Test Kit Revenue Growth 2018-2023 (\$ Millions)
- Figure 68. South Africa FMDV Antibody Test Kit Revenue Growth 2018-2023 (\$ Millions)
- Figure 69. Israel FMDV Antibody Test Kit Revenue Growth 2018-2023 (\$ Millions)
- Figure 70. Turkey FMDV Antibody Test Kit Revenue Growth 2018-2023 (\$ Millions)
- Figure 71. GCC Country FMDV Antibody Test Kit Revenue Growth 2018-2023 (\$ Millions)
- Figure 72. Manufacturing Cost Structure Analysis of FMDV Antibody Test Kit in 2022
- Figure 73. Manufacturing Process Analysis of FMDV Antibody Test Kit
- Figure 74. Industry Chain Structure of FMDV Antibody Test Kit
- Figure 75. Channels of Distribution
- Figure 76. Global FMDV Antibody Test Kit Sales Market Forecast by Region (2024-2029)
- Figure 77. Global FMDV Antibody Test Kit Revenue Market Share Forecast by Region (2024-2029)
- Figure 78. Global FMDV Antibody Test Kit Sales Market Share Forecast by Type (2024-2029)
- Figure 79. Global FMDV Antibody Test Kit Revenue Market Share Forecast by Type (2024-2029)
- Figure 80. Global FMDV Antibody Test Kit Sales Market Share Forecast by Application (2024-2029)
- Figure 81. Global FMDV Antibody Test Kit Revenue Market Share Forecast by Application (2024-2029)



#### I would like to order

Product name: Global FMDV Antibody Test Kit Market Growth 2023-2029

Product link: <a href="https://marketpublishers.com/r/GA4282EEF6B1EN.html">https://marketpublishers.com/r/GA4282EEF6B1EN.html</a>

Price: US\$ 3,660.00 (Single User License / Electronic Delivery)

If you want to order Corporate License or Hard Copy, please, contact our Customer

Service:

info@marketpublishers.com

### **Payment**

To pay by Credit Card (Visa, MasterCard, American Express, PayPal), please, click button on product page <a href="https://marketpublishers.com/r/GA4282EEF6B1EN.html">https://marketpublishers.com/r/GA4282EEF6B1EN.html</a>

To pay by Wire Transfer, please, fill in your contact details in the form below:

First name:	
Last name:	
Email:	
Company:	
Address:	
City:	
Zip code:	
Country:	
Tel:	
Fax:	
Your message:	
	**All fields are required
	Custumer signature

Please, note that by ordering from marketpublishers.com you are agreeing to our Terms & Conditions at <a href="https://marketpublishers.com/docs/terms.html">https://marketpublishers.com/docs/terms.html</a>

To place an order via fax simply print this form, fill in the information below and fax the completed form to +44 20 7900 3970