

# Global Fluoropolymer Membranes Market Growth 2023-2029

https://marketpublishers.com/r/G457B4BEACF5EN.html

Date: November 2023

Pages: 122

Price: US\$ 3,660.00 (Single User License)

ID: G457B4BEACF5EN

# **Abstracts**

The report requires updating with new data and is sent in 48 hours after order is placed.

According to our LPI (LP Information) latest study, the global Fluoropolymer Membranes market size was valued at US\$ 1592.6 million in 2022. With growing demand in downstream market, the Fluoropolymer Membranes is forecast to a readjusted size of US\$ 2191.8 million by 2029 with a CAGR of 4.7% during review period.

The research report highlights the growth potential of the global Fluoropolymer Membranes market. Fluoropolymer Membranes are expected to show stable growth in the future market. However, product differentiation, reducing costs, and supply chain optimization remain crucial for the widespread adoption of Fluoropolymer Membranes. Market players need to invest in research and development, forge strategic partnerships, and align their offerings with evolving consumer preferences to capitalize on the immense opportunities presented by the Fluoropolymer Membranes market.

Fluoropolymer membranes are high-performance porous materials made from fluoropolymers like PTFE. They are known for their exceptional chemical resistance, making them suitable for applications such as filtration, gas separation, and fluid handling.

The market trend for fluoropolymer membranes is on the rise, primarily driven by the demand for advanced filtration and separation technologies in industries such as pharmaceuticals, water treatment, and electronics.

**Key Features:** 



The report on Fluoropolymer Membranes market reflects various aspects and provide valuable insights into the industry.

Market Size and Growth: The research report provide an overview of the current size and growth of the Fluoropolymer Membranes market. It may include historical data, market segmentation by Type (e.g., PVDF Film, ETFE Film), and regional breakdowns.

Market Drivers and Challenges: The report can identify and analyse the factors driving the growth of the Fluoropolymer Membranes market, such as government regulations, environmental concerns, technological advancements, and changing consumer preferences. It can also highlight the challenges faced by the industry, including infrastructure limitations, range anxiety, and high upfront costs.

Competitive Landscape: The research report provides analysis of the competitive landscape within the Fluoropolymer Membranes market. It includes profiles of key players, their market share, strategies, and product offerings. The report can also highlight emerging players and their potential impact on the market.

Technological Developments: The research report can delve into the latest technological developments in the Fluoropolymer Membranes industry. This include advancements in Fluoropolymer Membranes technology, Fluoropolymer Membranes new entrants, Fluoropolymer Membranes new investment, and other innovations that are shaping the future of Fluoropolymer Membranes.

Downstream Procumbent Preference: The report can shed light on customer procumbent behaviour and adoption trends in the Fluoropolymer Membranes market. It includes factors influencing customer 'purchasing decisions, preferences for Fluoropolymer Membranes product.

Government Policies and Incentives: The research report analyse the impact of government policies and incentives on the Fluoropolymer Membranes market. This may include an assessment of regulatory frameworks, subsidies, tax incentives, and other measures aimed at promoting Fluoropolymer Membranes market. The report also evaluates the effectiveness of these policies in driving market growth.

Environmental Impact and Sustainability: The research report assess the environmental impact and sustainability aspects of the Fluoropolymer Membranes market.

Market Forecasts and Future Outlook: Based on the analysis conducted, the research




report provide market forecasts and outlook for the Fluoropolymer Membranes industry. This includes projections of market size, growth rates, regional trends, and predictions on technological advancements and policy developments.

Recommendations and Opportunities: The report conclude with recommendations for industry stakeholders, policymakers, and investors. It highlights potential opportunities for market players to capitalize on emerging trends, overcome challenges, and contribute to the growth and development of the Fluoropolymer Membranes market.

## Market Segmentation:

Fluoropolymer Membranes market is split by Type and by Application. For the period 2018-2029, the growth among segments provides accurate calculations and forecasts for consumption value by Type, and by Application in terms of volume and value.



Automotive



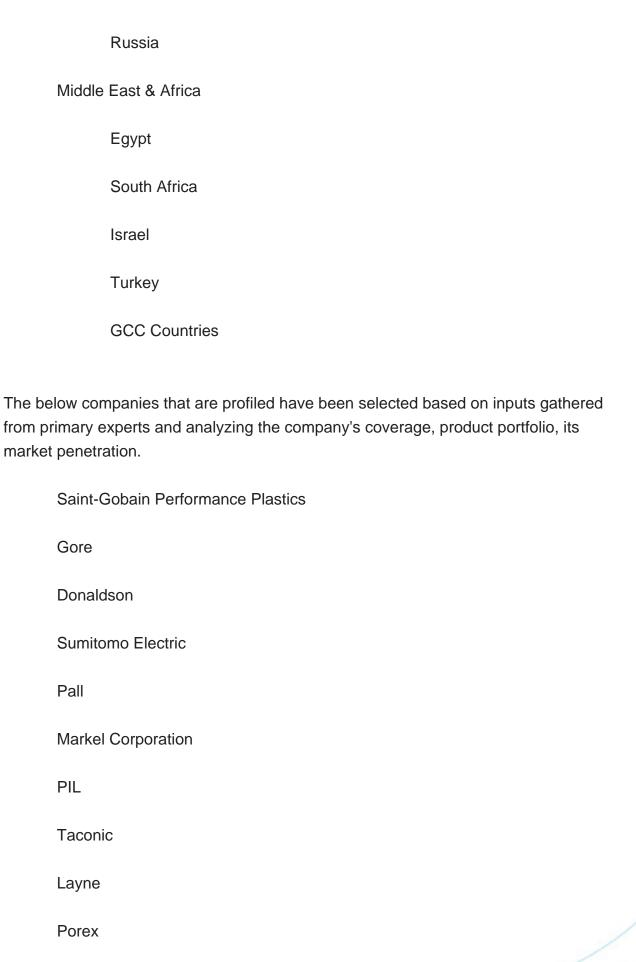
# Others

This	report	also	splits	the	market by	region:
11113	ICHOIL	aisu	Spills	เมเซ	IIIainet Di	/ IEUIUII.

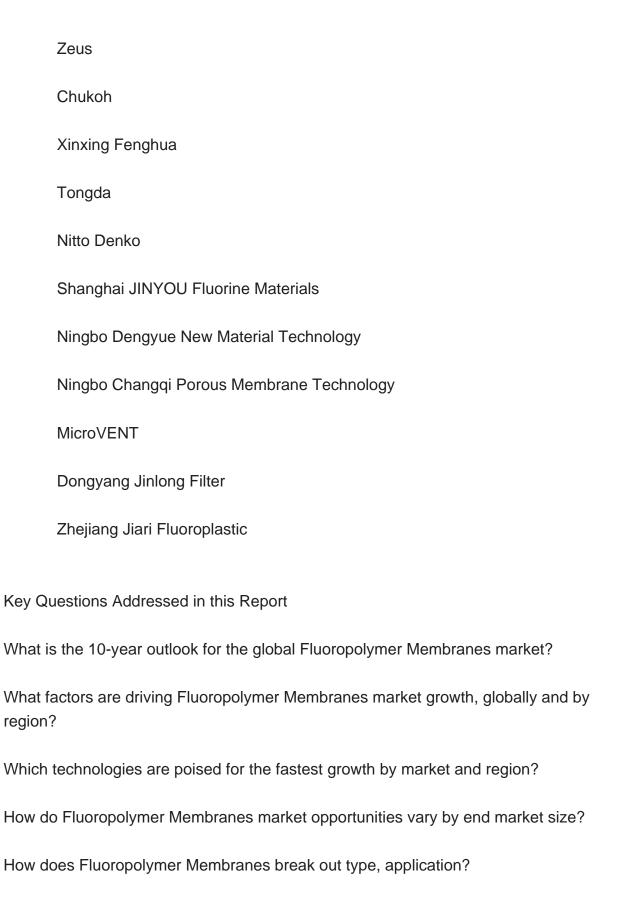
nis report als	o splits the market by region:				
Americas					
	United States				
	Canada				
	Mexico				
	Brazil				
APAC					
	China				
	Japan				
	Korea				
	Southeast Asia				
	India				
	Australia				
Europe	)				
	Germany				
	France				
	UK				

Italy











# **Contents**

#### 1 SCOPE OF THE REPORT

- 1.1 Market Introduction
- 1.2 Years Considered
- 1.3 Research Objectives
- 1.4 Market Research Methodology
- 1.5 Research Process and Data Source
- 1.6 Economic Indicators
- 1.7 Currency Considered
- 1.8 Market Estimation Caveats

#### **2 EXECUTIVE SUMMARY**

- 2.1 World Market Overview
  - 2.1.1 Global Fluoropolymer Membranes Annual Sales 2018-2029
- 2.1.2 World Current & Future Analysis for Fluoropolymer Membranes by Geographic Region, 2018, 2022 & 2029
- 2.1.3 World Current & Future Analysis for Fluoropolymer Membranes by Country/Region, 2018, 2022 & 2029
- 2.2 Fluoropolymer Membranes Segment by Type
  - 2.2.1 PVDF Film
  - 2.2.2 ETFE Film
  - 2.2.3 PFA Film
  - 2.2.4 FEP Film
  - 2.2.5 PTFE Film
- 2.3 Fluoropolymer Membranes Sales by Type
  - 2.3.1 Global Fluoropolymer Membranes Sales Market Share by Type (2018-2023)
- 2.3.2 Global Fluoropolymer Membranes Revenue and Market Share by Type (2018-2023)
- 2.3.3 Global Fluoropolymer Membranes Sale Price by Type (2018-2023)
- 2.4 Fluoropolymer Membranes Segment by Application
  - 2.4.1 Industrial Filtration
  - 2.4.2 Electric & Electronics
  - 2.4.3 Medical
  - 2.4.4 Textile
  - 2.4.5 Automotive
  - 2.4.6 Others



- 2.5 Fluoropolymer Membranes Sales by Application
  - 2.5.1 Global Fluoropolymer Membranes Sale Market Share by Application (2018-2023)
- 2.5.2 Global Fluoropolymer Membranes Revenue and Market Share by Application (2018-2023)
- 2.5.3 Global Fluoropolymer Membranes Sale Price by Application (2018-2023)

#### 3 GLOBAL FLUOROPOLYMER MEMBRANES BY COMPANY

- 3.1 Global Fluoropolymer Membranes Breakdown Data by Company
  - 3.1.1 Global Fluoropolymer Membranes Annual Sales by Company (2018-2023)
  - 3.1.2 Global Fluoropolymer Membranes Sales Market Share by Company (2018-2023)
- 3.2 Global Fluoropolymer Membranes Annual Revenue by Company (2018-2023)
  - 3.2.1 Global Fluoropolymer Membranes Revenue by Company (2018-2023)
- 3.2.2 Global Fluoropolymer Membranes Revenue Market Share by Company (2018-2023)
- 3.3 Global Fluoropolymer Membranes Sale Price by Company
- 3.4 Key Manufacturers Fluoropolymer Membranes Producing Area Distribution, Sales Area, Product Type
  - 3.4.1 Key Manufacturers Fluoropolymer Membranes Product Location Distribution
  - 3.4.2 Players Fluoropolymer Membranes Products Offered
- 3.5 Market Concentration Rate Analysis
  - 3.5.1 Competition Landscape Analysis
  - 3.5.2 Concentration Ratio (CR3, CR5 and CR10) & (2018-2023)
- 3.6 New Products and Potential Entrants
- 3.7 Mergers & Acquisitions, Expansion

# 4 WORLD HISTORIC REVIEW FOR FLUOROPOLYMER MEMBRANES BY GEOGRAPHIC REGION

- 4.1 World Historic Fluoropolymer Membranes Market Size by Geographic Region (2018-2023)
- 4.1.1 Global Fluoropolymer Membranes Annual Sales by Geographic Region (2018-2023)
- 4.1.2 Global Fluoropolymer Membranes Annual Revenue by Geographic Region (2018-2023)
- 4.2 World Historic Fluoropolymer Membranes Market Size by Country/Region (2018-2023)
  - 4.2.1 Global Fluoropolymer Membranes Annual Sales by Country/Region (2018-2023)
  - 4.2.2 Global Fluoropolymer Membranes Annual Revenue by Country/Region



#### (2018-2023)

- 4.3 Americas Fluoropolymer Membranes Sales Growth
- 4.4 APAC Fluoropolymer Membranes Sales Growth
- 4.5 Europe Fluoropolymer Membranes Sales Growth
- 4.6 Middle East & Africa Fluoropolymer Membranes Sales Growth

#### **5 AMERICAS**

- 5.1 Americas Fluoropolymer Membranes Sales by Country
  - 5.1.1 Americas Fluoropolymer Membranes Sales by Country (2018-2023)
  - 5.1.2 Americas Fluoropolymer Membranes Revenue by Country (2018-2023)
- 5.2 Americas Fluoropolymer Membranes Sales by Type
- 5.3 Americas Fluoropolymer Membranes Sales by Application
- 5.4 United States
- 5.5 Canada
- 5.6 Mexico
- 5.7 Brazil

#### 6 APAC

- 6.1 APAC Fluoropolymer Membranes Sales by Region
  - 6.1.1 APAC Fluoropolymer Membranes Sales by Region (2018-2023)
  - 6.1.2 APAC Fluoropolymer Membranes Revenue by Region (2018-2023)
- 6.2 APAC Fluoropolymer Membranes Sales by Type
- 6.3 APAC Fluoropolymer Membranes Sales by Application
- 6.4 China
- 6.5 Japan
- 6.6 South Korea
- 6.7 Southeast Asia
- 6.8 India
- 6.9 Australia
- 6.10 China Taiwan

#### **7 EUROPE**

- 7.1 Europe Fluoropolymer Membranes by Country
  - 7.1.1 Europe Fluoropolymer Membranes Sales by Country (2018-2023)
- 7.1.2 Europe Fluoropolymer Membranes Revenue by Country (2018-2023)
- 7.2 Europe Fluoropolymer Membranes Sales by Type



- 7.3 Europe Fluoropolymer Membranes Sales by Application
- 7.4 Germany
- 7.5 France
- 7.6 UK
- 7.7 Italy
- 7.8 Russia

#### **8 MIDDLE EAST & AFRICA**

- 8.1 Middle East & Africa Fluoropolymer Membranes by Country
- 8.1.1 Middle East & Africa Fluoropolymer Membranes Sales by Country (2018-2023)
- 8.1.2 Middle East & Africa Fluoropolymer Membranes Revenue by Country (2018-2023)
- 8.2 Middle East & Africa Fluoropolymer Membranes Sales by Type
- 8.3 Middle East & Africa Fluoropolymer Membranes Sales by Application
- 8.4 Egypt
- 8.5 South Africa
- 8.6 Israel
- 8.7 Turkey
- 8.8 GCC Countries

# 9 MARKET DRIVERS, CHALLENGES AND TRENDS

- 9.1 Market Drivers & Growth Opportunities
- 9.2 Market Challenges & Risks
- 9.3 Industry Trends

#### 10 MANUFACTURING COST STRUCTURE ANALYSIS

- 10.1 Raw Material and Suppliers
- 10.2 Manufacturing Cost Structure Analysis of Fluoropolymer Membranes
- 10.3 Manufacturing Process Analysis of Fluoropolymer Membranes
- 10.4 Industry Chain Structure of Fluoropolymer Membranes

#### 11 MARKETING, DISTRIBUTORS AND CUSTOMER

- 11.1 Sales Channel
  - 11.1.1 Direct Channels
  - 11.1.2 Indirect Channels



- 11.2 Fluoropolymer Membranes Distributors
- 11.3 Fluoropolymer Membranes Customer

# 12 WORLD FORECAST REVIEW FOR FLUOROPOLYMER MEMBRANES BY GEOGRAPHIC REGION

- 12.1 Global Fluoropolymer Membranes Market Size Forecast by Region
- 12.1.1 Global Fluoropolymer Membranes Forecast by Region (2024-2029)
- 12.1.2 Global Fluoropolymer Membranes Annual Revenue Forecast by Region (2024-2029)
- 12.2 Americas Forecast by Country
- 12.3 APAC Forecast by Region
- 12.4 Europe Forecast by Country
- 12.5 Middle East & Africa Forecast by Country
- 12.6 Global Fluoropolymer Membranes Forecast by Type
- 12.7 Global Fluoropolymer Membranes Forecast by Application

#### 13 KEY PLAYERS ANALYSIS

- 13.1 Saint-Gobain Performance Plastics
  - 13.1.1 Saint-Gobain Performance Plastics Company Information
- 13.1.2 Saint-Gobain Performance Plastics Fluoropolymer Membranes Product Portfolios and Specifications
- 13.1.3 Saint-Gobain Performance Plastics Fluoropolymer Membranes Sales, Revenue, Price and Gross Margin (2018-2023)
  - 13.1.4 Saint-Gobain Performance Plastics Main Business Overview
  - 13.1.5 Saint-Gobain Performance Plastics Latest Developments
- 13.2 Gore
  - 13.2.1 Gore Company Information
  - 13.2.2 Gore Fluoropolymer Membranes Product Portfolios and Specifications
- 13.2.3 Gore Fluoropolymer Membranes Sales, Revenue, Price and Gross Margin (2018-2023)
  - 13.2.4 Gore Main Business Overview
  - 13.2.5 Gore Latest Developments
- 13.3 Donaldson
- 13.3.1 Donaldson Company Information
- 13.3.2 Donaldson Fluoropolymer Membranes Product Portfolios and Specifications
- 13.3.3 Donaldson Fluoropolymer Membranes Sales, Revenue, Price and Gross Margin (2018-2023)



- 13.3.4 Donaldson Main Business Overview
- 13.3.5 Donaldson Latest Developments
- 13.4 Sumitomo Electric
  - 13.4.1 Sumitomo Electric Company Information
- 13.4.2 Sumitomo Electric Fluoropolymer Membranes Product Portfolios and Specifications
- 13.4.3 Sumitomo Electric Fluoropolymer Membranes Sales, Revenue, Price and Gross Margin (2018-2023)
  - 13.4.4 Sumitomo Electric Main Business Overview
  - 13.4.5 Sumitomo Electric Latest Developments
- 13.5 Pall
  - 13.5.1 Pall Company Information
  - 13.5.2 Pall Fluoropolymer Membranes Product Portfolios and Specifications
- 13.5.3 Pall Fluoropolymer Membranes Sales, Revenue, Price and Gross Margin (2018-2023)
- 13.5.4 Pall Main Business Overview
- 13.5.5 Pall Latest Developments
- 13.6 Markel Corporation
  - 13.6.1 Markel Corporation Company Information
- 13.6.2 Markel Corporation Fluoropolymer Membranes Product Portfolios and Specifications
- 13.6.3 Markel Corporation Fluoropolymer Membranes Sales, Revenue, Price and Gross Margin (2018-2023)
  - 13.6.4 Markel Corporation Main Business Overview
  - 13.6.5 Markel Corporation Latest Developments
- 13.7 PIL
- 13.7.1 PIL Company Information
- 13.7.2 PIL Fluoropolymer Membranes Product Portfolios and Specifications
- 13.7.3 PIL Fluoropolymer Membranes Sales, Revenue, Price and Gross Margin (2018-2023)
  - 13.7.4 PIL Main Business Overview
  - 13.7.5 PIL Latest Developments
- 13.8 Taconic
- 13.8.1 Taconic Company Information
- 13.8.2 Taconic Fluoropolymer Membranes Product Portfolios and Specifications
- 13.8.3 Taconic Fluoropolymer Membranes Sales, Revenue, Price and Gross Margin (2018-2023)
  - 13.8.4 Taconic Main Business Overview
  - 13.8.5 Taconic Latest Developments



- 13.9 Layne
  - 13.9.1 Layne Company Information
  - 13.9.2 Layne Fluoropolymer Membranes Product Portfolios and Specifications
- 13.9.3 Layne Fluoropolymer Membranes Sales, Revenue, Price and Gross Margin (2018-2023)
  - 13.9.4 Layne Main Business Overview
  - 13.9.5 Layne Latest Developments
- 13.10 Porex
  - 13.10.1 Porex Company Information
  - 13.10.2 Porex Fluoropolymer Membranes Product Portfolios and Specifications
- 13.10.3 Porex Fluoropolymer Membranes Sales, Revenue, Price and Gross Margin (2018-2023)
  - 13.10.4 Porex Main Business Overview
  - 13.10.5 Porex Latest Developments
- 13.11 Zeus
  - 13.11.1 Zeus Company Information
  - 13.11.2 Zeus Fluoropolymer Membranes Product Portfolios and Specifications
- 13.11.3 Zeus Fluoropolymer Membranes Sales, Revenue, Price and Gross Margin (2018-2023)
  - 13.11.4 Zeus Main Business Overview
  - 13.11.5 Zeus Latest Developments
- 13.12 Chukoh
  - 13.12.1 Chukoh Company Information
  - 13.12.2 Chukoh Fluoropolymer Membranes Product Portfolios and Specifications
- 13.12.3 Chukoh Fluoropolymer Membranes Sales, Revenue, Price and Gross Margin (2018-2023)
  - 13.12.4 Chukoh Main Business Overview
  - 13.12.5 Chukoh Latest Developments
- 13.13 Xinxing Fenghua
  - 13.13.1 Xinxing Fenghua Company Information
- 13.13.2 Xinxing Fenghua Fluoropolymer Membranes Product Portfolios and Specifications
- 13.13.3 Xinxing Fenghua Fluoropolymer Membranes Sales, Revenue, Price and Gross Margin (2018-2023)
  - 13.13.4 Xinxing Fenghua Main Business Overview
  - 13.13.5 Xinxing Fenghua Latest Developments
- 13.14 Tongda
  - 13.14.1 Tongda Company Information
- 13.14.2 Tongda Fluoropolymer Membranes Product Portfolios and Specifications



- 13.14.3 Tongda Fluoropolymer Membranes Sales, Revenue, Price and Gross Margin (2018-2023)
  - 13.14.4 Tongda Main Business Overview
  - 13.14.5 Tongda Latest Developments
- 13.15 Nitto Denko
  - 13.15.1 Nitto Denko Company Information
  - 13.15.2 Nitto Denko Fluoropolymer Membranes Product Portfolios and Specifications
- 13.15.3 Nitto Denko Fluoropolymer Membranes Sales, Revenue, Price and Gross Margin (2018-2023)
  - 13.15.4 Nitto Denko Main Business Overview
  - 13.15.5 Nitto Denko Latest Developments
- 13.16 Shanghai JINYOU Fluorine Materials
- 13.16.1 Shanghai JINYOU Fluorine Materials Company Information
- 13.16.2 Shanghai JINYOU Fluorine Materials Fluoropolymer Membranes Product Portfolios and Specifications
- 13.16.3 Shanghai JINYOU Fluorine Materials Fluoropolymer Membranes Sales, Revenue, Price and Gross Margin (2018-2023)
  - 13.16.4 Shanghai JINYOU Fluorine Materials Main Business Overview
- 13.16.5 Shanghai JINYOU Fluorine Materials Latest Developments
- 13.17 Ningbo Dengyue New Material Technology
- 13.17.1 Ningbo Dengyue New Material Technology Company Information
- 13.17.2 Ningbo Dengyue New Material Technology Fluoropolymer Membranes Product Portfolios and Specifications
- 13.17.3 Ningbo Dengyue New Material Technology Fluoropolymer Membranes Sales, Revenue, Price and Gross Margin (2018-2023)
  - 13.17.4 Ningbo Dengyue New Material Technology Main Business Overview
  - 13.17.5 Ningbo Dengyue New Material Technology Latest Developments
- 13.18 Ningbo Changqi Porous Membrane Technology
  - 13.18.1 Ningbo Changqi Porous Membrane Technology Company Information
- 13.18.2 Ningbo Changqi Porous Membrane Technology Fluoropolymer Membranes Product Portfolios and Specifications
- 13.18.3 Ningbo Changqi Porous Membrane Technology Fluoropolymer Membranes Sales, Revenue, Price and Gross Margin (2018-2023)
  - 13.18.4 Ningbo Changqi Porous Membrane Technology Main Business Overview
- 13.18.5 Ningbo Changqi Porous Membrane Technology Latest Developments
- 13.19 MicroVENT
  - 13.19.1 MicroVENT Company Information
  - 13.19.2 MicroVENT Fluoropolymer Membranes Product Portfolios and Specifications
- 13.19.3 MicroVENT Fluoropolymer Membranes Sales, Revenue, Price and Gross



## Margin (2018-2023)

- 13.19.4 MicroVENT Main Business Overview
- 13.19.5 MicroVENT Latest Developments
- 13.20 Dongyang Jinlong Filter
  - 13.20.1 Dongyang Jinlong Filter Company Information
- 13.20.2 Dongyang Jinlong Filter Fluoropolymer Membranes Product Portfolios and Specifications
- 13.20.3 Dongyang Jinlong Filter Fluoropolymer Membranes Sales, Revenue, Price and Gross Margin (2018-2023)
  - 13.20.4 Dongyang Jinlong Filter Main Business Overview
  - 13.20.5 Dongyang Jinlong Filter Latest Developments
- 13.21 Zhejiang Jiari Fluoroplastic
- 13.21.1 Zhejiang Jiari Fluoroplastic Company Information
- 13.21.2 Zhejiang Jiari Fluoroplastic Fluoropolymer Membranes Product Portfolios and Specifications
- 13.21.3 Zhejiang Jiari Fluoroplastic Fluoropolymer Membranes Sales, Revenue, Price and Gross Margin (2018-2023)
  - 13.21.4 Zhejiang Jiari Fluoroplastic Main Business Overview
  - 13.21.5 Zhejiang Jiari Fluoroplastic Latest Developments

#### 14 RESEARCH FINDINGS AND CONCLUSION



# **List Of Tables**

#### LIST OF TABLES

- Table 1. Fluoropolymer Membranes Annual Sales CAGR by Geographic Region (2018, 2022 & 2029) & (\$ millions)
- Table 2. Fluoropolymer Membranes Annual Sales CAGR by Country/Region (2018, 2022 & 2029) & (\$ millions)
- Table 3. Major Players of PVDF Film
- Table 4. Major Players of ETFE Film
- Table 5. Major Players of PFA Film
- Table 6. Major Players of FEP Film
- Table 7. Major Players of PTFE Film
- Table 8. Global Fluoropolymer Membranes Sales by Type (2018-2023) & (Tons)
- Table 9. Global Fluoropolymer Membranes Sales Market Share by Type (2018-2023)
- Table 10. Global Fluoropolymer Membranes Revenue by Type (2018-2023) & (\$ million)
- Table 11. Global Fluoropolymer Membranes Revenue Market Share by Type (2018-2023)
- Table 12. Global Fluoropolymer Membranes Sale Price by Type (2018-2023) & (US\$/Ton)
- Table 13. Global Fluoropolymer Membranes Sales by Application (2018-2023) & (Tons)
- Table 14. Global Fluoropolymer Membranes Sales Market Share by Application (2018-2023)
- Table 15. Global Fluoropolymer Membranes Revenue by Application (2018-2023)
- Table 16. Global Fluoropolymer Membranes Revenue Market Share by Application (2018-2023)
- Table 17. Global Fluoropolymer Membranes Sale Price by Application (2018-2023) & (US\$/Ton)
- Table 18. Global Fluoropolymer Membranes Sales by Company (2018-2023) & (Tons)
- Table 19. Global Fluoropolymer Membranes Sales Market Share by Company (2018-2023)
- Table 20. Global Fluoropolymer Membranes Revenue by Company (2018-2023) (\$ Millions)
- Table 21. Global Fluoropolymer Membranes Revenue Market Share by Company (2018-2023)
- Table 22. Global Fluoropolymer Membranes Sale Price by Company (2018-2023) & (US\$/Ton)
- Table 23. Key Manufacturers Fluoropolymer Membranes Producing Area Distribution and Sales Area



- Table 24. Players Fluoropolymer Membranes Products Offered
- Table 25. Fluoropolymer Membranes Concentration Ratio (CR3, CR5 and CR10) & (2018-2023)
- Table 26. New Products and Potential Entrants
- Table 27. Mergers & Acquisitions, Expansion
- Table 28. Global Fluoropolymer Membranes Sales by Geographic Region (2018-2023) & (Tons)
- Table 29. Global Fluoropolymer Membranes Sales Market Share Geographic Region (2018-2023)
- Table 30. Global Fluoropolymer Membranes Revenue by Geographic Region (2018-2023) & (\$ millions)
- Table 31. Global Fluoropolymer Membranes Revenue Market Share by Geographic Region (2018-2023)
- Table 32. Global Fluoropolymer Membranes Sales by Country/Region (2018-2023) & (Tons)
- Table 33. Global Fluoropolymer Membranes Sales Market Share by Country/Region (2018-2023)
- Table 34. Global Fluoropolymer Membranes Revenue by Country/Region (2018-2023) & (\$ millions)
- Table 35. Global Fluoropolymer Membranes Revenue Market Share by Country/Region (2018-2023)
- Table 36. Americas Fluoropolymer Membranes Sales by Country (2018-2023) & (Tons)
- Table 37. Americas Fluoropolymer Membranes Sales Market Share by Country (2018-2023)
- Table 38. Americas Fluoropolymer Membranes Revenue by Country (2018-2023) & (\$ Millions)
- Table 39. Americas Fluoropolymer Membranes Revenue Market Share by Country (2018-2023)
- Table 40. Americas Fluoropolymer Membranes Sales by Type (2018-2023) & (Tons)
- Table 41. Americas Fluoropolymer Membranes Sales by Application (2018-2023) & (Tons)
- Table 42. APAC Fluoropolymer Membranes Sales by Region (2018-2023) & (Tons)
- Table 43. APAC Fluoropolymer Membranes Sales Market Share by Region (2018-2023)
- Table 44. APAC Fluoropolymer Membranes Revenue by Region (2018-2023) & (\$ Millions)
- Table 45. APAC Fluoropolymer Membranes Revenue Market Share by Region (2018-2023)
- Table 46. APAC Fluoropolymer Membranes Sales by Type (2018-2023) & (Tons)
- Table 47. APAC Fluoropolymer Membranes Sales by Application (2018-2023) & (Tons)



- Table 48. Europe Fluoropolymer Membranes Sales by Country (2018-2023) & (Tons)
- Table 49. Europe Fluoropolymer Membranes Sales Market Share by Country (2018-2023)
- Table 50. Europe Fluoropolymer Membranes Revenue by Country (2018-2023) & (\$ Millions)
- Table 51. Europe Fluoropolymer Membranes Revenue Market Share by Country (2018-2023)
- Table 52. Europe Fluoropolymer Membranes Sales by Type (2018-2023) & (Tons)
- Table 53. Europe Fluoropolymer Membranes Sales by Application (2018-2023) & (Tons)
- Table 54. Middle East & Africa Fluoropolymer Membranes Sales by Country (2018-2023) & (Tons)
- Table 55. Middle East & Africa Fluoropolymer Membranes Sales Market Share by Country (2018-2023)
- Table 56. Middle East & Africa Fluoropolymer Membranes Revenue by Country (2018-2023) & (\$ Millions)
- Table 57. Middle East & Africa Fluoropolymer Membranes Revenue Market Share by Country (2018-2023)
- Table 58. Middle East & Africa Fluoropolymer Membranes Sales by Type (2018-2023) & (Tons)
- Table 59. Middle East & Africa Fluoropolymer Membranes Sales by Application (2018-2023) & (Tons)
- Table 60. Key Market Drivers & Growth Opportunities of Fluoropolymer Membranes
- Table 61. Key Market Challenges & Risks of Fluoropolymer Membranes
- Table 62. Key Industry Trends of Fluoropolymer Membranes
- Table 63. Fluoropolymer Membranes Raw Material
- Table 64. Key Suppliers of Raw Materials
- Table 65. Fluoropolymer Membranes Distributors List
- Table 66. Fluoropolymer Membranes Customer List
- Table 67. Global Fluoropolymer Membranes Sales Forecast by Region (2024-2029) & (Tons)
- Table 68. Global Fluoropolymer Membranes Revenue Forecast by Region (2024-2029) & (\$ millions)
- Table 69. Americas Fluoropolymer Membranes Sales Forecast by Country (2024-2029) & (Tons)
- Table 70. Americas Fluoropolymer Membranes Revenue Forecast by Country (2024-2029) & (\$ millions)
- Table 71. APAC Fluoropolymer Membranes Sales Forecast by Region (2024-2029) & (Tons)



Table 72. APAC Fluoropolymer Membranes Revenue Forecast by Region (2024-2029) & (\$ millions)

Table 73. Europe Fluoropolymer Membranes Sales Forecast by Country (2024-2029) & (Tons)

Table 74. Europe Fluoropolymer Membranes Revenue Forecast by Country (2024-2029) & (\$ millions)

Table 75. Middle East & Africa Fluoropolymer Membranes Sales Forecast by Country (2024-2029) & (Tons)

Table 76. Middle East & Africa Fluoropolymer Membranes Revenue Forecast by Country (2024-2029) & (\$ millions)

Table 77. Global Fluoropolymer Membranes Sales Forecast by Type (2024-2029) & (Tons)

Table 78. Global Fluoropolymer Membranes Revenue Forecast by Type (2024-2029) & (\$ Millions)

Table 79. Global Fluoropolymer Membranes Sales Forecast by Application (2024-2029) & (Tons)

Table 80. Global Fluoropolymer Membranes Revenue Forecast by Application (2024-2029) & (\$ Millions)

Table 81. Saint-Gobain Performance Plastics Basic Information, Fluoropolymer Membranes Manufacturing Base, Sales Area and Its Competitors

Table 82. Saint-Gobain Performance Plastics Fluoropolymer Membranes Product Portfolios and Specifications

Table 83. Saint-Gobain Performance Plastics Fluoropolymer Membranes Sales (Tons),

Revenue (\$ Million), Price (US\$/Ton) and Gross Margin (2018-2023)

Table 84. Saint-Gobain Performance Plastics Main Business

Table 85. Saint-Gobain Performance Plastics Latest Developments

Table 86. Gore Basic Information, Fluoropolymer Membranes Manufacturing Base, Sales Area and Its Competitors

Table 87. Gore Fluoropolymer Membranes Product Portfolios and Specifications

Table 88. Gore Fluoropolymer Membranes Sales (Tons), Revenue (\$ Million), Price (US\$/Ton) and Gross Margin (2018-2023)

Table 89. Gore Main Business

Table 90. Gore Latest Developments

Table 91. Donaldson Basic Information, Fluoropolymer Membranes Manufacturing Base, Sales Area and Its Competitors

Table 92. Donaldson Fluoropolymer Membranes Product Portfolios and Specifications

Table 93. Donaldson Fluoropolymer Membranes Sales (Tons), Revenue (\$ Million),

Price (US\$/Ton) and Gross Margin (2018-2023)

Table 94. Donaldson Main Business



Table 95. Donaldson Latest Developments

Table 96. Sumitomo Electric Basic Information, Fluoropolymer Membranes

Manufacturing Base, Sales Area and Its Competitors

Table 97. Sumitomo Electric Fluoropolymer Membranes Product Portfolios and Specifications

Table 98. Sumitomo Electric Fluoropolymer Membranes Sales (Tons), Revenue (\$

Million), Price (US\$/Ton) and Gross Margin (2018-2023)

Table 99. Sumitomo Electric Main Business

Table 100. Sumitomo Electric Latest Developments

Table 101. Pall Basic Information, Fluoropolymer Membranes Manufacturing Base,

Sales Area and Its Competitors

Table 102. Pall Fluoropolymer Membranes Product Portfolios and Specifications

Table 103. Pall Fluoropolymer Membranes Sales (Tons), Revenue (\$ Million), Price

(US\$/Ton) and Gross Margin (2018-2023)

Table 104. Pall Main Business

Table 105. Pall Latest Developments

Table 106. Markel Corporation Basic Information, Fluoropolymer Membranes

Manufacturing Base, Sales Area and Its Competitors

Table 107. Markel Corporation Fluoropolymer Membranes Product Portfolios and Specifications

Table 108. Markel Corporation Fluoropolymer Membranes Sales (Tons), Revenue (\$ Million), Price (US\$/Ton) and Gross Margin (2018-2023)

Table 109. Markel Corporation Main Business

Table 110. Markel Corporation Latest Developments

Table 111. PIL Basic Information, Fluoropolymer Membranes Manufacturing Base,

Sales Area and Its Competitors

Table 112. PIL Fluoropolymer Membranes Product Portfolios and Specifications

Table 113. PIL Fluoropolymer Membranes Sales (Tons), Revenue (\$ Million), Price

(US\$/Ton) and Gross Margin (2018-2023)

Table 114. PIL Main Business

Table 115. PIL Latest Developments

Table 116. Taconic Basic Information, Fluoropolymer Membranes Manufacturing Base,

Sales Area and Its Competitors

Table 117. Taconic Fluoropolymer Membranes Product Portfolios and Specifications

Table 118. Taconic Fluoropolymer Membranes Sales (Tons), Revenue (\$ Million), Price

(US\$/Ton) and Gross Margin (2018-2023)

Table 119. Taconic Main Business

Table 120. Taconic Latest Developments

Table 121. Layne Basic Information, Fluoropolymer Membranes Manufacturing Base,



Sales Area and Its Competitors

Table 122. Layne Fluoropolymer Membranes Product Portfolios and Specifications

Table 123. Layne Fluoropolymer Membranes Sales (Tons), Revenue (\$ Million), Price

(US\$/Ton) and Gross Margin (2018-2023)

Table 124. Layne Main Business

Table 125. Layne Latest Developments

Table 126. Porex Basic Information, Fluoropolymer Membranes Manufacturing Base,

Sales Area and Its Competitors

Table 127. Porex Fluoropolymer Membranes Product Portfolios and Specifications

Table 128. Porex Fluoropolymer Membranes Sales (Tons), Revenue (\$ Million), Price

(US\$/Ton) and Gross Margin (2018-2023)

Table 129. Porex Main Business

Table 130. Porex Latest Developments

Table 131. Zeus Basic Information, Fluoropolymer Membranes Manufacturing Base,

Sales Area and Its Competitors

Table 132. Zeus Fluoropolymer Membranes Product Portfolios and Specifications

Table 133. Zeus Fluoropolymer Membranes Sales (Tons), Revenue (\$ Million), Price

(US\$/Ton) and Gross Margin (2018-2023)

Table 134. Zeus Main Business

Table 135. Zeus Latest Developments

Table 136. Chukoh Basic Information, Fluoropolymer Membranes Manufacturing Base,

Sales Area and Its Competitors

Table 137. Chukoh Fluoropolymer Membranes Product Portfolios and Specifications

Table 138. Chukoh Fluoropolymer Membranes Sales (Tons), Revenue (\$ Million), Price

(US\$/Ton) and Gross Margin (2018-2023)

Table 139. Chukoh Main Business

Table 140. Chukoh Latest Developments

Table 141. Xinxing Fenghua Basic Information, Fluoropolymer Membranes

Manufacturing Base, Sales Area and Its Competitors

Table 142. Xinxing Fenghua Fluoropolymer Membranes Product Portfolios and

Specifications

Table 143. Xinxing Fenghua Fluoropolymer Membranes Sales (Tons), Revenue (\$

Million), Price (US\$/Ton) and Gross Margin (2018-2023)

Table 144. Xinxing Fenghua Main Business

Table 145. Xinxing Fenghua Latest Developments

Table 146. Tongda Basic Information, Fluoropolymer Membranes Manufacturing Base,

Sales Area and Its Competitors

Table 147. Tongda Fluoropolymer Membranes Product Portfolios and Specifications

Table 148. Tongda Fluoropolymer Membranes Sales (Tons), Revenue (\$ Million), Price



(US\$/Ton) and Gross Margin (2018-2023)

Table 149. Tongda Main Business

Table 150. Tongda Latest Developments

Table 151. Nitto Denko Basic Information, Fluoropolymer Membranes Manufacturing

Base, Sales Area and Its Competitors

Table 152. Nitto Denko Fluoropolymer Membranes Product Portfolios and Specifications

Table 153. Nitto Denko Fluoropolymer Membranes Sales (Tons), Revenue (\$ Million),

Price (US\$/Ton) and Gross Margin (2018-2023)

Table 154. Nitto Denko Main Business

Table 155. Nitto Denko Latest Developments

Table 156. Shanghai JINYOU Fluorine Materials Basic Information, Fluoropolymer

Membranes Manufacturing Base, Sales Area and Its Competitors

Table 157. Shanghai JINYOU Fluorine Materials Fluoropolymer Membranes Product Portfolios and Specifications

Table 158. Shanghai JINYOU Fluorine Materials Fluoropolymer Membranes Sales

(Tons), Revenue (\$ Million), Price (US\$/Ton) and Gross Margin (2018-2023)

Table 159. Shanghai JINYOU Fluorine Materials Main Business

Table 160. Shanghai JINYOU Fluorine Materials Latest Developments

Table 161. Ningbo Dengyue New Material Technology Basic Information, Fluoropolymer

Membranes Manufacturing Base, Sales Area and Its Competitors

Table 162. Ningbo Dengyue New Material Technology Fluoropolymer Membranes Product Portfolios and Specifications

Table 163. Ningbo Dengyue New Material Technology Fluoropolymer Membranes

Sales (Tons), Revenue (\$ Million), Price (US\$/Ton) and Gross Margin (2018-2023)

Table 164. Ningbo Dengyue New Material Technology Main Business

Table 165. Ningbo Dengyue New Material Technology Latest Developments

Table 166. Ningbo Changqi Porous Membrane Technology Basic Information,

Fluoropolymer Membranes Manufacturing Base, Sales Area and Its Competitors

Table 167. Ningbo Changqi Porous Membrane Technology Fluoropolymer Membranes Product Portfolios and Specifications

Table 168. Ningbo Changqi Porous Membrane Technology Fluoropolymer Membranes

Sales (Tons), Revenue (\$ Million), Price (US\$/Ton) and Gross Margin (2018-2023)

Table 169. Ningbo Changqi Porous Membrane Technology Main Business

Table 170. Ningbo Changqi Porous Membrane Technology Latest Developments

Table 171. MicroVENT Basic Information, Fluoropolymer Membranes Manufacturing

Base, Sales Area and Its Competitors

Table 172. MicroVENT Fluoropolymer Membranes Product Portfolios and Specifications

Table 173. MicroVENT Fluoropolymer Membranes Sales (Tons), Revenue (\$ Million),



Price (US\$/Ton) and Gross Margin (2018-2023)

Table 174. MicroVENT Main Business

Table 175. MicroVENT Latest Developments

Table 176. Dongyang Jinlong Filter Basic Information, Fluoropolymer Membranes Manufacturing Base, Sales Area and Its Competitors

Table 177. Dongyang Jinlong Filter Fluoropolymer Membranes Product Portfolios and Specifications

Table 178. Dongyang Jinlong Filter Fluoropolymer Membranes Sales (Tons), Revenue (\$ Million), Price (US\$/Ton) and Gross Margin (2018-2023)

Table 179. Dongyang Jinlong Filter Main Business

Table 180. Dongyang Jinlong Filter Latest Developments

Table 181. Zhejiang Jiari Fluoroplastic Basic Information, Fluoropolymer Membranes Manufacturing Base, Sales Area and Its Competitors

Table 182. Zhejiang Jiari Fluoroplastic Fluoropolymer Membranes Product Portfolios and Specifications

Table 183. Zhejiang Jiari Fluoroplastic Fluoropolymer Membranes Sales (Tons),

Revenue (\$ Million), Price (US\$/Ton) and Gross Margin (2018-2023)

Table 184. Zhejiang Jiari Fluoroplastic Main Business

Table 185. Zhejiang Jiari Fluoroplastic Latest Developments



# **List Of Figures**

#### **LIST OF FIGURES**

- Figure 1. Picture of Fluoropolymer Membranes
- Figure 2. Fluoropolymer Membranes Report Years Considered
- Figure 3. Research Objectives
- Figure 4. Research Methodology
- Figure 5. Research Process and Data Source
- Figure 6. Global Fluoropolymer Membranes Sales Growth Rate 2018-2029 (Tons)
- Figure 7. Global Fluoropolymer Membranes Revenue Growth Rate 2018-2029 (\$ Millions)
- Figure 8. Fluoropolymer Membranes Sales by Region (2018, 2022 & 2029) & (\$ Millions)
- Figure 9. Product Picture of PVDF Film
- Figure 10. Product Picture of ETFE Film
- Figure 11. Product Picture of PFA Film
- Figure 12. Product Picture of FEP Film
- Figure 13. Product Picture of PTFE Film
- Figure 14. Global Fluoropolymer Membranes Sales Market Share by Type in 2022
- Figure 15. Global Fluoropolymer Membranes Revenue Market Share by Type (2018-2023)
- Figure 16. Fluoropolymer Membranes Consumed in Industrial Filtration
- Figure 17. Global Fluoropolymer Membranes Market: Industrial Filtration (2018-2023) & (Tons)
- Figure 18. Fluoropolymer Membranes Consumed in Electric & Electronics
- Figure 19. Global Fluoropolymer Membranes Market: Electric & Electronics (2018-2023) & (Tons)
- Figure 20. Fluoropolymer Membranes Consumed in Medical
- Figure 21. Global Fluoropolymer Membranes Market: Medical (2018-2023) & (Tons)
- Figure 22. Fluoropolymer Membranes Consumed in Textile
- Figure 23. Global Fluoropolymer Membranes Market: Textile (2018-2023) & (Tons)
- Figure 24. Fluoropolymer Membranes Consumed in Automotive
- Figure 25. Global Fluoropolymer Membranes Market: Automotive (2018-2023) & (Tons)
- Figure 26. Fluoropolymer Membranes Consumed in Others
- Figure 27. Global Fluoropolymer Membranes Market: Others (2018-2023) & (Tons)
- Figure 28. Global Fluoropolymer Membranes Sales Market Share by Application (2022)
- Figure 29. Global Fluoropolymer Membranes Revenue Market Share by Application in 2022



- Figure 30. Fluoropolymer Membranes Sales Market by Company in 2022 (Tons)
- Figure 31. Global Fluoropolymer Membranes Sales Market Share by Company in 2022
- Figure 32. Fluoropolymer Membranes Revenue Market by Company in 2022 (\$ Million)
- Figure 33. Global Fluoropolymer Membranes Revenue Market Share by Company in 2022
- Figure 34. Global Fluoropolymer Membranes Sales Market Share by Geographic Region (2018-2023)
- Figure 35. Global Fluoropolymer Membranes Revenue Market Share by Geographic Region in 2022
- Figure 36. Americas Fluoropolymer Membranes Sales 2018-2023 (Tons)
- Figure 37. Americas Fluoropolymer Membranes Revenue 2018-2023 (\$ Millions)
- Figure 38. APAC Fluoropolymer Membranes Sales 2018-2023 (Tons)
- Figure 39. APAC Fluoropolymer Membranes Revenue 2018-2023 (\$ Millions)
- Figure 40. Europe Fluoropolymer Membranes Sales 2018-2023 (Tons)
- Figure 41. Europe Fluoropolymer Membranes Revenue 2018-2023 (\$ Millions)
- Figure 42. Middle East & Africa Fluoropolymer Membranes Sales 2018-2023 (Tons)
- Figure 43. Middle East & Africa Fluoropolymer Membranes Revenue 2018-2023 (\$ Millions)
- Figure 44. Americas Fluoropolymer Membranes Sales Market Share by Country in 2022
- Figure 45. Americas Fluoropolymer Membranes Revenue Market Share by Country in 2022
- Figure 46. Americas Fluoropolymer Membranes Sales Market Share by Type (2018-2023)
- Figure 47. Americas Fluoropolymer Membranes Sales Market Share by Application (2018-2023)
- Figure 48. United States Fluoropolymer Membranes Revenue Growth 2018-2023 (\$ Millions)
- Figure 49. Canada Fluoropolymer Membranes Revenue Growth 2018-2023 (\$ Millions)
- Figure 50. Mexico Fluoropolymer Membranes Revenue Growth 2018-2023 (\$ Millions)
- Figure 51. Brazil Fluoropolymer Membranes Revenue Growth 2018-2023 (\$ Millions)
- Figure 52. APAC Fluoropolymer Membranes Sales Market Share by Region in 2022
- Figure 53. APAC Fluoropolymer Membranes Revenue Market Share by Regions in 2022
- Figure 54. APAC Fluoropolymer Membranes Sales Market Share by Type (2018-2023)
- Figure 55. APAC Fluoropolymer Membranes Sales Market Share by Application (2018-2023)
- Figure 56. China Fluoropolymer Membranes Revenue Growth 2018-2023 (\$ Millions)
- Figure 57. Japan Fluoropolymer Membranes Revenue Growth 2018-2023 (\$ Millions)
- Figure 58. South Korea Fluoropolymer Membranes Revenue Growth 2018-2023 (\$



## Millions)

- Figure 59. Southeast Asia Fluoropolymer Membranes Revenue Growth 2018-2023 (\$ Millions)
- Figure 60. India Fluoropolymer Membranes Revenue Growth 2018-2023 (\$ Millions)
- Figure 61. Australia Fluoropolymer Membranes Revenue Growth 2018-2023 (\$ Millions)
- Figure 62. China Taiwan Fluoropolymer Membranes Revenue Growth 2018-2023 (\$ Millions)
- Figure 63. Europe Fluoropolymer Membranes Sales Market Share by Country in 2022
- Figure 64. Europe Fluoropolymer Membranes Revenue Market Share by Country in 2022
- Figure 65. Europe Fluoropolymer Membranes Sales Market Share by Type (2018-2023)
- Figure 66. Europe Fluoropolymer Membranes Sales Market Share by Application (2018-2023)
- Figure 67. Germany Fluoropolymer Membranes Revenue Growth 2018-2023 (\$ Millions)
- Figure 68. France Fluoropolymer Membranes Revenue Growth 2018-2023 (\$ Millions)
- Figure 69. UK Fluoropolymer Membranes Revenue Growth 2018-2023 (\$ Millions)
- Figure 70. Italy Fluoropolymer Membranes Revenue Growth 2018-2023 (\$ Millions)
- Figure 71. Russia Fluoropolymer Membranes Revenue Growth 2018-2023 (\$ Millions)
- Figure 72. Middle East & Africa Fluoropolymer Membranes Sales Market Share by Country in 2022
- Figure 73. Middle East & Africa Fluoropolymer Membranes Revenue Market Share by Country in 2022
- Figure 74. Middle East & Africa Fluoropolymer Membranes Sales Market Share by Type (2018-2023)
- Figure 75. Middle East & Africa Fluoropolymer Membranes Sales Market Share by Application (2018-2023)
- Figure 76. Egypt Fluoropolymer Membranes Revenue Growth 2018-2023 (\$ Millions)
- Figure 77. South Africa Fluoropolymer Membranes Revenue Growth 2018-2023 (\$ Millions)
- Figure 78. Israel Fluoropolymer Membranes Revenue Growth 2018-2023 (\$ Millions)
- Figure 79. Turkey Fluoropolymer Membranes Revenue Growth 2018-2023 (\$ Millions)
- Figure 80. GCC Country Fluoropolymer Membranes Revenue Growth 2018-2023 (\$ Millions)
- Figure 81. Manufacturing Cost Structure Analysis of Fluoropolymer Membranes in 2022
- Figure 82. Manufacturing Process Analysis of Fluoropolymer Membranes
- Figure 83. Industry Chain Structure of Fluoropolymer Membranes
- Figure 84. Channels of Distribution
- Figure 85. Global Fluoropolymer Membranes Sales Market Forecast by Region



(2024-2029)

Figure 86. Global Fluoropolymer Membranes Revenue Market Share Forecast by Region (2024-2029)

Figure 87. Global Fluoropolymer Membranes Sales Market Share Forecast by Type (2024-2029)

Figure 88. Global Fluoropolymer Membranes Revenue Market Share Forecast by Type (2024-2029)

Figure 89. Global Fluoropolymer Membranes Sales Market Share Forecast by Application (2024-2029)

Figure 90. Global Fluoropolymer Membranes Revenue Market Share Forecast by Application (2024-2029)



#### I would like to order

Product name: Global Fluoropolymer Membranes Market Growth 2023-2029

Product link: <a href="https://marketpublishers.com/r/G457B4BEACF5EN.html">https://marketpublishers.com/r/G457B4BEACF5EN.html</a>

Price: US\$ 3,660.00 (Single User License / Electronic Delivery)

If you want to order Corporate License or Hard Copy, please, contact our Customer

Service:

info@marketpublishers.com

# **Payment**

To pay by Credit Card (Visa, MasterCard, American Express, PayPal), please, click button on product page <a href="https://marketpublishers.com/r/G457B4BEACF5EN.html">https://marketpublishers.com/r/G457B4BEACF5EN.html</a>

To pay by Wire Transfer, please, fill in your contact details in the form below:

First name:		
Last name:		
Email:		
Company:		
Address:		
City:		
Zip code:		
Country:		
Tel:		
Fax:		
Your message:		
	**All fields are required	
	Custumer signature	

Please, note that by ordering from marketpublishers.com you are agreeing to our Terms & Conditions at <a href="https://marketpublishers.com/docs/terms.html">https://marketpublishers.com/docs/terms.html</a>

To place an order via fax simply print this form, fill in the information below and fax the completed form to +44 20 7900 3970