

Global Floating Chlorine Dispenser Market Growth 2023-2029

https://marketpublishers.com/r/G5025EC6B4CDEN.html

Date: August 2023

Pages: 103

Price: US\$ 3,660.00 (Single User License)

ID: G5025EC6B4CDEN

Abstracts

The report requires updating with new data and is sent in 48 hours after order is placed.

According to our (LP Info Research) latest study, the global Floating Chlorine Dispenser market size was valued at US\$ million in 2022. With growing demand in downstream market and recovery from influence of COVID-19 and the Russia-Ukraine War, the Floating Chlorine Dispenser is forecast to a readjusted size of US\$ million by 2029 with a CAGR of % during review period.

The research report highlights the growth potential of the global Floating Chlorine Dispenser market. With recovery from influence of COVID-19 and the Russia-Ukraine War, Floating Chlorine Dispenser are expected to show stable growth in the future market. However, product differentiation, reducing costs, and supply chain optimization remain crucial for the widespread adoption of Floating Chlorine Dispenser. Market players need to invest in research and development, forge strategic partnerships, and align their offerings with evolving consumer preferences to capitalize on the immense opportunities presented by the Floating Chlorine Dispenser market.

Key Features:

The report on Floating Chlorine Dispenser market reflects various aspects and provide valuable insights into the industry.

Market Size and Growth: The research report provide an overview of the current size and growth of the Floating Chlorine Dispenser market. It may include historical data, market segmentation by Type (e.g., Low Capacity, High Capacity), and regional breakdowns.



Market Drivers and Challenges: The report can identify and analyse the factors driving the growth of the Floating Chlorine Dispenser market, such as government regulations, environmental concerns, technological advancements, and changing consumer preferences. It can also highlight the challenges faced by the industry, including infrastructure limitations, range anxiety, and high upfront costs.

Competitive Landscape: The research report provides analysis of the competitive landscape within the Floating Chlorine Dispenser market. It includes profiles of key players, their market share, strategies, and product offerings. The report can also highlight emerging players and their potential impact on the market.

Technological Developments: The research report can delve into the latest technological developments in the Floating Chlorine Dispenser industry. This include advancements in Floating Chlorine Dispenser technology, Floating Chlorine Dispenser new entrants, Floating Chlorine Dispenser new investment, and other innovations that are shaping the future of Floating Chlorine Dispenser.

Downstream Procumbent Preference: The report can shed light on customer procumbent behaviour and adoption trends in the Floating Chlorine Dispenser market. It includes factors influencing customer 'purchasing decisions, preferences for Floating Chlorine Dispenser product.

Government Policies and Incentives: The research report analyse the impact of government policies and incentives on the Floating Chlorine Dispenser market. This may include an assessment of regulatory frameworks, subsidies, tax incentives, and other measures aimed at promoting Floating Chlorine Dispenser market. The report also evaluates the effectiveness of these policies in driving market growth.

Environmental Impact and Sustainability: The research report assess the environmental impact and sustainability aspects of the Floating Chlorine Dispenser market.

Market Forecasts and Future Outlook: Based on the analysis conducted, the research report provide market forecasts and outlook for the Floating Chlorine Dispenser industry. This includes projections of market size, growth rates, regional trends, and predictions on technological advancements and policy developments.

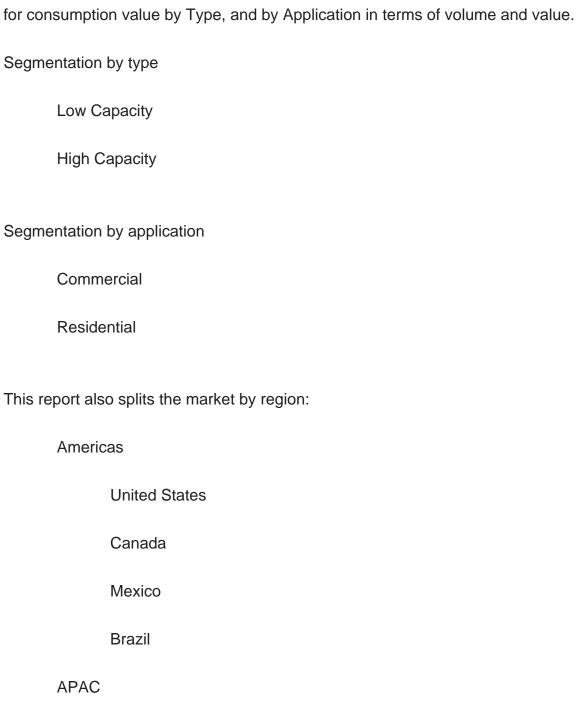
Recommendations and Opportunities: The report conclude with recommendations for industry stakeholders, policymakers, and investors. It highlights potential opportunities



for market players to capitalize on emerging trends, overcome challenges, and contribute to the growth and development of the Floating Chlorine Dispenser market.

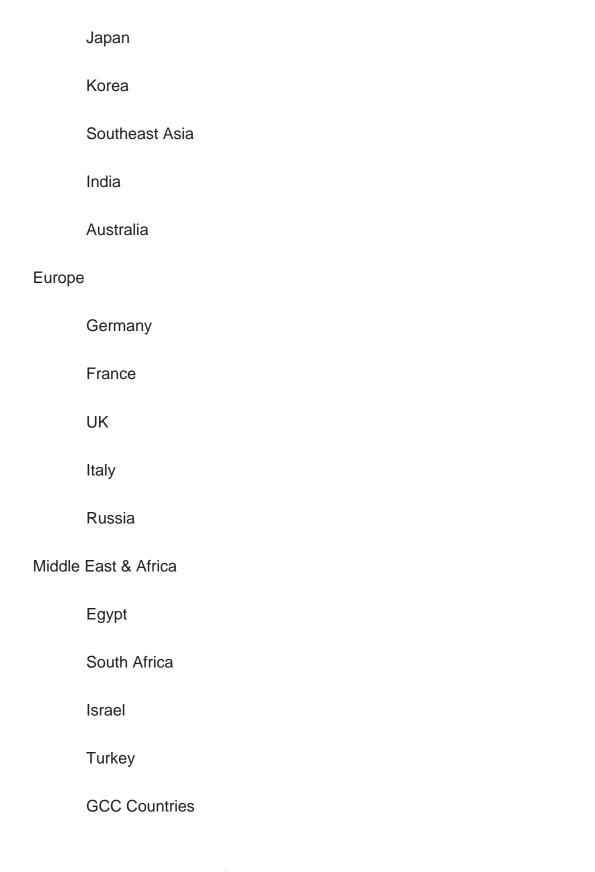
Market Segmentation:

Floating Chlorine Dispenser market is split by Type and by Application. For the period 2018-2029, the growth among segments provides accurate calculations and forecasts for consumption value by Type, and by Application in terms of volume and value.



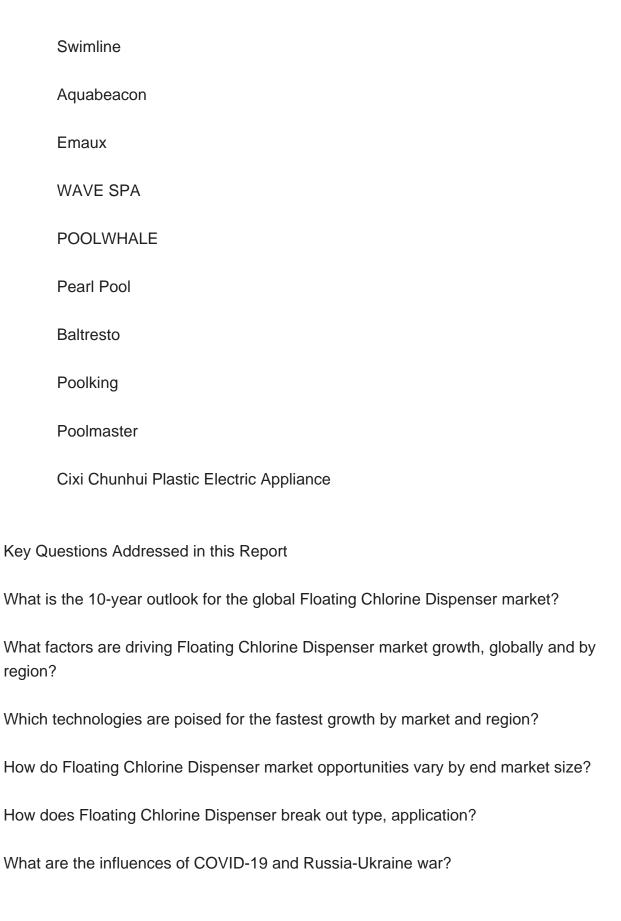
China





The below companies that are profiled have been selected based on inputs gathered from primary experts and analyzing the company's coverage, product portfolio, its market penetration.







Contents

1 SCOPE OF THE REPORT

- 1.1 Market Introduction
- 1.2 Years Considered
- 1.3 Research Objectives
- 1.4 Market Research Methodology
- 1.5 Research Process and Data Source
- 1.6 Economic Indicators
- 1.7 Currency Considered
- 1.8 Market Estimation Caveats

2 EXECUTIVE SUMMARY

- 2.1 World Market Overview
 - 2.1.1 Global Floating Chlorine Dispenser Annual Sales 2018-2029
- 2.1.2 World Current & Future Analysis for Floating Chlorine Dispenser by Geographic Region, 2018, 2022 & 2029
- 2.1.3 World Current & Future Analysis for Floating Chlorine Dispenser by Country/Region, 2018, 2022 & 2029
- 2.2 Floating Chlorine Dispenser Segment by Type
 - 2.2.1 Low Capacity
 - 2.2.2 High Capacity
- 2.3 Floating Chlorine Dispenser Sales by Type
 - 2.3.1 Global Floating Chlorine Dispenser Sales Market Share by Type (2018-2023)
- 2.3.2 Global Floating Chlorine Dispenser Revenue and Market Share by Type (2018-2023)
- 2.3.3 Global Floating Chlorine Dispenser Sale Price by Type (2018-2023)
- 2.4 Floating Chlorine Dispenser Segment by Application
 - 2.4.1 Commercial
 - 2.4.2 Residential
- 2.5 Floating Chlorine Dispenser Sales by Application
- 2.5.1 Global Floating Chlorine Dispenser Sale Market Share by Application (2018-2023)
- 2.5.2 Global Floating Chlorine Dispenser Revenue and Market Share by Application (2018-2023)
 - 2.5.3 Global Floating Chlorine Dispenser Sale Price by Application (2018-2023)



3 GLOBAL FLOATING CHLORINE DISPENSER BY COMPANY

- 3.1 Global Floating Chlorine Dispenser Breakdown Data by Company
 - 3.1.1 Global Floating Chlorine Dispenser Annual Sales by Company (2018-2023)
- 3.1.2 Global Floating Chlorine Dispenser Sales Market Share by Company (2018-2023)
- 3.2 Global Floating Chlorine Dispenser Annual Revenue by Company (2018-2023)
- 3.2.1 Global Floating Chlorine Dispenser Revenue by Company (2018-2023)
- 3.2.2 Global Floating Chlorine Dispenser Revenue Market Share by Company (2018-2023)
- 3.3 Global Floating Chlorine Dispenser Sale Price by Company
- 3.4 Key Manufacturers Floating Chlorine Dispenser Producing Area Distribution, Sales Area, Product Type
 - 3.4.1 Key Manufacturers Floating Chlorine Dispenser Product Location Distribution
 - 3.4.2 Players Floating Chlorine Dispenser Products Offered
- 3.5 Market Concentration Rate Analysis
 - 3.5.1 Competition Landscape Analysis
 - 3.5.2 Concentration Ratio (CR3, CR5 and CR10) & (2018-2023)
- 3.6 New Products and Potential Entrants
- 3.7 Mergers & Acquisitions, Expansion

4 WORLD HISTORIC REVIEW FOR FLOATING CHLORINE DISPENSER BY GEOGRAPHIC REGION

- 4.1 World Historic Floating Chlorine Dispenser Market Size by Geographic Region (2018-2023)
- 4.1.1 Global Floating Chlorine Dispenser Annual Sales by Geographic Region (2018-2023)
- 4.1.2 Global Floating Chlorine Dispenser Annual Revenue by Geographic Region (2018-2023)
- 4.2 World Historic Floating Chlorine Dispenser Market Size by Country/Region (2018-2023)
- 4.2.1 Global Floating Chlorine Dispenser Annual Sales by Country/Region (2018-2023)
- 4.2.2 Global Floating Chlorine Dispenser Annual Revenue by Country/Region (2018-2023)
- 4.3 Americas Floating Chlorine Dispenser Sales Growth
- 4.4 APAC Floating Chlorine Dispenser Sales Growth
- 4.5 Europe Floating Chlorine Dispenser Sales Growth



4.6 Middle East & Africa Floating Chlorine Dispenser Sales Growth

5 AMERICAS

- 5.1 Americas Floating Chlorine Dispenser Sales by Country
 - 5.1.1 Americas Floating Chlorine Dispenser Sales by Country (2018-2023)
 - 5.1.2 Americas Floating Chlorine Dispenser Revenue by Country (2018-2023)
- 5.2 Americas Floating Chlorine Dispenser Sales by Type
- 5.3 Americas Floating Chlorine Dispenser Sales by Application
- 5.4 United States
- 5.5 Canada
- 5.6 Mexico
- 5.7 Brazil

6 APAC

- 6.1 APAC Floating Chlorine Dispenser Sales by Region
 - 6.1.1 APAC Floating Chlorine Dispenser Sales by Region (2018-2023)
 - 6.1.2 APAC Floating Chlorine Dispenser Revenue by Region (2018-2023)
- 6.2 APAC Floating Chlorine Dispenser Sales by Type
- 6.3 APAC Floating Chlorine Dispenser Sales by Application
- 6.4 China
- 6.5 Japan
- 6.6 South Korea
- 6.7 Southeast Asia
- 6.8 India
- 6.9 Australia
- 6.10 China Taiwan

7 EUROPE

- 7.1 Europe Floating Chlorine Dispenser by Country
 - 7.1.1 Europe Floating Chlorine Dispenser Sales by Country (2018-2023)
 - 7.1.2 Europe Floating Chlorine Dispenser Revenue by Country (2018-2023)
- 7.2 Europe Floating Chlorine Dispenser Sales by Type
- 7.3 Europe Floating Chlorine Dispenser Sales by Application
- 7.4 Germany
- 7.5 France
- 7.6 UK



- 7.7 Italy
- 7.8 Russia

8 MIDDLE EAST & AFRICA

- 8.1 Middle East & Africa Floating Chlorine Dispenser by Country
 - 8.1.1 Middle East & Africa Floating Chlorine Dispenser Sales by Country (2018-2023)
- 8.1.2 Middle East & Africa Floating Chlorine Dispenser Revenue by Country (2018-2023)
- 8.2 Middle East & Africa Floating Chlorine Dispenser Sales by Type
- 8.3 Middle East & Africa Floating Chlorine Dispenser Sales by Application
- 8.4 Egypt
- 8.5 South Africa
- 8.6 Israel
- 8.7 Turkey
- 8.8 GCC Countries

9 MARKET DRIVERS, CHALLENGES AND TRENDS

- 9.1 Market Drivers & Growth Opportunities
- 9.2 Market Challenges & Risks
- 9.3 Industry Trends

10 MANUFACTURING COST STRUCTURE ANALYSIS

- 10.1 Raw Material and Suppliers
- 10.2 Manufacturing Cost Structure Analysis of Floating Chlorine Dispenser
- 10.3 Manufacturing Process Analysis of Floating Chlorine Dispenser
- 10.4 Industry Chain Structure of Floating Chlorine Dispenser

11 MARKETING, DISTRIBUTORS AND CUSTOMER

- 11.1 Sales Channel
 - 11.1.1 Direct Channels
 - 11.1.2 Indirect Channels
- 11.2 Floating Chlorine Dispenser Distributors
- 11.3 Floating Chlorine Dispenser Customer

12 WORLD FORECAST REVIEW FOR FLOATING CHLORINE DISPENSER BY



GEOGRAPHIC REGION

- 12.1 Global Floating Chlorine Dispenser Market Size Forecast by Region
 - 12.1.1 Global Floating Chlorine Dispenser Forecast by Region (2024-2029)
- 12.1.2 Global Floating Chlorine Dispenser Annual Revenue Forecast by Region (2024-2029)
- 12.2 Americas Forecast by Country
- 12.3 APAC Forecast by Region
- 12.4 Europe Forecast by Country
- 12.5 Middle East & Africa Forecast by Country
- 12.6 Global Floating Chlorine Dispenser Forecast by Type
- 12.7 Global Floating Chlorine Dispenser Forecast by Application

13 KEY PLAYERS ANALYSIS

- 13.1 Swimline
 - 13.1.1 Swimline Company Information
 - 13.1.2 Swimline Floating Chlorine Dispenser Product Portfolios and Specifications
- 13.1.3 Swimline Floating Chlorine Dispenser Sales, Revenue, Price and Gross Margin (2018-2023)
 - 13.1.4 Swimline Main Business Overview
 - 13.1.5 Swimline Latest Developments
- 13.2 Aquabeacon
 - 13.2.1 Aquabeacon Company Information
 - 13.2.2 Aquabeacon Floating Chlorine Dispenser Product Portfolios and Specifications
- 13.2.3 Aquabeacon Floating Chlorine Dispenser Sales, Revenue, Price and Gross Margin (2018-2023)
 - 13.2.4 Aquabeacon Main Business Overview
 - 13.2.5 Aquabeacon Latest Developments
- 13.3 Emaux
 - 13.3.1 Emaux Company Information
 - 13.3.2 Emaux Floating Chlorine Dispenser Product Portfolios and Specifications
- 13.3.3 Emaux Floating Chlorine Dispenser Sales, Revenue, Price and Gross Margin (2018-2023)
 - 13.3.4 Emaux Main Business Overview
 - 13.3.5 Emaux Latest Developments
- 13.4 WAVE SPA
- 13.4.1 WAVE SPA Company Information
- 13.4.2 WAVE SPA Floating Chlorine Dispenser Product Portfolios and Specifications



- 13.4.3 WAVE SPA Floating Chlorine Dispenser Sales, Revenue, Price and Gross Margin (2018-2023)
 - 13.4.4 WAVE SPA Main Business Overview
 - 13.4.5 WAVE SPA Latest Developments
- 13.5 POOLWHALE
 - 13.5.1 POOLWHALE Company Information
- 13.5.2 POOLWHALE Floating Chlorine Dispenser Product Portfolios and

Specifications

- 13.5.3 POOLWHALE Floating Chlorine Dispenser Sales, Revenue, Price and Gross Margin (2018-2023)
 - 13.5.4 POOLWHALE Main Business Overview
 - 13.5.5 POOLWHALE Latest Developments
- 13.6 Pearl Pool
 - 13.6.1 Pearl Pool Company Information
 - 13.6.2 Pearl Pool Floating Chlorine Dispenser Product Portfolios and Specifications
- 13.6.3 Pearl Pool Floating Chlorine Dispenser Sales, Revenue, Price and Gross Margin (2018-2023)
 - 13.6.4 Pearl Pool Main Business Overview
 - 13.6.5 Pearl Pool Latest Developments
- 13.7 Baltresto
 - 13.7.1 Baltresto Company Information
 - 13.7.2 Baltresto Floating Chlorine Dispenser Product Portfolios and Specifications
- 13.7.3 Baltresto Floating Chlorine Dispenser Sales, Revenue, Price and Gross Margin (2018-2023)
- 13.7.4 Baltresto Main Business Overview
- 13.7.5 Baltresto Latest Developments
- 13.8 Poolking
 - 13.8.1 Poolking Company Information
 - 13.8.2 Poolking Floating Chlorine Dispenser Product Portfolios and Specifications
- 13.8.3 Poolking Floating Chlorine Dispenser Sales, Revenue, Price and Gross Margin (2018-2023)
 - 13.8.4 Poolking Main Business Overview
 - 13.8.5 Poolking Latest Developments
- 13.9 Poolmaster
 - 13.9.1 Poolmaster Company Information
 - 13.9.2 Poolmaster Floating Chlorine Dispenser Product Portfolios and Specifications
- 13.9.3 Poolmaster Floating Chlorine Dispenser Sales, Revenue, Price and Gross Margin (2018-2023)
- 13.9.4 Poolmaster Main Business Overview



- 13.9.5 Poolmaster Latest Developments
- 13.10 Cixi Chunhui Plastic Electric Appliance
 - 13.10.1 Cixi Chunhui Plastic Electric Appliance Company Information
- 13.10.2 Cixi Chunhui Plastic Electric Appliance Floating Chlorine Dispenser Product Portfolios and Specifications
- 13.10.3 Cixi Chunhui Plastic Electric Appliance Floating Chlorine Dispenser Sales, Revenue, Price and Gross Margin (2018-2023)
 - 13.10.4 Cixi Chunhui Plastic Electric Appliance Main Business Overview
 - 13.10.5 Cixi Chunhui Plastic Electric Appliance Latest Developments

14 RESEARCH FINDINGS AND CONCLUSION



List Of Tables

LIST OF TABLES

- Table 1. Floating Chlorine Dispenser Annual Sales CAGR by Geographic Region (2018, 2022 & 2029) & (\$ millions)
- Table 2. Floating Chlorine Dispenser Annual Sales CAGR by Country/Region (2018, 2022 & 2029) & (\$ millions)
- Table 3. Major Players of Low Capacity
- Table 4. Major Players of High Capacity
- Table 5. Global Floating Chlorine Dispenser Sales by Type (2018-2023) & (K Units)
- Table 6. Global Floating Chlorine Dispenser Sales Market Share by Type (2018-2023)
- Table 7. Global Floating Chlorine Dispenser Revenue by Type (2018-2023) & (\$ million)
- Table 8. Global Floating Chlorine Dispenser Revenue Market Share by Type (2018-2023)
- Table 9. Global Floating Chlorine Dispenser Sale Price by Type (2018-2023) & (US\$/Unit)
- Table 10. Global Floating Chlorine Dispenser Sales by Application (2018-2023) & (K Units)
- Table 11. Global Floating Chlorine Dispenser Sales Market Share by Application (2018-2023)
- Table 12. Global Floating Chlorine Dispenser Revenue by Application (2018-2023)
- Table 13. Global Floating Chlorine Dispenser Revenue Market Share by Application (2018-2023)
- Table 14. Global Floating Chlorine Dispenser Sale Price by Application (2018-2023) & (US\$/Unit)
- Table 15. Global Floating Chlorine Dispenser Sales by Company (2018-2023) & (K Units)
- Table 16. Global Floating Chlorine Dispenser Sales Market Share by Company (2018-2023)
- Table 17. Global Floating Chlorine Dispenser Revenue by Company (2018-2023) (\$ Millions)
- Table 18. Global Floating Chlorine Dispenser Revenue Market Share by Company (2018-2023)
- Table 19. Global Floating Chlorine Dispenser Sale Price by Company (2018-2023) & (US\$/Unit)
- Table 20. Key Manufacturers Floating Chlorine Dispenser Producing Area Distribution and Sales Area
- Table 21. Players Floating Chlorine Dispenser Products Offered



- Table 22. Floating Chlorine Dispenser Concentration Ratio (CR3, CR5 and CR10) & (2018-2023)
- Table 23. New Products and Potential Entrants
- Table 24. Mergers & Acquisitions, Expansion
- Table 25. Global Floating Chlorine Dispenser Sales by Geographic Region (2018-2023) & (K Units)
- Table 26. Global Floating Chlorine Dispenser Sales Market Share Geographic Region (2018-2023)
- Table 27. Global Floating Chlorine Dispenser Revenue by Geographic Region (2018-2023) & (\$ millions)
- Table 28. Global Floating Chlorine Dispenser Revenue Market Share by Geographic Region (2018-2023)
- Table 29. Global Floating Chlorine Dispenser Sales by Country/Region (2018-2023) & (K Units)
- Table 30. Global Floating Chlorine Dispenser Sales Market Share by Country/Region (2018-2023)
- Table 31. Global Floating Chlorine Dispenser Revenue by Country/Region (2018-2023) & (\$ millions)
- Table 32. Global Floating Chlorine Dispenser Revenue Market Share by Country/Region (2018-2023)
- Table 33. Americas Floating Chlorine Dispenser Sales by Country (2018-2023) & (K Units)
- Table 34. Americas Floating Chlorine Dispenser Sales Market Share by Country (2018-2023)
- Table 35. Americas Floating Chlorine Dispenser Revenue by Country (2018-2023) & (\$ Millions)
- Table 36. Americas Floating Chlorine Dispenser Revenue Market Share by Country (2018-2023)
- Table 37. Americas Floating Chlorine Dispenser Sales by Type (2018-2023) & (K Units)
- Table 38. Americas Floating Chlorine Dispenser Sales by Application (2018-2023) & (K Units)
- Table 39. APAC Floating Chlorine Dispenser Sales by Region (2018-2023) & (K Units)
- Table 40. APAC Floating Chlorine Dispenser Sales Market Share by Region (2018-2023)
- Table 41. APAC Floating Chlorine Dispenser Revenue by Region (2018-2023) & (\$ Millions)
- Table 42. APAC Floating Chlorine Dispenser Revenue Market Share by Region (2018-2023)
- Table 43. APAC Floating Chlorine Dispenser Sales by Type (2018-2023) & (K Units)



- Table 44. APAC Floating Chlorine Dispenser Sales by Application (2018-2023) & (K Units)
- Table 45. Europe Floating Chlorine Dispenser Sales by Country (2018-2023) & (K Units)
- Table 46. Europe Floating Chlorine Dispenser Sales Market Share by Country (2018-2023)
- Table 47. Europe Floating Chlorine Dispenser Revenue by Country (2018-2023) & (\$ Millions)
- Table 48. Europe Floating Chlorine Dispenser Revenue Market Share by Country (2018-2023)
- Table 49. Europe Floating Chlorine Dispenser Sales by Type (2018-2023) & (K Units)
- Table 50. Europe Floating Chlorine Dispenser Sales by Application (2018-2023) & (K Units)
- Table 51. Middle East & Africa Floating Chlorine Dispenser Sales by Country (2018-2023) & (K Units)
- Table 52. Middle East & Africa Floating Chlorine Dispenser Sales Market Share by Country (2018-2023)
- Table 53. Middle East & Africa Floating Chlorine Dispenser Revenue by Country (2018-2023) & (\$ Millions)
- Table 54. Middle East & Africa Floating Chlorine Dispenser Revenue Market Share by Country (2018-2023)
- Table 55. Middle East & Africa Floating Chlorine Dispenser Sales by Type (2018-2023) & (K Units)
- Table 56. Middle East & Africa Floating Chlorine Dispenser Sales by Application (2018-2023) & (K Units)
- Table 57. Key Market Drivers & Growth Opportunities of Floating Chlorine Dispenser
- Table 58. Key Market Challenges & Risks of Floating Chlorine Dispenser
- Table 59. Key Industry Trends of Floating Chlorine Dispenser
- Table 60. Floating Chlorine Dispenser Raw Material
- Table 61. Key Suppliers of Raw Materials
- Table 62. Floating Chlorine Dispenser Distributors List
- Table 63. Floating Chlorine Dispenser Customer List
- Table 64. Global Floating Chlorine Dispenser Sales Forecast by Region (2024-2029) & (K Units)
- Table 65. Global Floating Chlorine Dispenser Revenue Forecast by Region (2024-2029) & (\$ millions)
- Table 66. Americas Floating Chlorine Dispenser Sales Forecast by Country (2024-2029) & (K Units)
- Table 67. Americas Floating Chlorine Dispenser Revenue Forecast by Country



(2024-2029) & (\$ millions)

Table 68. APAC Floating Chlorine Dispenser Sales Forecast by Region (2024-2029) & (K Units)

Table 69. APAC Floating Chlorine Dispenser Revenue Forecast by Region (2024-2029) & (\$ millions)

Table 70. Europe Floating Chlorine Dispenser Sales Forecast by Country (2024-2029) & (K Units)

Table 71. Europe Floating Chlorine Dispenser Revenue Forecast by Country (2024-2029) & (\$ millions)

Table 72. Middle East & Africa Floating Chlorine Dispenser Sales Forecast by Country (2024-2029) & (K Units)

Table 73. Middle East & Africa Floating Chlorine Dispenser Revenue Forecast by Country (2024-2029) & (\$ millions)

Table 74. Global Floating Chlorine Dispenser Sales Forecast by Type (2024-2029) & (K Units)

Table 75. Global Floating Chlorine Dispenser Revenue Forecast by Type (2024-2029) & (\$ Millions)

Table 76. Global Floating Chlorine Dispenser Sales Forecast by Application (2024-2029) & (K Units)

Table 77. Global Floating Chlorine Dispenser Revenue Forecast by Application (2024-2029) & (\$ Millions)

Table 78. Swimline Basic Information, Floating Chlorine Dispenser Manufacturing Base, Sales Area and Its Competitors

Table 79. Swimline Floating Chlorine Dispenser Product Portfolios and Specifications

Table 80. Swimline Floating Chlorine Dispenser Sales (K Units), Revenue (\$ Million),

Price (US\$/Unit) and Gross Margin (2018-2023)

Table 81. Swimline Main Business

Table 82. Swimline Latest Developments

Table 83. Aquabeacon Basic Information, Floating Chlorine Dispenser Manufacturing Base, Sales Area and Its Competitors

Table 84. Aquabeacon Floating Chlorine Dispenser Product Portfolios and Specifications

Table 85. Aquabeacon Floating Chlorine Dispenser Sales (K Units), Revenue (\$ Million), Price (US\$/Unit) and Gross Margin (2018-2023)

Table 86. Aquabeacon Main Business

Table 87. Aquabeacon Latest Developments

Table 88. Emaux Basic Information, Floating Chlorine Dispenser Manufacturing Base, Sales Area and Its Competitors

Table 89. Emaux Floating Chlorine Dispenser Product Portfolios and Specifications



Table 90. Emaux Floating Chlorine Dispenser Sales (K Units), Revenue (\$ Million),

Price (US\$/Unit) and Gross Margin (2018-2023)

Table 91. Emaux Main Business

Table 92. Emaux Latest Developments

Table 93. WAVE SPA Basic Information, Floating Chlorine Dispenser Manufacturing

Base, Sales Area and Its Competitors

Table 94. WAVE SPA Floating Chlorine Dispenser Product Portfolios and Specifications

Table 95. WAVE SPA Floating Chlorine Dispenser Sales (K Units), Revenue (\$ Million),

Price (US\$/Unit) and Gross Margin (2018-2023)

Table 96. WAVE SPA Main Business

Table 97. WAVE SPA Latest Developments

Table 98. POOLWHALE Basic Information, Floating Chlorine Dispenser Manufacturing

Base, Sales Area and Its Competitors

Table 99. POOLWHALE Floating Chlorine Dispenser Product Portfolios and

Specifications

Table 100. POOLWHALE Floating Chlorine Dispenser Sales (K Units), Revenue (\$

Million), Price (US\$/Unit) and Gross Margin (2018-2023)

Table 101. POOLWHALE Main Business

Table 102. POOLWHALE Latest Developments

Table 103. Pearl Pool Basic Information, Floating Chlorine Dispenser Manufacturing

Base, Sales Area and Its Competitors

Table 104. Pearl Pool Floating Chlorine Dispenser Product Portfolios and Specifications

Table 105. Pearl Pool Floating Chlorine Dispenser Sales (K Units), Revenue (\$ Million),

Price (US\$/Unit) and Gross Margin (2018-2023)

Table 106. Pearl Pool Main Business

Table 107. Pearl Pool Latest Developments

Table 108. Baltresto Basic Information, Floating Chlorine Dispenser Manufacturing

Base, Sales Area and Its Competitors

Table 109. Baltresto Floating Chlorine Dispenser Product Portfolios and Specifications

Table 110. Baltresto Floating Chlorine Dispenser Sales (K Units), Revenue (\$ Million),

Price (US\$/Unit) and Gross Margin (2018-2023)

Table 111. Baltresto Main Business

Table 112. Baltresto Latest Developments

Table 113. Poolking Basic Information, Floating Chlorine Dispenser Manufacturing

Base, Sales Area and Its Competitors

Table 114. Poolking Floating Chlorine Dispenser Product Portfolios and Specifications

Table 115. Poolking Floating Chlorine Dispenser Sales (K Units), Revenue (\$ Million),

Price (US\$/Unit) and Gross Margin (2018-2023)

Table 116. Poolking Main Business



Table 117. Poolking Latest Developments

Table 118. Poolmaster Basic Information, Floating Chlorine Dispenser Manufacturing

Base, Sales Area and Its Competitors

Table 119. Poolmaster Floating Chlorine Dispenser Product Portfolios and Specifications

Table 120. Poolmaster Floating Chlorine Dispenser Sales (K Units), Revenue (\$

Million), Price (US\$/Unit) and Gross Margin (2018-2023)

Table 121. Poolmaster Main Business

Table 122. Poolmaster Latest Developments

Table 123. Cixi Chunhui Plastic Electric Appliance Basic Information, Floating Chlorine

Dispenser Manufacturing Base, Sales Area and Its Competitors

Table 124. Cixi Chunhui Plastic Electric Appliance Floating Chlorine Dispenser Product

Portfolios and Specifications

Table 125. Cixi Chunhui Plastic Electric Appliance Floating Chlorine Dispenser Sales (K

Units), Revenue (\$ Million), Price (US\$/Unit) and Gross Margin (2018-2023)

Table 126. Cixi Chunhui Plastic Electric Appliance Main Business

Table 127. Cixi Chunhui Plastic Electric Appliance Latest Developments



List Of Figures

LIST OF FIGURES

- Figure 1. Picture of Floating Chlorine Dispenser
- Figure 2. Floating Chlorine Dispenser Report Years Considered
- Figure 3. Research Objectives
- Figure 4. Research Methodology
- Figure 5. Research Process and Data Source
- Figure 6. Global Floating Chlorine Dispenser Sales Growth Rate 2018-2029 (K Units)
- Figure 7. Global Floating Chlorine Dispenser Revenue Growth Rate 2018-2029 (\$ Millions)
- Figure 8. Floating Chlorine Dispenser Sales by Region (2018, 2022 & 2029) & (\$ Millions)
- Figure 9. Product Picture of Low Capacity
- Figure 10. Product Picture of High Capacity
- Figure 11. Global Floating Chlorine Dispenser Sales Market Share by Type in 2022
- Figure 12. Global Floating Chlorine Dispenser Revenue Market Share by Type (2018-2023)
- Figure 13. Floating Chlorine Dispenser Consumed in Commercial
- Figure 14. Global Floating Chlorine Dispenser Market: Commercial (2018-2023) & (K Units)
- Figure 15. Floating Chlorine Dispenser Consumed in Residential
- Figure 16. Global Floating Chlorine Dispenser Market: Residential (2018-2023) & (K Units)
- Figure 17. Global Floating Chlorine Dispenser Sales Market Share by Application (2022)
- Figure 18. Global Floating Chlorine Dispenser Revenue Market Share by Application in 2022
- Figure 19. Floating Chlorine Dispenser Sales Market by Company in 2022 (K Units)
- Figure 20. Global Floating Chlorine Dispenser Sales Market Share by Company in 2022
- Figure 21. Floating Chlorine Dispenser Revenue Market by Company in 2022 (\$ Million)
- Figure 22. Global Floating Chlorine Dispenser Revenue Market Share by Company in 2022
- Figure 23. Global Floating Chlorine Dispenser Sales Market Share by Geographic Region (2018-2023)
- Figure 24. Global Floating Chlorine Dispenser Revenue Market Share by Geographic Region in 2022
- Figure 25. Americas Floating Chlorine Dispenser Sales 2018-2023 (K Units)



- Figure 26. Americas Floating Chlorine Dispenser Revenue 2018-2023 (\$ Millions)
- Figure 27. APAC Floating Chlorine Dispenser Sales 2018-2023 (K Units)
- Figure 28. APAC Floating Chlorine Dispenser Revenue 2018-2023 (\$ Millions)
- Figure 29. Europe Floating Chlorine Dispenser Sales 2018-2023 (K Units)
- Figure 30. Europe Floating Chlorine Dispenser Revenue 2018-2023 (\$ Millions)
- Figure 31. Middle East & Africa Floating Chlorine Dispenser Sales 2018-2023 (K Units)
- Figure 32. Middle East & Africa Floating Chlorine Dispenser Revenue 2018-2023 (\$ Millions)
- Figure 33. Americas Floating Chlorine Dispenser Sales Market Share by Country in 2022
- Figure 34. Americas Floating Chlorine Dispenser Revenue Market Share by Country in 2022
- Figure 35. Americas Floating Chlorine Dispenser Sales Market Share by Type (2018-2023)
- Figure 36. Americas Floating Chlorine Dispenser Sales Market Share by Application (2018-2023)
- Figure 37. United States Floating Chlorine Dispenser Revenue Growth 2018-2023 (\$ Millions)
- Figure 38. Canada Floating Chlorine Dispenser Revenue Growth 2018-2023 (\$ Millions)
- Figure 39. Mexico Floating Chlorine Dispenser Revenue Growth 2018-2023 (\$ Millions)
- Figure 40. Brazil Floating Chlorine Dispenser Revenue Growth 2018-2023 (\$ Millions)
- Figure 41. APAC Floating Chlorine Dispenser Sales Market Share by Region in 2022
- Figure 42. APAC Floating Chlorine Dispenser Revenue Market Share by Regions in 2022
- Figure 43. APAC Floating Chlorine Dispenser Sales Market Share by Type (2018-2023)
- Figure 44. APAC Floating Chlorine Dispenser Sales Market Share by Application (2018-2023)
- Figure 45. China Floating Chlorine Dispenser Revenue Growth 2018-2023 (\$ Millions)
- Figure 46. Japan Floating Chlorine Dispenser Revenue Growth 2018-2023 (\$ Millions)
- Figure 47. South Korea Floating Chlorine Dispenser Revenue Growth 2018-2023 (\$ Millions)
- Figure 48. Southeast Asia Floating Chlorine Dispenser Revenue Growth 2018-2023 (\$ Millions)
- Figure 49. India Floating Chlorine Dispenser Revenue Growth 2018-2023 (\$ Millions)
- Figure 50. Australia Floating Chlorine Dispenser Revenue Growth 2018-2023 (\$ Millions)
- Figure 51. China Taiwan Floating Chlorine Dispenser Revenue Growth 2018-2023 (\$ Millions)
- Figure 52. Europe Floating Chlorine Dispenser Sales Market Share by Country in 2022



- Figure 53. Europe Floating Chlorine Dispenser Revenue Market Share by Country in 2022
- Figure 54. Europe Floating Chlorine Dispenser Sales Market Share by Type (2018-2023)
- Figure 55. Europe Floating Chlorine Dispenser Sales Market Share by Application (2018-2023)
- Figure 56. Germany Floating Chlorine Dispenser Revenue Growth 2018-2023 (\$ Millions)
- Figure 57. France Floating Chlorine Dispenser Revenue Growth 2018-2023 (\$ Millions)
- Figure 58. UK Floating Chlorine Dispenser Revenue Growth 2018-2023 (\$ Millions)
- Figure 59. Italy Floating Chlorine Dispenser Revenue Growth 2018-2023 (\$ Millions)
- Figure 60. Russia Floating Chlorine Dispenser Revenue Growth 2018-2023 (\$ Millions)
- Figure 61. Middle East & Africa Floating Chlorine Dispenser Sales Market Share by Country in 2022
- Figure 62. Middle East & Africa Floating Chlorine Dispenser Revenue Market Share by Country in 2022
- Figure 63. Middle East & Africa Floating Chlorine Dispenser Sales Market Share by Type (2018-2023)
- Figure 64. Middle East & Africa Floating Chlorine Dispenser Sales Market Share by Application (2018-2023)
- Figure 65. Egypt Floating Chlorine Dispenser Revenue Growth 2018-2023 (\$ Millions)
- Figure 66. South Africa Floating Chlorine Dispenser Revenue Growth 2018-2023 (\$ Millions)
- Figure 67. Israel Floating Chlorine Dispenser Revenue Growth 2018-2023 (\$ Millions)
- Figure 68. Turkey Floating Chlorine Dispenser Revenue Growth 2018-2023 (\$ Millions)
- Figure 69. GCC Country Floating Chlorine Dispenser Revenue Growth 2018-2023 (\$ Millions)
- Figure 70. Manufacturing Cost Structure Analysis of Floating Chlorine Dispenser in 2022
- Figure 71. Manufacturing Process Analysis of Floating Chlorine Dispenser
- Figure 72. Industry Chain Structure of Floating Chlorine Dispenser
- Figure 73. Channels of Distribution
- Figure 74. Global Floating Chlorine Dispenser Sales Market Forecast by Region (2024-2029)
- Figure 75. Global Floating Chlorine Dispenser Revenue Market Share Forecast by Region (2024-2029)
- Figure 76. Global Floating Chlorine Dispenser Sales Market Share Forecast by Type (2024-2029)
- Figure 77. Global Floating Chlorine Dispenser Revenue Market Share Forecast by Type



(2024-2029)

Figure 78. Global Floating Chlorine Dispenser Sales Market Share Forecast by Application (2024-2029)

Figure 79. Global Floating Chlorine Dispenser Revenue Market Share Forecast by Application (2024-2029)



I would like to order

Product name: Global Floating Chlorine Dispenser Market Growth 2023-2029

Product link: https://marketpublishers.com/r/G5025EC6B4CDEN.html

Price: US\$ 3,660.00 (Single User License / Electronic Delivery)

If you want to order Corporate License or Hard Copy, please, contact our Customer

Service:

info@marketpublishers.com

Payment

To pay by Credit Card (Visa, MasterCard, American Express, PayPal), please, click button on product page https://marketpublishers.com/r/G5025EC6B4CDEN.html

To pay by Wire Transfer, please, fill in your contact details in the form below:

First name:	
Last name:	
Email:	
Company:	
Address:	
City:	
Zip code:	
Country:	
Tel:	
Fax:	
Your message:	
	**All fields are required
	Custumer signature

Please, note that by ordering from marketpublishers.com you are agreeing to our Terms & Conditions at https://marketpublishers.com/docs/terms.html

To place an order via fax simply print this form, fill in the information below and fax the completed form to +44 20 7900 3970