

Global Flight Simulator Projector Market Growth 2024-2030

https://marketpublishers.com/r/GB453839B0D5EN.html

Date: June 2024

Pages: 115

Price: US\$ 3,660.00 (Single User License)

ID: GB453839B0D5EN

Abstracts

The report requires updating with new data and is sent in 48 hours after order is placed.

According to our LPI (LP Information) latest study, the global Flight Simulator Projector market size was valued at US\$ million in 2023. With growing demand in downstream market, the Flight Simulator Projector is forecast to a readjusted size of US\$ million by 2030 with a CAGR of % during review period.

The research report highlights the growth potential of the global Flight Simulator Projector market. Flight Simulator Projector are expected to show stable growth in the future market. However, product differentiation, reducing costs, and supply chain optimization remain crucial for the widespread adoption of Flight Simulator Projector. Market players need to invest in research and development, forge strategic partnerships, and align their offerings with evolving consumer preferences to capitalize on the immense opportunities presented by the Flight Simulator Projector market.

Key Features:

The report on Flight Simulator Projector market reflects various aspects and provide valuable insights into the industry.

Market Size and Growth: The research report provide an overview of the current size and growth of the Flight Simulator Projector market. It may include historical data, market segmentation by Type (e.g., Laser LCoS, LED), and regional breakdowns.

Market Drivers and Challenges: The report can identify and analyse the factors driving the growth of the Flight Simulator Projector market, such as government regulations,



environmental concerns, technological advancements, and changing consumer preferences. It can also highlight the challenges faced by the industry, including infrastructure limitations, range anxiety, and high upfront costs.

Competitive Landscape: The research report provides analysis of the competitive landscape within the Flight Simulator Projector market. It includes profiles of key players, their market share, strategies, and product offerings. The report can also highlight emerging players and their potential impact on the market.

Technological Developments: The research report can delve into the latest technological developments in the Flight Simulator Projector industry. This include advancements in Flight Simulator Projector technology, Flight Simulator Projector new entrants, Flight Simulator Projector new investment, and other innovations that are shaping the future of Flight Simulator Projector.

Downstream Procumbent Preference: The report can shed light on customer procumbent behaviour and adoption trends in the Flight Simulator Projector market. It includes factors influencing customer 'purchasing decisions, preferences for Flight Simulator Projector product.

Government Policies and Incentives: The research report analyse the impact of government policies and incentives on the Flight Simulator Projector market. This may include an assessment of regulatory frameworks, subsidies, tax incentives, and other measures aimed at promoting Flight Simulator Projector market. The report also evaluates the effectiveness of these policies in driving market growth.

Environmental Impact and Sustainability: The research report assess the environmental impact and sustainability aspects of the Flight Simulator Projector market.

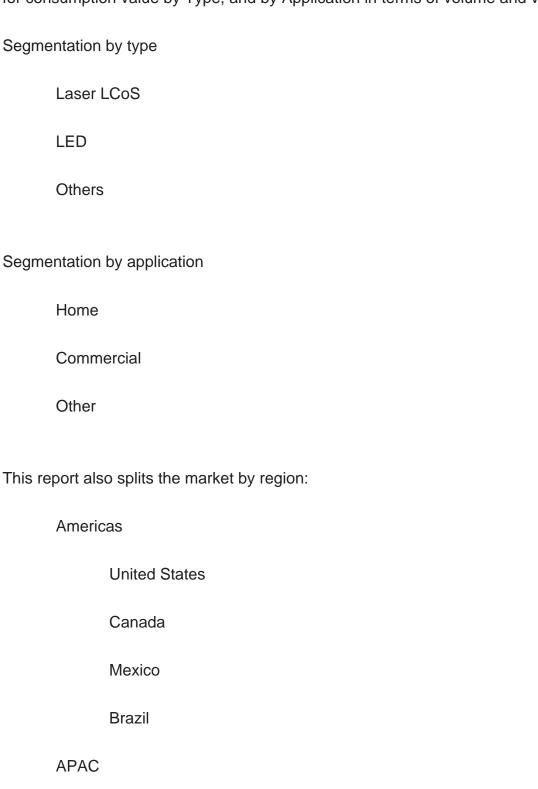
Market Forecasts and Future Outlook: Based on the analysis conducted, the research report provide market forecasts and outlook for the Flight Simulator Projector industry. This includes projections of market size, growth rates, regional trends, and predictions on technological advancements and policy developments.

Recommendations and Opportunities: The report conclude with recommendations for industry stakeholders, policymakers, and investors. It highlights potential opportunities for market players to capitalize on emerging trends, overcome challenges, and contribute to the growth and development of the Flight Simulator Projector market.



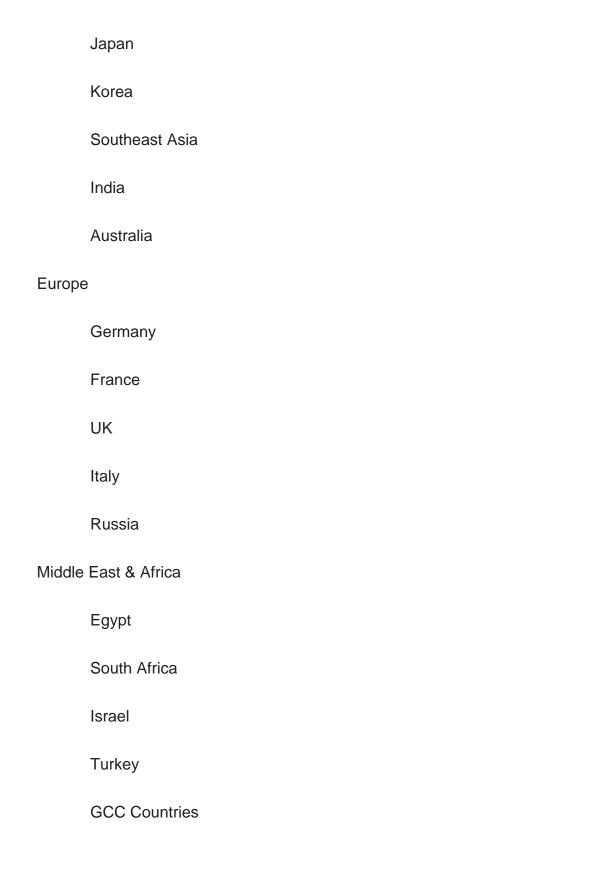
Market Segmentation:

Flight Simulator Projector market is split by Type and by Application. For the period 2019-2030, the growth among segments provides accurate calculations and forecasts for consumption value by Type, and by Application in terms of volume and value.



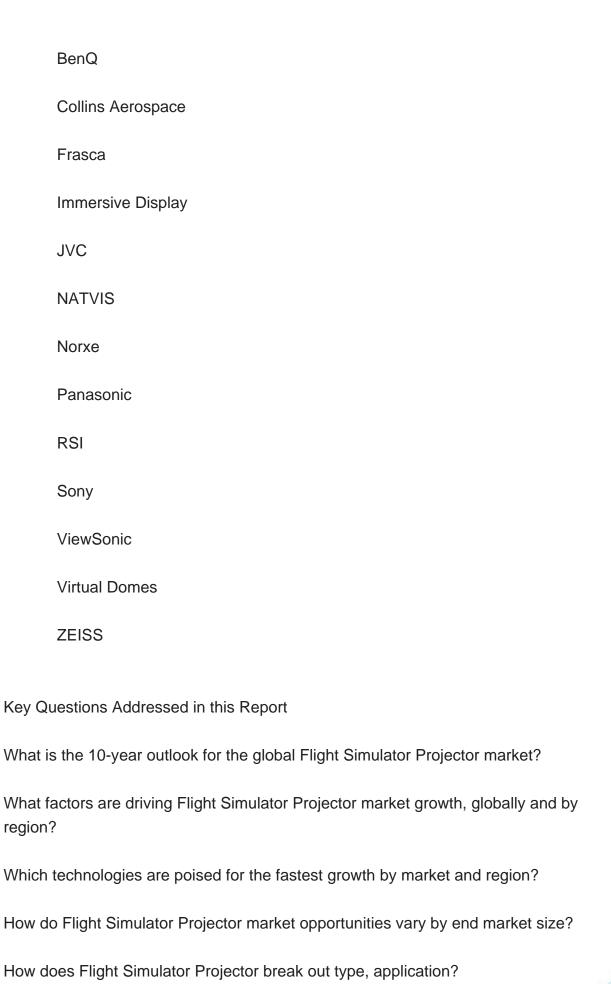
China





The below companies that are profiled have been selected based on inputs gathered from primary experts and analyzing the company's coverage, product portfolio, its market penetration.







Contents

1 SCOPE OF THE REPORT

- 1.1 Market Introduction
- 1.2 Years Considered
- 1.3 Research Objectives
- 1.4 Market Research Methodology
- 1.5 Research Process and Data Source
- 1.6 Economic Indicators
- 1.7 Currency Considered
- 1.8 Market Estimation Caveats

2 EXECUTIVE SUMMARY

- 2.1 World Market Overview
 - 2.1.1 Global Flight Simulator Projector Annual Sales 2019-2030
- 2.1.2 World Current & Future Analysis for Flight Simulator Projector by Geographic Region, 2019, 2023 & 2030
- 2.1.3 World Current & Future Analysis for Flight Simulator Projector by Country/Region, 2019, 2023 & 2030
- 2.2 Flight Simulator Projector Segment by Type
 - 2.2.1 Laser LCoS
 - 2.2.2 LED
 - 2.2.3 Others
- 2.3 Flight Simulator Projector Sales by Type
 - 2.3.1 Global Flight Simulator Projector Sales Market Share by Type (2019-2024)
- 2.3.2 Global Flight Simulator Projector Revenue and Market Share by Type (2019-2024)
 - 2.3.3 Global Flight Simulator Projector Sale Price by Type (2019-2024)
- 2.4 Flight Simulator Projector Segment by Application
 - 2.4.1 Home
 - 2.4.2 Commercial
 - 2.4.3 Other
- 2.5 Flight Simulator Projector Sales by Application
 - 2.5.1 Global Flight Simulator Projector Sale Market Share by Application (2019-2024)
- 2.5.2 Global Flight Simulator Projector Revenue and Market Share by Application (2019-2024)
 - 2.5.3 Global Flight Simulator Projector Sale Price by Application (2019-2024)



3 GLOBAL FLIGHT SIMULATOR PROJECTOR BY COMPANY

- 3.1 Global Flight Simulator Projector Breakdown Data by Company
 - 3.1.1 Global Flight Simulator Projector Annual Sales by Company (2019-2024)
 - 3.1.2 Global Flight Simulator Projector Sales Market Share by Company (2019-2024)
- 3.2 Global Flight Simulator Projector Annual Revenue by Company (2019-2024)
 - 3.2.1 Global Flight Simulator Projector Revenue by Company (2019-2024)
- 3.2.2 Global Flight Simulator Projector Revenue Market Share by Company (2019-2024)
- 3.3 Global Flight Simulator Projector Sale Price by Company
- 3.4 Key Manufacturers Flight Simulator Projector Producing Area Distribution, Sales Area, Product Type
 - 3.4.1 Key Manufacturers Flight Simulator Projector Product Location Distribution
 - 3.4.2 Players Flight Simulator Projector Products Offered
- 3.5 Market Concentration Rate Analysis
 - 3.5.1 Competition Landscape Analysis
 - 3.5.2 Concentration Ratio (CR3, CR5 and CR10) & (2019-2024)
- 3.6 New Products and Potential Entrants
- 3.7 Mergers & Acquisitions, Expansion

4 WORLD HISTORIC REVIEW FOR FLIGHT SIMULATOR PROJECTOR BY GEOGRAPHIC REGION

- 4.1 World Historic Flight Simulator Projector Market Size by Geographic Region (2019-2024)
- 4.1.1 Global Flight Simulator Projector Annual Sales by Geographic Region (2019-2024)
- 4.1.2 Global Flight Simulator Projector Annual Revenue by Geographic Region (2019-2024)
- 4.2 World Historic Flight Simulator Projector Market Size by Country/Region (2019-2024)
 - 4.2.1 Global Flight Simulator Projector Annual Sales by Country/Region (2019-2024)
- 4.2.2 Global Flight Simulator Projector Annual Revenue by Country/Region (2019-2024)
- 4.3 Americas Flight Simulator Projector Sales Growth
- 4.4 APAC Flight Simulator Projector Sales Growth
- 4.5 Europe Flight Simulator Projector Sales Growth
- 4.6 Middle East & Africa Flight Simulator Projector Sales Growth



5 AMERICAS

- 5.1 Americas Flight Simulator Projector Sales by Country
 - 5.1.1 Americas Flight Simulator Projector Sales by Country (2019-2024)
 - 5.1.2 Americas Flight Simulator Projector Revenue by Country (2019-2024)
- 5.2 Americas Flight Simulator Projector Sales by Type
- 5.3 Americas Flight Simulator Projector Sales by Application
- 5.4 United States
- 5.5 Canada
- 5.6 Mexico
- 5.7 Brazil

6 APAC

- 6.1 APAC Flight Simulator Projector Sales by Region
 - 6.1.1 APAC Flight Simulator Projector Sales by Region (2019-2024)
 - 6.1.2 APAC Flight Simulator Projector Revenue by Region (2019-2024)
- 6.2 APAC Flight Simulator Projector Sales by Type
- 6.3 APAC Flight Simulator Projector Sales by Application
- 6.4 China
- 6.5 Japan
- 6.6 South Korea
- 6.7 Southeast Asia
- 6.8 India
- 6.9 Australia
- 6.10 China Taiwan

7 EUROPE

- 7.1 Europe Flight Simulator Projector by Country
 - 7.1.1 Europe Flight Simulator Projector Sales by Country (2019-2024)
 - 7.1.2 Europe Flight Simulator Projector Revenue by Country (2019-2024)
- 7.2 Europe Flight Simulator Projector Sales by Type
- 7.3 Europe Flight Simulator Projector Sales by Application
- 7.4 Germany
- 7.5 France
- 7.6 UK
- 7.7 Italy



7.8 Russia

8 MIDDLE EAST & AFRICA

- 8.1 Middle East & Africa Flight Simulator Projector by Country
 - 8.1.1 Middle East & Africa Flight Simulator Projector Sales by Country (2019-2024)
- 8.1.2 Middle East & Africa Flight Simulator Projector Revenue by Country (2019-2024)
- 8.2 Middle East & Africa Flight Simulator Projector Sales by Type
- 8.3 Middle East & Africa Flight Simulator Projector Sales by Application
- 8.4 Egypt
- 8.5 South Africa
- 8.6 Israel
- 8.7 Turkey
- 8.8 GCC Countries

9 MARKET DRIVERS, CHALLENGES AND TRENDS

- 9.1 Market Drivers & Growth Opportunities
- 9.2 Market Challenges & Risks
- 9.3 Industry Trends

10 MANUFACTURING COST STRUCTURE ANALYSIS

- 10.1 Raw Material and Suppliers
- 10.2 Manufacturing Cost Structure Analysis of Flight Simulator Projector
- 10.3 Manufacturing Process Analysis of Flight Simulator Projector
- 10.4 Industry Chain Structure of Flight Simulator Projector

11 MARKETING, DISTRIBUTORS AND CUSTOMER

- 11.1 Sales Channel
 - 11.1.1 Direct Channels
 - 11.1.2 Indirect Channels
- 11.2 Flight Simulator Projector Distributors
- 11.3 Flight Simulator Projector Customer

12 WORLD FORECAST REVIEW FOR FLIGHT SIMULATOR PROJECTOR BY GEOGRAPHIC REGION



- 12.1 Global Flight Simulator Projector Market Size Forecast by Region
 - 12.1.1 Global Flight Simulator Projector Forecast by Region (2025-2030)
- 12.1.2 Global Flight Simulator Projector Annual Revenue Forecast by Region (2025-2030)
- 12.2 Americas Forecast by Country
- 12.3 APAC Forecast by Region
- 12.4 Europe Forecast by Country
- 12.5 Middle East & Africa Forecast by Country
- 12.6 Global Flight Simulator Projector Forecast by Type
- 12.7 Global Flight Simulator Projector Forecast by Application

13 KEY PLAYERS ANALYSIS

- 13.1 BenQ
 - 13.1.1 BenQ Company Information
- 13.1.2 BenQ Flight Simulator Projector Product Portfolios and Specifications
- 13.1.3 BenQ Flight Simulator Projector Sales, Revenue, Price and Gross Margin (2019-2024)
- 13.1.4 BenQ Main Business Overview
- 13.1.5 BenQ Latest Developments
- 13.2 Collins Aerospace
 - 13.2.1 Collins Aerospace Company Information
 - 13.2.2 Collins Aerospace Flight Simulator Projector Product Portfolios and

Specifications

- 13.2.3 Collins Aerospace Flight Simulator Projector Sales, Revenue, Price and Gross Margin (2019-2024)
 - 13.2.4 Collins Aerospace Main Business Overview
 - 13.2.5 Collins Aerospace Latest Developments
- 13.3 Frasca
 - 13.3.1 Frasca Company Information
 - 13.3.2 Frasca Flight Simulator Projector Product Portfolios and Specifications
- 13.3.3 Frasca Flight Simulator Projector Sales, Revenue, Price and Gross Margin (2019-2024)
 - 13.3.4 Frasca Main Business Overview
 - 13.3.5 Frasca Latest Developments
- 13.4 Immersive Display
 - 13.4.1 Immersive Display Company Information
- 13.4.2 Immersive Display Flight Simulator Projector Product Portfolios and Specifications



- 13.4.3 Immersive Display Flight Simulator Projector Sales, Revenue, Price and Gross Margin (2019-2024)
 - 13.4.4 Immersive Display Main Business Overview
 - 13.4.5 Immersive Display Latest Developments
- 13.5 JVC
- 13.5.1 JVC Company Information
- 13.5.2 JVC Flight Simulator Projector Product Portfolios and Specifications
- 13.5.3 JVC Flight Simulator Projector Sales, Revenue, Price and Gross Margin (2019-2024)
 - 13.5.4 JVC Main Business Overview
 - 13.5.5 JVC Latest Developments
- **13.6 NATVIS**
 - 13.6.1 NATVIS Company Information
 - 13.6.2 NATVIS Flight Simulator Projector Product Portfolios and Specifications
- 13.6.3 NATVIS Flight Simulator Projector Sales, Revenue, Price and Gross Margin (2019-2024)
 - 13.6.4 NATVIS Main Business Overview
 - 13.6.5 NATVIS Latest Developments
- 13.7 Norxe
 - 13.7.1 Norxe Company Information
 - 13.7.2 Norxe Flight Simulator Projector Product Portfolios and Specifications
- 13.7.3 Norxe Flight Simulator Projector Sales, Revenue, Price and Gross Margin (2019-2024)
 - 13.7.4 Norxe Main Business Overview
 - 13.7.5 Norxe Latest Developments
- 13.8 Panasonic
 - 13.8.1 Panasonic Company Information
 - 13.8.2 Panasonic Flight Simulator Projector Product Portfolios and Specifications
- 13.8.3 Panasonic Flight Simulator Projector Sales, Revenue, Price and Gross Margin (2019-2024)
 - 13.8.4 Panasonic Main Business Overview
 - 13.8.5 Panasonic Latest Developments
- 13.9 RSI
 - 13.9.1 RSI Company Information
 - 13.9.2 RSI Flight Simulator Projector Product Portfolios and Specifications
- 13.9.3 RSI Flight Simulator Projector Sales, Revenue, Price and Gross Margin (2019-2024)
 - 13.9.4 RSI Main Business Overview
 - 13.9.5 RSI Latest Developments



- 13.10 Sony
 - 13.10.1 Sony Company Information
 - 13.10.2 Sony Flight Simulator Projector Product Portfolios and Specifications
- 13.10.3 Sony Flight Simulator Projector Sales, Revenue, Price and Gross Margin (2019-2024)
 - 13.10.4 Sony Main Business Overview
 - 13.10.5 Sony Latest Developments
- 13.11 ViewSonic
 - 13.11.1 ViewSonic Company Information
 - 13.11.2 ViewSonic Flight Simulator Projector Product Portfolios and Specifications
- 13.11.3 ViewSonic Flight Simulator Projector Sales, Revenue, Price and Gross Margin (2019-2024)
 - 13.11.4 ViewSonic Main Business Overview
 - 13.11.5 ViewSonic Latest Developments
- 13.12 Virtual Domes
 - 13.12.1 Virtual Domes Company Information
 - 13.12.2 Virtual Domes Flight Simulator Projector Product Portfolios and Specifications
- 13.12.3 Virtual Domes Flight Simulator Projector Sales, Revenue, Price and Gross Margin (2019-2024)
 - 13.12.4 Virtual Domes Main Business Overview
 - 13.12.5 Virtual Domes Latest Developments
- 13.13 ZEISS
 - 13.13.1 ZEISS Company Information
- 13.13.2 ZEISS Flight Simulator Projector Product Portfolios and Specifications
- 13.13.3 ZEISS Flight Simulator Projector Sales, Revenue, Price and Gross Margin (2019-2024)
 - 13.13.4 ZEISS Main Business Overview
 - 13.13.5 ZEISS Latest Developments

14 RESEARCH FINDINGS AND CONCLUSION



List Of Tables

LIST OF TABLES

- Table 1. Flight Simulator Projector Annual Sales CAGR by Geographic Region (2019, 2023 & 2030) & (\$ millions)
- Table 2. Flight Simulator Projector Annual Sales CAGR by Country/Region (2019, 2023 & 2030) & (\$ millions)
- Table 3. Major Players of Laser LCoS
- Table 4. Major Players of LED
- Table 5. Major Players of Others
- Table 6. Global Flight Simulator Projector Sales by Type (2019-2024) & (K Units)
- Table 7. Global Flight Simulator Projector Sales Market Share by Type (2019-2024)
- Table 8. Global Flight Simulator Projector Revenue by Type (2019-2024) & (\$ million)
- Table 9. Global Flight Simulator Projector Revenue Market Share by Type (2019-2024)
- Table 10. Global Flight Simulator Projector Sale Price by Type (2019-2024) & (US\$/Unit)
- Table 11. Global Flight Simulator Projector Sales by Application (2019-2024) & (K Units)
- Table 12. Global Flight Simulator Projector Sales Market Share by Application (2019-2024)
- Table 13. Global Flight Simulator Projector Revenue by Application (2019-2024)
- Table 14. Global Flight Simulator Projector Revenue Market Share by Application (2019-2024)
- Table 15. Global Flight Simulator Projector Sale Price by Application (2019-2024) & (US\$/Unit)
- Table 16. Global Flight Simulator Projector Sales by Company (2019-2024) & (K Units)
- Table 17. Global Flight Simulator Projector Sales Market Share by Company (2019-2024)
- Table 18. Global Flight Simulator Projector Revenue by Company (2019-2024) (\$ Millions)
- Table 19. Global Flight Simulator Projector Revenue Market Share by Company (2019-2024)
- Table 20. Global Flight Simulator Projector Sale Price by Company (2019-2024) & (US\$/Unit)
- Table 21. Key Manufacturers Flight Simulator Projector Producing Area Distribution and Sales Area
- Table 22. Players Flight Simulator Projector Products Offered
- Table 23. Flight Simulator Projector Concentration Ratio (CR3, CR5 and CR10) & (2019-2024)



- Table 24. New Products and Potential Entrants
- Table 25. Mergers & Acquisitions, Expansion
- Table 26. Global Flight Simulator Projector Sales by Geographic Region (2019-2024) & (K Units)
- Table 27. Global Flight Simulator Projector Sales Market Share Geographic Region (2019-2024)
- Table 28. Global Flight Simulator Projector Revenue by Geographic Region (2019-2024) & (\$ millions)
- Table 29. Global Flight Simulator Projector Revenue Market Share by Geographic Region (2019-2024)
- Table 30. Global Flight Simulator Projector Sales by Country/Region (2019-2024) & (K Units)
- Table 31. Global Flight Simulator Projector Sales Market Share by Country/Region (2019-2024)
- Table 32. Global Flight Simulator Projector Revenue by Country/Region (2019-2024) & (\$ millions)
- Table 33. Global Flight Simulator Projector Revenue Market Share by Country/Region (2019-2024)
- Table 34. Americas Flight Simulator Projector Sales by Country (2019-2024) & (K Units)
- Table 35. Americas Flight Simulator Projector Sales Market Share by Country (2019-2024)
- Table 36. Americas Flight Simulator Projector Revenue by Country (2019-2024) & (\$ Millions)
- Table 37. Americas Flight Simulator Projector Revenue Market Share by Country (2019-2024)
- Table 38. Americas Flight Simulator Projector Sales by Type (2019-2024) & (K Units)
- Table 39. Americas Flight Simulator Projector Sales by Application (2019-2024) & (K Units)
- Table 40. APAC Flight Simulator Projector Sales by Region (2019-2024) & (K Units)
- Table 41. APAC Flight Simulator Projector Sales Market Share by Region (2019-2024)
- Table 42. APAC Flight Simulator Projector Revenue by Region (2019-2024) & (\$ Millions)
- Table 43. APAC Flight Simulator Projector Revenue Market Share by Region (2019-2024)
- Table 44. APAC Flight Simulator Projector Sales by Type (2019-2024) & (K Units)
- Table 45. APAC Flight Simulator Projector Sales by Application (2019-2024) & (K Units)
- Table 46. Europe Flight Simulator Projector Sales by Country (2019-2024) & (K Units)
- Table 47. Europe Flight Simulator Projector Sales Market Share by Country (2019-2024)



- Table 48. Europe Flight Simulator Projector Revenue by Country (2019-2024) & (\$ Millions)
- Table 49. Europe Flight Simulator Projector Revenue Market Share by Country (2019-2024)
- Table 50. Europe Flight Simulator Projector Sales by Type (2019-2024) & (K Units)
- Table 51. Europe Flight Simulator Projector Sales by Application (2019-2024) & (K Units)
- Table 52. Middle East & Africa Flight Simulator Projector Sales by Country (2019-2024) & (K Units)
- Table 53. Middle East & Africa Flight Simulator Projector Sales Market Share by Country (2019-2024)
- Table 54. Middle East & Africa Flight Simulator Projector Revenue by Country (2019-2024) & (\$ Millions)
- Table 55. Middle East & Africa Flight Simulator Projector Revenue Market Share by Country (2019-2024)
- Table 56. Middle East & Africa Flight Simulator Projector Sales by Type (2019-2024) & (K Units)
- Table 57. Middle East & Africa Flight Simulator Projector Sales by Application (2019-2024) & (K Units)
- Table 58. Key Market Drivers & Growth Opportunities of Flight Simulator Projector
- Table 59. Key Market Challenges & Risks of Flight Simulator Projector
- Table 60. Key Industry Trends of Flight Simulator Projector
- Table 61. Flight Simulator Projector Raw Material
- Table 62. Key Suppliers of Raw Materials
- Table 63. Flight Simulator Projector Distributors List
- Table 64. Flight Simulator Projector Customer List
- Table 65. Global Flight Simulator Projector Sales Forecast by Region (2025-2030) & (K Units)
- Table 66. Global Flight Simulator Projector Revenue Forecast by Region (2025-2030) & (\$ millions)
- Table 67. Americas Flight Simulator Projector Sales Forecast by Country (2025-2030) & (K Units)
- Table 68. Americas Flight Simulator Projector Revenue Forecast by Country (2025-2030) & (\$ millions)
- Table 69. APAC Flight Simulator Projector Sales Forecast by Region (2025-2030) & (K Units)
- Table 70. APAC Flight Simulator Projector Revenue Forecast by Region (2025-2030) & (\$ millions)
- Table 71. Europe Flight Simulator Projector Sales Forecast by Country (2025-2030) &



(K Units)

Table 72. Europe Flight Simulator Projector Revenue Forecast by Country (2025-2030) & (\$ millions)

Table 73. Middle East & Africa Flight Simulator Projector Sales Forecast by Country (2025-2030) & (K Units)

Table 74. Middle East & Africa Flight Simulator Projector Revenue Forecast by Country (2025-2030) & (\$ millions)

Table 75. Global Flight Simulator Projector Sales Forecast by Type (2025-2030) & (K Units)

Table 76. Global Flight Simulator Projector Revenue Forecast by Type (2025-2030) & (\$ Millions)

Table 77. Global Flight Simulator Projector Sales Forecast by Application (2025-2030) & (K Units)

Table 78. Global Flight Simulator Projector Revenue Forecast by Application (2025-2030) & (\$ Millions)

Table 79. BenQ Basic Information, Flight Simulator Projector Manufacturing Base, Sales Area and Its Competitors

Table 80. BenQ Flight Simulator Projector Product Portfolios and Specifications

Table 81. BenQ Flight Simulator Projector Sales (K Units), Revenue (\$ Million), Price (US\$/Unit) and Gross Margin (2019-2024)

Table 82. BenQ Main Business

Table 83. BenQ Latest Developments

Table 84. Collins Aerospace Basic Information, Flight Simulator Projector Manufacturing Base, Sales Area and Its Competitors

Table 85. Collins Aerospace Flight Simulator Projector Product Portfolios and Specifications

Table 86. Collins Aerospace Flight Simulator Projector Sales (K Units), Revenue (\$ Million), Price (US\$/Unit) and Gross Margin (2019-2024)

Table 87. Collins Aerospace Main Business

Table 88. Collins Aerospace Latest Developments

Table 89. Frasca Basic Information, Flight Simulator Projector Manufacturing Base,

Sales Area and Its Competitors

Table 90. Frasca Flight Simulator Projector Product Portfolios and Specifications

Table 91. Frasca Flight Simulator Projector Sales (K Units), Revenue (\$ Million), Price (US\$/Unit) and Gross Margin (2019-2024)

Table 92. Frasca Main Business

Table 93. Frasca Latest Developments

Table 94. Immersive Display Basic Information, Flight Simulator Projector Manufacturing Base, Sales Area and Its Competitors



Table 95. Immersive Display Flight Simulator Projector Product Portfolios and Specifications

Table 96. Immersive Display Flight Simulator Projector Sales (K Units), Revenue (\$ Million), Price (US\$/Unit) and Gross Margin (2019-2024)

Table 97. Immersive Display Main Business

Table 98. Immersive Display Latest Developments

Table 99. JVC Basic Information, Flight Simulator Projector Manufacturing Base, Sales Area and Its Competitors

Table 100. JVC Flight Simulator Projector Product Portfolios and Specifications

Table 101. JVC Flight Simulator Projector Sales (K Units), Revenue (\$ Million), Price (US\$/Unit) and Gross Margin (2019-2024)

Table 102. JVC Main Business

Table 103. JVC Latest Developments

Table 104. NATVIS Basic Information, Flight Simulator Projector Manufacturing Base, Sales Area and Its Competitors

Table 105. NATVIS Flight Simulator Projector Product Portfolios and Specifications

Table 106. NATVIS Flight Simulator Projector Sales (K Units), Revenue (\$ Million),

Price (US\$/Unit) and Gross Margin (2019-2024)

Table 107. NATVIS Main Business

Table 108. NATVIS Latest Developments

Table 109. Norxe Basic Information, Flight Simulator Projector Manufacturing Base,

Sales Area and Its Competitors

Table 110. Norxe Flight Simulator Projector Product Portfolios and Specifications

Table 111. Norxe Flight Simulator Projector Sales (K Units), Revenue (\$ Million), Price (US\$/Unit) and Gross Margin (2019-2024)

Table 112. Norxe Main Business

Table 113. Norxe Latest Developments

Table 114. Panasonic Basic Information, Flight Simulator Projector Manufacturing Base,

Sales Area and Its Competitors

Table 115. Panasonic Flight Simulator Projector Product Portfolios and Specifications

Table 116. Panasonic Flight Simulator Projector Sales (K Units), Revenue (\$ Million),

Price (US\$/Unit) and Gross Margin (2019-2024)

Table 117. Panasonic Main Business

Table 118. Panasonic Latest Developments

Table 119. RSI Basic Information, Flight Simulator Projector Manufacturing Base, Sales Area and Its Competitors

Table 120. RSI Flight Simulator Projector Product Portfolios and Specifications

Table 121. RSI Flight Simulator Projector Sales (K Units), Revenue (\$ Million), Price

(US\$/Unit) and Gross Margin (2019-2024)



Table 122. RSI Main Business

Table 123. RSI Latest Developments

Table 124. Sony Basic Information, Flight Simulator Projector Manufacturing Base,

Sales Area and Its Competitors

Table 125. Sony Flight Simulator Projector Product Portfolios and Specifications

Table 126. Sony Flight Simulator Projector Sales (K Units), Revenue (\$ Million), Price

(US\$/Unit) and Gross Margin (2019-2024)

Table 127. Sony Main Business

Table 128. Sony Latest Developments

Table 129. ViewSonic Basic Information, Flight Simulator Projector Manufacturing Base,

Sales Area and Its Competitors

Table 130. ViewSonic Flight Simulator Projector Product Portfolios and Specifications

Table 131. ViewSonic Flight Simulator Projector Sales (K Units), Revenue (\$ Million),

Price (US\$/Unit) and Gross Margin (2019-2024)

Table 132. ViewSonic Main Business

Table 133. ViewSonic Latest Developments

Table 134. Virtual Domes Basic Information, Flight Simulator Projector Manufacturing

Base, Sales Area and Its Competitors

Table 135. Virtual Domes Flight Simulator Projector Product Portfolios and

Specifications

Table 136. Virtual Domes Flight Simulator Projector Sales (K Units), Revenue (\$

Million), Price (US\$/Unit) and Gross Margin (2019-2024)

Table 137. Virtual Domes Main Business

Table 138. Virtual Domes Latest Developments

Table 139. ZEISS Basic Information, Flight Simulator Projector Manufacturing Base,

Sales Area and Its Competitors

Table 140. ZEISS Flight Simulator Projector Product Portfolios and Specifications

Table 141. ZEISS Flight Simulator Projector Sales (K Units), Revenue (\$ Million), Price

(US\$/Unit) and Gross Margin (2019-2024)

Table 142. ZEISS Main Business

Table 143. ZEISS Latest Developments



List Of Figures

LIST OF FIGURES

- Figure 1. Picture of Flight Simulator Projector
- Figure 2. Flight Simulator Projector Report Years Considered
- Figure 3. Research Objectives
- Figure 4. Research Methodology
- Figure 5. Research Process and Data Source
- Figure 6. Global Flight Simulator Projector Sales Growth Rate 2019-2030 (K Units)
- Figure 7. Global Flight Simulator Projector Revenue Growth Rate 2019-2030 (\$ Millions)
- Figure 8. Flight Simulator Projector Sales by Region (2019, 2023 & 2030) & (\$ Millions)
- Figure 9. Product Picture of Laser LCoS
- Figure 10. Product Picture of LED
- Figure 11. Product Picture of Others
- Figure 12. Global Flight Simulator Projector Sales Market Share by Type in 2023
- Figure 13. Global Flight Simulator Projector Revenue Market Share by Type (2019-2024)
- Figure 14. Flight Simulator Projector Consumed in Home
- Figure 15. Global Flight Simulator Projector Market: Home (2019-2024) & (K Units)
- Figure 16. Flight Simulator Projector Consumed in Commercial
- Figure 17. Global Flight Simulator Projector Market: Commercial (2019-2024) & (K Units)
- Figure 18. Flight Simulator Projector Consumed in Other
- Figure 19. Global Flight Simulator Projector Market: Other (2019-2024) & (K Units)
- Figure 20. Global Flight Simulator Projector Sales Market Share by Application (2023)
- Figure 21. Global Flight Simulator Projector Revenue Market Share by Application in 2023
- Figure 22. Flight Simulator Projector Sales Market by Company in 2023 (K Units)
- Figure 23. Global Flight Simulator Projector Sales Market Share by Company in 2023
- Figure 24. Flight Simulator Projector Revenue Market by Company in 2023 (\$ Million)
- Figure 25. Global Flight Simulator Projector Revenue Market Share by Company in 2023
- Figure 26. Global Flight Simulator Projector Sales Market Share by Geographic Region (2019-2024)
- Figure 27. Global Flight Simulator Projector Revenue Market Share by Geographic Region in 2023
- Figure 28. Americas Flight Simulator Projector Sales 2019-2024 (K Units)
- Figure 29. Americas Flight Simulator Projector Revenue 2019-2024 (\$ Millions)



- Figure 30. APAC Flight Simulator Projector Sales 2019-2024 (K Units)
- Figure 31. APAC Flight Simulator Projector Revenue 2019-2024 (\$ Millions)
- Figure 32. Europe Flight Simulator Projector Sales 2019-2024 (K Units)
- Figure 33. Europe Flight Simulator Projector Revenue 2019-2024 (\$ Millions)
- Figure 34. Middle East & Africa Flight Simulator Projector Sales 2019-2024 (K Units)
- Figure 35. Middle East & Africa Flight Simulator Projector Revenue 2019-2024 (\$ Millions)
- Figure 36. Americas Flight Simulator Projector Sales Market Share by Country in 2023
- Figure 37. Americas Flight Simulator Projector Revenue Market Share by Country in 2023
- Figure 38. Americas Flight Simulator Projector Sales Market Share by Type (2019-2024)
- Figure 39. Americas Flight Simulator Projector Sales Market Share by Application (2019-2024)
- Figure 40. United States Flight Simulator Projector Revenue Growth 2019-2024 (\$ Millions)
- Figure 41. Canada Flight Simulator Projector Revenue Growth 2019-2024 (\$ Millions)
- Figure 42. Mexico Flight Simulator Projector Revenue Growth 2019-2024 (\$ Millions)
- Figure 43. Brazil Flight Simulator Projector Revenue Growth 2019-2024 (\$ Millions)
- Figure 44. APAC Flight Simulator Projector Sales Market Share by Region in 2023
- Figure 45. APAC Flight Simulator Projector Revenue Market Share by Regions in 2023
- Figure 46. APAC Flight Simulator Projector Sales Market Share by Type (2019-2024)
- Figure 47. APAC Flight Simulator Projector Sales Market Share by Application (2019-2024)
- Figure 48. China Flight Simulator Projector Revenue Growth 2019-2024 (\$ Millions)
- Figure 49. Japan Flight Simulator Projector Revenue Growth 2019-2024 (\$ Millions)
- Figure 50. South Korea Flight Simulator Projector Revenue Growth 2019-2024 (\$ Millions)
- Figure 51. Southeast Asia Flight Simulator Projector Revenue Growth 2019-2024 (\$ Millions)
- Figure 52. India Flight Simulator Projector Revenue Growth 2019-2024 (\$ Millions)
- Figure 53. Australia Flight Simulator Projector Revenue Growth 2019-2024 (\$ Millions)
- Figure 54. China Taiwan Flight Simulator Projector Revenue Growth 2019-2024 (\$ Millions)
- Figure 55. Europe Flight Simulator Projector Sales Market Share by Country in 2023
- Figure 56. Europe Flight Simulator Projector Revenue Market Share by Country in 2023
- Figure 57. Europe Flight Simulator Projector Sales Market Share by Type (2019-2024)
- Figure 58. Europe Flight Simulator Projector Sales Market Share by Application (2019-2024)



- Figure 59. Germany Flight Simulator Projector Revenue Growth 2019-2024 (\$ Millions)
- Figure 60. France Flight Simulator Projector Revenue Growth 2019-2024 (\$ Millions)
- Figure 61. UK Flight Simulator Projector Revenue Growth 2019-2024 (\$ Millions)
- Figure 62. Italy Flight Simulator Projector Revenue Growth 2019-2024 (\$ Millions)
- Figure 63. Russia Flight Simulator Projector Revenue Growth 2019-2024 (\$ Millions)
- Figure 64. Middle East & Africa Flight Simulator Projector Sales Market Share by Country in 2023
- Figure 65. Middle East & Africa Flight Simulator Projector Revenue Market Share by Country in 2023
- Figure 66. Middle East & Africa Flight Simulator Projector Sales Market Share by Type (2019-2024)
- Figure 67. Middle East & Africa Flight Simulator Projector Sales Market Share by Application (2019-2024)
- Figure 68. Egypt Flight Simulator Projector Revenue Growth 2019-2024 (\$ Millions)
- Figure 69. South Africa Flight Simulator Projector Revenue Growth 2019-2024 (\$ Millions)
- Figure 70. Israel Flight Simulator Projector Revenue Growth 2019-2024 (\$ Millions)
- Figure 71. Turkey Flight Simulator Projector Revenue Growth 2019-2024 (\$ Millions)
- Figure 72. GCC Country Flight Simulator Projector Revenue Growth 2019-2024 (\$ Millions)
- Figure 73. Manufacturing Cost Structure Analysis of Flight Simulator Projector in 2023
- Figure 74. Manufacturing Process Analysis of Flight Simulator Projector
- Figure 75. Industry Chain Structure of Flight Simulator Projector
- Figure 76. Channels of Distribution
- Figure 77. Global Flight Simulator Projector Sales Market Forecast by Region (2025-2030)
- Figure 78. Global Flight Simulator Projector Revenue Market Share Forecast by Region (2025-2030)
- Figure 79. Global Flight Simulator Projector Sales Market Share Forecast by Type (2025-2030)
- Figure 80. Global Flight Simulator Projector Revenue Market Share Forecast by Type (2025-2030)
- Figure 81. Global Flight Simulator Projector Sales Market Share Forecast by Application (2025-2030)
- Figure 82. Global Flight Simulator Projector Revenue Market Share Forecast by Application (2025-2030)



I would like to order

Product name: Global Flight Simulator Projector Market Growth 2024-2030

Product link: https://marketpublishers.com/r/GB453839B0D5EN.html

Price: US\$ 3,660.00 (Single User License / Electronic Delivery)

If you want to order Corporate License or Hard Copy, please, contact our Customer

Service:

info@marketpublishers.com

Payment

To pay by Credit Card (Visa, MasterCard, American Express, PayPal), please, click button on product page https://marketpublishers.com/r/GB453839B0D5EN.html

To pay by Wire Transfer, please, fill in your contact details in the form below:

First name:	
Last name:	
Email:	
Company:	
Address:	
City:	
Zip code:	
Country:	
Tel:	
Fax:	
Your message:	
	**All fields are required
	Custumer signature

Please, note that by ordering from marketpublishers.com you are agreeing to our Terms & Conditions at https://marketpublishers.com/docs/terms.html

To place an order via fax simply print this form, fill in the information below and fax the completed form to +44 20 7900 3970