

Global Flat-Field Electron Microscope Market Growth 2023-2029

https://marketpublishers.com/r/G537B65BD8C2EN.html

Date: September 2023

Pages: 109

Price: US\$ 3,660.00 (Single User License)

ID: G537B65BD8C2EN

Abstracts

The report requires updating with new data and is sent in 48 hours after order is placed.

According to our LPI (LP Information) latest study, the global Flat-Field Electron Microscope market size was valued at US\$ million in 2022. With growing demand in downstream market and recovery from influence of COVID-19 and the Russia-Ukraine War, the Flat-Field Electron Microscope is forecast to a readjusted size of US\$ million by 2029 with a CAGR of % during review period.

The research report highlights the growth potential of the global Flat-Field Electron Microscope market. With recovery from influence of COVID-19 and the Russia-Ukraine War, Flat-Field Electron Microscope are expected to show stable growth in the future market. However, product differentiation, reducing costs, and supply chain optimization remain crucial for the widespread adoption of Flat-Field Electron Microscope. Market players need to invest in research and development, forge strategic partnerships, and align their offerings with evolving consumer preferences to capitalize on the immense opportunities presented by the Flat-Field Electron Microscope market.

Key Features:

The report on Flat-Field Electron Microscope market reflects various aspects and provide valuable insights into the industry.

Market Size and Growth: The research report provide an overview of the current size and growth of the Flat-Field Electron Microscope market. It may include historical data, market segmentation by Type (e.g., Automated Flat-Field Electron Microscope, Manual Flat-Field Electron Microscope), and regional breakdowns.



Market Drivers and Challenges: The report can identify and analyse the factors driving the growth of the Flat-Field Electron Microscope market, such as government regulations, environmental concerns, technological advancements, and changing consumer preferences. It can also highlight the challenges faced by the industry, including infrastructure limitations, range anxiety, and high upfront costs.

Competitive Landscape: The research report provides analysis of the competitive landscape within the Flat-Field Electron Microscope market. It includes profiles of key players, their market share, strategies, and product offerings. The report can also highlight emerging players and their potential impact on the market.

Technological Developments: The research report can delve into the latest technological developments in the Flat-Field Electron Microscope industry. This include advancements in Flat-Field Electron Microscope technology, Flat-Field Electron Microscope new investment, and other innovations that are shaping the future of Flat-Field Electron Microscope.

Downstream Procumbent Preference: The report can shed light on customer procumbent behaviour and adoption trends in the Flat-Field Electron Microscope market. It includes factors influencing customer ' purchasing decisions, preferences for Flat-Field Electron Microscope product.

Government Policies and Incentives: The research report analyse the impact of government policies and incentives on the Flat-Field Electron Microscope market. This may include an assessment of regulatory frameworks, subsidies, tax incentives, and other measures aimed at promoting Flat-Field Electron Microscope market. The report also evaluates the effectiveness of these policies in driving market growth.

Environmental Impact and Sustainability: The research report assess the environmental impact and sustainability aspects of the Flat-Field Electron Microscope market.

Market Forecasts and Future Outlook: Based on the analysis conducted, the research report provide market forecasts and outlook for the Flat-Field Electron Microscope industry. This includes projections of market size, growth rates, regional trends, and predictions on technological advancements and policy developments.

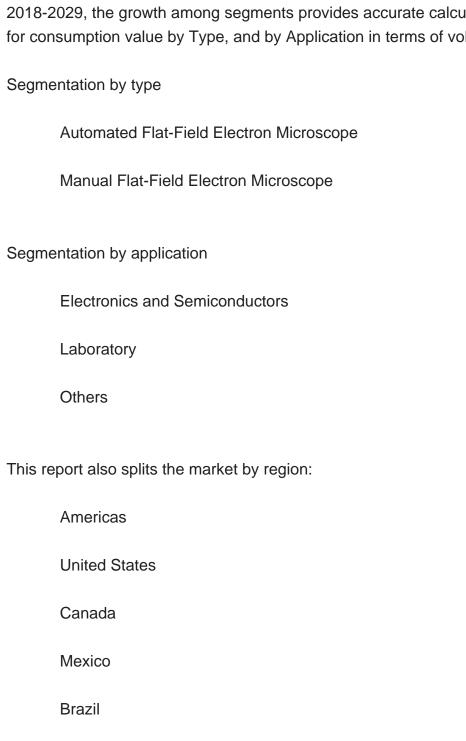
Recommendations and Opportunities: The report conclude with recommendations for industry stakeholders, policymakers, and investors. It highlights potential opportunities



for market players to capitalize on emerging trends, overcome challenges, and contribute to the growth and development of the Flat-Field Electron Microscope market.

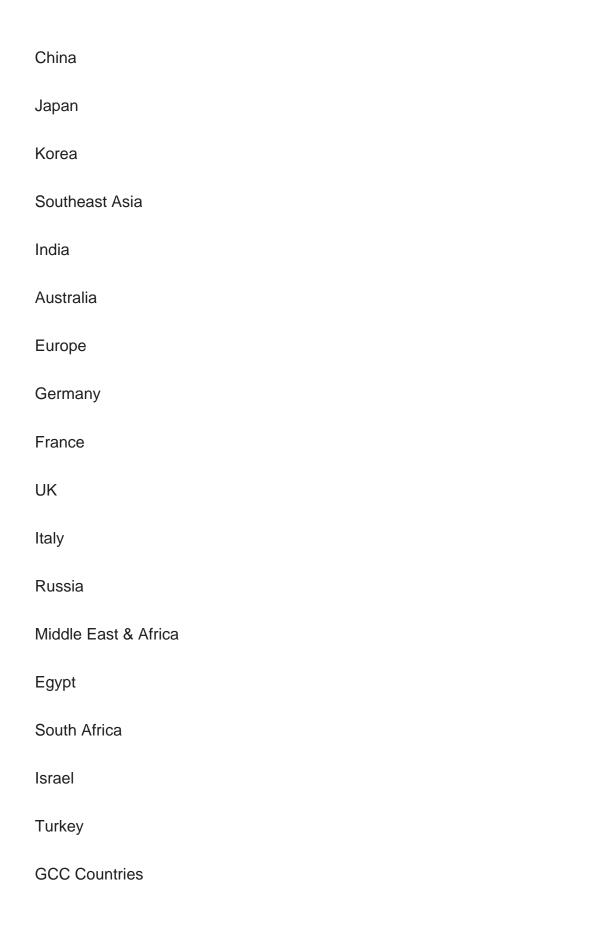
Market Segmentation:

Flat-Field Electron Microscope market is split by Type and by Application. For the period 2018-2029, the growth among segments provides accurate calculations and forecasts for consumption value by Type, and by Application in terms of volume and value.



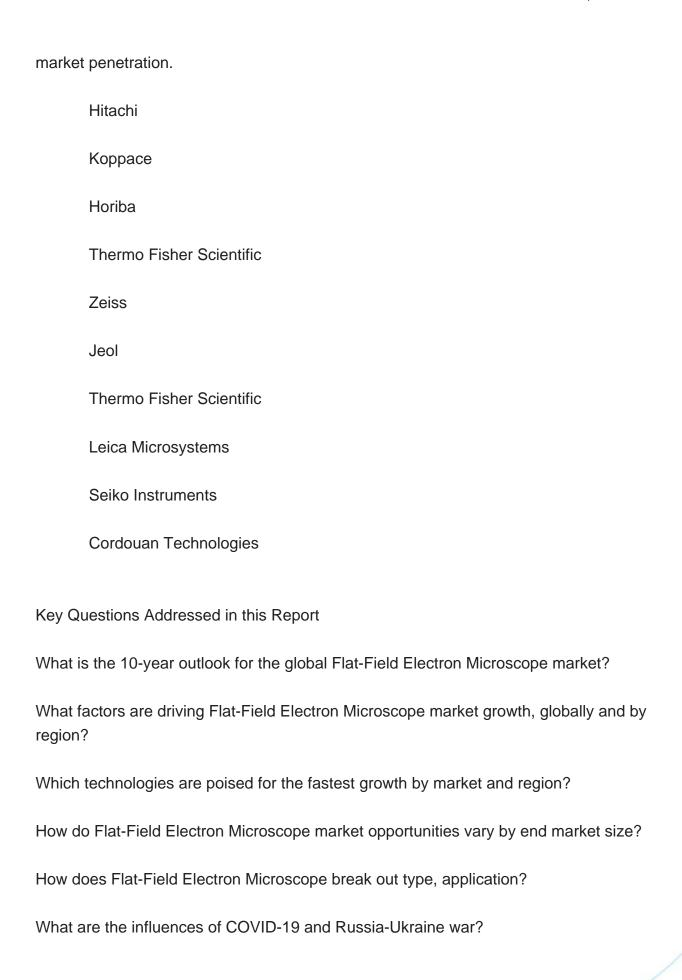
APAC





The below companies that are profiled have been selected based on inputs gathered from primary experts and analyzing the company's coverage, product portfolio, its







Contents

1 SCOPE OF THE REPORT

- 1.1 Market Introduction
- 1.2 Years Considered
- 1.3 Research Objectives
- 1.4 Market Research Methodology
- 1.5 Research Process and Data Source
- 1.6 Economic Indicators
- 1.7 Currency Considered
- 1.8 Market Estimation Caveats

2 EXECUTIVE SUMMARY

- 2.1 World Market Overview
 - 2.1.1 Global Flat-Field Electron Microscope Annual Sales 2018-2029
- 2.1.2 World Current & Future Analysis for Flat-Field Electron Microscope by Geographic Region, 2018, 2022 & 2029
- 2.1.3 World Current & Future Analysis for Flat-Field Electron Microscope by Country/Region, 2018, 2022 & 2029
- 2.2 Flat-Field Electron Microscope Segment by Type
 - 2.2.1 Automated Flat-Field Electron Microscope
 - 2.2.2 Manual Flat-Field Electron Microscope
- 2.3 Flat-Field Electron Microscope Sales by Type
 - 2.3.1 Global Flat-Field Electron Microscope Sales Market Share by Type (2018-2023)
- 2.3.2 Global Flat-Field Electron Microscope Revenue and Market Share by Type (2018-2023)
- 2.3.3 Global Flat-Field Electron Microscope Sale Price by Type (2018-2023)
- 2.4 Flat-Field Electron Microscope Segment by Application
 - 2.4.1 Electronics and Semiconductors
 - 2.4.2 Laboratory
 - 2.4.3 Others
- 2.5 Flat-Field Electron Microscope Sales by Application
- 2.5.1 Global Flat-Field Electron Microscope Sale Market Share by Application (2018-2023)
- 2.5.2 Global Flat-Field Electron Microscope Revenue and Market Share by Application (2018-2023)
- 2.5.3 Global Flat-Field Electron Microscope Sale Price by Application (2018-2023)



3 GLOBAL FLAT-FIELD ELECTRON MICROSCOPE BY COMPANY

- 3.1 Global Flat-Field Electron Microscope Breakdown Data by Company
 - 3.1.1 Global Flat-Field Electron Microscope Annual Sales by Company (2018-2023)
- 3.1.2 Global Flat-Field Electron Microscope Sales Market Share by Company (2018-2023)
- 3.2 Global Flat-Field Electron Microscope Annual Revenue by Company (2018-2023)
 - 3.2.1 Global Flat-Field Electron Microscope Revenue by Company (2018-2023)
- 3.2.2 Global Flat-Field Electron Microscope Revenue Market Share by Company (2018-2023)
- 3.3 Global Flat-Field Electron Microscope Sale Price by Company
- 3.4 Key Manufacturers Flat-Field Electron Microscope Producing Area Distribution, Sales Area, Product Type
 - 3.4.1 Key Manufacturers Flat-Field Electron Microscope Product Location Distribution
- 3.4.2 Players Flat-Field Electron Microscope Products Offered
- 3.5 Market Concentration Rate Analysis
 - 3.5.1 Competition Landscape Analysis
 - 3.5.2 Concentration Ratio (CR3, CR5 and CR10) & (2018-2023)
- 3.6 New Products and Potential Entrants
- 3.7 Mergers & Acquisitions, Expansion

4 WORLD HISTORIC REVIEW FOR FLAT-FIELD ELECTRON MICROSCOPE BY GEOGRAPHIC REGION

- 4.1 World Historic Flat-Field Electron Microscope Market Size by Geographic Region (2018-2023)
- 4.1.1 Global Flat-Field Electron Microscope Annual Sales by Geographic Region (2018-2023)
- 4.1.2 Global Flat-Field Electron Microscope Annual Revenue by Geographic Region (2018-2023)
- 4.2 World Historic Flat-Field Electron Microscope Market Size by Country/Region (2018-2023)
- 4.2.1 Global Flat-Field Electron Microscope Annual Sales by Country/Region (2018-2023)
- 4.2.2 Global Flat-Field Electron Microscope Annual Revenue by Country/Region (2018-2023)
- 4.3 Americas Flat-Field Electron Microscope Sales Growth
- 4.4 APAC Flat-Field Electron Microscope Sales Growth



- 4.5 Europe Flat-Field Electron Microscope Sales Growth
- 4.6 Middle East & Africa Flat-Field Electron Microscope Sales Growth

5 AMERICAS

- 5.1 Americas Flat-Field Electron Microscope Sales by Country
 - 5.1.1 Americas Flat-Field Electron Microscope Sales by Country (2018-2023)
- 5.1.2 Americas Flat-Field Electron Microscope Revenue by Country (2018-2023)
- 5.2 Americas Flat-Field Electron Microscope Sales by Type
- 5.3 Americas Flat-Field Electron Microscope Sales by Application
- 5.4 United States
- 5.5 Canada
- 5.6 Mexico
- 5.7 Brazil

6 APAC

- 6.1 APAC Flat-Field Electron Microscope Sales by Region
 - 6.1.1 APAC Flat-Field Electron Microscope Sales by Region (2018-2023)
 - 6.1.2 APAC Flat-Field Electron Microscope Revenue by Region (2018-2023)
- 6.2 APAC Flat-Field Electron Microscope Sales by Type
- 6.3 APAC Flat-Field Electron Microscope Sales by Application
- 6.4 China
- 6.5 Japan
- 6.6 South Korea
- 6.7 Southeast Asia
- 6.8 India
- 6.9 Australia
- 6.10 China Taiwan

7 EUROPE

- 7.1 Europe Flat-Field Electron Microscope by Country
- 7.1.1 Europe Flat-Field Electron Microscope Sales by Country (2018-2023)
- 7.1.2 Europe Flat-Field Electron Microscope Revenue by Country (2018-2023)
- 7.2 Europe Flat-Field Electron Microscope Sales by Type
- 7.3 Europe Flat-Field Electron Microscope Sales by Application
- 7.4 Germany
- 7.5 France



- 7.6 UK
- 7.7 Italy
- 7.8 Russia

8 MIDDLE EAST & AFRICA

- 8.1 Middle East & Africa Flat-Field Electron Microscope by Country
- 8.1.1 Middle East & Africa Flat-Field Electron Microscope Sales by Country (2018-2023)
- 8.1.2 Middle East & Africa Flat-Field Electron Microscope Revenue by Country (2018-2023)
- 8.2 Middle East & Africa Flat-Field Electron Microscope Sales by Type
- 8.3 Middle East & Africa Flat-Field Electron Microscope Sales by Application
- 8.4 Egypt
- 8.5 South Africa
- 8.6 Israel
- 8.7 Turkey
- 8.8 GCC Countries

9 MARKET DRIVERS, CHALLENGES AND TRENDS

- 9.1 Market Drivers & Growth Opportunities
- 9.2 Market Challenges & Risks
- 9.3 Industry Trends

10 MANUFACTURING COST STRUCTURE ANALYSIS

- 10.1 Raw Material and Suppliers
- 10.2 Manufacturing Cost Structure Analysis of Flat-Field Electron Microscope
- 10.3 Manufacturing Process Analysis of Flat-Field Electron Microscope
- 10.4 Industry Chain Structure of Flat-Field Electron Microscope

11 MARKETING, DISTRIBUTORS AND CUSTOMER

- 11.1 Sales Channel
 - 11.1.1 Direct Channels
 - 11.1.2 Indirect Channels
- 11.2 Flat-Field Electron Microscope Distributors
- 11.3 Flat-Field Electron Microscope Customer



12 WORLD FORECAST REVIEW FOR FLAT-FIELD ELECTRON MICROSCOPE BY GEOGRAPHIC REGION

- 12.1 Global Flat-Field Electron Microscope Market Size Forecast by Region
 - 12.1.1 Global Flat-Field Electron Microscope Forecast by Region (2024-2029)
- 12.1.2 Global Flat-Field Electron Microscope Annual Revenue Forecast by Region (2024-2029)
- 12.2 Americas Forecast by Country
- 12.3 APAC Forecast by Region
- 12.4 Europe Forecast by Country
- 12.5 Middle East & Africa Forecast by Country
- 12.6 Global Flat-Field Electron Microscope Forecast by Type
- 12.7 Global Flat-Field Electron Microscope Forecast by Application

13 KEY PLAYERS ANALYSIS

- 13.1 Hitachi
 - 13.1.1 Hitachi Company Information
 - 13.1.2 Hitachi Flat-Field Electron Microscope Product Portfolios and Specifications
- 13.1.3 Hitachi Flat-Field Electron Microscope Sales, Revenue, Price and Gross Margin (2018-2023)
 - 13.1.4 Hitachi Main Business Overview
 - 13.1.5 Hitachi Latest Developments
- 13.2 Koppace
 - 13.2.1 Koppace Company Information
 - 13.2.2 Koppace Flat-Field Electron Microscope Product Portfolios and Specifications
- 13.2.3 Koppace Flat-Field Electron Microscope Sales, Revenue, Price and Gross Margin (2018-2023)
 - 13.2.4 Koppace Main Business Overview
 - 13.2.5 Koppace Latest Developments
- 13.3 Horiba
 - 13.3.1 Horiba Company Information
 - 13.3.2 Horiba Flat-Field Electron Microscope Product Portfolios and Specifications
- 13.3.3 Horiba Flat-Field Electron Microscope Sales, Revenue, Price and Gross Margin (2018-2023)
 - 13.3.4 Horiba Main Business Overview
 - 13.3.5 Horiba Latest Developments
- 13.4 Thermo Fisher Scientific



- 13.4.1 Thermo Fisher Scientific Company Information
- 13.4.2 Thermo Fisher Scientific Flat-Field Electron Microscope Product Portfolios and Specifications
- 13.4.3 Thermo Fisher Scientific Flat-Field Electron Microscope Sales, Revenue, Price and Gross Margin (2018-2023)
 - 13.4.4 Thermo Fisher Scientific Main Business Overview
 - 13.4.5 Thermo Fisher Scientific Latest Developments
- 13.5 Zeiss
 - 13.5.1 Zeiss Company Information
 - 13.5.2 Zeiss Flat-Field Electron Microscope Product Portfolios and Specifications
- 13.5.3 Zeiss Flat-Field Electron Microscope Sales, Revenue, Price and Gross Margin (2018-2023)
 - 13.5.4 Zeiss Main Business Overview
 - 13.5.5 Zeiss Latest Developments
- 13.6 Jeol
 - 13.6.1 Jeol Company Information
 - 13.6.2 Jeol Flat-Field Electron Microscope Product Portfolios and Specifications
- 13.6.3 Jeol Flat-Field Electron Microscope Sales, Revenue, Price and Gross Margin (2018-2023)
 - 13.6.4 Jeol Main Business Overview
 - 13.6.5 Jeol Latest Developments
- 13.7 Thermo Fisher Scientific
 - 13.7.1 Thermo Fisher Scientific Company Information
- 13.7.2 Thermo Fisher Scientific Flat-Field Electron Microscope Product Portfolios and Specifications
- 13.7.3 Thermo Fisher Scientific Flat-Field Electron Microscope Sales, Revenue, Price and Gross Margin (2018-2023)
 - 13.7.4 Thermo Fisher Scientific Main Business Overview
 - 13.7.5 Thermo Fisher Scientific Latest Developments
- 13.8 Leica Microsystems
 - 13.8.1 Leica Microsystems Company Information
- 13.8.2 Leica Microsystems Flat-Field Electron Microscope Product Portfolios and Specifications
- 13.8.3 Leica Microsystems Flat-Field Electron Microscope Sales, Revenue, Price and Gross Margin (2018-2023)
 - 13.8.4 Leica Microsystems Main Business Overview
 - 13.8.5 Leica Microsystems Latest Developments
- 13.9 Seiko Instruments
- 13.9.1 Seiko Instruments Company Information



- 13.9.2 Seiko Instruments Flat-Field Electron Microscope Product Portfolios and Specifications
- 13.9.3 Seiko Instruments Flat-Field Electron Microscope Sales, Revenue, Price and Gross Margin (2018-2023)
 - 13.9.4 Seiko Instruments Main Business Overview
 - 13.9.5 Seiko Instruments Latest Developments
- 13.10 Cordouan Technologies
 - 13.10.1 Cordouan Technologies Company Information
- 13.10.2 Cordouan Technologies Flat-Field Electron Microscope Product Portfolios and Specifications
- 13.10.3 Cordouan Technologies Flat-Field Electron Microscope Sales, Revenue, Price and Gross Margin (2018-2023)
 - 13.10.4 Cordouan Technologies Main Business Overview
 - 13.10.5 Cordouan Technologies Latest Developments

14 RESEARCH FINDINGS AND CONCLUSION



List Of Tables

LIST OF TABLES

- Table 1. Flat-Field Electron Microscope Annual Sales CAGR by Geographic Region (2018, 2022 & 2029) & (\$ millions)
- Table 2. Flat-Field Electron Microscope Annual Sales CAGR by Country/Region (2018, 2022 & 2029) & (\$ millions)
- Table 3. Major Players of Automated Flat-Field Electron Microscope
- Table 4. Major Players of Manual Flat-Field Electron Microscope
- Table 5. Global Flat-Field Electron Microscope Sales by Type (2018-2023) & (Units)
- Table 6. Global Flat-Field Electron Microscope Sales Market Share by Type (2018-2023)
- Table 7. Global Flat-Field Electron Microscope Revenue by Type (2018-2023) & (\$million)
- Table 8. Global Flat-Field Electron Microscope Revenue Market Share by Type (2018-2023)
- Table 9. Global Flat-Field Electron Microscope Sale Price by Type (2018-2023) & (US\$/Unit)
- Table 10. Global Flat-Field Electron Microscope Sales by Application (2018-2023) & (Units)
- Table 11. Global Flat-Field Electron Microscope Sales Market Share by Application (2018-2023)
- Table 12. Global Flat-Field Electron Microscope Revenue by Application (2018-2023)
- Table 13. Global Flat-Field Electron Microscope Revenue Market Share by Application (2018-2023)
- Table 14. Global Flat-Field Electron Microscope Sale Price by Application (2018-2023) & (US\$/Unit)
- Table 15. Global Flat-Field Electron Microscope Sales by Company (2018-2023) & (Units)
- Table 16. Global Flat-Field Electron Microscope Sales Market Share by Company (2018-2023)
- Table 17. Global Flat-Field Electron Microscope Revenue by Company (2018-2023) (\$ Millions)
- Table 18. Global Flat-Field Electron Microscope Revenue Market Share by Company (2018-2023)
- Table 19. Global Flat-Field Electron Microscope Sale Price by Company (2018-2023) & (US\$/Unit)
- Table 20. Key Manufacturers Flat-Field Electron Microscope Producing Area



- Distribution and Sales Area
- Table 21. Players Flat-Field Electron Microscope Products Offered
- Table 22. Flat-Field Electron Microscope Concentration Ratio (CR3, CR5 and CR10) & (2018-2023)
- Table 23. New Products and Potential Entrants
- Table 24. Mergers & Acquisitions, Expansion
- Table 25. Global Flat-Field Electron Microscope Sales by Geographic Region (2018-2023) & (Units)
- Table 26. Global Flat-Field Electron Microscope Sales Market Share Geographic Region (2018-2023)
- Table 27. Global Flat-Field Electron Microscope Revenue by Geographic Region (2018-2023) & (\$ millions)
- Table 28. Global Flat-Field Electron Microscope Revenue Market Share by Geographic Region (2018-2023)
- Table 29. Global Flat-Field Electron Microscope Sales by Country/Region (2018-2023) & (Units)
- Table 30. Global Flat-Field Electron Microscope Sales Market Share by Country/Region (2018-2023)
- Table 31. Global Flat-Field Electron Microscope Revenue by Country/Region (2018-2023) & (\$ millions)
- Table 32. Global Flat-Field Electron Microscope Revenue Market Share by Country/Region (2018-2023)
- Table 33. Americas Flat-Field Electron Microscope Sales by Country (2018-2023) & (Units)
- Table 34. Americas Flat-Field Electron Microscope Sales Market Share by Country (2018-2023)
- Table 35. Americas Flat-Field Electron Microscope Revenue by Country (2018-2023) & (\$ Millions)
- Table 36. Americas Flat-Field Electron Microscope Revenue Market Share by Country (2018-2023)
- Table 37. Americas Flat-Field Electron Microscope Sales by Type (2018-2023) & (Units)
- Table 38. Americas Flat-Field Electron Microscope Sales by Application (2018-2023) & (Units)
- Table 39. APAC Flat-Field Electron Microscope Sales by Region (2018-2023) & (Units)
- Table 40. APAC Flat-Field Electron Microscope Sales Market Share by Region (2018-2023)
- Table 41. APAC Flat-Field Electron Microscope Revenue by Region (2018-2023) & (\$ Millions)
- Table 42. APAC Flat-Field Electron Microscope Revenue Market Share by Region



(2018-2023)

Table 43. APAC Flat-Field Electron Microscope Sales by Type (2018-2023) & (Units)

Table 44. APAC Flat-Field Electron Microscope Sales by Application (2018-2023) & (Units)

Table 45. Europe Flat-Field Electron Microscope Sales by Country (2018-2023) & (Units)

Table 46. Europe Flat-Field Electron Microscope Sales Market Share by Country (2018-2023)

Table 47. Europe Flat-Field Electron Microscope Revenue by Country (2018-2023) & (\$ Millions)

Table 48. Europe Flat-Field Electron Microscope Revenue Market Share by Country (2018-2023)

Table 49. Europe Flat-Field Electron Microscope Sales by Type (2018-2023) & (Units)

Table 50. Europe Flat-Field Electron Microscope Sales by Application (2018-2023) & (Units)

Table 51. Middle East & Africa Flat-Field Electron Microscope Sales by Country (2018-2023) & (Units)

Table 52. Middle East & Africa Flat-Field Electron Microscope Sales Market Share by Country (2018-2023)

Table 53. Middle East & Africa Flat-Field Electron Microscope Revenue by Country (2018-2023) & (\$ Millions)

Table 54. Middle East & Africa Flat-Field Electron Microscope Revenue Market Share by Country (2018-2023)

Table 55. Middle East & Africa Flat-Field Electron Microscope Sales by Type (2018-2023) & (Units)

Table 56. Middle East & Africa Flat-Field Electron Microscope Sales by Application (2018-2023) & (Units)

Table 57. Key Market Drivers & Growth Opportunities of Flat-Field Electron Microscope

Table 58. Key Market Challenges & Risks of Flat-Field Electron Microscope

Table 59. Key Industry Trends of Flat-Field Electron Microscope

Table 60. Flat-Field Electron Microscope Raw Material

Table 61. Key Suppliers of Raw Materials

Table 62. Flat-Field Electron Microscope Distributors List

Table 63. Flat-Field Electron Microscope Customer List

Table 64. Global Flat-Field Electron Microscope Sales Forecast by Region (2024-2029) & (Units)

Table 65. Global Flat-Field Electron Microscope Revenue Forecast by Region (2024-2029) & (\$ millions)

Table 66. Americas Flat-Field Electron Microscope Sales Forecast by Country



(2024-2029) & (Units)

Table 67. Americas Flat-Field Electron Microscope Revenue Forecast by Country (2024-2029) & (\$ millions)

Table 68. APAC Flat-Field Electron Microscope Sales Forecast by Region (2024-2029) & (Units)

Table 69. APAC Flat-Field Electron Microscope Revenue Forecast by Region (2024-2029) & (\$ millions)

Table 70. Europe Flat-Field Electron Microscope Sales Forecast by Country (2024-2029) & (Units)

Table 71. Europe Flat-Field Electron Microscope Revenue Forecast by Country (2024-2029) & (\$ millions)

Table 72. Middle East & Africa Flat-Field Electron Microscope Sales Forecast by Country (2024-2029) & (Units)

Table 73. Middle East & Africa Flat-Field Electron Microscope Revenue Forecast by Country (2024-2029) & (\$ millions)

Table 74. Global Flat-Field Electron Microscope Sales Forecast by Type (2024-2029) & (Units)

Table 75. Global Flat-Field Electron Microscope Revenue Forecast by Type (2024-2029) & (\$ Millions)

Table 76. Global Flat-Field Electron Microscope Sales Forecast by Application (2024-2029) & (Units)

Table 77. Global Flat-Field Electron Microscope Revenue Forecast by Application (2024-2029) & (\$ Millions)

Table 78. Hitachi Basic Information, Flat-Field Electron Microscope Manufacturing Base, Sales Area and Its Competitors

Table 79. Hitachi Flat-Field Electron Microscope Product Portfolios and Specifications

Table 80. Hitachi Flat-Field Electron Microscope Sales (Units), Revenue (\$ Million),

Price (US\$/Unit) and Gross Margin (2018-2023)

Table 81. Hitachi Main Business

Table 82. Hitachi Latest Developments

Table 83. Koppace Basic Information, Flat-Field Electron Microscope Manufacturing Base, Sales Area and Its Competitors

Table 84. Koppace Flat-Field Electron Microscope Product Portfolios and Specifications

Table 85. Koppace Flat-Field Electron Microscope Sales (Units), Revenue (\$ Million),

Price (US\$/Unit) and Gross Margin (2018-2023)

Table 86. Koppace Main Business

Table 87. Koppace Latest Developments

Table 88. Horiba Basic Information, Flat-Field Electron Microscope Manufacturing Base, Sales Area and Its Competitors



Table 89. Horiba Flat-Field Electron Microscope Product Portfolios and Specifications

Table 90. Horiba Flat-Field Electron Microscope Sales (Units), Revenue (\$ Million),

Price (US\$/Unit) and Gross Margin (2018-2023)

Table 91. Horiba Main Business

Table 92. Horiba Latest Developments

Table 93. Thermo Fisher Scientific Basic Information, Flat-Field Electron Microscope Manufacturing Base, Sales Area and Its Competitors

Table 94. Thermo Fisher Scientific Flat-Field Electron Microscope Product Portfolios and Specifications

Table 95. Thermo Fisher Scientific Flat-Field Electron Microscope Sales (Units),

Revenue (\$ Million), Price (US\$/Unit) and Gross Margin (2018-2023)

Table 96. Thermo Fisher Scientific Main Business

Table 97. Thermo Fisher Scientific Latest Developments

Table 98. Zeiss Basic Information, Flat-Field Electron Microscope Manufacturing Base,

Sales Area and Its Competitors

Table 99. Zeiss Flat-Field Electron Microscope Product Portfolios and Specifications

Table 100. Zeiss Flat-Field Electron Microscope Sales (Units), Revenue (\$ Million),

Price (US\$/Unit) and Gross Margin (2018-2023)

Table 101. Zeiss Main Business

Table 102. Zeiss Latest Developments

Table 103. Jeol Basic Information, Flat-Field Electron Microscope Manufacturing Base,

Sales Area and Its Competitors

Table 104. Jeol Flat-Field Electron Microscope Product Portfolios and Specifications

Table 105. Jeol Flat-Field Electron Microscope Sales (Units), Revenue (\$ Million), Price

(US\$/Unit) and Gross Margin (2018-2023)

Table 106. Jeol Main Business

Table 107. Jeol Latest Developments

Table 108. Thermo Fisher Scientific Basic Information, Flat-Field Electron Microscope Manufacturing Base, Sales Area and Its Competitors

Table 109. Thermo Fisher Scientific Flat-Field Electron Microscope Product Portfolios and Specifications

Table 110. Thermo Fisher Scientific Flat-Field Electron Microscope Sales (Units),

Revenue (\$ Million), Price (US\$/Unit) and Gross Margin (2018-2023)

Table 111. Thermo Fisher Scientific Main Business

Table 112. Thermo Fisher Scientific Latest Developments

Table 113. Leica Microsystems Basic Information, Flat-Field Electron Microscope

Manufacturing Base, Sales Area and Its Competitors

Table 114. Leica Microsystems Flat-Field Electron Microscope Product Portfolios and Specifications



Table 115. Leica Microsystems Flat-Field Electron Microscope Sales (Units), Revenue (\$ Million), Price (US\$/Unit) and Gross Margin (2018-2023)

Table 116. Leica Microsystems Main Business

Table 117. Leica Microsystems Latest Developments

Table 118. Seiko Instruments Basic Information, Flat-Field Electron Microscope Manufacturing Base, Sales Area and Its Competitors

Table 119. Seiko Instruments Flat-Field Electron Microscope Product Portfolios and Specifications

Table 120. Seiko Instruments Flat-Field Electron Microscope Sales (Units), Revenue (\$ Million), Price (US\$/Unit) and Gross Margin (2018-2023)

Table 121. Seiko Instruments Main Business

Table 122. Seiko Instruments Latest Developments

Table 123. Cordouan Technologies Basic Information, Flat-Field Electron Microscope Manufacturing Base, Sales Area and Its Competitors

Table 124. Cordouan Technologies Flat-Field Electron Microscope Product Portfolios and Specifications

Table 125. Cordouan Technologies Flat-Field Electron Microscope Sales (Units),

Revenue (\$ Million), Price (US\$/Unit) and Gross Margin (2018-2023)

Table 126. Cordouan Technologies Main Business

Table 127. Cordouan Technologies Latest Developments



List Of Figures

LIST OF FIGURES

- Figure 1. Picture of Flat-Field Electron Microscope
- Figure 2. Flat-Field Electron Microscope Report Years Considered
- Figure 3. Research Objectives
- Figure 4. Research Methodology
- Figure 5. Research Process and Data Source
- Figure 6. Global Flat-Field Electron Microscope Sales Growth Rate 2018-2029 (Units)
- Figure 7. Global Flat-Field Electron Microscope Revenue Growth Rate 2018-2029 (\$ Millions)
- Figure 8. Flat-Field Electron Microscope Sales by Region (2018, 2022 & 2029) & (\$ Millions)
- Figure 9. Product Picture of Automated Flat-Field Electron Microscope
- Figure 10. Product Picture of Manual Flat-Field Electron Microscope
- Figure 11. Global Flat-Field Electron Microscope Sales Market Share by Type in 2022
- Figure 12. Global Flat-Field Electron Microscope Revenue Market Share by Type (2018-2023)
- Figure 13. Flat-Field Electron Microscope Consumed in Electronics and Semiconductors
- Figure 14. Global Flat-Field Electron Microscope Market: Electronics and Semiconductors (2018-2023) & (Units)
- Figure 15. Flat-Field Electron Microscope Consumed in Laboratory
- Figure 16. Global Flat-Field Electron Microscope Market: Laboratory (2018-2023) & (Units)
- Figure 17. Flat-Field Electron Microscope Consumed in Others
- Figure 18. Global Flat-Field Electron Microscope Market: Others (2018-2023) & (Units)
- Figure 19. Global Flat-Field Electron Microscope Sales Market Share by Application (2022)
- Figure 20. Global Flat-Field Electron Microscope Revenue Market Share by Application in 2022
- Figure 21. Flat-Field Electron Microscope Sales Market by Company in 2022 (Units)
- Figure 22. Global Flat-Field Electron Microscope Sales Market Share by Company in 2022
- Figure 23. Flat-Field Electron Microscope Revenue Market by Company in 2022 (\$ Million)
- Figure 24. Global Flat-Field Electron Microscope Revenue Market Share by Company in 2022



- Figure 25. Global Flat-Field Electron Microscope Sales Market Share by Geographic Region (2018-2023)
- Figure 26. Global Flat-Field Electron Microscope Revenue Market Share by Geographic Region in 2022
- Figure 27. Americas Flat-Field Electron Microscope Sales 2018-2023 (Units)
- Figure 28. Americas Flat-Field Electron Microscope Revenue 2018-2023 (\$ Millions)
- Figure 29. APAC Flat-Field Electron Microscope Sales 2018-2023 (Units)
- Figure 30. APAC Flat-Field Electron Microscope Revenue 2018-2023 (\$ Millions)
- Figure 31. Europe Flat-Field Electron Microscope Sales 2018-2023 (Units)
- Figure 32. Europe Flat-Field Electron Microscope Revenue 2018-2023 (\$ Millions)
- Figure 33. Middle East & Africa Flat-Field Electron Microscope Sales 2018-2023 (Units)
- Figure 34. Middle East & Africa Flat-Field Electron Microscope Revenue 2018-2023 (\$ Millions)
- Figure 35. Americas Flat-Field Electron Microscope Sales Market Share by Country in 2022
- Figure 36. Americas Flat-Field Electron Microscope Revenue Market Share by Country in 2022
- Figure 37. Americas Flat-Field Electron Microscope Sales Market Share by Type (2018-2023)
- Figure 38. Americas Flat-Field Electron Microscope Sales Market Share by Application (2018-2023)
- Figure 39. United States Flat-Field Electron Microscope Revenue Growth 2018-2023 (\$ Millions)
- Figure 40. Canada Flat-Field Electron Microscope Revenue Growth 2018-2023 (\$ Millions)
- Figure 41. Mexico Flat-Field Electron Microscope Revenue Growth 2018-2023 (\$ Millions)
- Figure 42. Brazil Flat-Field Electron Microscope Revenue Growth 2018-2023 (\$ Millions)
- Figure 43. APAC Flat-Field Electron Microscope Sales Market Share by Region in 2022
- Figure 44. APAC Flat-Field Electron Microscope Revenue Market Share by Regions in 2022
- Figure 45. APAC Flat-Field Electron Microscope Sales Market Share by Type (2018-2023)
- Figure 46. APAC Flat-Field Electron Microscope Sales Market Share by Application (2018-2023)
- Figure 47. China Flat-Field Electron Microscope Revenue Growth 2018-2023 (\$ Millions)
- Figure 48. Japan Flat-Field Electron Microscope Revenue Growth 2018-2023 (\$



Millions)

Figure 49. South Korea Flat-Field Electron Microscope Revenue Growth 2018-2023 (\$ Millions)

Figure 50. Southeast Asia Flat-Field Electron Microscope Revenue Growth 2018-2023 (\$ Millions)

Figure 51. India Flat-Field Electron Microscope Revenue Growth 2018-2023 (\$ Millions)

Figure 52. Australia Flat-Field Electron Microscope Revenue Growth 2018-2023 (\$ Millions)

Figure 53. China Taiwan Flat-Field Electron Microscope Revenue Growth 2018-2023 (\$ Millions)

Figure 54. Europe Flat-Field Electron Microscope Sales Market Share by Country in 2022

Figure 55. Europe Flat-Field Electron Microscope Revenue Market Share by Country in 2022

Figure 56. Europe Flat-Field Electron Microscope Sales Market Share by Type (2018-2023)

Figure 57. Europe Flat-Field Electron Microscope Sales Market Share by Application (2018-2023)

Figure 58. Germany Flat-Field Electron Microscope Revenue Growth 2018-2023 (\$ Millions)

Figure 59. France Flat-Field Electron Microscope Revenue Growth 2018-2023 (\$ Millions)

Figure 60. UK Flat-Field Electron Microscope Revenue Growth 2018-2023 (\$ Millions)

Figure 61. Italy Flat-Field Electron Microscope Revenue Growth 2018-2023 (\$ Millions)

Figure 62. Russia Flat-Field Electron Microscope Revenue Growth 2018-2023 (\$ Millions)

Figure 63. Middle East & Africa Flat-Field Electron Microscope Sales Market Share by Country in 2022

Figure 64. Middle East & Africa Flat-Field Electron Microscope Revenue Market Share by Country in 2022

Figure 65. Middle East & Africa Flat-Field Electron Microscope Sales Market Share by Type (2018-2023)

Figure 66. Middle East & Africa Flat-Field Electron Microscope Sales Market Share by Application (2018-2023)

Figure 67. Egypt Flat-Field Electron Microscope Revenue Growth 2018-2023 (\$ Millions)

Figure 68. South Africa Flat-Field Electron Microscope Revenue Growth 2018-2023 (\$ Millions)

Figure 69. Israel Flat-Field Electron Microscope Revenue Growth 2018-2023 (\$ Millions)



- Figure 70. Turkey Flat-Field Electron Microscope Revenue Growth 2018-2023 (\$ Millions)
- Figure 71. GCC Country Flat-Field Electron Microscope Revenue Growth 2018-2023 (\$ Millions)
- Figure 72. Manufacturing Cost Structure Analysis of Flat-Field Electron Microscope in 2022
- Figure 73. Manufacturing Process Analysis of Flat-Field Electron Microscope
- Figure 74. Industry Chain Structure of Flat-Field Electron Microscope
- Figure 75. Channels of Distribution
- Figure 76. Global Flat-Field Electron Microscope Sales Market Forecast by Region (2024-2029)
- Figure 77. Global Flat-Field Electron Microscope Revenue Market Share Forecast by Region (2024-2029)
- Figure 78. Global Flat-Field Electron Microscope Sales Market Share Forecast by Type (2024-2029)
- Figure 79. Global Flat-Field Electron Microscope Revenue Market Share Forecast by Type (2024-2029)
- Figure 80. Global Flat-Field Electron Microscope Sales Market Share Forecast by Application (2024-2029)
- Figure 81. Global Flat-Field Electron Microscope Revenue Market Share Forecast by Application (2024-2029)



I would like to order

Product name: Global Flat-Field Electron Microscope Market Growth 2023-2029

Product link: https://marketpublishers.com/r/G537B65BD8C2EN.html

Price: US\$ 3,660.00 (Single User License / Electronic Delivery)

If you want to order Corporate License or Hard Copy, please, contact our Customer

Service:

info@marketpublishers.com

Payment

To pay by Credit Card (Visa, MasterCard, American Express, PayPal), please, click button on product page https://marketpublishers.com/r/G537B65BD8C2EN.html

To pay by Wire Transfer, please, fill in your contact details in the form below:

First name:	
Last name:	
Email:	
Company:	
Address:	
City:	
Zip code:	
Country:	
Tel:	
Fax:	
Your message:	
	**All fields are required
	Custumer signature

Please, note that by ordering from marketpublishers.com you are agreeing to our Terms & Conditions at https://marketpublishers.com/docs/terms.html

To place an order via fax simply print this form, fill in the information below and fax the completed form to +44 20 7900 3970