

Global Flame Retardant Workwear Market Growth 2023-2029

https://marketpublishers.com/r/GAC9B05584FEEN.html

Date: March 2023

Pages: 118

Price: US\$ 3,660.00 (Single User License)

ID: GAC9B05584FEEN

Abstracts

The report requires updating with new data and is sent in 48 hours after order is placed.

Flame-Resistant Workwear is specially designed so that it's less likely to catch fire when exposed to combustion and high temperatures. In cases where the fabric does ignite, it won't continue to burn once the heat source is removed.

LPI (LP Information)' newest research report, the "Flame Retardant Workwear Industry Forecast" looks at past sales and reviews total world Flame Retardant Workwear sales in 2022, providing a comprehensive analysis by region and market sector of projected Flame Retardant Workwear sales for 2023 through 2029. With Flame Retardant Workwear sales broken down by region, market sector and sub-sector, this report provides a detailed analysis in US\$ millions of the world Flame Retardant Workwear industry.

This Insight Report provides a comprehensive analysis of the global Flame Retardant Workwear landscape and highlights key trends related to product segmentation, company formation, revenue, and market share, latest development, and M&A activity. This report also analyzes the strategies of leading global companies with a focus on Flame Retardant Workwear portfolios and capabilities, market entry strategies, market positions, and geographic footprints, to better understand these firms' unique position in an accelerating global Flame Retardant Workwear market.

This Insight Report evaluates the key market trends, drivers, and affecting factors shaping the global outlook for Flame Retardant Workwear and breaks down the forecast by type, by application, geography, and market size to highlight emerging pockets of opportunity. With a transparent methodology based on hundreds of bottom-up



qualitative and quantitative market inputs, this study forecast offers a highly nuanced view of the current state and future trajectory in the global Flame Retardant Workwear.

The global Flame Retardant Workwear market size is projected to grow from US\$ million in 2022 to US\$ million in 2029; it is expected to grow at a CAGR of % from 2023 to 2029.

United States market for Flame Retardant Workwear is estimated to increase from US\$ million in 2022 to US\$ million by 2029, at a CAGR of % from 2023 through 2029.

China market for Flame Retardant Workwear is estimated to increase from US\$ million in 2022 to US\$ million by 2029, at a CAGR of % from 2023 through 2029.

Europe market for Flame Retardant Workwear is estimated to increase from US\$ million in 2022 to US\$ million by 2029, at a CAGR of % from 2023 through 2029.

Global key Flame Retardant Workwear players cover Radians, VF Corporation, DuPont, Glen Raven, Lakeland, Carhartt, Kimberly-Clark, Honeywell and Fristads Kansas Group, etc. In terms of revenue, the global two largest companies occupied for a share nearly % in 2022.

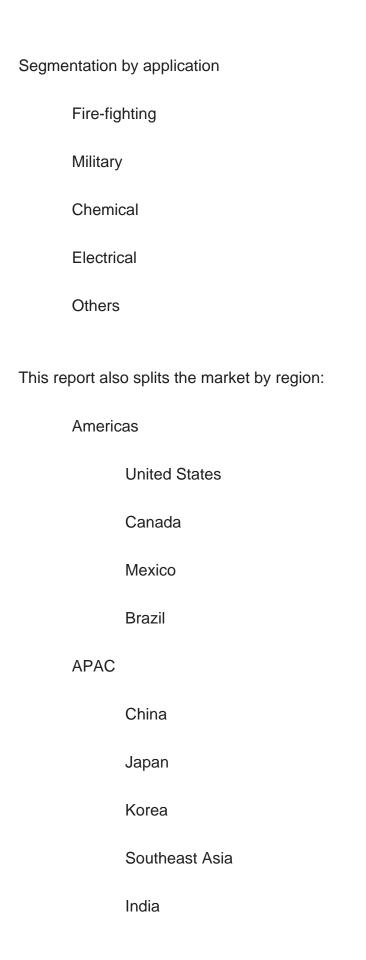
This report presents a comprehensive overview, market shares, and growth opportunities of Flame Retardant Workwear market by product type, application, key manufacturers and key regions and countries.

manufacturers and key regions and countries.		
Marke	t Segmentation:	
Segmentation by type		
	Shirts	
	Pants	
	Outerwear	

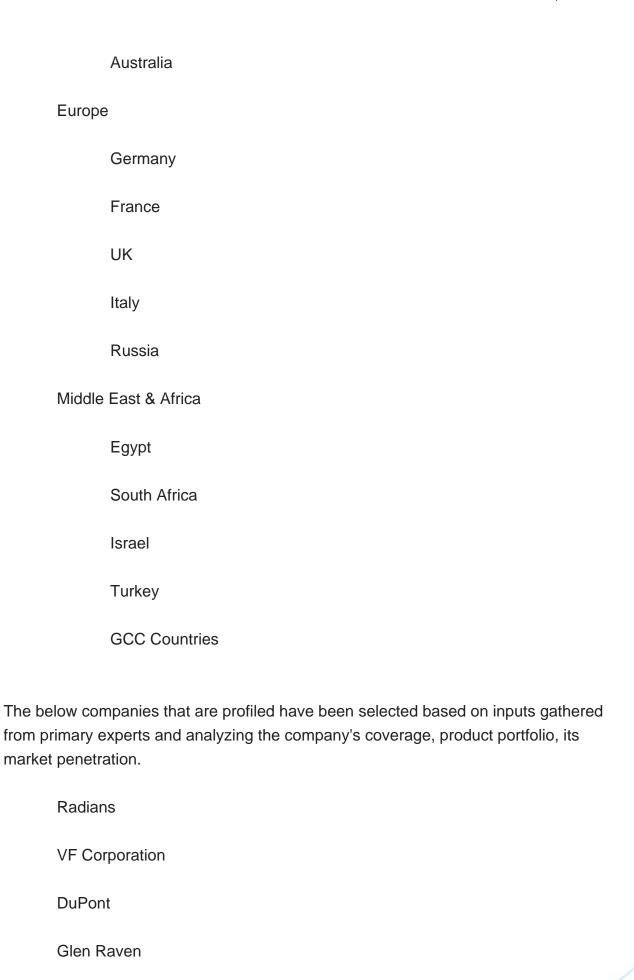
Others

Coveralls

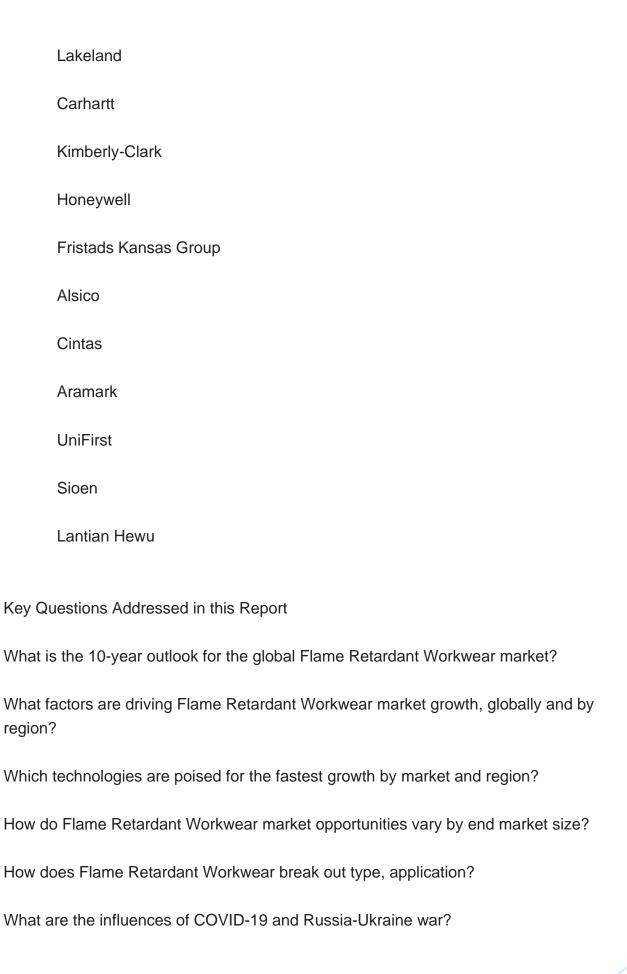














Contents

1 SCOPE OF THE REPORT

- 1.1 Market Introduction
- 1.2 Years Considered
- 1.3 Research Objectives
- 1.4 Market Research Methodology
- 1.5 Research Process and Data Source
- 1.6 Economic Indicators
- 1.7 Currency Considered
- 1.8 Market Estimation Caveats

2 EXECUTIVE SUMMARY

- 2.1 World Market Overview
 - 2.1.1 Global Flame Retardant Workwear Annual Sales 2018-2029
- 2.1.2 World Current & Future Analysis for Flame Retardant Workwear by Geographic Region, 2018, 2022 & 2029
- 2.1.3 World Current & Future Analysis for Flame Retardant Workwear by Country/Region, 2018, 2022 & 2029
- 2.2 Flame Retardant Workwear Segment by Type
 - 2.2.1 Shirts
 - 2.2.2 Pants
 - 2.2.3 Outerwear
 - 2.2.4 Coveralls
 - 2.2.5 Others
- 2.3 Flame Retardant Workwear Sales by Type
 - 2.3.1 Global Flame Retardant Workwear Sales Market Share by Type (2018-2023)
- 2.3.2 Global Flame Retardant Workwear Revenue and Market Share by Type (2018-2023)
- 2.3.3 Global Flame Retardant Workwear Sale Price by Type (2018-2023)
- 2.4 Flame Retardant Workwear Segment by Application
 - 2.4.1 Fire-fighting
 - 2.4.2 Military
 - 2.4.3 Chemical
 - 2.4.4 Electrical
 - 2.4.5 Others
- 2.5 Flame Retardant Workwear Sales by Application



- 2.5.1 Global Flame Retardant Workwear Sale Market Share by Application (2018-2023)
- 2.5.2 Global Flame Retardant Workwear Revenue and Market Share by Application (2018-2023)
- 2.5.3 Global Flame Retardant Workwear Sale Price by Application (2018-2023)

3 GLOBAL FLAME RETARDANT WORKWEAR BY COMPANY

- 3.1 Global Flame Retardant Workwear Breakdown Data by Company
 - 3.1.1 Global Flame Retardant Workwear Annual Sales by Company (2018-2023)
- 3.1.2 Global Flame Retardant Workwear Sales Market Share by Company (2018-2023)
- 3.2 Global Flame Retardant Workwear Annual Revenue by Company (2018-2023)
 - 3.2.1 Global Flame Retardant Workwear Revenue by Company (2018-2023)
- 3.2.2 Global Flame Retardant Workwear Revenue Market Share by Company (2018-2023)
- 3.3 Global Flame Retardant Workwear Sale Price by Company
- 3.4 Key Manufacturers Flame Retardant Workwear Producing Area Distribution, Sales Area, Product Type
 - 3.4.1 Key Manufacturers Flame Retardant Workwear Product Location Distribution
 - 3.4.2 Players Flame Retardant Workwear Products Offered
- 3.5 Market Concentration Rate Analysis
 - 3.5.1 Competition Landscape Analysis
 - 3.5.2 Concentration Ratio (CR3, CR5 and CR10) & (2018-2023)
- 3.6 New Products and Potential Entrants
- 3.7 Mergers & Acquisitions, Expansion

4 WORLD HISTORIC REVIEW FOR FLAME RETARDANT WORKWEAR BY GEOGRAPHIC REGION

- 4.1 World Historic Flame Retardant Workwear Market Size by Geographic Region (2018-2023)
- 4.1.1 Global Flame Retardant Workwear Annual Sales by Geographic Region (2018-2023)
- 4.1.2 Global Flame Retardant Workwear Annual Revenue by Geographic Region (2018-2023)
- 4.2 World Historic Flame Retardant Workwear Market Size by Country/Region (2018-2023)
 - 4.2.1 Global Flame Retardant Workwear Annual Sales by Country/Region (2018-2023)



- 4.2.2 Global Flame Retardant Workwear Annual Revenue by Country/Region (2018-2023)
- 4.3 Americas Flame Retardant Workwear Sales Growth
- 4.4 APAC Flame Retardant Workwear Sales Growth
- 4.5 Europe Flame Retardant Workwear Sales Growth
- 4.6 Middle East & Africa Flame Retardant Workwear Sales Growth

5 AMERICAS

- 5.1 Americas Flame Retardant Workwear Sales by Country
 - 5.1.1 Americas Flame Retardant Workwear Sales by Country (2018-2023)
 - 5.1.2 Americas Flame Retardant Workwear Revenue by Country (2018-2023)
- 5.2 Americas Flame Retardant Workwear Sales by Type
- 5.3 Americas Flame Retardant Workwear Sales by Application
- 5.4 United States
- 5.5 Canada
- 5.6 Mexico
- 5.7 Brazil

6 APAC

- 6.1 APAC Flame Retardant Workwear Sales by Region
 - 6.1.1 APAC Flame Retardant Workwear Sales by Region (2018-2023)
- 6.1.2 APAC Flame Retardant Workwear Revenue by Region (2018-2023)
- 6.2 APAC Flame Retardant Workwear Sales by Type
- 6.3 APAC Flame Retardant Workwear Sales by Application
- 6.4 China
- 6.5 Japan
- 6.6 South Korea
- 6.7 Southeast Asia
- 6.8 India
- 6.9 Australia
- 6.10 China Taiwan

7 EUROPE

- 7.1 Europe Flame Retardant Workwear by Country
 - 7.1.1 Europe Flame Retardant Workwear Sales by Country (2018-2023)
 - 7.1.2 Europe Flame Retardant Workwear Revenue by Country (2018-2023)



- 7.2 Europe Flame Retardant Workwear Sales by Type
- 7.3 Europe Flame Retardant Workwear Sales by Application
- 7.4 Germany
- 7.5 France
- 7.6 UK
- 7.7 Italy
- 7.8 Russia

8 MIDDLE EAST & AFRICA

- 8.1 Middle East & Africa Flame Retardant Workwear by Country
 - 8.1.1 Middle East & Africa Flame Retardant Workwear Sales by Country (2018-2023)
- 8.1.2 Middle East & Africa Flame Retardant Workwear Revenue by Country (2018-2023)
- 8.2 Middle East & Africa Flame Retardant Workwear Sales by Type
- 8.3 Middle East & Africa Flame Retardant Workwear Sales by Application
- 8.4 Egypt
- 8.5 South Africa
- 8.6 Israel
- 8.7 Turkey
- 8.8 GCC Countries

9 MARKET DRIVERS, CHALLENGES AND TRENDS

- 9.1 Market Drivers & Growth Opportunities
- 9.2 Market Challenges & Risks
- 9.3 Industry Trends

10 MANUFACTURING COST STRUCTURE ANALYSIS

- 10.1 Raw Material and Suppliers
- 10.2 Manufacturing Cost Structure Analysis of Flame Retardant Workwear
- 10.3 Manufacturing Process Analysis of Flame Retardant Workwear
- 10.4 Industry Chain Structure of Flame Retardant Workwear

11 MARKETING, DISTRIBUTORS AND CUSTOMER

- 11.1 Sales Channel
 - 11.1.1 Direct Channels



- 11.1.2 Indirect Channels
- 11.2 Flame Retardant Workwear Distributors
- 11.3 Flame Retardant Workwear Customer

12 WORLD FORECAST REVIEW FOR FLAME RETARDANT WORKWEAR BY GEOGRAPHIC REGION

- 12.1 Global Flame Retardant Workwear Market Size Forecast by Region
 - 12.1.1 Global Flame Retardant Workwear Forecast by Region (2024-2029)
- 12.1.2 Global Flame Retardant Workwear Annual Revenue Forecast by Region (2024-2029)
- 12.2 Americas Forecast by Country
- 12.3 APAC Forecast by Region
- 12.4 Europe Forecast by Country
- 12.5 Middle East & Africa Forecast by Country
- 12.6 Global Flame Retardant Workwear Forecast by Type
- 12.7 Global Flame Retardant Workwear Forecast by Application

13 KEY PLAYERS ANALYSIS

- 13.1 Radians
 - 13.1.1 Radians Company Information
 - 13.1.2 Radians Flame Retardant Workwear Product Portfolios and Specifications
- 13.1.3 Radians Flame Retardant Workwear Sales, Revenue, Price and Gross Margin (2018-2023)
 - 13.1.4 Radians Main Business Overview
 - 13.1.5 Radians Latest Developments
- 13.2 VF Corporation
- 13.2.1 VF Corporation Company Information
- 13.2.2 VF Corporation Flame Retardant Workwear Product Portfolios and Specifications
- 13.2.3 VF Corporation Flame Retardant Workwear Sales, Revenue, Price and Gross Margin (2018-2023)
 - 13.2.4 VF Corporation Main Business Overview
 - 13.2.5 VF Corporation Latest Developments
- 13.3 DuPont
 - 13.3.1 DuPont Company Information
 - 13.3.2 DuPont Flame Retardant Workwear Product Portfolios and Specifications
- 13.3.3 DuPont Flame Retardant Workwear Sales, Revenue, Price and Gross Margin



(2018-2023)

- 13.3.4 DuPont Main Business Overview
- 13.3.5 DuPont Latest Developments
- 13.4 Glen Raven
 - 13.4.1 Glen Raven Company Information
 - 13.4.2 Glen Raven Flame Retardant Workwear Product Portfolios and Specifications
- 13.4.3 Glen Raven Flame Retardant Workwear Sales, Revenue, Price and Gross Margin (2018-2023)
 - 13.4.4 Glen Raven Main Business Overview
 - 13.4.5 Glen Raven Latest Developments
- 13.5 Lakeland
 - 13.5.1 Lakeland Company Information
- 13.5.2 Lakeland Flame Retardant Workwear Product Portfolios and Specifications
- 13.5.3 Lakeland Flame Retardant Workwear Sales, Revenue, Price and Gross Margin (2018-2023)
 - 13.5.4 Lakeland Main Business Overview
 - 13.5.5 Lakeland Latest Developments
- 13.6 Carhartt
 - 13.6.1 Carhartt Company Information
 - 13.6.2 Carhartt Flame Retardant Workwear Product Portfolios and Specifications
- 13.6.3 Carhartt Flame Retardant Workwear Sales, Revenue, Price and Gross Margin (2018-2023)
 - 13.6.4 Carhartt Main Business Overview
 - 13.6.5 Carhartt Latest Developments
- 13.7 Kimberly-Clark
 - 13.7.1 Kimberly-Clark Company Information
- 13.7.2 Kimberly-Clark Flame Retardant Workwear Product Portfolios and

Specifications

- 13.7.3 Kimberly-Clark Flame Retardant Workwear Sales, Revenue, Price and Gross Margin (2018-2023)
 - 13.7.4 Kimberly-Clark Main Business Overview
 - 13.7.5 Kimberly-Clark Latest Developments
- 13.8 Honeywell
 - 13.8.1 Honeywell Company Information
 - 13.8.2 Honeywell Flame Retardant Workwear Product Portfolios and Specifications
- 13.8.3 Honeywell Flame Retardant Workwear Sales, Revenue, Price and Gross Margin (2018-2023)
- 13.8.4 Honeywell Main Business Overview
- 13.8.5 Honeywell Latest Developments



- 13.9 Fristads Kansas Group
 - 13.9.1 Fristads Kansas Group Company Information
- 13.9.2 Fristads Kansas Group Flame Retardant Workwear Product Portfolios and Specifications
- 13.9.3 Fristads Kansas Group Flame Retardant Workwear Sales, Revenue, Price and Gross Margin (2018-2023)
 - 13.9.4 Fristads Kansas Group Main Business Overview
 - 13.9.5 Fristads Kansas Group Latest Developments
- 13.10 Alsico
 - 13.10.1 Alsico Company Information
 - 13.10.2 Alsico Flame Retardant Workwear Product Portfolios and Specifications
- 13.10.3 Alsico Flame Retardant Workwear Sales, Revenue, Price and Gross Margin (2018-2023)
 - 13.10.4 Alsico Main Business Overview
 - 13.10.5 Alsico Latest Developments
- 13.11 Cintas
 - 13.11.1 Cintas Company Information
 - 13.11.2 Cintas Flame Retardant Workwear Product Portfolios and Specifications
- 13.11.3 Cintas Flame Retardant Workwear Sales, Revenue, Price and Gross Margin (2018-2023)
 - 13.11.4 Cintas Main Business Overview
 - 13.11.5 Cintas Latest Developments
- 13.12 Aramark
 - 13.12.1 Aramark Company Information
 - 13.12.2 Aramark Flame Retardant Workwear Product Portfolios and Specifications
- 13.12.3 Aramark Flame Retardant Workwear Sales, Revenue, Price and Gross Margin (2018-2023)
 - 13.12.4 Aramark Main Business Overview
 - 13.12.5 Aramark Latest Developments
- 13.13 UniFirst
 - 13.13.1 UniFirst Company Information
 - 13.13.2 UniFirst Flame Retardant Workwear Product Portfolios and Specifications
- 13.13.3 UniFirst Flame Retardant Workwear Sales, Revenue, Price and Gross Margin (2018-2023)
 - 13.13.4 UniFirst Main Business Overview
 - 13.13.5 UniFirst Latest Developments
- 13.14 Sioen
 - 13.14.1 Sioen Company Information
 - 13.14.2 Sioen Flame Retardant Workwear Product Portfolios and Specifications



- 13.14.3 Sioen Flame Retardant Workwear Sales, Revenue, Price and Gross Margin (2018-2023)
 - 13.14.4 Sioen Main Business Overview
 - 13.14.5 Sioen Latest Developments
- 13.15 Lantian Hewu
 - 13.15.1 Lantian Hewu Company Information
- 13.15.2 Lantian Hewu Flame Retardant Workwear Product Portfolios and Specifications
- 13.15.3 Lantian Hewu Flame Retardant Workwear Sales, Revenue, Price and Gross Margin (2018-2023)
 - 13.15.4 Lantian Hewu Main Business Overview
 - 13.15.5 Lantian Hewu Latest Developments

14 RESEARCH FINDINGS AND CONCLUSION



List Of Tables

LIST OF TABLES

- Table 1. Flame Retardant Workwear Annual Sales CAGR by Geographic Region (2018, 2022 & 2029) & (\$ millions)
- Table 2. Flame Retardant Workwear Annual Sales CAGR by Country/Region (2018, 2022 & 2029) & (\$ millions)
- Table 3. Major Players of Shirts
- Table 4. Major Players of Pants
- Table 5. Major Players of Outerwear
- Table 6. Major Players of Coveralls
- Table 7. Major Players of Others
- Table 8. Global Flame Retardant Workwear Sales by Type (2018-2023) & (K Units)
- Table 9. Global Flame Retardant Workwear Sales Market Share by Type (2018-2023)
- Table 10. Global Flame Retardant Workwear Revenue by Type (2018-2023) & (\$ million)
- Table 11. Global Flame Retardant Workwear Revenue Market Share by Type (2018-2023)
- Table 12. Global Flame Retardant Workwear Sale Price by Type (2018-2023) & (US\$/Unit)
- Table 13. Global Flame Retardant Workwear Sales by Application (2018-2023) & (K Units)
- Table 14. Global Flame Retardant Workwear Sales Market Share by Application (2018-2023)
- Table 15. Global Flame Retardant Workwear Revenue by Application (2018-2023)
- Table 16. Global Flame Retardant Workwear Revenue Market Share by Application (2018-2023)
- Table 17. Global Flame Retardant Workwear Sale Price by Application (2018-2023) & (US\$/Unit)
- Table 18. Global Flame Retardant Workwear Sales by Company (2018-2023) & (K Units)
- Table 19. Global Flame Retardant Workwear Sales Market Share by Company (2018-2023)
- Table 20. Global Flame Retardant Workwear Revenue by Company (2018-2023) (\$ Millions)
- Table 21. Global Flame Retardant Workwear Revenue Market Share by Company (2018-2023)
- Table 22. Global Flame Retardant Workwear Sale Price by Company (2018-2023) &



(US\$/Unit)

- Table 23. Key Manufacturers Flame Retardant Workwear Producing Area Distribution and Sales Area
- Table 24. Players Flame Retardant Workwear Products Offered
- Table 25. Flame Retardant Workwear Concentration Ratio (CR3, CR5 and CR10) & (2018-2023)
- Table 26. New Products and Potential Entrants
- Table 27. Mergers & Acquisitions, Expansion
- Table 28. Global Flame Retardant Workwear Sales by Geographic Region (2018-2023) & (K Units)
- Table 29. Global Flame Retardant Workwear Sales Market Share Geographic Region (2018-2023)
- Table 30. Global Flame Retardant Workwear Revenue by Geographic Region (2018-2023) & (\$ millions)
- Table 31. Global Flame Retardant Workwear Revenue Market Share by Geographic Region (2018-2023)
- Table 32. Global Flame Retardant Workwear Sales by Country/Region (2018-2023) & (K Units)
- Table 33. Global Flame Retardant Workwear Sales Market Share by Country/Region (2018-2023)
- Table 34. Global Flame Retardant Workwear Revenue by Country/Region (2018-2023) & (\$ millions)
- Table 35. Global Flame Retardant Workwear Revenue Market Share by Country/Region (2018-2023)
- Table 36. Americas Flame Retardant Workwear Sales by Country (2018-2023) & (K Units)
- Table 37. Americas Flame Retardant Workwear Sales Market Share by Country (2018-2023)
- Table 38. Americas Flame Retardant Workwear Revenue by Country (2018-2023) & (\$ Millions)
- Table 39. Americas Flame Retardant Workwear Revenue Market Share by Country (2018-2023)
- Table 40. Americas Flame Retardant Workwear Sales by Type (2018-2023) & (K Units)
- Table 41. Americas Flame Retardant Workwear Sales by Application (2018-2023) & (K Units)
- Table 42. APAC Flame Retardant Workwear Sales by Region (2018-2023) & (K Units)
- Table 43. APAC Flame Retardant Workwear Sales Market Share by Region (2018-2023)
- Table 44. APAC Flame Retardant Workwear Revenue by Region (2018-2023) & (\$



Millions)

- Table 45. APAC Flame Retardant Workwear Revenue Market Share by Region (2018-2023)
- Table 46. APAC Flame Retardant Workwear Sales by Type (2018-2023) & (K Units)
- Table 47. APAC Flame Retardant Workwear Sales by Application (2018-2023) & (K Units)
- Table 48. Europe Flame Retardant Workwear Sales by Country (2018-2023) & (K Units)
- Table 49. Europe Flame Retardant Workwear Sales Market Share by Country (2018-2023)
- Table 50. Europe Flame Retardant Workwear Revenue by Country (2018-2023) & (\$ Millions)
- Table 51. Europe Flame Retardant Workwear Revenue Market Share by Country (2018-2023)
- Table 52. Europe Flame Retardant Workwear Sales by Type (2018-2023) & (K Units)
- Table 53. Europe Flame Retardant Workwear Sales by Application (2018-2023) & (K Units)
- Table 54. Middle East & Africa Flame Retardant Workwear Sales by Country (2018-2023) & (K Units)
- Table 55. Middle East & Africa Flame Retardant Workwear Sales Market Share by Country (2018-2023)
- Table 56. Middle East & Africa Flame Retardant Workwear Revenue by Country (2018-2023) & (\$ Millions)
- Table 57. Middle East & Africa Flame Retardant Workwear Revenue Market Share by Country (2018-2023)
- Table 58. Middle East & Africa Flame Retardant Workwear Sales by Type (2018-2023) & (K Units)
- Table 59. Middle East & Africa Flame Retardant Workwear Sales by Application (2018-2023) & (K Units)
- Table 60. Key Market Drivers & Growth Opportunities of Flame Retardant Workwear
- Table 61. Key Market Challenges & Risks of Flame Retardant Workwear
- Table 62. Key Industry Trends of Flame Retardant Workwear
- Table 63. Flame Retardant Workwear Raw Material
- Table 64. Key Suppliers of Raw Materials
- Table 65. Flame Retardant Workwear Distributors List
- Table 66. Flame Retardant Workwear Customer List
- Table 67. Global Flame Retardant Workwear Sales Forecast by Region (2024-2029) & (K Units)
- Table 68. Global Flame Retardant Workwear Revenue Forecast by Region (2024-2029) & (\$ millions)



Table 69. Americas Flame Retardant Workwear Sales Forecast by Country (2024-2029) & (K Units)

Table 70. Americas Flame Retardant Workwear Revenue Forecast by Country (2024-2029) & (\$ millions)

Table 71. APAC Flame Retardant Workwear Sales Forecast by Region (2024-2029) & (K Units)

Table 72. APAC Flame Retardant Workwear Revenue Forecast by Region (2024-2029) & (\$ millions)

Table 73. Europe Flame Retardant Workwear Sales Forecast by Country (2024-2029) & (K Units)

Table 74. Europe Flame Retardant Workwear Revenue Forecast by Country (2024-2029) & (\$ millions)

Table 75. Middle East & Africa Flame Retardant Workwear Sales Forecast by Country (2024-2029) & (K Units)

Table 76. Middle East & Africa Flame Retardant Workwear Revenue Forecast by Country (2024-2029) & (\$ millions)

Table 77. Global Flame Retardant Workwear Sales Forecast by Type (2024-2029) & (K Units)

Table 78. Global Flame Retardant Workwear Revenue Forecast by Type (2024-2029) & (\$ Millions)

Table 79. Global Flame Retardant Workwear Sales Forecast by Application (2024-2029) & (K Units)

Table 80. Global Flame Retardant Workwear Revenue Forecast by Application (2024-2029) & (\$ Millions)

Table 81. Radians Basic Information, Flame Retardant Workwear Manufacturing Base, Sales Area and Its Competitors

Table 82. Radians Flame Retardant Workwear Product Portfolios and Specifications

Table 83. Radians Flame Retardant Workwear Sales (K Units), Revenue (\$ Million),

Price (US\$/Unit) and Gross Margin (2018-2023)

Table 84. Radians Main Business

Table 85. Radians Latest Developments

Table 86. VF Corporation Basic Information, Flame Retardant Workwear Manufacturing Base, Sales Area and Its Competitors

Table 87. VF Corporation Flame Retardant Workwear Product Portfolios and Specifications

Table 88. VF Corporation Flame Retardant Workwear Sales (K Units), Revenue (\$ Million), Price (US\$/Unit) and Gross Margin (2018-2023)

Table 89. VF Corporation Main Business

Table 90. VF Corporation Latest Developments



Table 91. DuPont Basic Information, Flame Retardant Workwear Manufacturing Base, Sales Area and Its Competitors

Table 92. DuPont Flame Retardant Workwear Product Portfolios and Specifications

Table 93. DuPont Flame Retardant Workwear Sales (K Units), Revenue (\$ Million),

Price (US\$/Unit) and Gross Margin (2018-2023)

Table 94. DuPont Main Business

Table 95. DuPont Latest Developments

Table 96. Glen Raven Basic Information, Flame Retardant Workwear Manufacturing

Base, Sales Area and Its Competitors

Table 97. Glen Raven Flame Retardant Workwear Product Portfolios and Specifications

Table 98. Glen Raven Flame Retardant Workwear Sales (K Units), Revenue (\$ Million),

Price (US\$/Unit) and Gross Margin (2018-2023)

Table 99. Glen Raven Main Business

Table 100. Glen Raven Latest Developments

Table 101. Lakeland Basic Information, Flame Retardant Workwear Manufacturing

Base, Sales Area and Its Competitors

Table 102. Lakeland Flame Retardant Workwear Product Portfolios and Specifications

Table 103. Lakeland Flame Retardant Workwear Sales (K Units), Revenue (\$ Million),

Price (US\$/Unit) and Gross Margin (2018-2023)

Table 104. Lakeland Main Business

Table 105. Lakeland Latest Developments

Table 106. Carhartt Basic Information, Flame Retardant Workwear Manufacturing Base,

Sales Area and Its Competitors

Table 107. Carhartt Flame Retardant Workwear Product Portfolios and Specifications

Table 108. Carhartt Flame Retardant Workwear Sales (K Units), Revenue (\$ Million),

Price (US\$/Unit) and Gross Margin (2018-2023)

Table 109. Carhartt Main Business

Table 110. Carhartt Latest Developments

Table 111. Kimberly-Clark Basic Information, Flame Retardant Workwear Manufacturing

Base, Sales Area and Its Competitors

Table 112. Kimberly-Clark Flame Retardant Workwear Product Portfolios and

Specifications

Table 113. Kimberly-Clark Flame Retardant Workwear Sales (K Units), Revenue (\$

Million), Price (US\$/Unit) and Gross Margin (2018-2023)

Table 114. Kimberly-Clark Main Business

Table 115. Kimberly-Clark Latest Developments

Table 116. Honeywell Basic Information, Flame Retardant Workwear Manufacturing

Base, Sales Area and Its Competitors

Table 117. Honeywell Flame Retardant Workwear Product Portfolios and Specifications



Table 118. Honeywell Flame Retardant Workwear Sales (K Units), Revenue (\$ Million),

Price (US\$/Unit) and Gross Margin (2018-2023)

Table 119. Honeywell Main Business

Table 120. Honeywell Latest Developments

Table 121. Fristads Kansas Group Basic Information, Flame Retardant Workwear

Manufacturing Base, Sales Area and Its Competitors

Table 122. Fristads Kansas Group Flame Retardant Workwear Product Portfolios and

Specifications

Table 123. Fristads Kansas Group Flame Retardant Workwear Sales (K Units),

Revenue (\$ Million), Price (US\$/Unit) and Gross Margin (2018-2023)

Table 124. Fristads Kansas Group Main Business

Table 125. Fristads Kansas Group Latest Developments

Table 126. Alsico Basic Information, Flame Retardant Workwear Manufacturing Base,

Sales Area and Its Competitors

Table 127. Alsico Flame Retardant Workwear Product Portfolios and Specifications

Table 128. Alsico Flame Retardant Workwear Sales (K Units), Revenue (\$ Million),

Price (US\$/Unit) and Gross Margin (2018-2023)

Table 129. Alsico Main Business

Table 130. Alsico Latest Developments

Table 131. Cintas Basic Information, Flame Retardant Workwear Manufacturing Base,

Sales Area and Its Competitors

Table 132. Cintas Flame Retardant Workwear Product Portfolios and Specifications

Table 133. Cintas Flame Retardant Workwear Sales (K Units), Revenue (\$ Million),

Price (US\$/Unit) and Gross Margin (2018-2023)

Table 134. Cintas Main Business

Table 135. Cintas Latest Developments

Table 136. Aramark Basic Information, Flame Retardant Workwear Manufacturing

Base, Sales Area and Its Competitors

Table 137. Aramark Flame Retardant Workwear Product Portfolios and Specifications

Table 138. Aramark Flame Retardant Workwear Sales (K Units), Revenue (\$ Million),

Price (US\$/Unit) and Gross Margin (2018-2023)

Table 139. Aramark Main Business

Table 140. Aramark Latest Developments

Table 141. UniFirst Basic Information, Flame Retardant Workwear Manufacturing Base,

Sales Area and Its Competitors

Table 142. UniFirst Flame Retardant Workwear Product Portfolios and Specifications

Table 143. UniFirst Flame Retardant Workwear Sales (K Units), Revenue (\$ Million),

Price (US\$/Unit) and Gross Margin (2018-2023)

Table 144. UniFirst Main Business



Table 145. UniFirst Latest Developments

Table 146. Sioen Basic Information, Flame Retardant Workwear Manufacturing Base,

Sales Area and Its Competitors

Table 147. Sioen Flame Retardant Workwear Product Portfolios and Specifications

Table 148. Sioen Flame Retardant Workwear Sales (K Units), Revenue (\$ Million),

Price (US\$/Unit) and Gross Margin (2018-2023)

Table 149. Sioen Main Business

Table 150. Sioen Latest Developments

Table 151. Lantian Hewu Basic Information, Flame Retardant Workwear Manufacturing

Base, Sales Area and Its Competitors

Table 152. Lantian Hewu Flame Retardant Workwear Product Portfolios and

Specifications

Table 153. Lantian Hewu Flame Retardant Workwear Sales (K Units), Revenue (\$

Million), Price (US\$/Unit) and Gross Margin (2018-2023)

Table 154. Lantian Hewu Main Business

Table 155. Lantian Hewu Latest Developments



List Of Figures

LIST OF FIGURES

- Figure 1. Picture of Flame Retardant Workwear
- Figure 2. Flame Retardant Workwear Report Years Considered
- Figure 3. Research Objectives
- Figure 4. Research Methodology
- Figure 5. Research Process and Data Source
- Figure 6. Global Flame Retardant Workwear Sales Growth Rate 2018-2029 (K Units)
- Figure 7. Global Flame Retardant Workwear Revenue Growth Rate 2018-2029 (\$ Millions)
- Figure 8. Flame Retardant Workwear Sales by Region (2018, 2022 & 2029) & (\$ Millions)
- Figure 9. Product Picture of Shirts
- Figure 10. Product Picture of Pants
- Figure 11. Product Picture of Outerwear
- Figure 12. Product Picture of Coveralls
- Figure 13. Product Picture of Others
- Figure 14. Global Flame Retardant Workwear Sales Market Share by Type in 2022
- Figure 15. Global Flame Retardant Workwear Revenue Market Share by Type (2018-2023)
- Figure 16. Flame Retardant Workwear Consumed in Fire-fighting
- Figure 17. Global Flame Retardant Workwear Market: Fire-fighting (2018-2023) & (K Units)
- Figure 18. Flame Retardant Workwear Consumed in Military
- Figure 19. Global Flame Retardant Workwear Market: Military (2018-2023) & (K Units)
- Figure 20. Flame Retardant Workwear Consumed in Chemical
- Figure 21. Global Flame Retardant Workwear Market: Chemical (2018-2023) & (K Units)
- Figure 22. Flame Retardant Workwear Consumed in Electrical
- Figure 23. Global Flame Retardant Workwear Market: Electrical (2018-2023) & (K Units)
- Figure 24. Flame Retardant Workwear Consumed in Others
- Figure 25. Global Flame Retardant Workwear Market: Others (2018-2023) & (K Units)
- Figure 26. Global Flame Retardant Workwear Sales Market Share by Application (2022)
- Figure 27. Global Flame Retardant Workwear Revenue Market Share by Application in 2022
- Figure 28. Flame Retardant Workwear Sales Market by Company in 2022 (K Units)
- Figure 29. Global Flame Retardant Workwear Sales Market Share by Company in 2022



- Figure 30. Flame Retardant Workwear Revenue Market by Company in 2022 (\$ Million)
- Figure 31. Global Flame Retardant Workwear Revenue Market Share by Company in 2022
- Figure 32. Global Flame Retardant Workwear Sales Market Share by Geographic Region (2018-2023)
- Figure 33. Global Flame Retardant Workwear Revenue Market Share by Geographic Region in 2022
- Figure 34. Americas Flame Retardant Workwear Sales 2018-2023 (K Units)
- Figure 35. Americas Flame Retardant Workwear Revenue 2018-2023 (\$ Millions)
- Figure 36. APAC Flame Retardant Workwear Sales 2018-2023 (K Units)
- Figure 37. APAC Flame Retardant Workwear Revenue 2018-2023 (\$ Millions)
- Figure 38. Europe Flame Retardant Workwear Sales 2018-2023 (K Units)
- Figure 39. Europe Flame Retardant Workwear Revenue 2018-2023 (\$ Millions)
- Figure 40. Middle East & Africa Flame Retardant Workwear Sales 2018-2023 (K Units)
- Figure 41. Middle East & Africa Flame Retardant Workwear Revenue 2018-2023 (\$ Millions)
- Figure 42. Americas Flame Retardant Workwear Sales Market Share by Country in 2022
- Figure 43. Americas Flame Retardant Workwear Revenue Market Share by Country in 2022
- Figure 44. Americas Flame Retardant Workwear Sales Market Share by Type (2018-2023)
- Figure 45. Americas Flame Retardant Workwear Sales Market Share by Application (2018-2023)
- Figure 46. United States Flame Retardant Workwear Revenue Growth 2018-2023 (\$ Millions)
- Figure 47. Canada Flame Retardant Workwear Revenue Growth 2018-2023 (\$ Millions)
- Figure 48. Mexico Flame Retardant Workwear Revenue Growth 2018-2023 (\$ Millions)
- Figure 49. Brazil Flame Retardant Workwear Revenue Growth 2018-2023 (\$ Millions)
- Figure 50. APAC Flame Retardant Workwear Sales Market Share by Region in 2022
- Figure 51. APAC Flame Retardant Workwear Revenue Market Share by Regions in 2022
- Figure 52. APAC Flame Retardant Workwear Sales Market Share by Type (2018-2023)
- Figure 53. APAC Flame Retardant Workwear Sales Market Share by Application (2018-2023)
- Figure 54. China Flame Retardant Workwear Revenue Growth 2018-2023 (\$ Millions)
- Figure 55. Japan Flame Retardant Workwear Revenue Growth 2018-2023 (\$ Millions)
- Figure 56. South Korea Flame Retardant Workwear Revenue Growth 2018-2023 (\$ Millions)



- Figure 57. Southeast Asia Flame Retardant Workwear Revenue Growth 2018-2023 (\$ Millions)
- Figure 58. India Flame Retardant Workwear Revenue Growth 2018-2023 (\$ Millions)
- Figure 59. Australia Flame Retardant Workwear Revenue Growth 2018-2023 (\$ Millions)
- Figure 60. China Taiwan Flame Retardant Workwear Revenue Growth 2018-2023 (\$ Millions)
- Figure 61. Europe Flame Retardant Workwear Sales Market Share by Country in 2022
- Figure 62. Europe Flame Retardant Workwear Revenue Market Share by Country in 2022
- Figure 63. Europe Flame Retardant Workwear Sales Market Share by Type (2018-2023)
- Figure 64. Europe Flame Retardant Workwear Sales Market Share by Application (2018-2023)
- Figure 65. Germany Flame Retardant Workwear Revenue Growth 2018-2023 (\$ Millions)
- Figure 66. France Flame Retardant Workwear Revenue Growth 2018-2023 (\$ Millions)
- Figure 67. UK Flame Retardant Workwear Revenue Growth 2018-2023 (\$ Millions)
- Figure 68. Italy Flame Retardant Workwear Revenue Growth 2018-2023 (\$ Millions)
- Figure 69. Russia Flame Retardant Workwear Revenue Growth 2018-2023 (\$ Millions)
- Figure 70. Middle East & Africa Flame Retardant Workwear Sales Market Share by Country in 2022
- Figure 71. Middle East & Africa Flame Retardant Workwear Revenue Market Share by Country in 2022
- Figure 72. Middle East & Africa Flame Retardant Workwear Sales Market Share by Type (2018-2023)
- Figure 73. Middle East & Africa Flame Retardant Workwear Sales Market Share by Application (2018-2023)
- Figure 74. Egypt Flame Retardant Workwear Revenue Growth 2018-2023 (\$ Millions)
- Figure 75. South Africa Flame Retardant Workwear Revenue Growth 2018-2023 (\$ Millions)
- Figure 76. Israel Flame Retardant Workwear Revenue Growth 2018-2023 (\$ Millions)
- Figure 77. Turkey Flame Retardant Workwear Revenue Growth 2018-2023 (\$ Millions)
- Figure 78. GCC Country Flame Retardant Workwear Revenue Growth 2018-2023 (\$ Millions)
- Figure 79. Manufacturing Cost Structure Analysis of Flame Retardant Workwear in 2022
- Figure 80. Manufacturing Process Analysis of Flame Retardant Workwear
- Figure 81. Industry Chain Structure of Flame Retardant Workwear
- Figure 82. Channels of Distribution



Figure 83. Global Flame Retardant Workwear Sales Market Forecast by Region (2024-2029)

Figure 84. Global Flame Retardant Workwear Revenue Market Share Forecast by Region (2024-2029)

Figure 85. Global Flame Retardant Workwear Sales Market Share Forecast by Type (2024-2029)

Figure 86. Global Flame Retardant Workwear Revenue Market Share Forecast by Type (2024-2029)

Figure 87. Global Flame Retardant Workwear Sales Market Share Forecast by Application (2024-2029)

Figure 88. Global Flame Retardant Workwear Revenue Market Share Forecast by Application (2024-2029)



I would like to order

Product name: Global Flame Retardant Workwear Market Growth 2023-2029

Product link: https://marketpublishers.com/r/GAC9B05584FEEN.html

Price: US\$ 3,660.00 (Single User License / Electronic Delivery)

If you want to order Corporate License or Hard Copy, please, contact our Customer

Service:

info@marketpublishers.com

Payment

To pay by Credit Card (Visa, MasterCard, American Express, PayPal), please, click button on product page https://marketpublishers.com/r/GAC9B05584FEEN.html

To pay by Wire Transfer, please, fill in your contact details in the form below:

First name:	
Last name:	
Email:	
Company:	
Address:	
City:	
Zip code:	
Country:	
Tel:	
Fax:	
Your message:	
	**All fields are required
	Custumer signature

Please, note that by ordering from marketpublishers.com you are agreeing to our Terms & Conditions at https://marketpublishers.com/docs/terms.html

To place an order via fax simply print this form, fill in the information below and fax the completed form to +44 20 7900 3970