

# Global Fixed In-Line Inductor Market Growth 2024-2030

https://marketpublishers.com/r/G41CFA8D9933EN.html

Date: May 2024

Pages: 122

Price: US\$ 3,660.00 (Single User License)

ID: G41CFA8D9933EN

### **Abstracts**

The report requires updating with new data and is sent in 48 hours after order is placed.

A Fixed In-Line Inductor is a passive electronic component used to introduce inductance into an electrical circuit. It is typically a coil of wire wound around a core, which creates a magnetic field when current passes through it. Its purpose is to filter out unwanted high-frequency noise and improve the efficiency of the circuit by controlling the flow of current. Fixed In-Line Inductors are permanently attached in the circuit and cannot be adjusted or changed.

The global Fixed In-Line Inductor market size is projected to grow from US\$ million in 2024 to US\$ million in 2030; it is expected to grow at a CAGR of %from 2024 to 2030.

LP Information, Inc. (LPI) 'newest research report, the "Fixed In-Line Inductor Industry Forecast" looks at past sales and reviews total world Fixed In-Line Inductor sales in 2023, providing a comprehensive analysis by region and market sector of projected Fixed In-Line Inductor sales for 2024 through 2030. With Fixed In-Line Inductor sales broken down by region, market sector and sub-sector, this report provides a detailed analysis in US\$ millions of the world Fixed In-Line Inductor industry.

This Insight Report provides a comprehensive analysis of the global Fixed In-Line Inductor landscape and highlights key trends related to product segmentation, company formation, revenue, and market share, latest development, and M&A activity. This report also analyzes the strategies of leading global companies with a focus on Fixed In-Line Inductor portfolios and capabilities, market entry strategies, market positions, and geographic footprints, to better understand these firms' unique position in an accelerating global Fixed In-Line Inductor market.



This Insight Report evaluates the key market trends, drivers, and affecting factors shaping the global outlook for Fixed In-Line Inductor and breaks down the forecast by Type, by Application, geography, and market size to highlight emerging pockets of opportunity. With a transparent methodology based on hundreds of bottom-up qualitative and quantitative market inputs, this study forecast offers a highly nuanced view of the current state and future trajectory in the global Fixed In-Line Inductor.

United States market for Fixed In-Line Inductor is estimated to increase from US\$ million in 2023 to US\$ million by 2030, at a CAGR of % from 2024 through 2030.

China market for Fixed In-Line Inductor is estimated to increase from US\$ million in 2023 to US\$ million by 2030, at a CAGR of % from 2024 through 2030.

Europe market for Fixed In-Line Inductor is estimated to increase from US\$ million in 2023 to US\$ million by 2030, at a CAGR of % from 2024 through 2030.

Global key Fixed In-Line Inductor players cover Angus Fire, Delta Fire, Firetech, Flameskill, HD Fire, etc. In terms of revenue, the global two largest companies occupied for a share nearly

% in 2023.

This report presents a comprehensive overview, market shares, and growth opportunities of Fixed In-Line Inductor market by product type, application, key manufacturers and key regions and countries.

Segmentation by Type:

Air Core Inductor


Iron Core Inductor

Others

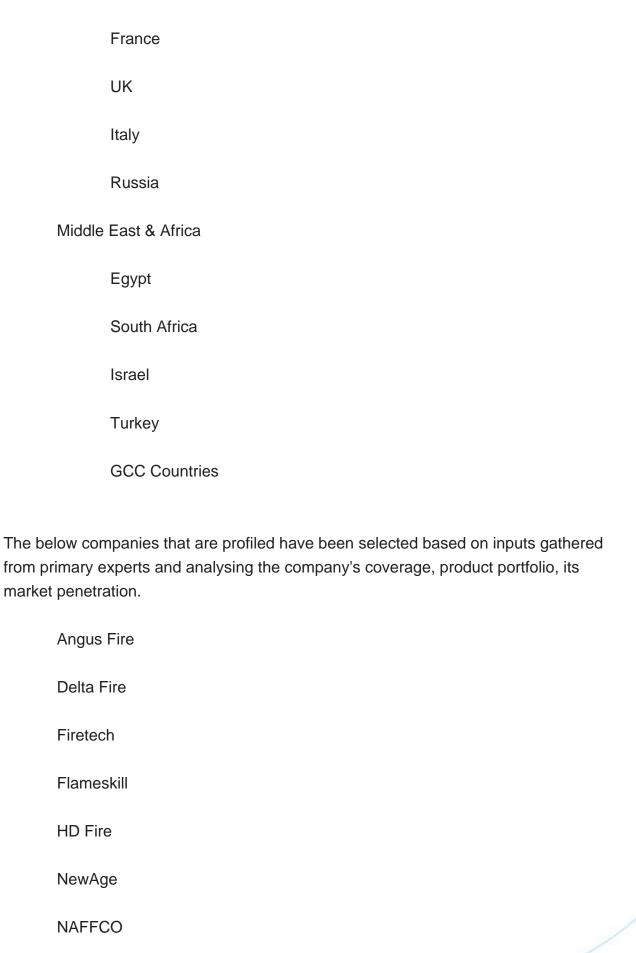
Segmentation by Application:

Automobile Industry

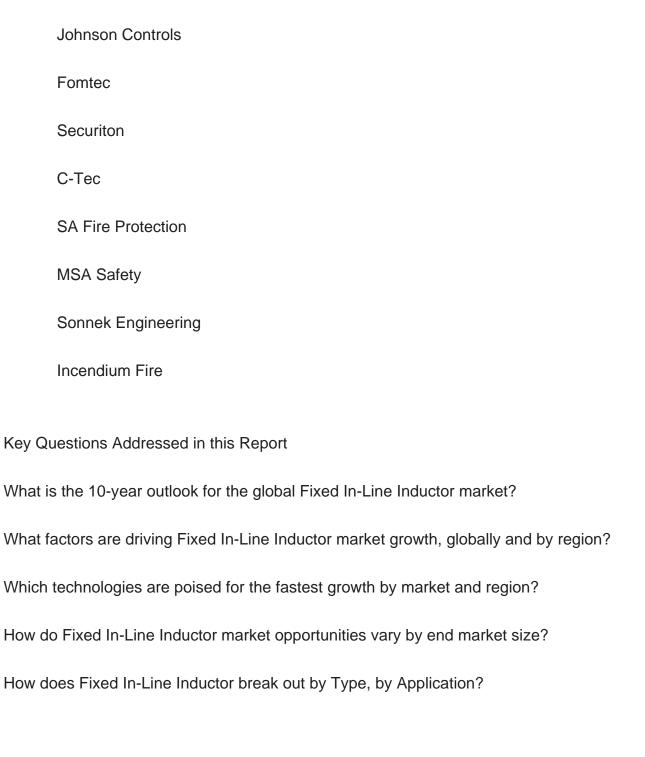














#### **Contents**

#### 1 SCOPE OF THE REPORT

- 1.1 Market Introduction
- 1.2 Years Considered
- 1.3 Research Objectives
- 1.4 Market Research Methodology
- 1.5 Research Process and Data Source
- 1.6 Economic Indicators
- 1.7 Currency Considered
- 1.8 Market Estimation Caveats

#### **2 EXECUTIVE SUMMARY**

- 2.1 World Market Overview
  - 2.1.1 Global Fixed In-Line Inductor Annual Sales 2019-2030
- 2.1.2 World Current & Future Analysis for Fixed In-Line Inductor by Geographic Region, 2019, 2023 & 2030
- 2.1.3 World Current & Future Analysis for Fixed In-Line Inductor by Country/Region, 2019, 2023 & 2030
- 2.2 Fixed In-Line Inductor Segment by Type
  - 2.2.1 Air Core Inductor
  - 2.2.2 Iron Core Inductor
  - 2.2.3 Others
- 2.3 Fixed In-Line Inductor Sales by Type
  - 2.3.1 Global Fixed In-Line Inductor Sales Market Share by Type (2019-2024)
  - 2.3.2 Global Fixed In-Line Inductor Revenue and Market Share by Type (2019-2024)
  - 2.3.3 Global Fixed In-Line Inductor Sale Price by Type (2019-2024)
- 2.4 Fixed In-Line Inductor Segment by Application
  - 2.4.1 Automobile Industry
  - 2.4.2 Aerospace
  - 2.4.3 Electronics Industry
  - 2.4.4 Medical Industry
  - 2.4.5 Others
- 2.5 Fixed In-Line Inductor Sales by Application
  - 2.5.1 Global Fixed In-Line Inductor Sale Market Share by Application (2019-2024)
- 2.5.2 Global Fixed In-Line Inductor Revenue and Market Share by Application (2019-2024)



#### 2.5.3 Global Fixed In-Line Inductor Sale Price by Application (2019-2024)

#### **3 GLOBAL BY COMPANY**

- 3.1 Global Fixed In-Line Inductor Breakdown Data by Company
  - 3.1.1 Global Fixed In-Line Inductor Annual Sales by Company (2019-2024)
- 3.1.2 Global Fixed In-Line Inductor Sales Market Share by Company (2019-2024)
- 3.2 Global Fixed In-Line Inductor Annual Revenue by Company (2019-2024)
  - 3.2.1 Global Fixed In-Line Inductor Revenue by Company (2019-2024)
  - 3.2.2 Global Fixed In-Line Inductor Revenue Market Share by Company (2019-2024)
- 3.3 Global Fixed In-Line Inductor Sale Price by Company
- 3.4 Key Manufacturers Fixed In-Line Inductor Producing Area Distribution, Sales Area, Product Type
- 3.4.1 Key Manufacturers Fixed In-Line Inductor Product Location Distribution
- 3.4.2 Players Fixed In-Line Inductor Products Offered
- 3.5 Market Concentration Rate Analysis
  - 3.5.1 Competition Landscape Analysis
  - 3.5.2 Concentration Ratio (CR3, CR5 and CR10) & (2019-2024)
- 3.6 New Products and Potential Entrants
- 3.7 Market M&A Activity & Strategy

# 4 WORLD HISTORIC REVIEW FOR FIXED IN-LINE INDUCTOR BY GEOGRAPHIC REGION

- 4.1 World Historic Fixed In-Line Inductor Market Size by Geographic Region (2019-2024)
- 4.1.1 Global Fixed In-Line Inductor Annual Sales by Geographic Region (2019-2024)
- 4.1.2 Global Fixed In-Line Inductor Annual Revenue by Geographic Region (2019-2024)
- 4.2 World Historic Fixed In-Line Inductor Market Size by Country/Region (2019-2024)
- 4.2.1 Global Fixed In-Line Inductor Annual Sales by Country/Region (2019-2024)
- 4.2.2 Global Fixed In-Line Inductor Annual Revenue by Country/Region (2019-2024)
- 4.3 Americas Fixed In-Line Inductor Sales Growth
- 4.4 APAC Fixed In-Line Inductor Sales Growth
- 4.5 Europe Fixed In-Line Inductor Sales Growth
- 4.6 Middle East & Africa Fixed In-Line Inductor Sales Growth

#### **5 AMERICAS**



- 5.1 Americas Fixed In-Line Inductor Sales by Country
  - 5.1.1 Americas Fixed In-Line Inductor Sales by Country (2019-2024)
  - 5.1.2 Americas Fixed In-Line Inductor Revenue by Country (2019-2024)
- 5.2 Americas Fixed In-Line Inductor Sales by Type (2019-2024)
- 5.3 Americas Fixed In-Line Inductor Sales by Application (2019-2024)
- 5.4 United States
- 5.5 Canada
- 5.6 Mexico
- 5.7 Brazil

#### 6 APAC

- 6.1 APAC Fixed In-Line Inductor Sales by Region
  - 6.1.1 APAC Fixed In-Line Inductor Sales by Region (2019-2024)
  - 6.1.2 APAC Fixed In-Line Inductor Revenue by Region (2019-2024)
- 6.2 APAC Fixed In-Line Inductor Sales by Type (2019-2024)
- 6.3 APAC Fixed In-Line Inductor Sales by Application (2019-2024)
- 6.4 China
- 6.5 Japan
- 6.6 South Korea
- 6.7 Southeast Asia
- 6.8 India
- 6.9 Australia
- 6.10 China Taiwan

#### **7 EUROPE**

- 7.1 Europe Fixed In-Line Inductor by Country
  - 7.1.1 Europe Fixed In-Line Inductor Sales by Country (2019-2024)
- 7.1.2 Europe Fixed In-Line Inductor Revenue by Country (2019-2024)
- 7.2 Europe Fixed In-Line Inductor Sales by Type (2019-2024)
- 7.3 Europe Fixed In-Line Inductor Sales by Application (2019-2024)
- 7.4 Germany
- 7.5 France
- 7.6 UK
- 7.7 Italy
- 7.8 Russia

#### 8 MIDDLE EAST & AFRICA



- 8.1 Middle East & Africa Fixed In-Line Inductor by Country
  - 8.1.1 Middle East & Africa Fixed In-Line Inductor Sales by Country (2019-2024)
  - 8.1.2 Middle East & Africa Fixed In-Line Inductor Revenue by Country (2019-2024)
- 8.2 Middle East & Africa Fixed In-Line Inductor Sales by Type (2019-2024)
- 8.3 Middle East & Africa Fixed In-Line Inductor Sales by Application (2019-2024)
- 8.4 Egypt
- 8.5 South Africa
- 8.6 Israel
- 8.7 Turkey
- 8.8 GCC Countries

#### 9 MARKET DRIVERS, CHALLENGES AND TRENDS

- 9.1 Market Drivers & Growth Opportunities
- 9.2 Market Challenges & Risks
- 9.3 Industry Trends

#### 10 MANUFACTURING COST STRUCTURE ANALYSIS

- 10.1 Raw Material and Suppliers
- 10.2 Manufacturing Cost Structure Analysis of Fixed In-Line Inductor
- 10.3 Manufacturing Process Analysis of Fixed In-Line Inductor
- 10.4 Industry Chain Structure of Fixed In-Line Inductor

#### 11 MARKETING, DISTRIBUTORS AND CUSTOMER

- 11.1 Sales Channel
  - 11.1.1 Direct Channels
  - 11.1.2 Indirect Channels
- 11.2 Fixed In-Line Inductor Distributors
- 11.3 Fixed In-Line Inductor Customer

# 12 WORLD FORECAST REVIEW FOR FIXED IN-LINE INDUCTOR BY GEOGRAPHIC REGION

- 12.1 Global Fixed In-Line Inductor Market Size Forecast by Region
- 12.1.1 Global Fixed In-Line Inductor Forecast by Region (2025-2030)
- 12.1.2 Global Fixed In-Line Inductor Annual Revenue Forecast by Region (2025-2030)



- 12.2 Americas Forecast by Country (2025-2030)
- 12.3 APAC Forecast by Region (2025-2030)
- 12.4 Europe Forecast by Country (2025-2030)
- 12.5 Middle East & Africa Forecast by Country (2025-2030)
- 12.6 Global Fixed In-Line Inductor Forecast by Type (2025-2030)
- 12.7 Global Fixed In-Line Inductor Forecast by Application (2025-2030)

#### 13 KEY PLAYERS ANALYSIS

- 13.1 Angus Fire
  - 13.1.1 Angus Fire Company Information
  - 13.1.2 Angus Fire Fixed In-Line Inductor Product Portfolios and Specifications
- 13.1.3 Angus Fire Fixed In-Line Inductor Sales, Revenue, Price and Gross Margin (2019-2024)
  - 13.1.4 Angus Fire Main Business Overview
  - 13.1.5 Angus Fire Latest Developments
- 13.2 Delta Fire
  - 13.2.1 Delta Fire Company Information
  - 13.2.2 Delta Fire Fixed In-Line Inductor Product Portfolios and Specifications
- 13.2.3 Delta Fire Fixed In-Line Inductor Sales, Revenue, Price and Gross Margin (2019-2024)
  - 13.2.4 Delta Fire Main Business Overview
  - 13.2.5 Delta Fire Latest Developments
- 13.3 Firetech
  - 13.3.1 Firetech Company Information
  - 13.3.2 Firetech Fixed In-Line Inductor Product Portfolios and Specifications
- 13.3.3 Firetech Fixed In-Line Inductor Sales, Revenue, Price and Gross Margin (2019-2024)
  - 13.3.4 Firetech Main Business Overview
  - 13.3.5 Firetech Latest Developments
- 13.4 Flameskill
  - 13.4.1 Flameskill Company Information
  - 13.4.2 Flameskill Fixed In-Line Inductor Product Portfolios and Specifications
- 13.4.3 Flameskill Fixed In-Line Inductor Sales, Revenue, Price and Gross Margin (2019-2024)
  - 13.4.4 Flameskill Main Business Overview
  - 13.4.5 Flameskill Latest Developments
- 13.5 HD Fire
- 13.5.1 HD Fire Company Information



- 13.5.2 HD Fire Fixed In-Line Inductor Product Portfolios and Specifications
- 13.5.3 HD Fire Fixed In-Line Inductor Sales, Revenue, Price and Gross Margin (2019-2024)
  - 13.5.4 HD Fire Main Business Overview
  - 13.5.5 HD Fire Latest Developments
- 13.6 NewAge
  - 13.6.1 NewAge Company Information
  - 13.6.2 NewAge Fixed In-Line Inductor Product Portfolios and Specifications
- 13.6.3 NewAge Fixed In-Line Inductor Sales, Revenue, Price and Gross Margin (2019-2024)
  - 13.6.4 NewAge Main Business Overview
  - 13.6.5 NewAge Latest Developments
- 13.7 NAFFCO
  - 13.7.1 NAFFCO Company Information
  - 13.7.2 NAFFCO Fixed In-Line Inductor Product Portfolios and Specifications
- 13.7.3 NAFFCO Fixed In-Line Inductor Sales, Revenue, Price and Gross Margin (2019-2024)
  - 13.7.4 NAFFCO Main Business Overview
  - 13.7.5 NAFFCO Latest Developments
- 13.8 Johnson Controls
  - 13.8.1 Johnson Controls Company Information
  - 13.8.2 Johnson Controls Fixed In-Line Inductor Product Portfolios and Specifications
- 13.8.3 Johnson Controls Fixed In-Line Inductor Sales, Revenue, Price and Gross Margin (2019-2024)
  - 13.8.4 Johnson Controls Main Business Overview
  - 13.8.5 Johnson Controls Latest Developments
- 13.9 Fomtec
- 13.9.1 Fomtec Company Information
- 13.9.2 Fomtec Fixed In-Line Inductor Product Portfolios and Specifications
- 13.9.3 Fomtec Fixed In-Line Inductor Sales, Revenue, Price and Gross Margin (2019-2024)
  - 13.9.4 Fomtec Main Business Overview
  - 13.9.5 Fomtec Latest Developments
- 13.10 Securiton
- 13.10.1 Securiton Company Information
- 13.10.2 Securiton Fixed In-Line Inductor Product Portfolios and Specifications
- 13.10.3 Securiton Fixed In-Line Inductor Sales, Revenue, Price and Gross Margin (2019-2024)
- 13.10.4 Securiton Main Business Overview



- 13.10.5 Securiton Latest Developments
- 13.11 C-Tec
  - 13.11.1 C-Tec Company Information
  - 13.11.2 C-Tec Fixed In-Line Inductor Product Portfolios and Specifications
- 13.11.3 C-Tec Fixed In-Line Inductor Sales, Revenue, Price and Gross Margin (2019-2024)
  - 13.11.4 C-Tec Main Business Overview
  - 13.11.5 C-Tec Latest Developments
- 13.12 SA Fire Protection
- 13.12.1 SA Fire Protection Company Information
- 13.12.2 SA Fire Protection Fixed In-Line Inductor Product Portfolios and Specifications
- 13.12.3 SA Fire Protection Fixed In-Line Inductor Sales, Revenue, Price and Gross Margin (2019-2024)
  - 13.12.4 SA Fire Protection Main Business Overview
  - 13.12.5 SA Fire Protection Latest Developments
- 13.13 MSA Safety
  - 13.13.1 MSA Safety Company Information
  - 13.13.2 MSA Safety Fixed In-Line Inductor Product Portfolios and Specifications
- 13.13.3 MSA Safety Fixed In-Line Inductor Sales, Revenue, Price and Gross Margin (2019-2024)
  - 13.13.4 MSA Safety Main Business Overview
  - 13.13.5 MSA Safety Latest Developments
- 13.14 Sonnek Engineering
  - 13.14.1 Sonnek Engineering Company Information
- 13.14.2 Sonnek Engineering Fixed In-Line Inductor Product Portfolios and Specifications
- 13.14.3 Sonnek Engineering Fixed In-Line Inductor Sales, Revenue, Price and Gross Margin (2019-2024)
  - 13.14.4 Sonnek Engineering Main Business Overview
  - 13.14.5 Sonnek Engineering Latest Developments
- 13.15 Incendium Fire
  - 13.15.1 Incendium Fire Company Information
  - 13.15.2 Incendium Fire Fixed In-Line Inductor Product Portfolios and Specifications
- 13.15.3 Incendium Fire Fixed In-Line Inductor Sales, Revenue, Price and Gross
- Margin (2019-2024)
  - 13.15.4 Incendium Fire Main Business Overview
  - 13.15.5 Incendium Fire Latest Developments

#### 14 RESEARCH FINDINGS AND CONCLUSION







### **List Of Tables**

#### LIST OF TABLES

- Table 1. Fixed In-Line Inductor Annual Sales CAGR by Geographic Region (2019, 2023 & 2030) & (\$ millions)
- Table 2. Fixed In-Line Inductor Annual Sales CAGR by Country/Region (2019, 2023 & 2030) & (\$ millions)
- Table 3. Major Players of Air Core Inductor
- Table 4. Major Players of Iron Core Inductor
- Table 5. Major Players of Others
- Table 6. Global Fixed In-Line Inductor Sales by Type (2019-2024) & (K Units)
- Table 7. Global Fixed In-Line Inductor Sales Market Share by Type (2019-2024)
- Table 8. Global Fixed In-Line Inductor Revenue by Type (2019-2024) & (\$ million)
- Table 9. Global Fixed In-Line Inductor Revenue Market Share by Type (2019-2024)
- Table 10. Global Fixed In-Line Inductor Sale Price by Type (2019-2024) & (US\$/Unit)
- Table 11. Global Fixed In-Line Inductor Sale by Application (2019-2024) & (K Units)
- Table 12. Global Fixed In-Line Inductor Sale Market Share by Application (2019-2024)
- Table 13. Global Fixed In-Line Inductor Revenue by Application (2019-2024) & (\$ million)
- Table 14. Global Fixed In-Line Inductor Revenue Market Share by Application (2019-2024)
- Table 15. Global Fixed In-Line Inductor Sale Price by Application (2019-2024) & (US\$/Unit)
- Table 16. Global Fixed In-Line Inductor Sales by Company (2019-2024) & (K Units)
- Table 17. Global Fixed In-Line Inductor Sales Market Share by Company (2019-2024)
- Table 18. Global Fixed In-Line Inductor Revenue by Company (2019-2024) & (\$ millions)
- Table 19. Global Fixed In-Line Inductor Revenue Market Share by Company (2019-2024)
- Table 20. Global Fixed In-Line Inductor Sale Price by Company (2019-2024) & (US\$/Unit)
- Table 21. Key Manufacturers Fixed In-Line Inductor Producing Area Distribution and Sales Area
- Table 22. Players Fixed In-Line Inductor Products Offered
- Table 23. Fixed In-Line Inductor Concentration Ratio (CR3, CR5 and CR10) & (2019-2024)
- Table 24. New Products and Potential Entrants
- Table 25. Market M&A Activity & Strategy



- Table 26. Global Fixed In-Line Inductor Sales by Geographic Region (2019-2024) & (K Units)
- Table 27. Global Fixed In-Line Inductor Sales Market Share Geographic Region (2019-2024)
- Table 28. Global Fixed In-Line Inductor Revenue by Geographic Region (2019-2024) & (\$ millions)
- Table 29. Global Fixed In-Line Inductor Revenue Market Share by Geographic Region (2019-2024)
- Table 30. Global Fixed In-Line Inductor Sales by Country/Region (2019-2024) & (K Units)
- Table 31. Global Fixed In-Line Inductor Sales Market Share by Country/Region (2019-2024)
- Table 32. Global Fixed In-Line Inductor Revenue by Country/Region (2019-2024) & (\$ millions)
- Table 33. Global Fixed In-Line Inductor Revenue Market Share by Country/Region (2019-2024)
- Table 34. Americas Fixed In-Line Inductor Sales by Country (2019-2024) & (K Units)
- Table 35. Americas Fixed In-Line Inductor Sales Market Share by Country (2019-2024)
- Table 36. Americas Fixed In-Line Inductor Revenue by Country (2019-2024) & (\$ millions)
- Table 37. Americas Fixed In-Line Inductor Sales by Type (2019-2024) & (K Units)
- Table 38. Americas Fixed In-Line Inductor Sales by Application (2019-2024) & (K Units)
- Table 39. APAC Fixed In-Line Inductor Sales by Region (2019-2024) & (K Units)
- Table 40. APAC Fixed In-Line Inductor Sales Market Share by Region (2019-2024)
- Table 41. APAC Fixed In-Line Inductor Revenue by Region (2019-2024) & (\$ millions)
- Table 42. APAC Fixed In-Line Inductor Sales by Type (2019-2024) & (K Units)
- Table 43. APAC Fixed In-Line Inductor Sales by Application (2019-2024) & (K Units)
- Table 44. Europe Fixed In-Line Inductor Sales by Country (2019-2024) & (K Units)
- Table 45. Europe Fixed In-Line Inductor Revenue by Country (2019-2024) & (\$ millions)
- Table 46. Europe Fixed In-Line Inductor Sales by Type (2019-2024) & (K Units)
- Table 47. Europe Fixed In-Line Inductor Sales by Application (2019-2024) & (K Units)
- Table 48. Middle East & Africa Fixed In-Line Inductor Sales by Country (2019-2024) & (K Units)
- Table 49. Middle East & Africa Fixed In-Line Inductor Revenue Market Share by Country (2019-2024)
- Table 50. Middle East & Africa Fixed In-Line Inductor Sales by Type (2019-2024) & (K Units)
- Table 51. Middle East & Africa Fixed In-Line Inductor Sales by Application (2019-2024) & (K Units)



- Table 52. Key Market Drivers & Growth Opportunities of Fixed In-Line Inductor
- Table 53. Key Market Challenges & Risks of Fixed In-Line Inductor
- Table 54. Key Industry Trends of Fixed In-Line Inductor
- Table 55. Fixed In-Line Inductor Raw Material
- Table 56. Key Suppliers of Raw Materials
- Table 57. Fixed In-Line Inductor Distributors List
- Table 58. Fixed In-Line Inductor Customer List
- Table 59. Global Fixed In-Line Inductor Sales Forecast by Region (2025-2030) & (K Units)
- Table 60. Global Fixed In-Line Inductor Revenue Forecast by Region (2025-2030) & (\$ millions)
- Table 61. Americas Fixed In-Line Inductor Sales Forecast by Country (2025-2030) & (K Units)
- Table 62. Americas Fixed In-Line Inductor Annual Revenue Forecast by Country (2025-2030) & (\$ millions)
- Table 63. APAC Fixed In-Line Inductor Sales Forecast by Region (2025-2030) & (K Units)
- Table 64. APAC Fixed In-Line Inductor Annual Revenue Forecast by Region (2025-2030) & (\$ millions)
- Table 65. Europe Fixed In-Line Inductor Sales Forecast by Country (2025-2030) & (K Units)
- Table 66. Europe Fixed In-Line Inductor Revenue Forecast by Country (2025-2030) & (\$ millions)
- Table 67. Middle East & Africa Fixed In-Line Inductor Sales Forecast by Country (2025-2030) & (K Units)
- Table 68. Middle East & Africa Fixed In-Line Inductor Revenue Forecast by Country (2025-2030) & (\$ millions)
- Table 69. Global Fixed In-Line Inductor Sales Forecast by Type (2025-2030) & (K Units)
- Table 70. Global Fixed In-Line Inductor Revenue Forecast by Type (2025-2030) & (\$ millions)
- Table 71. Global Fixed In-Line Inductor Sales Forecast by Application (2025-2030) & (K Units)
- Table 72. Global Fixed In-Line Inductor Revenue Forecast by Application (2025-2030) & (\$ millions)
- Table 73. Angus Fire Basic Information, Fixed In-Line Inductor Manufacturing Base, Sales Area and Its Competitors
- Table 74. Angus Fire Fixed In-Line Inductor Product Portfolios and Specifications
- Table 75. Angus Fire Fixed In-Line Inductor Sales (K Units), Revenue (\$ Million), Price (US\$/Unit) and Gross Margin (2019-2024)



- Table 76. Angus Fire Main Business
- Table 77. Angus Fire Latest Developments
- Table 78. Delta Fire Basic Information, Fixed In-Line Inductor Manufacturing Base,
- Sales Area and Its Competitors
- Table 79. Delta Fire Fixed In-Line Inductor Product Portfolios and Specifications
- Table 80. Delta Fire Fixed In-Line Inductor Sales (K Units), Revenue (\$ Million), Price (US\$/Unit) and Gross Margin (2019-2024)
- Table 81. Delta Fire Main Business
- Table 82. Delta Fire Latest Developments
- Table 83. Firetech Basic Information, Fixed In-Line Inductor Manufacturing Base, Sales Area and Its Competitors
- Table 84. Firetech Fixed In-Line Inductor Product Portfolios and Specifications
- Table 85. Firetech Fixed In-Line Inductor Sales (K Units), Revenue (\$ Million), Price (US\$/Unit) and Gross Margin (2019-2024)
- Table 86. Firetech Main Business
- Table 87. Firetech Latest Developments
- Table 88. Flameskill Basic Information, Fixed In-Line Inductor Manufacturing Base,
- Sales Area and Its Competitors
- Table 89. Flameskill Fixed In-Line Inductor Product Portfolios and Specifications
- Table 90. Flameskill Fixed In-Line Inductor Sales (K Units), Revenue (\$ Million), Price (US\$/Unit) and Gross Margin (2019-2024)
- Table 91. Flameskill Main Business
- Table 92. Flameskill Latest Developments
- Table 93. HD Fire Basic Information, Fixed In-Line Inductor Manufacturing Base, Sales Area and Its Competitors
- Table 94. HD Fire Fixed In-Line Inductor Product Portfolios and Specifications
- Table 95. HD Fire Fixed In-Line Inductor Sales (K Units), Revenue (\$ Million), Price (US\$/Unit) and Gross Margin (2019-2024)
- Table 96. HD Fire Main Business
- Table 97. HD Fire Latest Developments
- Table 98. NewAge Basic Information, Fixed In-Line Inductor Manufacturing Base, Sales Area and Its Competitors
- Table 99. NewAge Fixed In-Line Inductor Product Portfolios and Specifications
- Table 100. NewAge Fixed In-Line Inductor Sales (K Units), Revenue (\$ Million), Price (US\$/Unit) and Gross Margin (2019-2024)
- Table 101. NewAge Main Business
- Table 102. NewAge Latest Developments
- Table 103. NAFFCO Basic Information, Fixed In-Line Inductor Manufacturing Base,
- Sales Area and Its Competitors



Table 104. NAFFCO Fixed In-Line Inductor Product Portfolios and Specifications

Table 105. NAFFCO Fixed In-Line Inductor Sales (K Units), Revenue (\$ Million), Price

(US\$/Unit) and Gross Margin (2019-2024)

Table 106. NAFFCO Main Business

Table 107. NAFFCO Latest Developments

Table 108. Johnson Controls Basic Information, Fixed In-Line Inductor Manufacturing

Base, Sales Area and Its Competitors

Table 109. Johnson Controls Fixed In-Line Inductor Product Portfolios and

**Specifications** 

Table 110. Johnson Controls Fixed In-Line Inductor Sales (K Units), Revenue (\$

Million), Price (US\$/Unit) and Gross Margin (2019-2024)

Table 111, Johnson Controls Main Business

Table 112. Johnson Controls Latest Developments

Table 113. Fomtec Basic Information, Fixed In-Line Inductor Manufacturing Base, Sales

Area and Its Competitors

Table 114. Fomtec Fixed In-Line Inductor Product Portfolios and Specifications

Table 115. Fomtec Fixed In-Line Inductor Sales (K Units), Revenue (\$ Million), Price

(US\$/Unit) and Gross Margin (2019-2024)

Table 116. Fomtec Main Business

Table 117. Fomtec Latest Developments

Table 118. Securiton Basic Information, Fixed In-Line Inductor Manufacturing Base,

Sales Area and Its Competitors

Table 119. Securiton Fixed In-Line Inductor Product Portfolios and Specifications

Table 120. Securiton Fixed In-Line Inductor Sales (K Units), Revenue (\$ Million), Price

(US\$/Unit) and Gross Margin (2019-2024)

Table 121. Securiton Main Business

Table 122. Securiton Latest Developments

Table 123. C-Tec Basic Information, Fixed In-Line Inductor Manufacturing Base, Sales

Area and Its Competitors

Table 124. C-Tec Fixed In-Line Inductor Product Portfolios and Specifications

Table 125. C-Tec Fixed In-Line Inductor Sales (K Units), Revenue (\$ Million), Price

(US\$/Unit) and Gross Margin (2019-2024)

Table 126. C-Tec Main Business

Table 127. C-Tec Latest Developments

Table 128. SA Fire Protection Basic Information, Fixed In-Line Inductor Manufacturing

Base, Sales Area and Its Competitors

Table 129. SA Fire Protection Fixed In-Line Inductor Product Portfolios and

**Specifications** 

Table 130. SA Fire Protection Fixed In-Line Inductor Sales (K Units), Revenue (\$



Million), Price (US\$/Unit) and Gross Margin (2019-2024)

Table 131. SA Fire Protection Main Business

Table 132. SA Fire Protection Latest Developments

Table 133. MSA Safety Basic Information, Fixed In-Line Inductor Manufacturing Base,

Sales Area and Its Competitors

Table 134. MSA Safety Fixed In-Line Inductor Product Portfolios and Specifications

Table 135. MSA Safety Fixed In-Line Inductor Sales (K Units), Revenue (\$ Million),

Price (US\$/Unit) and Gross Margin (2019-2024)

Table 136. MSA Safety Main Business

Table 137. MSA Safety Latest Developments

Table 138. Sonnek Engineering Basic Information, Fixed In-Line Inductor Manufacturing

Base, Sales Area and Its Competitors

Table 139. Sonnek Engineering Fixed In-Line Inductor Product Portfolios and

Specifications

Table 140. Sonnek Engineering Fixed In-Line Inductor Sales (K Units), Revenue (\$

Million), Price (US\$/Unit) and Gross Margin (2019-2024)

Table 141. Sonnek Engineering Main Business

Table 142. Sonnek Engineering Latest Developments

Table 143. Incendium Fire Basic Information, Fixed In-Line Inductor Manufacturing

Base, Sales Area and Its Competitors

Table 144. Incendium Fire Fixed In-Line Inductor Product Portfolios and Specifications

Table 145. Incendium Fire Fixed In-Line Inductor Sales (K Units), Revenue (\$ Million),

Price (US\$/Unit) and Gross Margin (2019-2024)

Table 146. Incendium Fire Main Business

Table 147. Incendium Fire Latest Developments



## **List Of Figures**

#### LIST OF FIGURES

- Figure 1. Picture of Fixed In-Line Inductor
- Figure 2. Fixed In-Line Inductor Report Years Considered
- Figure 3. Research Objectives
- Figure 4. Research Methodology
- Figure 5. Research Process and Data Source
- Figure 6. Global Fixed In-Line Inductor Sales Growth Rate 2019-2030 (K Units)
- Figure 7. Global Fixed In-Line Inductor Revenue Growth Rate 2019-2030 (\$ millions)
- Figure 8. Fixed In-Line Inductor Sales by Geographic Region (2019, 2023 & 2030) & (\$ millions)
- Figure 9. Fixed In-Line Inductor Sales Market Share by Country/Region (2023)
- Figure 10. Fixed In-Line Inductor Sales Market Share by Country/Region (2019, 2023 & 2030)
- Figure 11. Product Picture of Air Core Inductor
- Figure 12. Product Picture of Iron Core Inductor
- Figure 13. Product Picture of Others
- Figure 14. Global Fixed In-Line Inductor Sales Market Share by Type in 2023
- Figure 15. Global Fixed In-Line Inductor Revenue Market Share by Type (2019-2024)
- Figure 16. Fixed In-Line Inductor Consumed in Automobile Industry
- Figure 17. Global Fixed In-Line Inductor Market: Automobile Industry (2019-2024) & (K Units)
- Figure 18. Fixed In-Line Inductor Consumed in Aerospace
- Figure 19. Global Fixed In-Line Inductor Market: Aerospace (2019-2024) & (K Units)
- Figure 20. Fixed In-Line Inductor Consumed in Electronics Industry
- Figure 21. Global Fixed In-Line Inductor Market: Electronics Industry (2019-2024) & (K Units)
- Figure 22. Fixed In-Line Inductor Consumed in Medical Industry
- Figure 23. Global Fixed In-Line Inductor Market: Medical Industry (2019-2024) & (K Units)
- Figure 24. Fixed In-Line Inductor Consumed in Others
- Figure 25. Global Fixed In-Line Inductor Market: Others (2019-2024) & (K Units)
- Figure 26. Global Fixed In-Line Inductor Sale Market Share by Application (2023)
- Figure 27. Global Fixed In-Line Inductor Revenue Market Share by Application in 2023
- Figure 28. Fixed In-Line Inductor Sales by Company in 2023 (K Units)
- Figure 29. Global Fixed In-Line Inductor Sales Market Share by Company in 2023
- Figure 30. Fixed In-Line Inductor Revenue by Company in 2023 (\$ millions)



- Figure 31. Global Fixed In-Line Inductor Revenue Market Share by Company in 2023
- Figure 32. Global Fixed In-Line Inductor Sales Market Share by Geographic Region (2019-2024)
- Figure 33. Global Fixed In-Line Inductor Revenue Market Share by Geographic Region in 2023
- Figure 34. Americas Fixed In-Line Inductor Sales 2019-2024 (K Units)
- Figure 35. Americas Fixed In-Line Inductor Revenue 2019-2024 (\$ millions)
- Figure 36. APAC Fixed In-Line Inductor Sales 2019-2024 (K Units)
- Figure 37. APAC Fixed In-Line Inductor Revenue 2019-2024 (\$ millions)
- Figure 38. Europe Fixed In-Line Inductor Sales 2019-2024 (K Units)
- Figure 39. Europe Fixed In-Line Inductor Revenue 2019-2024 (\$ millions)
- Figure 40. Middle East & Africa Fixed In-Line Inductor Sales 2019-2024 (K Units)
- Figure 41. Middle East & Africa Fixed In-Line Inductor Revenue 2019-2024 (\$ millions)
- Figure 42. Americas Fixed In-Line Inductor Sales Market Share by Country in 2023
- Figure 43. Americas Fixed In-Line Inductor Revenue Market Share by Country (2019-2024)
- Figure 44. Americas Fixed In-Line Inductor Sales Market Share by Type (2019-2024)
- Figure 45. Americas Fixed In-Line Inductor Sales Market Share by Application (2019-2024)
- Figure 46. United States Fixed In-Line Inductor Revenue Growth 2019-2024 (\$ millions)
- Figure 47. Canada Fixed In-Line Inductor Revenue Growth 2019-2024 (\$ millions)
- Figure 48. Mexico Fixed In-Line Inductor Revenue Growth 2019-2024 (\$ millions)
- Figure 49. Brazil Fixed In-Line Inductor Revenue Growth 2019-2024 (\$ millions)
- Figure 50. APAC Fixed In-Line Inductor Sales Market Share by Region in 2023
- Figure 51. APAC Fixed In-Line Inductor Revenue Market Share by Region (2019-2024)
- Figure 52. APAC Fixed In-Line Inductor Sales Market Share by Type (2019-2024)
- Figure 53. APAC Fixed In-Line Inductor Sales Market Share by Application (2019-2024)
- Figure 54. China Fixed In-Line Inductor Revenue Growth 2019-2024 (\$ millions)
- Figure 55. Japan Fixed In-Line Inductor Revenue Growth 2019-2024 (\$ millions)
- Figure 56. South Korea Fixed In-Line Inductor Revenue Growth 2019-2024 (\$ millions)
- Figure 57. Southeast Asia Fixed In-Line Inductor Revenue Growth 2019-2024 (\$ millions)
- Figure 58. India Fixed In-Line Inductor Revenue Growth 2019-2024 (\$ millions)
- Figure 59. Australia Fixed In-Line Inductor Revenue Growth 2019-2024 (\$ millions)
- Figure 60. China Taiwan Fixed In-Line Inductor Revenue Growth 2019-2024 (\$ millions)
- Figure 61. Europe Fixed In-Line Inductor Sales Market Share by Country in 2023
- Figure 62. Europe Fixed In-Line Inductor Revenue Market Share by Country (2019-2024)
- Figure 63. Europe Fixed In-Line Inductor Sales Market Share by Type (2019-2024)



- Figure 64. Europe Fixed In-Line Inductor Sales Market Share by Application (2019-2024)
- Figure 65. Germany Fixed In-Line Inductor Revenue Growth 2019-2024 (\$ millions)
- Figure 66. France Fixed In-Line Inductor Revenue Growth 2019-2024 (\$ millions)
- Figure 67. UK Fixed In-Line Inductor Revenue Growth 2019-2024 (\$ millions)
- Figure 68. Italy Fixed In-Line Inductor Revenue Growth 2019-2024 (\$ millions)
- Figure 69. Russia Fixed In-Line Inductor Revenue Growth 2019-2024 (\$ millions)
- Figure 70. Middle East & Africa Fixed In-Line Inductor Sales Market Share by Country (2019-2024)
- Figure 71. Middle East & Africa Fixed In-Line Inductor Sales Market Share by Type (2019-2024)
- Figure 72. Middle East & Africa Fixed In-Line Inductor Sales Market Share by Application (2019-2024)
- Figure 73. Egypt Fixed In-Line Inductor Revenue Growth 2019-2024 (\$ millions)
- Figure 74. South Africa Fixed In-Line Inductor Revenue Growth 2019-2024 (\$ millions)
- Figure 75. Israel Fixed In-Line Inductor Revenue Growth 2019-2024 (\$ millions)
- Figure 76. Turkey Fixed In-Line Inductor Revenue Growth 2019-2024 (\$ millions)
- Figure 77. GCC Countries Fixed In-Line Inductor Revenue Growth 2019-2024 (\$ millions)
- Figure 78. Manufacturing Cost Structure Analysis of Fixed In-Line Inductor in 2023
- Figure 79. Manufacturing Process Analysis of Fixed In-Line Inductor
- Figure 80. Industry Chain Structure of Fixed In-Line Inductor
- Figure 81. Channels of Distribution
- Figure 82. Global Fixed In-Line Inductor Sales Market Forecast by Region (2025-2030)
- Figure 83. Global Fixed In-Line Inductor Revenue Market Share Forecast by Region (2025-2030)
- Figure 84. Global Fixed In-Line Inductor Sales Market Share Forecast by Type (2025-2030)
- Figure 85. Global Fixed In-Line Inductor Revenue Market Share Forecast by Type (2025-2030)
- Figure 86. Global Fixed In-Line Inductor Sales Market Share Forecast by Application (2025-2030)
- Figure 87. Global Fixed In-Line Inductor Revenue Market Share Forecast by Application (2025-2030)



#### I would like to order

Product name: Global Fixed In-Line Inductor Market Growth 2024-2030
Product link: <a href="https://marketpublishers.com/r/G41CFA8D9933EN.html">https://marketpublishers.com/r/G41CFA8D9933EN.html</a>

Price: US\$ 3,660.00 (Single User License / Electronic Delivery)

If you want to order Corporate License or Hard Copy, please, contact our Customer

Service:

info@marketpublishers.com

# **Payment**

First name: Last name:

Email:

To pay by Credit Card (Visa, MasterCard, American Express, PayPal), please, click button on product page <a href="https://marketpublishers.com/r/G41CFA8D9933EN.html">https://marketpublishers.com/r/G41CFA8D9933EN.html</a>

To pay by Wire Transfer, please, fill in your contact details in the form below:

Company:	
Address:	
City:	
Zip code:	
Country:	
Tel:	
Fax:	
our message:	
	**All fields are required
	Custumer signature

Please, note that by ordering from marketpublishers.com you are agreeing to our Terms & Conditions at <a href="https://marketpublishers.com/docs/terms.html">https://marketpublishers.com/docs/terms.html</a>

To place an order via fax simply print this form, fill in the information below and fax the completed form to +44 20 7900 3970