

# Global Fitness Bench Market Growth 2023-2029

https://marketpublishers.com/r/G8262E272C60EN.html

Date: August 2023

Pages: 110

Price: US\$ 3,660.00 (Single User License)

ID: G8262E272C60EN

### **Abstracts**

The report requires updating with new data and is sent in 48 hours after order is placed.

According to our (LP Info Research) latest study, the global Fitness Bench market size was valued at US\$ million in 2022. With growing demand in downstream market and recovery from influence of COVID-19 and the Russia-Ukraine War, the Fitness Bench is forecast to a readjusted size of US\$ million by 2029 with a CAGR of % during review period.

The research report highlights the growth potential of the global Fitness Bench market. With recovery from influence of COVID-19 and the Russia-Ukraine War, Fitness Bench are expected to show stable growth in the future market. However, product differentiation, reducing costs, and supply chain optimization remain crucial for the widespread adoption of Fitness Bench. Market players need to invest in research and development, forge strategic partnerships, and align their offerings with evolving consumer preferences to capitalize on the immense opportunities presented by the Fitness Bench market.

### Key Features:

The report on Fitness Bench market reflects various aspects and provide valuable insights into the industry.

Market Size and Growth: The research report provide an overview of the current size and growth of the Fitness Bench market. It may include historical data, market segmentation by Type (e.g., Adjustable, Unadjustable), and regional breakdowns.

Market Drivers and Challenges: The report can identify and analyse the factors driving the growth of the Fitness Bench market, such as government regulations, environmental



concerns, technological advancements, and changing consumer preferences. It can also highlight the challenges faced by the industry, including infrastructure limitations, range anxiety, and high upfront costs.

Competitive Landscape: The research report provides analysis of the competitive landscape within the Fitness Bench market. It includes profiles of key players, their market share, strategies, and product offerings. The report can also highlight emerging players and their potential impact on the market.

Technological Developments: The research report can delve into the latest technological developments in the Fitness Bench industry. This include advancements in Fitness Bench technology, Fitness Bench new entrants, Fitness Bench new investment, and other innovations that are shaping the future of Fitness Bench.

Downstream Procumbent Preference: The report can shed light on customer procumbent behaviour and adoption trends in the Fitness Bench market. It includes factors influencing customer ' purchasing decisions, preferences for Fitness Bench product.

Government Policies and Incentives: The research report analyse the impact of government policies and incentives on the Fitness Bench market. This may include an assessment of regulatory frameworks, subsidies, tax incentives, and other measures aimed at promoting Fitness Bench market. The report also evaluates the effectiveness of these policies in driving market growth.

Environmental Impact and Sustainability: The research report assess the environmental impact and sustainability aspects of the Fitness Bench market.

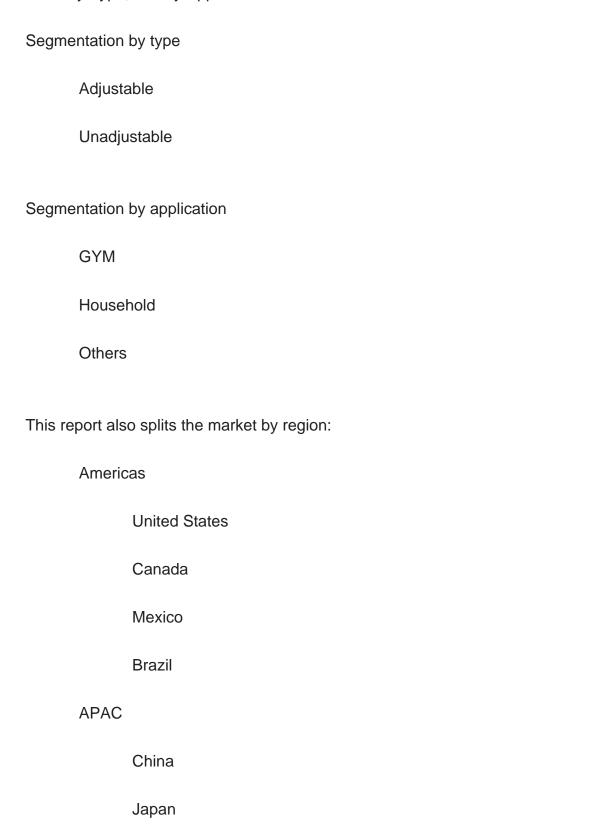
Market Forecasts and Future Outlook: Based on the analysis conducted, the research report provide market forecasts and outlook for the Fitness Bench industry. This includes projections of market size, growth rates, regional trends, and predictions on technological advancements and policy developments.

Recommendations and Opportunities: The report conclude with recommendations for industry stakeholders, policymakers, and investors. It highlights potential opportunities for market players to capitalize on emerging trends, overcome challenges, and contribute to the growth and development of the Fitness Bench market.

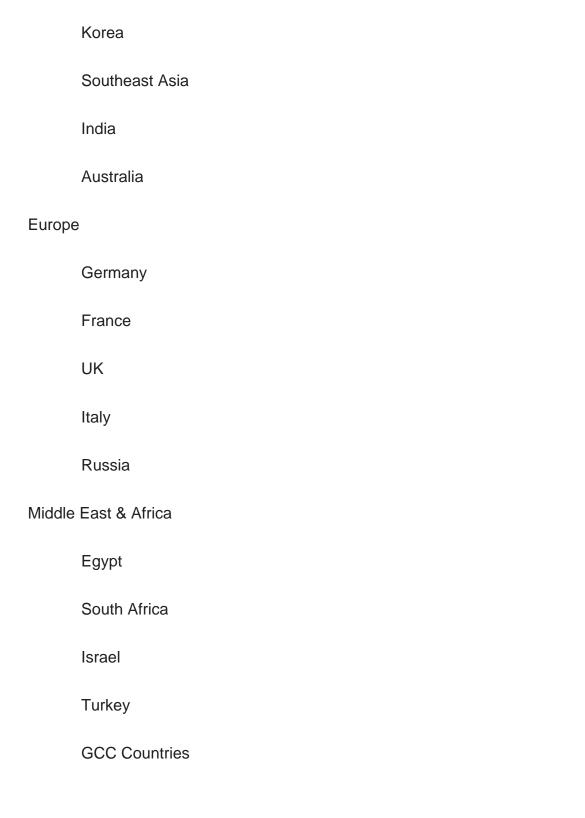
Market Segmentation:



Fitness Bench market is split by Type and by Application. For the period 2018-2029, the growth among segments provides accurate calculations and forecasts for consumption value by Type, and by Application in terms of volume and value.



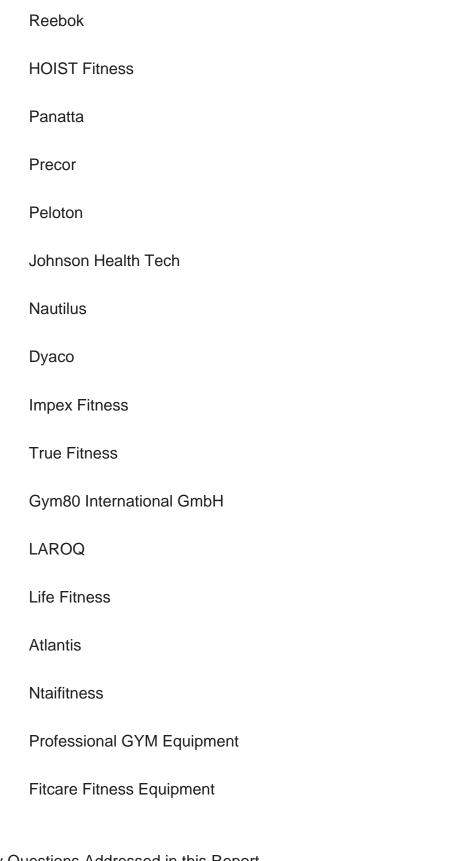




The below companies that are profiled have been selected based on inputs gathered from primary experts and analyzing the company's coverage, product portfolio, its market penetration.

Technogym





Key Questions Addressed in this Report

What is the 10-year outlook for the global Fitness Bench market?



What factors are driving Fitness Bench market growth, globally and by region?

Which technologies are poised for the fastest growth by market and region?

How do Fitness Bench market opportunities vary by end market size?

How does Fitness Bench break out type, application?

What are the influences of COVID-19 and Russia-Ukraine war?



### **Contents**

#### 1 SCOPE OF THE REPORT

- 1.1 Market Introduction
- 1.2 Years Considered
- 1.3 Research Objectives
- 1.4 Market Research Methodology
- 1.5 Research Process and Data Source
- 1.6 Economic Indicators
- 1.7 Currency Considered
- 1.8 Market Estimation Caveats

#### 2 EXECUTIVE SUMMARY

- 2.1 World Market Overview
  - 2.1.1 Global Fitness Bench Annual Sales 2018-2029
- 2.1.2 World Current & Future Analysis for Fitness Bench by Geographic Region, 2018, 2022 & 2029
- 2.1.3 World Current & Future Analysis for Fitness Bench by Country/Region, 2018, 2022 & 2029
- 2.2 Fitness Bench Segment by Type
  - 2.2.1 Adjustable
  - 2.2.2 Unadjustable
- 2.3 Fitness Bench Sales by Type
  - 2.3.1 Global Fitness Bench Sales Market Share by Type (2018-2023)
  - 2.3.2 Global Fitness Bench Revenue and Market Share by Type (2018-2023)
  - 2.3.3 Global Fitness Bench Sale Price by Type (2018-2023)
- 2.4 Fitness Bench Segment by Application
  - 2.4.1 GYM
  - 2.4.2 Household
  - 2.4.3 Others
- 2.5 Fitness Bench Sales by Application
  - 2.5.1 Global Fitness Bench Sale Market Share by Application (2018-2023)
  - 2.5.2 Global Fitness Bench Revenue and Market Share by Application (2018-2023)
  - 2.5.3 Global Fitness Bench Sale Price by Application (2018-2023)

#### **3 GLOBAL FITNESS BENCH BY COMPANY**



- 3.1 Global Fitness Bench Breakdown Data by Company
  - 3.1.1 Global Fitness Bench Annual Sales by Company (2018-2023)
  - 3.1.2 Global Fitness Bench Sales Market Share by Company (2018-2023)
- 3.2 Global Fitness Bench Annual Revenue by Company (2018-2023)
- 3.2.1 Global Fitness Bench Revenue by Company (2018-2023)
- 3.2.2 Global Fitness Bench Revenue Market Share by Company (2018-2023)
- 3.3 Global Fitness Bench Sale Price by Company
- 3.4 Key Manufacturers Fitness Bench Producing Area Distribution, Sales Area, Product Type
  - 3.4.1 Key Manufacturers Fitness Bench Product Location Distribution
  - 3.4.2 Players Fitness Bench Products Offered
- 3.5 Market Concentration Rate Analysis
  - 3.5.1 Competition Landscape Analysis
  - 3.5.2 Concentration Ratio (CR3, CR5 and CR10) & (2018-2023)
- 3.6 New Products and Potential Entrants
- 3.7 Mergers & Acquisitions, Expansion

#### 4 WORLD HISTORIC REVIEW FOR FITNESS BENCH BY GEOGRAPHIC REGION

- 4.1 World Historic Fitness Bench Market Size by Geographic Region (2018-2023)
  - 4.1.1 Global Fitness Bench Annual Sales by Geographic Region (2018-2023)
- 4.1.2 Global Fitness Bench Annual Revenue by Geographic Region (2018-2023)
- 4.2 World Historic Fitness Bench Market Size by Country/Region (2018-2023)
- 4.2.1 Global Fitness Bench Annual Sales by Country/Region (2018-2023)
- 4.2.2 Global Fitness Bench Annual Revenue by Country/Region (2018-2023)
- 4.3 Americas Fitness Bench Sales Growth
- 4.4 APAC Fitness Bench Sales Growth
- 4.5 Europe Fitness Bench Sales Growth
- 4.6 Middle East & Africa Fitness Bench Sales Growth

#### **5 AMERICAS**

- 5.1 Americas Fitness Bench Sales by Country
  - 5.1.1 Americas Fitness Bench Sales by Country (2018-2023)
  - 5.1.2 Americas Fitness Bench Revenue by Country (2018-2023)
- 5.2 Americas Fitness Bench Sales by Type
- 5.3 Americas Fitness Bench Sales by Application
- 5.4 United States
- 5.5 Canada



- 5.6 Mexico
- 5.7 Brazil

#### 6 APAC

- 6.1 APAC Fitness Bench Sales by Region
  - 6.1.1 APAC Fitness Bench Sales by Region (2018-2023)
- 6.1.2 APAC Fitness Bench Revenue by Region (2018-2023)
- 6.2 APAC Fitness Bench Sales by Type
- 6.3 APAC Fitness Bench Sales by Application
- 6.4 China
- 6.5 Japan
- 6.6 South Korea
- 6.7 Southeast Asia
- 6.8 India
- 6.9 Australia
- 6.10 China Taiwan

#### **7 EUROPE**

- 7.1 Europe Fitness Bench by Country
  - 7.1.1 Europe Fitness Bench Sales by Country (2018-2023)
  - 7.1.2 Europe Fitness Bench Revenue by Country (2018-2023)
- 7.2 Europe Fitness Bench Sales by Type
- 7.3 Europe Fitness Bench Sales by Application
- 7.4 Germany
- 7.5 France
- 7.6 UK
- 7.7 Italy
- 7.8 Russia

#### **8 MIDDLE EAST & AFRICA**

- 8.1 Middle East & Africa Fitness Bench by Country
  - 8.1.1 Middle East & Africa Fitness Bench Sales by Country (2018-2023)
  - 8.1.2 Middle East & Africa Fitness Bench Revenue by Country (2018-2023)
- 8.2 Middle East & Africa Fitness Bench Sales by Type
- 8.3 Middle East & Africa Fitness Bench Sales by Application
- 8.4 Egypt



- 8.5 South Africa
- 8.6 Israel
- 8.7 Turkey
- 8.8 GCC Countries

### 9 MARKET DRIVERS, CHALLENGES AND TRENDS

- 9.1 Market Drivers & Growth Opportunities
- 9.2 Market Challenges & Risks
- 9.3 Industry Trends

#### 10 MANUFACTURING COST STRUCTURE ANALYSIS

- 10.1 Raw Material and Suppliers
- 10.2 Manufacturing Cost Structure Analysis of Fitness Bench
- 10.3 Manufacturing Process Analysis of Fitness Bench
- 10.4 Industry Chain Structure of Fitness Bench

### 11 MARKETING, DISTRIBUTORS AND CUSTOMER

- 11.1 Sales Channel
  - 11.1.1 Direct Channels
  - 11.1.2 Indirect Channels
- 11.2 Fitness Bench Distributors
- 11.3 Fitness Bench Customer

### 12 WORLD FORECAST REVIEW FOR FITNESS BENCH BY GEOGRAPHIC REGION

- 12.1 Global Fitness Bench Market Size Forecast by Region
  - 12.1.1 Global Fitness Bench Forecast by Region (2024-2029)
  - 12.1.2 Global Fitness Bench Annual Revenue Forecast by Region (2024-2029)
- 12.2 Americas Forecast by Country
- 12.3 APAC Forecast by Region
- 12.4 Europe Forecast by Country
- 12.5 Middle East & Africa Forecast by Country
- 12.6 Global Fitness Bench Forecast by Type
- 12.7 Global Fitness Bench Forecast by Application

#### 13 KEY PLAYERS ANALYSIS



### 13.1 Technogym

- 13.1.1 Technogym Company Information
- 13.1.2 Technogym Fitness Bench Product Portfolios and Specifications
- 13.1.3 Technogym Fitness Bench Sales, Revenue, Price and Gross Margin (2018-2023)
  - 13.1.4 Technogym Main Business Overview
  - 13.1.5 Technogym Latest Developments
- 13.2 Reebok
  - 13.2.1 Reebok Company Information
  - 13.2.2 Reebok Fitness Bench Product Portfolios and Specifications
  - 13.2.3 Reebok Fitness Bench Sales, Revenue, Price and Gross Margin (2018-2023)
  - 13.2.4 Reebok Main Business Overview
  - 13.2.5 Reebok Latest Developments
- 13.3 HOIST Fitness
  - 13.3.1 HOIST Fitness Company Information
  - 13.3.2 HOIST Fitness Fitness Bench Product Portfolios and Specifications
- 13.3.3 HOIST Fitness Fitness Bench Sales, Revenue, Price and Gross Margin (2018-2023)
  - 13.3.4 HOIST Fitness Main Business Overview
  - 13.3.5 HOIST Fitness Latest Developments
- 13.4 Panatta
  - 13.4.1 Panatta Company Information
  - 13.4.2 Panatta Fitness Bench Product Portfolios and Specifications
  - 13.4.3 Panatta Fitness Bench Sales, Revenue, Price and Gross Margin (2018-2023)
  - 13.4.4 Panatta Main Business Overview
  - 13.4.5 Panatta Latest Developments
- 13.5 Precor
  - 13.5.1 Precor Company Information
  - 13.5.2 Precor Fitness Bench Product Portfolios and Specifications
  - 13.5.3 Precor Fitness Bench Sales, Revenue, Price and Gross Margin (2018-2023)
  - 13.5.4 Precor Main Business Overview
  - 13.5.5 Precor Latest Developments
- 13.6 Peloton
- 13.6.1 Peloton Company Information
- 13.6.2 Peloton Fitness Bench Product Portfolios and Specifications
- 13.6.3 Peloton Fitness Bench Sales, Revenue, Price and Gross Margin (2018-2023)
- 13.6.4 Peloton Main Business Overview
- 13.6.5 Peloton Latest Developments



- 13.7 Johnson Health Tech
  - 13.7.1 Johnson Health Tech Company Information
  - 13.7.2 Johnson Health Tech Fitness Bench Product Portfolios and Specifications
- 13.7.3 Johnson Health Tech Fitness Bench Sales, Revenue, Price and Gross Margin (2018-2023)
  - 13.7.4 Johnson Health Tech Main Business Overview
  - 13.7.5 Johnson Health Tech Latest Developments
- 13.8 Nautilus
  - 13.8.1 Nautilus Company Information
  - 13.8.2 Nautilus Fitness Bench Product Portfolios and Specifications
  - 13.8.3 Nautilus Fitness Bench Sales, Revenue, Price and Gross Margin (2018-2023)
  - 13.8.4 Nautilus Main Business Overview
  - 13.8.5 Nautilus Latest Developments
- 13.9 Dyaco
  - 13.9.1 Dyaco Company Information
  - 13.9.2 Dyaco Fitness Bench Product Portfolios and Specifications
  - 13.9.3 Dyaco Fitness Bench Sales, Revenue, Price and Gross Margin (2018-2023)
  - 13.9.4 Dyaco Main Business Overview
  - 13.9.5 Dyaco Latest Developments
- 13.10 Impex Fitness
  - 13.10.1 Impex Fitness Company Information
  - 13.10.2 Impex Fitness Fitness Bench Product Portfolios and Specifications
- 13.10.3 Impex Fitness Fitness Bench Sales, Revenue, Price and Gross Margin (2018-2023)
  - 13.10.4 Impex Fitness Main Business Overview
  - 13.10.5 Impex Fitness Latest Developments
- 13.11 True Fitness
  - 13.11.1 True Fitness Company Information
  - 13.11.2 True Fitness Fitness Bench Product Portfolios and Specifications
- 13.11.3 True Fitness Fitness Bench Sales, Revenue, Price and Gross Margin (2018-2023)
  - 13.11.4 True Fitness Main Business Overview
  - 13.11.5 True Fitness Latest Developments
- 13.12 Gym80 International GmbH
  - 13.12.1 Gym80 International GmbH Company Information
  - 13.12.2 Gym80 International GmbH Fitness Bench Product Portfolios and

### **Specifications**

13.12.3 Gym80 International GmbH Fitness Bench Sales, Revenue, Price and Gross Margin (2018-2023)



- 13.12.4 Gym80 International GmbH Main Business Overview
- 13.12.5 Gym80 International GmbH Latest Developments
- 13.13 LAROQ
  - 13.13.1 LAROQ Company Information
  - 13.13.2 LAROQ Fitness Bench Product Portfolios and Specifications
  - 13.13.3 LAROQ Fitness Bench Sales, Revenue, Price and Gross Margin (2018-2023)
  - 13.13.4 LAROQ Main Business Overview
  - 13.13.5 LAROQ Latest Developments
- 13.14 Life Fitness
  - 13.14.1 Life Fitness Company Information
  - 13.14.2 Life Fitness Fitness Bench Product Portfolios and Specifications
  - 13.14.3 Life Fitness Fitness Bench Sales, Revenue, Price and Gross Margin
- (2018-2023)
  - 13.14.4 Life Fitness Main Business Overview
  - 13.14.5 Life Fitness Latest Developments
- 13.15 Atlantis
  - 13.15.1 Atlantis Company Information
  - 13.15.2 Atlantis Fitness Bench Product Portfolios and Specifications
  - 13.15.3 Atlantis Fitness Bench Sales, Revenue, Price and Gross Margin (2018-2023)
  - 13.15.4 Atlantis Main Business Overview
- 13.15.5 Atlantis Latest Developments
- 13.16 Ntaifitness
  - 13.16.1 Ntaifitness Company Information
- 13.16.2 Ntaifitness Fitness Bench Product Portfolios and Specifications
- 13.16.3 Ntaifitness Fitness Bench Sales, Revenue, Price and Gross Margin (2018-2023)
  - 13.16.4 Ntaifitness Main Business Overview
  - 13.16.5 Ntaifitness Latest Developments
- 13.17 Professional GYM Equipment
  - 13.17.1 Professional GYM Equipment Company Information
  - 13.17.2 Professional GYM Equipment Fitness Bench Product Portfolios and

### **Specifications**

- 13.17.3 Professional GYM Equipment Fitness Bench Sales, Revenue, Price and Gross Margin (2018-2023)
  - 13.17.4 Professional GYM Equipment Main Business Overview
  - 13.17.5 Professional GYM Equipment Latest Developments
- 13.18 Fitcare Fitness Equipment
  - 13.18.1 Fitcare Fitness Equipment Company Information
  - 13.18.2 Fitcare Fitness Equipment Fitness Bench Product Portfolios and Specifications



- 13.18.3 Fitcare Fitness Equipment Fitness Bench Sales, Revenue, Price and Gross Margin (2018-2023)
  - 13.18.4 Fitcare Fitness Equipment Main Business Overview
  - 13.18.5 Fitcare Fitness Equipment Latest Developments

### 14 RESEARCH FINDINGS AND CONCLUSION



### **List Of Tables**

#### LIST OF TABLES

- Table 1. Fitness Bench Annual Sales CAGR by Geographic Region (2018, 2022 &
- 2029) & (\$ millions)
- Table 2. Fitness Bench Annual Sales CAGR by Country/Region (2018, 2022 & 2029) & (\$ millions)
- Table 3. Major Players of Adjustable
- Table 4. Major Players of Unadjustable
- Table 5. Global Fitness Bench Sales by Type (2018-2023) & (K Units)
- Table 6. Global Fitness Bench Sales Market Share by Type (2018-2023)
- Table 7. Global Fitness Bench Revenue by Type (2018-2023) & (\$ million)
- Table 8. Global Fitness Bench Revenue Market Share by Type (2018-2023)
- Table 9. Global Fitness Bench Sale Price by Type (2018-2023) & (US\$/Unit)
- Table 10. Global Fitness Bench Sales by Application (2018-2023) & (K Units)
- Table 11. Global Fitness Bench Sales Market Share by Application (2018-2023)
- Table 12. Global Fitness Bench Revenue by Application (2018-2023)
- Table 13. Global Fitness Bench Revenue Market Share by Application (2018-2023)
- Table 14. Global Fitness Bench Sale Price by Application (2018-2023) & (US\$/Unit)
- Table 15. Global Fitness Bench Sales by Company (2018-2023) & (K Units)
- Table 16. Global Fitness Bench Sales Market Share by Company (2018-2023)
- Table 17. Global Fitness Bench Revenue by Company (2018-2023) (\$ Millions)
- Table 18. Global Fitness Bench Revenue Market Share by Company (2018-2023)
- Table 19. Global Fitness Bench Sale Price by Company (2018-2023) & (US\$/Unit)
- Table 20. Key Manufacturers Fitness Bench Producing Area Distribution and Sales Area
- Table 21. Players Fitness Bench Products Offered
- Table 22. Fitness Bench Concentration Ratio (CR3, CR5 and CR10) & (2018-2023)
- Table 23. New Products and Potential Entrants
- Table 24. Mergers & Acquisitions, Expansion
- Table 25. Global Fitness Bench Sales by Geographic Region (2018-2023) & (K Units)
- Table 26. Global Fitness Bench Sales Market Share Geographic Region (2018-2023)
- Table 27. Global Fitness Bench Revenue by Geographic Region (2018-2023) & (\$ millions)
- Table 28. Global Fitness Bench Revenue Market Share by Geographic Region (2018-2023)
- Table 29. Global Fitness Bench Sales by Country/Region (2018-2023) & (K Units)
- Table 30. Global Fitness Bench Sales Market Share by Country/Region (2018-2023)



- Table 31. Global Fitness Bench Revenue by Country/Region (2018-2023) & (\$ millions)
- Table 32. Global Fitness Bench Revenue Market Share by Country/Region (2018-2023)
- Table 33. Americas Fitness Bench Sales by Country (2018-2023) & (K Units)
- Table 34. Americas Fitness Bench Sales Market Share by Country (2018-2023)
- Table 35. Americas Fitness Bench Revenue by Country (2018-2023) & (\$ Millions)
- Table 36. Americas Fitness Bench Revenue Market Share by Country (2018-2023)
- Table 37. Americas Fitness Bench Sales by Type (2018-2023) & (K Units)
- Table 38. Americas Fitness Bench Sales by Application (2018-2023) & (K Units)
- Table 39. APAC Fitness Bench Sales by Region (2018-2023) & (K Units)
- Table 40. APAC Fitness Bench Sales Market Share by Region (2018-2023)
- Table 41. APAC Fitness Bench Revenue by Region (2018-2023) & (\$ Millions)
- Table 42. APAC Fitness Bench Revenue Market Share by Region (2018-2023)
- Table 43. APAC Fitness Bench Sales by Type (2018-2023) & (K Units)
- Table 44. APAC Fitness Bench Sales by Application (2018-2023) & (K Units)
- Table 45. Europe Fitness Bench Sales by Country (2018-2023) & (K Units)
- Table 46. Europe Fitness Bench Sales Market Share by Country (2018-2023)
- Table 47. Europe Fitness Bench Revenue by Country (2018-2023) & (\$ Millions)
- Table 48. Europe Fitness Bench Revenue Market Share by Country (2018-2023)
- Table 49. Europe Fitness Bench Sales by Type (2018-2023) & (K Units)
- Table 50. Europe Fitness Bench Sales by Application (2018-2023) & (K Units)
- Table 51. Middle East & Africa Fitness Bench Sales by Country (2018-2023) & (K Units)
- Table 52. Middle East & Africa Fitness Bench Sales Market Share by Country (2018-2023)
- Table 53. Middle East & Africa Fitness Bench Revenue by Country (2018-2023) & (\$ Millions)
- Table 54. Middle East & Africa Fitness Bench Revenue Market Share by Country (2018-2023)
- Table 55. Middle East & Africa Fitness Bench Sales by Type (2018-2023) & (K Units)
- Table 56. Middle East & Africa Fitness Bench Sales by Application (2018-2023) & (K Units)
- Table 57. Key Market Drivers & Growth Opportunities of Fitness Bench
- Table 58. Key Market Challenges & Risks of Fitness Bench
- Table 59. Key Industry Trends of Fitness Bench
- Table 60. Fitness Bench Raw Material
- Table 61. Key Suppliers of Raw Materials
- Table 62. Fitness Bench Distributors List
- Table 63. Fitness Bench Customer List
- Table 64. Global Fitness Bench Sales Forecast by Region (2024-2029) & (K Units)
- Table 65. Global Fitness Bench Revenue Forecast by Region (2024-2029) & (\$ millions)



- Table 66. Americas Fitness Bench Sales Forecast by Country (2024-2029) & (K Units)
- Table 67. Americas Fitness Bench Revenue Forecast by Country (2024-2029) & (\$ millions)
- Table 68. APAC Fitness Bench Sales Forecast by Region (2024-2029) & (K Units)
- Table 69. APAC Fitness Bench Revenue Forecast by Region (2024-2029) & (\$ millions)
- Table 70. Europe Fitness Bench Sales Forecast by Country (2024-2029) & (K Units)
- Table 71. Europe Fitness Bench Revenue Forecast by Country (2024-2029) & (\$ millions)
- Table 72. Middle East & Africa Fitness Bench Sales Forecast by Country (2024-2029) & (K Units)
- Table 73. Middle East & Africa Fitness Bench Revenue Forecast by Country (2024-2029) & (\$ millions)
- Table 74. Global Fitness Bench Sales Forecast by Type (2024-2029) & (K Units)
- Table 75. Global Fitness Bench Revenue Forecast by Type (2024-2029) & (\$ Millions)
- Table 76. Global Fitness Bench Sales Forecast by Application (2024-2029) & (K Units)
- Table 77. Global Fitness Bench Revenue Forecast by Application (2024-2029) & (\$ Millions)
- Table 78. Technogym Basic Information, Fitness Bench Manufacturing Base, Sales Area and Its Competitors
- Table 79. Technogym Fitness Bench Product Portfolios and Specifications
- Table 80. Technogym Fitness Bench Sales (K Units), Revenue (\$ Million), Price (US\$/Unit) and Gross Margin (2018-2023)
- Table 81. Technogym Main Business
- Table 82. Technogym Latest Developments
- Table 83. Reebok Basic Information, Fitness Bench Manufacturing Base, Sales Area and Its Competitors
- Table 84. Reebok Fitness Bench Product Portfolios and Specifications
- Table 85. Reebok Fitness Bench Sales (K Units), Revenue (\$ Million), Price (US\$/Unit) and Gross Margin (2018-2023)
- Table 86. Reebok Main Business
- Table 87. Reebok Latest Developments
- Table 88. HOIST Fitness Basic Information, Fitness Bench Manufacturing Base, Sales Area and Its Competitors
- Table 89. HOIST Fitness Fitness Bench Product Portfolios and Specifications
- Table 90. HOIST Fitness Fitness Bench Sales (K Units), Revenue (\$ Million), Price (US\$/Unit) and Gross Margin (2018-2023)
- Table 91. HOIST Fitness Main Business
- Table 92. HOIST Fitness Latest Developments
- Table 93. Panatta Basic Information, Fitness Bench Manufacturing Base, Sales Area



and Its Competitors

Table 94. Panatta Fitness Bench Product Portfolios and Specifications

Table 95. Panatta Fitness Bench Sales (K Units), Revenue (\$ Million), Price (US\$/Unit) and Gross Margin (2018-2023)

Table 96. Panatta Main Business

Table 97. Panatta Latest Developments

Table 98. Precor Basic Information, Fitness Bench Manufacturing Base, Sales Area and Its Competitors

Table 99. Precor Fitness Bench Product Portfolios and Specifications

Table 100. Precor Fitness Bench Sales (K Units), Revenue (\$ Million), Price (US\$/Unit) and Gross Margin (2018-2023)

Table 101. Precor Main Business

Table 102. Precor Latest Developments

Table 103. Peloton Basic Information, Fitness Bench Manufacturing Base, Sales Area and Its Competitors

Table 104. Peloton Fitness Bench Product Portfolios and Specifications

Table 105. Peloton Fitness Bench Sales (K Units), Revenue (\$ Million), Price (US\$/Unit) and Gross Margin (2018-2023)

Table 106. Peloton Main Business

Table 107. Peloton Latest Developments

Table 108. Johnson Health Tech Basic Information, Fitness Bench Manufacturing Base, Sales Area and Its Competitors

Table 109. Johnson Health Tech Fitness Bench Product Portfolios and Specifications

Table 110. Johnson Health Tech Fitness Bench Sales (K Units), Revenue (\$ Million),

Price (US\$/Unit) and Gross Margin (2018-2023)

Table 111. Johnson Health Tech Main Business

Table 112. Johnson Health Tech Latest Developments

Table 113. Nautilus Basic Information, Fitness Bench Manufacturing Base, Sales Area and Its Competitors

Table 114. Nautilus Fitness Bench Product Portfolios and Specifications

Table 115. Nautilus Fitness Bench Sales (K Units), Revenue (\$ Million), Price

(US\$/Unit) and Gross Margin (2018-2023)

Table 116. Nautilus Main Business

Table 117. Nautilus Latest Developments

Table 118. Dyaco Basic Information, Fitness Bench Manufacturing Base, Sales Area and Its Competitors

Table 119. Dyaco Fitness Bench Product Portfolios and Specifications

Table 120. Dyaco Fitness Bench Sales (K Units), Revenue (\$ Million), Price (US\$/Unit) and Gross Margin (2018-2023)



Table 121. Dyaco Main Business

Table 122. Dyaco Latest Developments

Table 123. Impex Fitness Basic Information, Fitness Bench Manufacturing Base, Sales Area and Its Competitors

Table 124. Impex Fitness Fitness Bench Product Portfolios and Specifications

Table 125. Impex Fitness Fitness Bench Sales (K Units), Revenue (\$ Million), Price

(US\$/Unit) and Gross Margin (2018-2023)

Table 126. Impex Fitness Main Business

Table 127. Impex Fitness Latest Developments

Table 128. True Fitness Basic Information, Fitness Bench Manufacturing Base, Sales Area and Its Competitors

Table 129. True Fitness Fitness Bench Product Portfolios and Specifications

Table 130. True Fitness Fitness Bench Sales (K Units), Revenue (\$ Million), Price

(US\$/Unit) and Gross Margin (2018-2023)

Table 131. True Fitness Main Business

Table 132. True Fitness Latest Developments

Table 133. Gym80 International GmbH Basic Information, Fitness Bench Manufacturing

Base, Sales Area and Its Competitors

Table 134. Gym80 International GmbH Fitness Bench Product Portfolios and

**Specifications** 

Table 135. Gym80 International GmbH Fitness Bench Sales (K Units), Revenue (\$

Million), Price (US\$/Unit) and Gross Margin (2018-2023)

Table 136. Gym80 International GmbH Main Business

Table 137. Gym80 International GmbH Latest Developments

Table 138. LAROQ Basic Information, Fitness Bench Manufacturing Base, Sales Area and Its Competitors

Table 139. LAROQ Fitness Bench Product Portfolios and Specifications

Table 140. LAROQ Fitness Bench Sales (K Units), Revenue (\$ Million), Price

(US\$/Unit) and Gross Margin (2018-2023)

Table 141. LAROQ Main Business

Table 142. LAROQ Latest Developments

Table 143. Life Fitness Basic Information, Fitness Bench Manufacturing Base, Sales

Area and Its Competitors

Table 144. Life Fitness Fitness Bench Product Portfolios and Specifications

Table 145. Life Fitness Fitness Bench Sales (K Units), Revenue (\$ Million), Price

(US\$/Unit) and Gross Margin (2018-2023)

Table 146. Life Fitness Main Business

Table 147. Life Fitness Latest Developments

Table 148. Atlantis Basic Information, Fitness Bench Manufacturing Base, Sales Area



and Its Competitors

Table 149. Atlantis Fitness Bench Product Portfolios and Specifications

Table 150. Atlantis Fitness Bench Sales (K Units), Revenue (\$ Million), Price (US\$/Unit) and Gross Margin (2018-2023)

Table 151. Atlantis Main Business

Table 152. Atlantis Latest Developments

Table 153. Ntaifitness Basic Information, Fitness Bench Manufacturing Base, Sales

Area and Its Competitors

Table 154. Ntaifitness Fitness Bench Product Portfolios and Specifications

Table 155. Ntaifitness Fitness Bench Sales (K Units), Revenue (\$ Million), Price

(US\$/Unit) and Gross Margin (2018-2023)

Table 156. Ntaifitness Main Business

Table 157. Ntaifitness Latest Developments

Table 158. Professional GYM Equipment Basic Information, Fitness Bench

Manufacturing Base, Sales Area and Its Competitors

Table 159. Professional GYM Equipment Fitness Bench Product Portfolios and Specifications

Table 160. Professional GYM Equipment Fitness Bench Sales (K Units), Revenue (\$

Million), Price (US\$/Unit) and Gross Margin (2018-2023)

Table 161. Professional GYM Equipment Main Business

Table 162. Professional GYM Equipment Latest Developments

Table 163. Fitcare Fitness Equipment Basic Information, Fitness Bench Manufacturing

Base, Sales Area and Its Competitors

Table 164. Fitcare Fitness Equipment Fitness Bench Product Portfolios and

Specifications

Table 165. Fitcare Fitness Equipment Fitness Bench Sales (K Units), Revenue (\$

Million), Price (US\$/Unit) and Gross Margin (2018-2023)

Table 166. Fitcare Fitness Equipment Main Business

Table 167. Fitcare Fitness Equipment Latest Developments



# **List Of Figures**

#### **LIST OF FIGURES**

- Figure 1. Picture of Fitness Bench
- Figure 2. Fitness Bench Report Years Considered
- Figure 3. Research Objectives
- Figure 4. Research Methodology
- Figure 5. Research Process and Data Source
- Figure 6. Global Fitness Bench Sales Growth Rate 2018-2029 (K Units)
- Figure 7. Global Fitness Bench Revenue Growth Rate 2018-2029 (\$ Millions)
- Figure 8. Fitness Bench Sales by Region (2018, 2022 & 2029) & (\$ Millions)
- Figure 9. Product Picture of Adjustable
- Figure 10. Product Picture of Unadjustable
- Figure 11. Global Fitness Bench Sales Market Share by Type in 2022
- Figure 12. Global Fitness Bench Revenue Market Share by Type (2018-2023)
- Figure 13. Fitness Bench Consumed in GYM
- Figure 14. Global Fitness Bench Market: GYM (2018-2023) & (K Units)
- Figure 15. Fitness Bench Consumed in Household
- Figure 16. Global Fitness Bench Market: Household (2018-2023) & (K Units)
- Figure 17. Fitness Bench Consumed in Others
- Figure 18. Global Fitness Bench Market: Others (2018-2023) & (K Units)
- Figure 19. Global Fitness Bench Sales Market Share by Application (2022)
- Figure 20. Global Fitness Bench Revenue Market Share by Application in 2022
- Figure 21. Fitness Bench Sales Market by Company in 2022 (K Units)
- Figure 22. Global Fitness Bench Sales Market Share by Company in 2022
- Figure 23. Fitness Bench Revenue Market by Company in 2022 (\$ Million)
- Figure 24. Global Fitness Bench Revenue Market Share by Company in 2022
- Figure 25. Global Fitness Bench Sales Market Share by Geographic Region (2018-2023)
- Figure 26. Global Fitness Bench Revenue Market Share by Geographic Region in 2022
- Figure 27. Americas Fitness Bench Sales 2018-2023 (K Units)
- Figure 28. Americas Fitness Bench Revenue 2018-2023 (\$ Millions)
- Figure 29. APAC Fitness Bench Sales 2018-2023 (K Units)
- Figure 30. APAC Fitness Bench Revenue 2018-2023 (\$ Millions)
- Figure 31. Europe Fitness Bench Sales 2018-2023 (K Units)
- Figure 32. Europe Fitness Bench Revenue 2018-2023 (\$ Millions)
- Figure 33. Middle East & Africa Fitness Bench Sales 2018-2023 (K Units)
- Figure 34. Middle East & Africa Fitness Bench Revenue 2018-2023 (\$ Millions)



- Figure 35. Americas Fitness Bench Sales Market Share by Country in 2022
- Figure 36. Americas Fitness Bench Revenue Market Share by Country in 2022
- Figure 37. Americas Fitness Bench Sales Market Share by Type (2018-2023)
- Figure 38. Americas Fitness Bench Sales Market Share by Application (2018-2023)
- Figure 39. United States Fitness Bench Revenue Growth 2018-2023 (\$ Millions)
- Figure 40. Canada Fitness Bench Revenue Growth 2018-2023 (\$ Millions)
- Figure 41. Mexico Fitness Bench Revenue Growth 2018-2023 (\$ Millions)
- Figure 42. Brazil Fitness Bench Revenue Growth 2018-2023 (\$ Millions)
- Figure 43. APAC Fitness Bench Sales Market Share by Region in 2022
- Figure 44. APAC Fitness Bench Revenue Market Share by Regions in 2022
- Figure 45. APAC Fitness Bench Sales Market Share by Type (2018-2023)
- Figure 46. APAC Fitness Bench Sales Market Share by Application (2018-2023)
- Figure 47. China Fitness Bench Revenue Growth 2018-2023 (\$ Millions)
- Figure 48. Japan Fitness Bench Revenue Growth 2018-2023 (\$ Millions)
- Figure 49. South Korea Fitness Bench Revenue Growth 2018-2023 (\$ Millions)
- Figure 50. Southeast Asia Fitness Bench Revenue Growth 2018-2023 (\$ Millions)
- Figure 51. India Fitness Bench Revenue Growth 2018-2023 (\$ Millions)
- Figure 52. Australia Fitness Bench Revenue Growth 2018-2023 (\$ Millions)
- Figure 53. China Taiwan Fitness Bench Revenue Growth 2018-2023 (\$ Millions)
- Figure 54. Europe Fitness Bench Sales Market Share by Country in 2022
- Figure 55. Europe Fitness Bench Revenue Market Share by Country in 2022
- Figure 56. Europe Fitness Bench Sales Market Share by Type (2018-2023)
- Figure 57. Europe Fitness Bench Sales Market Share by Application (2018-2023)
- Figure 58. Germany Fitness Bench Revenue Growth 2018-2023 (\$ Millions)
- Figure 59. France Fitness Bench Revenue Growth 2018-2023 (\$ Millions)
- Figure 60. UK Fitness Bench Revenue Growth 2018-2023 (\$ Millions)
- Figure 61. Italy Fitness Bench Revenue Growth 2018-2023 (\$ Millions)
- Figure 62. Russia Fitness Bench Revenue Growth 2018-2023 (\$ Millions)
- Figure 63. Middle East & Africa Fitness Bench Sales Market Share by Country in 2022
- Figure 64. Middle East & Africa Fitness Bench Revenue Market Share by Country in 2022
- Figure 65. Middle East & Africa Fitness Bench Sales Market Share by Type (2018-2023)
- Figure 66. Middle East & Africa Fitness Bench Sales Market Share by Application (2018-2023)
- Figure 67. Egypt Fitness Bench Revenue Growth 2018-2023 (\$ Millions)
- Figure 68. South Africa Fitness Bench Revenue Growth 2018-2023 (\$ Millions)
- Figure 69. Israel Fitness Bench Revenue Growth 2018-2023 (\$ Millions)
- Figure 70. Turkey Fitness Bench Revenue Growth 2018-2023 (\$ Millions)



- Figure 71. GCC Country Fitness Bench Revenue Growth 2018-2023 (\$ Millions)
- Figure 72. Manufacturing Cost Structure Analysis of Fitness Bench in 2022
- Figure 73. Manufacturing Process Analysis of Fitness Bench
- Figure 74. Industry Chain Structure of Fitness Bench
- Figure 75. Channels of Distribution
- Figure 76. Global Fitness Bench Sales Market Forecast by Region (2024-2029)
- Figure 77. Global Fitness Bench Revenue Market Share Forecast by Region (2024-2029)
- Figure 78. Global Fitness Bench Sales Market Share Forecast by Type (2024-2029)
- Figure 79. Global Fitness Bench Revenue Market Share Forecast by Type (2024-2029)
- Figure 80. Global Fitness Bench Sales Market Share Forecast by Application (2024-2029)
- Figure 81. Global Fitness Bench Revenue Market Share Forecast by Application (2024-2029)



### I would like to order

Product name: Global Fitness Bench Market Growth 2023-2029

Product link: <a href="https://marketpublishers.com/r/G8262E272C60EN.html">https://marketpublishers.com/r/G8262E272C60EN.html</a>

Price: US\$ 3,660.00 (Single User License / Electronic Delivery)

If you want to order Corporate License or Hard Copy, please, contact our Customer

Service:

info@marketpublishers.com

## **Payment**

To pay by Credit Card (Visa, MasterCard, American Express, PayPal), please, click button on product page <a href="https://marketpublishers.com/r/G8262E272C60EN.html">https://marketpublishers.com/r/G8262E272C60EN.html</a>

To pay by Wire Transfer, please, fill in your contact details in the form below:

First name:	
Last name:	
Email:	
Company:	
Address:	
City:	
Zip code:	
Country:	
Tel:	
Fax:	
Your message:	
	**All fields are required
	Custumer signature

Please, note that by ordering from marketpublishers.com you are agreeing to our Terms & Conditions at <a href="https://marketpublishers.com/docs/terms.html">https://marketpublishers.com/docs/terms.html</a>

To place an order via fax simply print this form, fill in the information below and fax the completed form to +44 20 7900 3970