

Global Fishing Baitcasting Reels Market Growth 2023-2029

https://marketpublishers.com/r/GE5384E3BB8EEN.html

Date: October 2023

Pages: 104

Price: US\$ 3,660.00 (Single User License)

ID: GE5384E3BB8EEN

Abstracts

The report requires updating with new data and is sent in 48 hours after order is placed.

According to our LPI (LP Information) latest study, the global Fishing Baitcasting Reels market size was valued at US\$ million in 2022. With growing demand in downstream market, the Fishing Baitcasting Reels is forecast to a readjusted size of US\$ million by 2029 with a CAGR of % during review period.

The research report highlights the growth potential of the global Fishing Baitcasting Reels market. Fishing Baitcasting Reels are expected to show stable growth in the future market. However, product differentiation, reducing costs, and supply chain optimization remain crucial for the widespread adoption of Fishing Baitcasting Reels. Market players need to invest in research and development, forge strategic partnerships, and align their offerings with evolving consumer preferences to capitalize on the immense opportunities presented by the Fishing Baitcasting Reels market.

Key Features:

The report on Fishing Baitcasting Reels market reflects various aspects and provide valuable insights into the industry.

Market Size and Growth: The research report provide an overview of the current size and growth of the Fishing Baitcasting Reels market. It may include historical data, market segmentation by Type (e.g., Round Type, Low Profile Type), and regional breakdowns.

Market Drivers and Challenges: The report can identify and analyse the factors driving



the growth of the Fishing Baitcasting Reels market, such as government regulations, environmental concerns, technological advancements, and changing consumer preferences. It can also highlight the challenges faced by the industry, including infrastructure limitations, range anxiety, and high upfront costs.

Competitive Landscape: The research report provides analysis of the competitive landscape within the Fishing Baitcasting Reels market. It includes profiles of key players, their market share, strategies, and product offerings. The report can also highlight emerging players and their potential impact on the market.

Technological Developments: The research report can delve into the latest technological developments in the Fishing Baitcasting Reels industry. This include advancements in Fishing Baitcasting Reels technology, Fishing Baitcasting Reels new entrants, Fishing Baitcasting Reels new investment, and other innovations that are shaping the future of Fishing Baitcasting Reels.

Downstream Procumbent Preference: The report can shed light on customer procumbent behaviour and adoption trends in the Fishing Baitcasting Reels market. It includes factors influencing customer 'purchasing decisions, preferences for Fishing Baitcasting Reels product.

Government Policies and Incentives: The research report analyse the impact of government policies and incentives on the Fishing Baitcasting Reels market. This may include an assessment of regulatory frameworks, subsidies, tax incentives, and other measures aimed at promoting Fishing Baitcasting Reels market. The report also evaluates the effectiveness of these policies in driving market growth.

Environmental Impact and Sustainability: The research report assess the environmental impact and sustainability aspects of the Fishing Baitcasting Reels market.

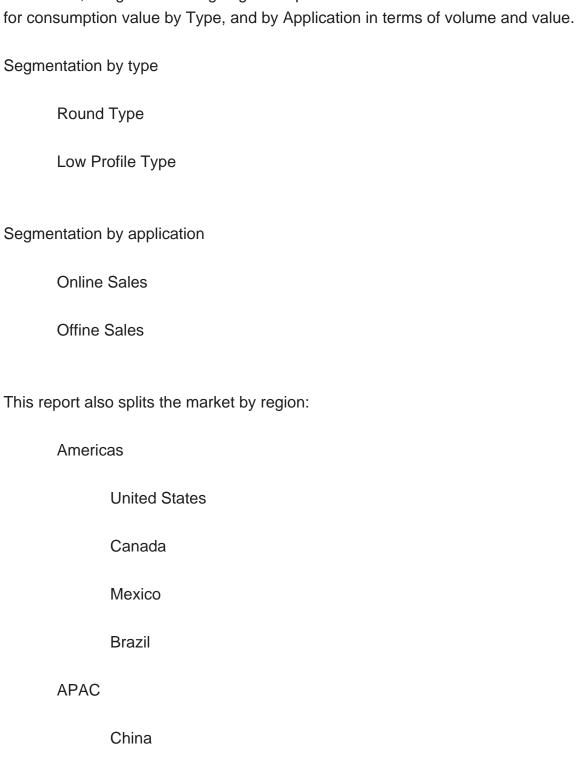
Market Forecasts and Future Outlook: Based on the analysis conducted, the research report provide market forecasts and outlook for the Fishing Baitcasting Reels industry. This includes projections of market size, growth rates, regional trends, and predictions on technological advancements and policy developments.

Recommendations and Opportunities: The report conclude with recommendations for industry stakeholders, policymakers, and investors. It highlights potential opportunities for market players to capitalize on emerging trends, overcome challenges, and contribute to the growth and development of the Fishing Baitcasting Reels market.



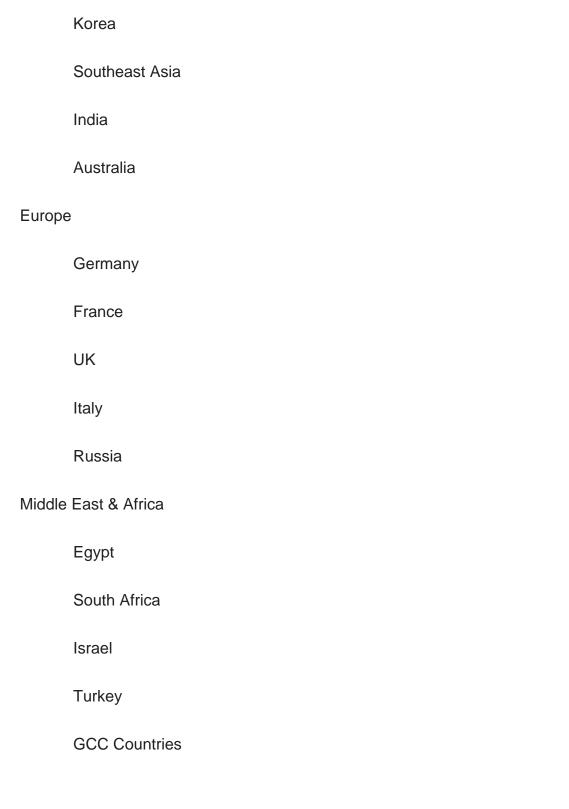
Market Segmentation:

Fishing Baitcasting Reels market is split by Type and by Application. For the period 2018-2029, the growth among segments provides accurate calculations and forecasts for consumption value by Type, and by Application in terms of volume and value.



Japan

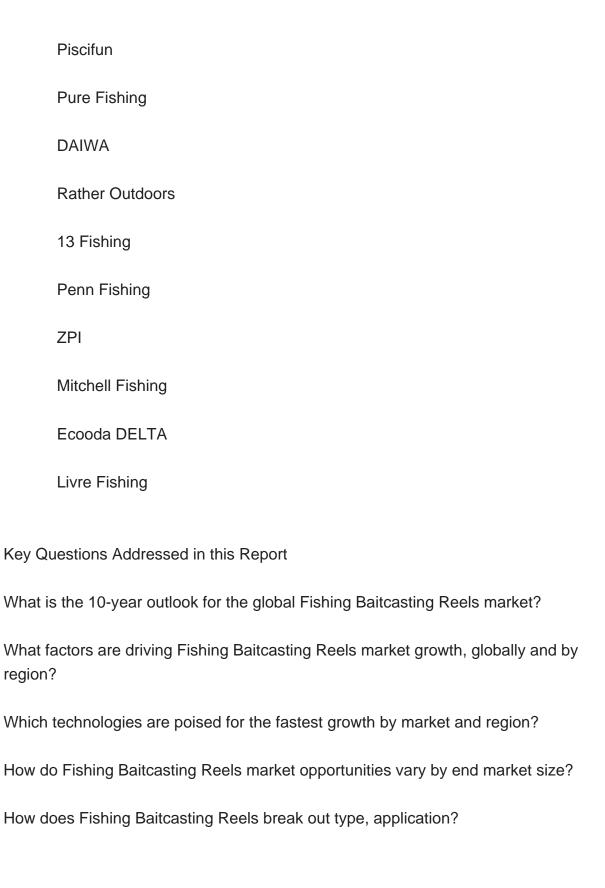




The below companies that are profiled have been selected based on inputs gathered from primary experts and analyzing the company's coverage, product portfolio, its market penetration.

Shimano







Contents

1 SCOPE OF THE REPORT

- 1.1 Market Introduction
- 1.2 Years Considered
- 1.3 Research Objectives
- 1.4 Market Research Methodology
- 1.5 Research Process and Data Source
- 1.6 Economic Indicators
- 1.7 Currency Considered
- 1.8 Market Estimation Caveats

2 EXECUTIVE SUMMARY

- 2.1 World Market Overview
 - 2.1.1 Global Fishing Baitcasting Reels Annual Sales 2018-2029
- 2.1.2 World Current & Future Analysis for Fishing Baitcasting Reels by Geographic Region, 2018, 2022 & 2029
- 2.1.3 World Current & Future Analysis for Fishing Baitcasting Reels by Country/Region, 2018, 2022 & 2029
- 2.2 Fishing Baitcasting Reels Segment by Type
 - 2.2.1 Round Type
 - 2.2.2 Low Profile Type
- 2.3 Fishing Baitcasting Reels Sales by Type
 - 2.3.1 Global Fishing Baitcasting Reels Sales Market Share by Type (2018-2023)
- 2.3.2 Global Fishing Baitcasting Reels Revenue and Market Share by Type (2018-2023)
 - 2.3.3 Global Fishing Baitcasting Reels Sale Price by Type (2018-2023)
- 2.4 Fishing Baitcasting Reels Segment by Application
 - 2.4.1 Online Sales
 - 2.4.2 Offine Sales
- 2.5 Fishing Baitcasting Reels Sales by Application
 - 2.5.1 Global Fishing Baitcasting Reels Sale Market Share by Application (2018-2023)
- 2.5.2 Global Fishing Baitcasting Reels Revenue and Market Share by Application (2018-2023)
 - 2.5.3 Global Fishing Baitcasting Reels Sale Price by Application (2018-2023)

3 GLOBAL FISHING BAITCASTING REELS BY COMPANY



- 3.1 Global Fishing Baitcasting Reels Breakdown Data by Company
 - 3.1.1 Global Fishing Baitcasting Reels Annual Sales by Company (2018-2023)
 - 3.1.2 Global Fishing Baitcasting Reels Sales Market Share by Company (2018-2023)
- 3.2 Global Fishing Baitcasting Reels Annual Revenue by Company (2018-2023)
 - 3.2.1 Global Fishing Baitcasting Reels Revenue by Company (2018-2023)
- 3.2.2 Global Fishing Baitcasting Reels Revenue Market Share by Company (2018-2023)
- 3.3 Global Fishing Baitcasting Reels Sale Price by Company
- 3.4 Key Manufacturers Fishing Baitcasting Reels Producing Area Distribution, Sales Area, Product Type
 - 3.4.1 Key Manufacturers Fishing Baitcasting Reels Product Location Distribution
 - 3.4.2 Players Fishing Baitcasting Reels Products Offered
- 3.5 Market Concentration Rate Analysis
 - 3.5.1 Competition Landscape Analysis
 - 3.5.2 Concentration Ratio (CR3, CR5 and CR10) & (2018-2023)
- 3.6 New Products and Potential Entrants
- 3.7 Mergers & Acquisitions, Expansion

4 WORLD HISTORIC REVIEW FOR FISHING BAITCASTING REELS BY GEOGRAPHIC REGION

- 4.1 World Historic Fishing Baitcasting Reels Market Size by Geographic Region (2018-2023)
- 4.1.1 Global Fishing Baitcasting Reels Annual Sales by Geographic Region (2018-2023)
- 4.1.2 Global Fishing Baitcasting Reels Annual Revenue by Geographic Region (2018-2023)
- 4.2 World Historic Fishing Baitcasting Reels Market Size by Country/Region (2018-2023)
- 4.2.1 Global Fishing Baitcasting Reels Annual Sales by Country/Region (2018-2023)
- 4.2.2 Global Fishing Baitcasting Reels Annual Revenue by Country/Region (2018-2023)
- 4.3 Americas Fishing Baitcasting Reels Sales Growth
- 4.4 APAC Fishing Baitcasting Reels Sales Growth
- 4.5 Europe Fishing Baitcasting Reels Sales Growth
- 4.6 Middle East & Africa Fishing Baitcasting Reels Sales Growth

5 AMERICAS



- 5.1 Americas Fishing Baitcasting Reels Sales by Country
 - 5.1.1 Americas Fishing Baitcasting Reels Sales by Country (2018-2023)
 - 5.1.2 Americas Fishing Baitcasting Reels Revenue by Country (2018-2023)
- 5.2 Americas Fishing Baitcasting Reels Sales by Type
- 5.3 Americas Fishing Baitcasting Reels Sales by Application
- 5.4 United States
- 5.5 Canada
- 5.6 Mexico
- 5.7 Brazil

6 APAC

- 6.1 APAC Fishing Baitcasting Reels Sales by Region
 - 6.1.1 APAC Fishing Baitcasting Reels Sales by Region (2018-2023)
- 6.1.2 APAC Fishing Baitcasting Reels Revenue by Region (2018-2023)
- 6.2 APAC Fishing Baitcasting Reels Sales by Type
- 6.3 APAC Fishing Baitcasting Reels Sales by Application
- 6.4 China
- 6.5 Japan
- 6.6 South Korea
- 6.7 Southeast Asia
- 6.8 India
- 6.9 Australia
- 6.10 China Taiwan

7 EUROPE

- 7.1 Europe Fishing Baitcasting Reels by Country
 - 7.1.1 Europe Fishing Baitcasting Reels Sales by Country (2018-2023)
 - 7.1.2 Europe Fishing Baitcasting Reels Revenue by Country (2018-2023)
- 7.2 Europe Fishing Baitcasting Reels Sales by Type
- 7.3 Europe Fishing Baitcasting Reels Sales by Application
- 7.4 Germany
- 7.5 France
- 7.6 UK
- 7.7 Italy
- 7.8 Russia



8 MIDDLE EAST & AFRICA

- 8.1 Middle East & Africa Fishing Baitcasting Reels by Country
 - 8.1.1 Middle East & Africa Fishing Baitcasting Reels Sales by Country (2018-2023)
 - 8.1.2 Middle East & Africa Fishing Baitcasting Reels Revenue by Country (2018-2023)
- 8.2 Middle East & Africa Fishing Baitcasting Reels Sales by Type
- 8.3 Middle East & Africa Fishing Baitcasting Reels Sales by Application
- 8.4 Egypt
- 8.5 South Africa
- 8.6 Israel
- 8.7 Turkey
- 8.8 GCC Countries

9 MARKET DRIVERS, CHALLENGES AND TRENDS

- 9.1 Market Drivers & Growth Opportunities
- 9.2 Market Challenges & Risks
- 9.3 Industry Trends

10 MANUFACTURING COST STRUCTURE ANALYSIS

- 10.1 Raw Material and Suppliers
- 10.2 Manufacturing Cost Structure Analysis of Fishing Baitcasting Reels
- 10.3 Manufacturing Process Analysis of Fishing Baitcasting Reels
- 10.4 Industry Chain Structure of Fishing Baitcasting Reels

11 MARKETING, DISTRIBUTORS AND CUSTOMER

- 11.1 Sales Channel
 - 11.1.1 Direct Channels
 - 11.1.2 Indirect Channels
- 11.2 Fishing Baitcasting Reels Distributors
- 11.3 Fishing Baitcasting Reels Customer

12 WORLD FORECAST REVIEW FOR FISHING BAITCASTING REELS BY GEOGRAPHIC REGION

- 12.1 Global Fishing Baitcasting Reels Market Size Forecast by Region
- 12.1.1 Global Fishing Baitcasting Reels Forecast by Region (2024-2029)



- 12.1.2 Global Fishing Baitcasting Reels Annual Revenue Forecast by Region (2024-2029)
- 12.2 Americas Forecast by Country
- 12.3 APAC Forecast by Region
- 12.4 Europe Forecast by Country
- 12.5 Middle East & Africa Forecast by Country
- 12.6 Global Fishing Baitcasting Reels Forecast by Type
- 12.7 Global Fishing Baitcasting Reels Forecast by Application

13 KEY PLAYERS ANALYSIS

- 13.1 Shimano
 - 13.1.1 Shimano Company Information
 - 13.1.2 Shimano Fishing Baitcasting Reels Product Portfolios and Specifications
- 13.1.3 Shimano Fishing Baitcasting Reels Sales, Revenue, Price and Gross Margin (2018-2023)
 - 13.1.4 Shimano Main Business Overview
 - 13.1.5 Shimano Latest Developments
- 13.2 Piscifun
 - 13.2.1 Piscifun Company Information
 - 13.2.2 Piscifun Fishing Baitcasting Reels Product Portfolios and Specifications
- 13.2.3 Piscifun Fishing Baitcasting Reels Sales, Revenue, Price and Gross Margin (2018-2023)
 - 13.2.4 Piscifun Main Business Overview
 - 13.2.5 Piscifun Latest Developments
- 13.3 Pure Fishing
 - 13.3.1 Pure Fishing Company Information
 - 13.3.2 Pure Fishing Fishing Baitcasting Reels Product Portfolios and Specifications
- 13.3.3 Pure Fishing Fishing Baitcasting Reels Sales, Revenue, Price and Gross Margin (2018-2023)
 - 13.3.4 Pure Fishing Main Business Overview
 - 13.3.5 Pure Fishing Latest Developments
- **13.4 DAIWA**
 - 13.4.1 DAIWA Company Information
 - 13.4.2 DAIWA Fishing Baitcasting Reels Product Portfolios and Specifications
- 13.4.3 DAIWA Fishing Baitcasting Reels Sales, Revenue, Price and Gross Margin (2018-2023)
 - 13.4.4 DAIWA Main Business Overview
 - 13.4.5 DAIWA Latest Developments



- 13.5 Rather Outdoors
 - 13.5.1 Rather Outdoors Company Information
- 13.5.2 Rather Outdoors Fishing Baitcasting Reels Product Portfolios and

Specifications

- 13.5.3 Rather Outdoors Fishing Baitcasting Reels Sales, Revenue, Price and Gross Margin (2018-2023)
 - 13.5.4 Rather Outdoors Main Business Overview
 - 13.5.5 Rather Outdoors Latest Developments
- 13.6 13 Fishing
 - 13.6.1 13 Fishing Company Information
 - 13.6.2 13 Fishing Fishing Baitcasting Reels Product Portfolios and Specifications
- 13.6.3 13 Fishing Fishing Baitcasting Reels Sales, Revenue, Price and Gross Margin (2018-2023)
 - 13.6.4 13 Fishing Main Business Overview
 - 13.6.5 13 Fishing Latest Developments
- 13.7 Penn Fishing
 - 13.7.1 Penn Fishing Company Information
 - 13.7.2 Penn Fishing Fishing Baitcasting Reels Product Portfolios and Specifications
- 13.7.3 Penn Fishing Fishing Baitcasting Reels Sales, Revenue, Price and Gross Margin (2018-2023)
 - 13.7.4 Penn Fishing Main Business Overview
 - 13.7.5 Penn Fishing Latest Developments
- 13.8 ZPI
 - 13.8.1 ZPI Company Information
 - 13.8.2 ZPI Fishing Baitcasting Reels Product Portfolios and Specifications
- 13.8.3 ZPI Fishing Baitcasting Reels Sales, Revenue, Price and Gross Margin (2018-2023)
- 13.8.4 ZPI Main Business Overview
- 13.8.5 ZPI Latest Developments
- 13.9 Mitchell Fishing
 - 13.9.1 Mitchell Fishing Company Information
- 13.9.2 Mitchell Fishing Fishing Baitcasting Reels Product Portfolios and Specifications
- 13.9.3 Mitchell Fishing Fishing Baitcasting Reels Sales, Revenue, Price and Gross Margin (2018-2023)
 - 13.9.4 Mitchell Fishing Main Business Overview
 - 13.9.5 Mitchell Fishing Latest Developments
- 13.10 Ecooda DELTA
 - 13.10.1 Ecooda DELTA Company Information
 - 13.10.2 Ecooda DELTA Fishing Baitcasting Reels Product Portfolios and



Specifications

- 13.10.3 Ecooda DELTA Fishing Baitcasting Reels Sales, Revenue, Price and Gross Margin (2018-2023)
 - 13.10.4 Ecooda DELTA Main Business Overview
 - 13.10.5 Ecooda DELTA Latest Developments
- 13.11 Livre Fishing
 - 13.11.1 Livre Fishing Company Information
 - 13.11.2 Livre Fishing Fishing Baitcasting Reels Product Portfolios and Specifications
- 13.11.3 Livre Fishing Fishing Baitcasting Reels Sales, Revenue, Price and Gross Margin (2018-2023)
 - 13.11.4 Livre Fishing Main Business Overview
 - 13.11.5 Livre Fishing Latest Developments

14 RESEARCH FINDINGS AND CONCLUSION



List Of Tables

LIST OF TABLES

- Table 1. Fishing Baitcasting Reels Annual Sales CAGR by Geographic Region (2018, 2022 & 2029) & (\$ millions)
- Table 2. Fishing Baitcasting Reels Annual Sales CAGR by Country/Region (2018, 2022 & 2029) & (\$ millions)
- Table 3. Major Players of Round Type
- Table 4. Major Players of Low Profile Type
- Table 5. Global Fishing Baitcasting Reels Sales by Type (2018-2023) & (K Units)
- Table 6. Global Fishing Baitcasting Reels Sales Market Share by Type (2018-2023)
- Table 7. Global Fishing Baitcasting Reels Revenue by Type (2018-2023) & (\$ million)
- Table 8. Global Fishing Baitcasting Reels Revenue Market Share by Type (2018-2023)
- Table 9. Global Fishing Baitcasting Reels Sale Price by Type (2018-2023) & (US\$/Unit)
- Table 10. Global Fishing Baitcasting Reels Sales by Application (2018-2023) & (K Units)
- Table 11. Global Fishing Baitcasting Reels Sales Market Share by Application (2018-2023)
- Table 12. Global Fishing Baitcasting Reels Revenue by Application (2018-2023)
- Table 13. Global Fishing Baitcasting Reels Revenue Market Share by Application (2018-2023)
- Table 14. Global Fishing Baitcasting Reels Sale Price by Application (2018-2023) & (US\$/Unit)
- Table 15. Global Fishing Baitcasting Reels Sales by Company (2018-2023) & (K Units)
- Table 16. Global Fishing Baitcasting Reels Sales Market Share by Company (2018-2023)
- Table 17. Global Fishing Baitcasting Reels Revenue by Company (2018-2023) (\$ Millions)
- Table 18. Global Fishing Baitcasting Reels Revenue Market Share by Company (2018-2023)
- Table 19. Global Fishing Baitcasting Reels Sale Price by Company (2018-2023) & (US\$/Unit)
- Table 20. Key Manufacturers Fishing Baitcasting Reels Producing Area Distribution and Sales Area
- Table 21. Players Fishing Baitcasting Reels Products Offered
- Table 22. Fishing Baitcasting Reels Concentration Ratio (CR3, CR5 and CR10) & (2018-2023)
- Table 23. New Products and Potential Entrants
- Table 24. Mergers & Acquisitions, Expansion



- Table 25. Global Fishing Baitcasting Reels Sales by Geographic Region (2018-2023) & (K Units)
- Table 26. Global Fishing Baitcasting Reels Sales Market Share Geographic Region (2018-2023)
- Table 27. Global Fishing Baitcasting Reels Revenue by Geographic Region (2018-2023) & (\$ millions)
- Table 28. Global Fishing Baitcasting Reels Revenue Market Share by Geographic Region (2018-2023)
- Table 29. Global Fishing Baitcasting Reels Sales by Country/Region (2018-2023) & (K Units)
- Table 30. Global Fishing Baitcasting Reels Sales Market Share by Country/Region (2018-2023)
- Table 31. Global Fishing Baitcasting Reels Revenue by Country/Region (2018-2023) & (\$ millions)
- Table 32. Global Fishing Baitcasting Reels Revenue Market Share by Country/Region (2018-2023)
- Table 33. Americas Fishing Baitcasting Reels Sales by Country (2018-2023) & (K Units)
- Table 34. Americas Fishing Baitcasting Reels Sales Market Share by Country (2018-2023)
- Table 35. Americas Fishing Baitcasting Reels Revenue by Country (2018-2023) & (\$ Millions)
- Table 36. Americas Fishing Baitcasting Reels Revenue Market Share by Country (2018-2023)
- Table 37. Americas Fishing Baitcasting Reels Sales by Type (2018-2023) & (K Units)
- Table 38. Americas Fishing Baitcasting Reels Sales by Application (2018-2023) & (K Units)
- Table 39. APAC Fishing Baitcasting Reels Sales by Region (2018-2023) & (K Units)
- Table 40. APAC Fishing Baitcasting Reels Sales Market Share by Region (2018-2023)
- Table 41. APAC Fishing Baitcasting Reels Revenue by Region (2018-2023) & (\$ Millions)
- Table 42. APAC Fishing Baitcasting Reels Revenue Market Share by Region (2018-2023)
- Table 43. APAC Fishing Baitcasting Reels Sales by Type (2018-2023) & (K Units)
- Table 44. APAC Fishing Baitcasting Reels Sales by Application (2018-2023) & (K Units)
- Table 45. Europe Fishing Baitcasting Reels Sales by Country (2018-2023) & (K Units)
- Table 46. Europe Fishing Baitcasting Reels Sales Market Share by Country (2018-2023)
- Table 47. Europe Fishing Baitcasting Reels Revenue by Country (2018-2023) & (\$ Millions)



- Table 48. Europe Fishing Baitcasting Reels Revenue Market Share by Country (2018-2023)
- Table 49. Europe Fishing Baitcasting Reels Sales by Type (2018-2023) & (K Units)
- Table 50. Europe Fishing Baitcasting Reels Sales by Application (2018-2023) & (K Units)
- Table 51. Middle East & Africa Fishing Baitcasting Reels Sales by Country (2018-2023) & (K Units)
- Table 52. Middle East & Africa Fishing Baitcasting Reels Sales Market Share by Country (2018-2023)
- Table 53. Middle East & Africa Fishing Baitcasting Reels Revenue by Country (2018-2023) & (\$ Millions)
- Table 54. Middle East & Africa Fishing Baitcasting Reels Revenue Market Share by Country (2018-2023)
- Table 55. Middle East & Africa Fishing Baitcasting Reels Sales by Type (2018-2023) & (K Units)
- Table 56. Middle East & Africa Fishing Baitcasting Reels Sales by Application (2018-2023) & (K Units)
- Table 57. Key Market Drivers & Growth Opportunities of Fishing Baitcasting Reels
- Table 58. Key Market Challenges & Risks of Fishing Baitcasting Reels
- Table 59. Key Industry Trends of Fishing Baitcasting Reels
- Table 60. Fishing Baitcasting Reels Raw Material
- Table 61. Key Suppliers of Raw Materials
- Table 62. Fishing Baitcasting Reels Distributors List
- Table 63. Fishing Baitcasting Reels Customer List
- Table 64. Global Fishing Baitcasting Reels Sales Forecast by Region (2024-2029) & (K Units)
- Table 65. Global Fishing Baitcasting Reels Revenue Forecast by Region (2024-2029) & (\$ millions)
- Table 66. Americas Fishing Baitcasting Reels Sales Forecast by Country (2024-2029) & (K Units)
- Table 67. Americas Fishing Baitcasting Reels Revenue Forecast by Country (2024-2029) & (\$ millions)
- Table 68. APAC Fishing Baitcasting Reels Sales Forecast by Region (2024-2029) & (K Units)
- Table 69. APAC Fishing Baitcasting Reels Revenue Forecast by Region (2024-2029) & (\$ millions)
- Table 70. Europe Fishing Baitcasting Reels Sales Forecast by Country (2024-2029) & (K Units)
- Table 71. Europe Fishing Baitcasting Reels Revenue Forecast by Country (2024-2029)



& (\$ millions)

Table 72. Middle East & Africa Fishing Baitcasting Reels Sales Forecast by Country (2024-2029) & (K Units)

Table 73. Middle East & Africa Fishing Baitcasting Reels Revenue Forecast by Country (2024-2029) & (\$ millions)

Table 74. Global Fishing Baitcasting Reels Sales Forecast by Type (2024-2029) & (K Units)

Table 75. Global Fishing Baitcasting Reels Revenue Forecast by Type (2024-2029) & (\$ Millions)

Table 76. Global Fishing Baitcasting Reels Sales Forecast by Application (2024-2029) & (K Units)

Table 77. Global Fishing Baitcasting Reels Revenue Forecast by Application (2024-2029) & (\$ Millions)

Table 78. Shimano Basic Information, Fishing Baitcasting Reels Manufacturing Base, Sales Area and Its Competitors

Table 79. Shimano Fishing Baitcasting Reels Product Portfolios and Specifications

Table 80. Shimano Fishing Baitcasting Reels Sales (K Units), Revenue (\$ Million), Price (US\$/Unit) and Gross Margin (2018-2023)

Table 81. Shimano Main Business

Table 82. Shimano Latest Developments

Table 83. Piscifun Basic Information, Fishing Baitcasting Reels Manufacturing Base, Sales Area and Its Competitors

Table 84. Piscifun Fishing Baitcasting Reels Product Portfolios and Specifications

Table 85. Piscifun Fishing Baitcasting Reels Sales (K Units), Revenue (\$ Million), Price (US\$/Unit) and Gross Margin (2018-2023)

Table 86. Piscifun Main Business

Table 87. Piscifun Latest Developments

Table 88. Pure Fishing Basic Information, Fishing Baitcasting Reels Manufacturing

Base, Sales Area and Its Competitors

Table 89. Pure Fishing Fishing Baitcasting Reels Product Portfolios and Specifications

Table 90. Pure Fishing Fishing Baitcasting Reels Sales (K Units), Revenue (\$ Million),

Price (US\$/Unit) and Gross Margin (2018-2023)

Table 91. Pure Fishing Main Business

Table 92. Pure Fishing Latest Developments

Table 93. DAIWA Basic Information, Fishing Baitcasting Reels Manufacturing Base,

Sales Area and Its Competitors

Table 94. DAIWA Fishing Baitcasting Reels Product Portfolios and Specifications

Table 95. DAIWA Fishing Baitcasting Reels Sales (K Units), Revenue (\$ Million), Price (US\$/Unit) and Gross Margin (2018-2023)



Table 96. DAIWA Main Business

Table 97. DAIWA Latest Developments

Table 98. Rather Outdoors Basic Information, Fishing Baitcasting Reels Manufacturing

Base, Sales Area and Its Competitors

Table 99. Rather Outdoors Fishing Baitcasting Reels Product Portfolios and

Specifications

Table 100. Rather Outdoors Fishing Baitcasting Reels Sales (K Units), Revenue (\$

Million), Price (US\$/Unit) and Gross Margin (2018-2023)

Table 101. Rather Outdoors Main Business

Table 102. Rather Outdoors Latest Developments

Table 103. 13 Fishing Basic Information, Fishing Baitcasting Reels Manufacturing Base,

Sales Area and Its Competitors

Table 104. 13 Fishing Fishing Baitcasting Reels Product Portfolios and Specifications

Table 105. 13 Fishing Fishing Baitcasting Reels Sales (K Units), Revenue (\$ Million),

Price (US\$/Unit) and Gross Margin (2018-2023)

Table 106. 13 Fishing Main Business

Table 107. 13 Fishing Latest Developments

Table 108. Penn Fishing Basic Information, Fishing Baitcasting Reels Manufacturing

Base, Sales Area and Its Competitors

Table 109. Penn Fishing Fishing Baitcasting Reels Product Portfolios and Specifications

Table 110. Penn Fishing Fishing Baitcasting Reels Sales (K Units), Revenue (\$ Million),

Price (US\$/Unit) and Gross Margin (2018-2023)

Table 111. Penn Fishing Main Business

Table 112. Penn Fishing Latest Developments

Table 113. ZPI Basic Information, Fishing Baitcasting Reels Manufacturing Base, Sales

Area and Its Competitors

Table 114. ZPI Fishing Baitcasting Reels Product Portfolios and Specifications

Table 115. ZPI Fishing Baitcasting Reels Sales (K Units), Revenue (\$ Million), Price

(US\$/Unit) and Gross Margin (2018-2023)

Table 116. ZPI Main Business

Table 117. ZPI Latest Developments

Table 118. Mitchell Fishing Basic Information, Fishing Baitcasting Reels Manufacturing

Base, Sales Area and Its Competitors

Table 119. Mitchell Fishing Fishing Baitcasting Reels Product Portfolios and

Specifications

Table 120. Mitchell Fishing Fishing Baitcasting Reels Sales (K Units), Revenue (\$

Million), Price (US\$/Unit) and Gross Margin (2018-2023)

Table 121. Mitchell Fishing Main Business

Table 122. Mitchell Fishing Latest Developments



Table 123. Ecooda DELTA Basic Information, Fishing Baitcasting Reels Manufacturing Base, Sales Area and Its Competitors

Table 124. Ecooda DELTA Fishing Baitcasting Reels Product Portfolios and Specifications

Table 125. Ecooda DELTA Fishing Baitcasting Reels Sales (K Units), Revenue (\$ Million), Price (US\$/Unit) and Gross Margin (2018-2023)

Table 126. Ecooda DELTA Main Business

Table 127. Ecooda DELTA Latest Developments

Table 128. Livre Fishing Basic Information, Fishing Baitcasting Reels Manufacturing

Base, Sales Area and Its Competitors

Table 129. Livre Fishing Fishing Baitcasting Reels Product Portfolios and Specifications

Table 130. Livre Fishing Fishing Baitcasting Reels Sales (K Units), Revenue (\$ Million),

Price (US\$/Unit) and Gross Margin (2018-2023)

Table 131. Livre Fishing Main Business

Table 132. Livre Fishing Latest Developments



List Of Figures

LIST OF FIGURES

- Figure 1. Picture of Fishing Baitcasting Reels
- Figure 2. Fishing Baitcasting Reels Report Years Considered
- Figure 3. Research Objectives
- Figure 4. Research Methodology
- Figure 5. Research Process and Data Source
- Figure 6. Global Fishing Baitcasting Reels Sales Growth Rate 2018-2029 (K Units)
- Figure 7. Global Fishing Baitcasting Reels Revenue Growth Rate 2018-2029 (\$ Millions)
- Figure 8. Fishing Baitcasting Reels Sales by Region (2018, 2022 & 2029) & (\$ Millions)
- Figure 9. Product Picture of Round Type
- Figure 10. Product Picture of Low Profile Type
- Figure 11. Global Fishing Baitcasting Reels Sales Market Share by Type in 2022
- Figure 12. Global Fishing Baitcasting Reels Revenue Market Share by Type (2018-2023)
- Figure 13. Fishing Baitcasting Reels Consumed in Online Sales
- Figure 14. Global Fishing Baitcasting Reels Market: Online Sales (2018-2023) & (K Units)
- Figure 15. Fishing Baitcasting Reels Consumed in Offine Sales
- Figure 16. Global Fishing Baitcasting Reels Market: Offine Sales (2018-2023) & (K Units)
- Figure 17. Global Fishing Baitcasting Reels Sales Market Share by Application (2022)
- Figure 18. Global Fishing Baitcasting Reels Revenue Market Share by Application in 2022
- Figure 19. Fishing Baitcasting Reels Sales Market by Company in 2022 (K Units)
- Figure 20. Global Fishing Baitcasting Reels Sales Market Share by Company in 2022
- Figure 21. Fishing Baitcasting Reels Revenue Market by Company in 2022 (\$ Million)
- Figure 22. Global Fishing Baitcasting Reels Revenue Market Share by Company in 2022
- Figure 23. Global Fishing Baitcasting Reels Sales Market Share by Geographic Region (2018-2023)
- Figure 24. Global Fishing Baitcasting Reels Revenue Market Share by Geographic Region in 2022
- Figure 25. Americas Fishing Baitcasting Reels Sales 2018-2023 (K Units)
- Figure 26. Americas Fishing Baitcasting Reels Revenue 2018-2023 (\$ Millions)
- Figure 27. APAC Fishing Baitcasting Reels Sales 2018-2023 (K Units)
- Figure 28. APAC Fishing Baitcasting Reels Revenue 2018-2023 (\$ Millions)



- Figure 29. Europe Fishing Baitcasting Reels Sales 2018-2023 (K Units)
- Figure 30. Europe Fishing Baitcasting Reels Revenue 2018-2023 (\$ Millions)
- Figure 31. Middle East & Africa Fishing Baitcasting Reels Sales 2018-2023 (K Units)
- Figure 32. Middle East & Africa Fishing Baitcasting Reels Revenue 2018-2023 (\$ Millions)
- Figure 33. Americas Fishing Baitcasting Reels Sales Market Share by Country in 2022
- Figure 34. Americas Fishing Baitcasting Reels Revenue Market Share by Country in 2022
- Figure 35. Americas Fishing Baitcasting Reels Sales Market Share by Type (2018-2023)
- Figure 36. Americas Fishing Baitcasting Reels Sales Market Share by Application (2018-2023)
- Figure 37. United States Fishing Baitcasting Reels Revenue Growth 2018-2023 (\$ Millions)
- Figure 38. Canada Fishing Baitcasting Reels Revenue Growth 2018-2023 (\$ Millions)
- Figure 39. Mexico Fishing Baitcasting Reels Revenue Growth 2018-2023 (\$ Millions)
- Figure 40. Brazil Fishing Baitcasting Reels Revenue Growth 2018-2023 (\$ Millions)
- Figure 41. APAC Fishing Baitcasting Reels Sales Market Share by Region in 2022
- Figure 42. APAC Fishing Baitcasting Reels Revenue Market Share by Regions in 2022
- Figure 43. APAC Fishing Baitcasting Reels Sales Market Share by Type (2018-2023)
- Figure 44. APAC Fishing Baitcasting Reels Sales Market Share by Application (2018-2023)
- Figure 45. China Fishing Baitcasting Reels Revenue Growth 2018-2023 (\$ Millions)
- Figure 46. Japan Fishing Baitcasting Reels Revenue Growth 2018-2023 (\$ Millions)
- Figure 47. South Korea Fishing Baitcasting Reels Revenue Growth 2018-2023 (\$ Millions)
- Figure 48. Southeast Asia Fishing Baitcasting Reels Revenue Growth 2018-2023 (\$ Millions)
- Figure 49. India Fishing Baitcasting Reels Revenue Growth 2018-2023 (\$ Millions)
- Figure 50. Australia Fishing Baitcasting Reels Revenue Growth 2018-2023 (\$ Millions)
- Figure 51. China Taiwan Fishing Baitcasting Reels Revenue Growth 2018-2023 (\$ Millions)
- Figure 52. Europe Fishing Baitcasting Reels Sales Market Share by Country in 2022.
- Figure 53. Europe Fishing Baitcasting Reels Revenue Market Share by Country in 2022
- Figure 54. Europe Fishing Baitcasting Reels Sales Market Share by Type (2018-2023)
- Figure 55. Europe Fishing Baitcasting Reels Sales Market Share by Application (2018-2023)
- Figure 56. Germany Fishing Baitcasting Reels Revenue Growth 2018-2023 (\$ Millions)
- Figure 57. France Fishing Baitcasting Reels Revenue Growth 2018-2023 (\$ Millions)



- Figure 58. UK Fishing Baitcasting Reels Revenue Growth 2018-2023 (\$ Millions)
- Figure 59. Italy Fishing Baitcasting Reels Revenue Growth 2018-2023 (\$ Millions)
- Figure 60. Russia Fishing Baitcasting Reels Revenue Growth 2018-2023 (\$ Millions)
- Figure 61. Middle East & Africa Fishing Baitcasting Reels Sales Market Share by Country in 2022
- Figure 62. Middle East & Africa Fishing Baitcasting Reels Revenue Market Share by Country in 2022
- Figure 63. Middle East & Africa Fishing Baitcasting Reels Sales Market Share by Type (2018-2023)
- Figure 64. Middle East & Africa Fishing Baitcasting Reels Sales Market Share by Application (2018-2023)
- Figure 65. Egypt Fishing Baitcasting Reels Revenue Growth 2018-2023 (\$ Millions)
- Figure 66. South Africa Fishing Baitcasting Reels Revenue Growth 2018-2023 (\$ Millions)
- Figure 67. Israel Fishing Baitcasting Reels Revenue Growth 2018-2023 (\$ Millions)
- Figure 68. Turkey Fishing Baitcasting Reels Revenue Growth 2018-2023 (\$ Millions)
- Figure 69. GCC Country Fishing Baitcasting Reels Revenue Growth 2018-2023 (\$ Millions)
- Figure 70. Manufacturing Cost Structure Analysis of Fishing Baitcasting Reels in 2022
- Figure 71. Manufacturing Process Analysis of Fishing Baitcasting Reels
- Figure 72. Industry Chain Structure of Fishing Baitcasting Reels
- Figure 73. Channels of Distribution
- Figure 74. Global Fishing Baitcasting Reels Sales Market Forecast by Region (2024-2029)
- Figure 75. Global Fishing Baitcasting Reels Revenue Market Share Forecast by Region (2024-2029)
- Figure 76. Global Fishing Baitcasting Reels Sales Market Share Forecast by Type (2024-2029)
- Figure 77. Global Fishing Baitcasting Reels Revenue Market Share Forecast by Type (2024-2029)
- Figure 78. Global Fishing Baitcasting Reels Sales Market Share Forecast by Application (2024-2029)
- Figure 79. Global Fishing Baitcasting Reels Revenue Market Share Forecast by Application (2024-2029)



I would like to order

Product name: Global Fishing Baitcasting Reels Market Growth 2023-2029

Product link: https://marketpublishers.com/r/GE5384E3BB8EEN.html

Price: US\$ 3,660.00 (Single User License / Electronic Delivery)

If you want to order Corporate License or Hard Copy, please, contact our Customer

Service:

info@marketpublishers.com

Payment

To pay by Credit Card (Visa, MasterCard, American Express, PayPal), please, click button on product page https://marketpublishers.com/r/GE5384E3B8EEN.html

To pay by Wire Transfer, please, fill in your contact details in the form below:

First name:		
Last name:		
Email:		
Company:		
Address:		
City:		
Zip code:		
Country:		
Tel:		
Fax:		
Your message:		
	**All fields are required	
	Custumer signature	

Please, note that by ordering from marketpublishers.com you are agreeing to our Terms & Conditions at https://marketpublishers.com/docs/terms.html

To place an order via fax simply print this form, fill in the information below and fax the completed form to +44 20 7900 3970