

Global Firewood Processing Machine Market Growth 2024-2030

https://marketpublishers.com/r/GC96E09F4901EN.html

Date: June 2024

Pages: 110

Price: US\$ 3,660.00 (Single User License)

ID: GC96E09F4901EN

Abstracts

The report requires updating with new data and is sent in 48 hours after order is placed.

According to our LPI (LP Information) latest study, the global Firewood Processing Machine market size was valued at US\$ million in 2023. With growing demand in downstream market, the Firewood Processing Machine is forecast to a readjusted size of US\$ million by 2030 with a CAGR of % during review period.

The research report highlights the growth potential of the global Firewood Processing Machine market. Firewood Processing Machine are expected to show stable growth in the future market. However, product differentiation, reducing costs, and supply chain optimization remain crucial for the widespread adoption of Firewood Processing Machine. Market players need to invest in research and development, forge strategic partnerships, and align their offerings with evolving consumer preferences to capitalize on the immense opportunities presented by the Firewood Processing Machine market.

Key Features:

The report on Firewood Processing Machine market reflects various aspects and provide valuable insights into the industry.

Market Size and Growth: The research report provide an overview of the current size and growth of the Firewood Processing Machine market. It may include historical data, market segmentation by Type (e.g., Portable Processing Machine, Stationary Processing Machine), and regional breakdowns.

Market Drivers and Challenges: The report can identify and analyse the factors driving



the growth of the Firewood Processing Machine market, such as government regulations, environmental concerns, technological advancements, and changing consumer preferences. It can also highlight the challenges faced by the industry, including infrastructure limitations, range anxiety, and high upfront costs.

Competitive Landscape: The research report provides analysis of the competitive landscape within the Firewood Processing Machine market. It includes profiles of key players, their market share, strategies, and product offerings. The report can also highlight emerging players and their potential impact on the market.

Technological Developments: The research report can delve into the latest technological developments in the Firewood Processing Machine industry. This include advancements in Firewood Processing Machine technology, Firewood Processing Machine new entrants, Firewood Processing Machine new investment, and other innovations that are shaping the future of Firewood Processing Machine.

Downstream Procumbent Preference: The report can shed light on customer procumbent behaviour and adoption trends in the Firewood Processing Machine market. It includes factors influencing customer 'purchasing decisions, preferences for Firewood Processing Machine product.

Government Policies and Incentives: The research report analyse the impact of government policies and incentives on the Firewood Processing Machine market. This may include an assessment of regulatory frameworks, subsidies, tax incentives, and other measures aimed at promoting Firewood Processing Machine market. The report also evaluates the effectiveness of these policies in driving market growth.

Environmental Impact and Sustainability: The research report assess the environmental impact and sustainability aspects of the Firewood Processing Machine market.

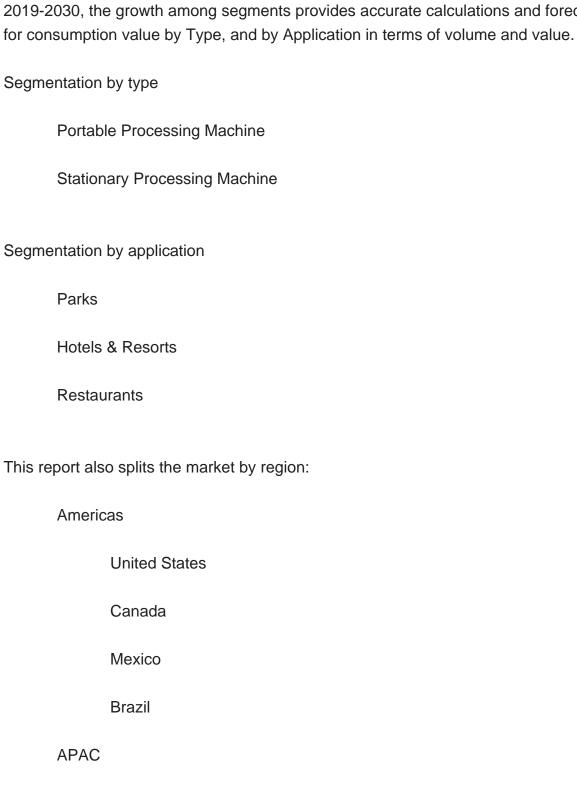
Market Forecasts and Future Outlook: Based on the analysis conducted, the research report provide market forecasts and outlook for the Firewood Processing Machine industry. This includes projections of market size, growth rates, regional trends, and predictions on technological advancements and policy developments.

Recommendations and Opportunities: The report conclude with recommendations for industry stakeholders, policymakers, and investors. It highlights potential opportunities for market players to capitalize on emerging trends, overcome challenges, and contribute to the growth and development of the Firewood Processing Machine market.



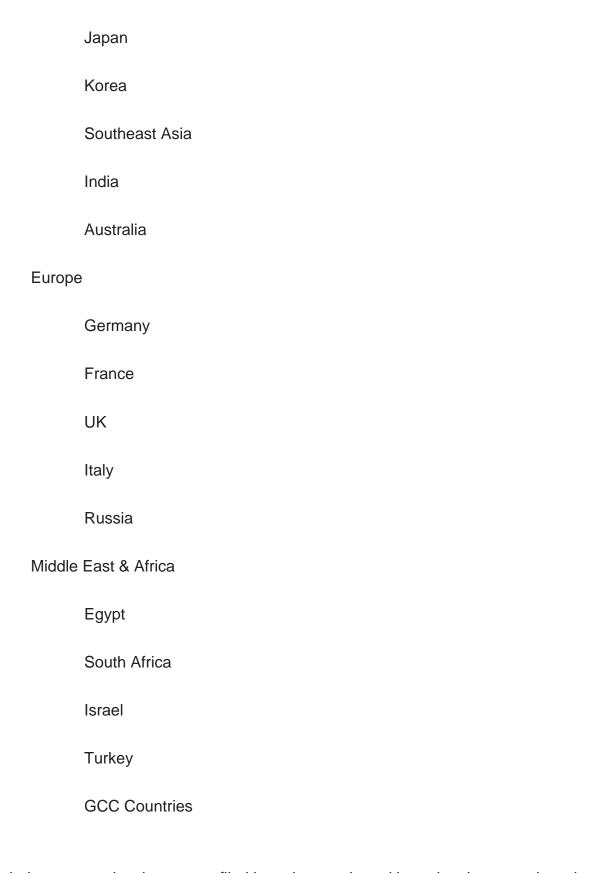
Market Segmentation:

Firewood Processing Machine market is split by Type and by Application. For the period 2019-2030, the growth among segments provides accurate calculations and forecasts



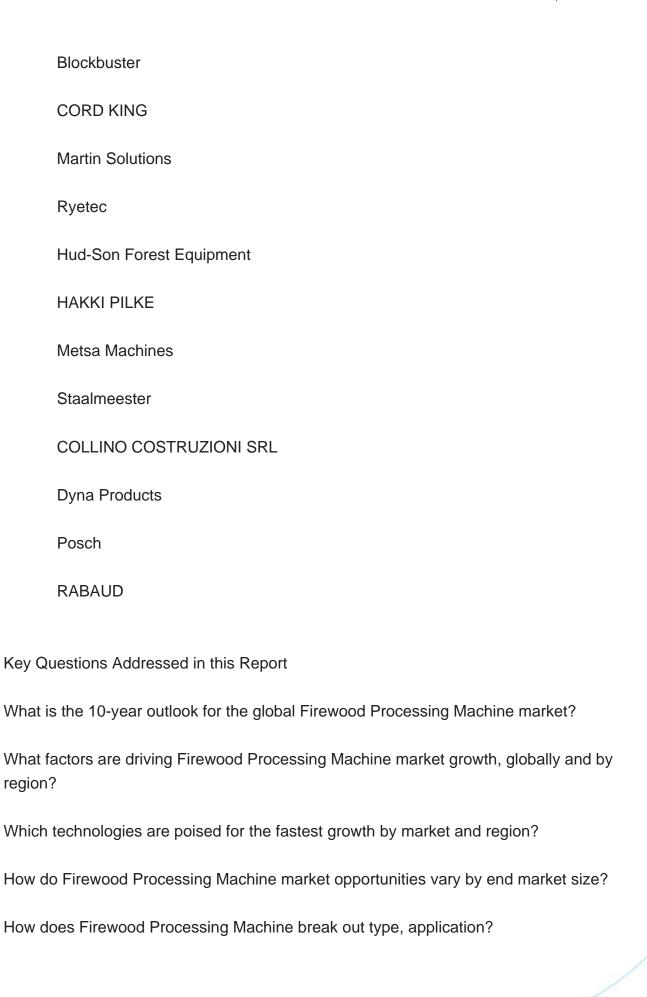
China





The below companies that are profiled have been selected based on inputs gathered from primary experts and analyzing the company's coverage, product portfolio, its market penetration.







Contents

1 SCOPE OF THE REPORT

- 1.1 Market Introduction
- 1.2 Years Considered
- 1.3 Research Objectives
- 1.4 Market Research Methodology
- 1.5 Research Process and Data Source
- 1.6 Economic Indicators
- 1.7 Currency Considered
- 1.8 Market Estimation Caveats

2 EXECUTIVE SUMMARY

- 2.1 World Market Overview
- 2.1.1 Global Firewood Processing Machine Annual Sales 2019-2030
- 2.1.2 World Current & Future Analysis for Firewood Processing Machine by Geographic Region, 2019, 2023 & 2030
- 2.1.3 World Current & Future Analysis for Firewood Processing Machine by Country/Region, 2019, 2023 & 2030
- 2.2 Firewood Processing Machine Segment by Type
 - 2.2.1 Portable Processing Machine
 - 2.2.2 Stationary Processing Machine
- 2.3 Firewood Processing Machine Sales by Type
 - 2.3.1 Global Firewood Processing Machine Sales Market Share by Type (2019-2024)
- 2.3.2 Global Firewood Processing Machine Revenue and Market Share by Type (2019-2024)
- 2.3.3 Global Firewood Processing Machine Sale Price by Type (2019-2024)
- 2.4 Firewood Processing Machine Segment by Application
 - 2.4.1 Parks
 - 2.4.2 Hotels & Resorts
 - 2.4.3 Restaurants
- 2.5 Firewood Processing Machine Sales by Application
- 2.5.1 Global Firewood Processing Machine Sale Market Share by Application (2019-2024)
- 2.5.2 Global Firewood Processing Machine Revenue and Market Share by Application (2019-2024)
- 2.5.3 Global Firewood Processing Machine Sale Price by Application (2019-2024)



3 GLOBAL FIREWOOD PROCESSING MACHINE BY COMPANY

- 3.1 Global Firewood Processing Machine Breakdown Data by Company
 - 3.1.1 Global Firewood Processing Machine Annual Sales by Company (2019-2024)
- 3.1.2 Global Firewood Processing Machine Sales Market Share by Company (2019-2024)
- 3.2 Global Firewood Processing Machine Annual Revenue by Company (2019-2024)
- 3.2.1 Global Firewood Processing Machine Revenue by Company (2019-2024)
- 3.2.2 Global Firewood Processing Machine Revenue Market Share by Company (2019-2024)
- 3.3 Global Firewood Processing Machine Sale Price by Company
- 3.4 Key Manufacturers Firewood Processing Machine Producing Area Distribution, Sales Area, Product Type
 - 3.4.1 Key Manufacturers Firewood Processing Machine Product Location Distribution
 - 3.4.2 Players Firewood Processing Machine Products Offered
- 3.5 Market Concentration Rate Analysis
 - 3.5.1 Competition Landscape Analysis
 - 3.5.2 Concentration Ratio (CR3, CR5 and CR10) & (2019-2024)
- 3.6 New Products and Potential Entrants
- 3.7 Mergers & Acquisitions, Expansion

4 WORLD HISTORIC REVIEW FOR FIREWOOD PROCESSING MACHINE BY GEOGRAPHIC REGION

- 4.1 World Historic Firewood Processing Machine Market Size by Geographic Region (2019-2024)
- 4.1.1 Global Firewood Processing Machine Annual Sales by Geographic Region (2019-2024)
- 4.1.2 Global Firewood Processing Machine Annual Revenue by Geographic Region (2019-2024)
- 4.2 World Historic Firewood Processing Machine Market Size by Country/Region (2019-2024)
- 4.2.1 Global Firewood Processing Machine Annual Sales by Country/Region (2019-2024)
- 4.2.2 Global Firewood Processing Machine Annual Revenue by Country/Region (2019-2024)
- 4.3 Americas Firewood Processing Machine Sales Growth
- 4.4 APAC Firewood Processing Machine Sales Growth



- 4.5 Europe Firewood Processing Machine Sales Growth
- 4.6 Middle East & Africa Firewood Processing Machine Sales Growth

5 AMERICAS

- 5.1 Americas Firewood Processing Machine Sales by Country
 - 5.1.1 Americas Firewood Processing Machine Sales by Country (2019-2024)
- 5.1.2 Americas Firewood Processing Machine Revenue by Country (2019-2024)
- 5.2 Americas Firewood Processing Machine Sales by Type
- 5.3 Americas Firewood Processing Machine Sales by Application
- 5.4 United States
- 5.5 Canada
- 5.6 Mexico
- 5.7 Brazil

6 APAC

- 6.1 APAC Firewood Processing Machine Sales by Region
 - 6.1.1 APAC Firewood Processing Machine Sales by Region (2019-2024)
 - 6.1.2 APAC Firewood Processing Machine Revenue by Region (2019-2024)
- 6.2 APAC Firewood Processing Machine Sales by Type
- 6.3 APAC Firewood Processing Machine Sales by Application
- 6.4 China
- 6.5 Japan
- 6.6 South Korea
- 6.7 Southeast Asia
- 6.8 India
- 6.9 Australia
- 6.10 China Taiwan

7 EUROPE

- 7.1 Europe Firewood Processing Machine by Country
 - 7.1.1 Europe Firewood Processing Machine Sales by Country (2019-2024)
 - 7.1.2 Europe Firewood Processing Machine Revenue by Country (2019-2024)
- 7.2 Europe Firewood Processing Machine Sales by Type
- 7.3 Europe Firewood Processing Machine Sales by Application
- 7.4 Germany
- 7.5 France



- 7.6 UK
- 7.7 Italy
- 7.8 Russia

8 MIDDLE EAST & AFRICA

- 8.1 Middle East & Africa Firewood Processing Machine by Country
- 8.1.1 Middle East & Africa Firewood Processing Machine Sales by Country (2019-2024)
- 8.1.2 Middle East & Africa Firewood Processing Machine Revenue by Country (2019-2024)
- 8.2 Middle East & Africa Firewood Processing Machine Sales by Type
- 8.3 Middle East & Africa Firewood Processing Machine Sales by Application
- 8.4 Egypt
- 8.5 South Africa
- 8.6 Israel
- 8.7 Turkey
- 8.8 GCC Countries

9 MARKET DRIVERS, CHALLENGES AND TRENDS

- 9.1 Market Drivers & Growth Opportunities
- 9.2 Market Challenges & Risks
- 9.3 Industry Trends

10 MANUFACTURING COST STRUCTURE ANALYSIS

- 10.1 Raw Material and Suppliers
- 10.2 Manufacturing Cost Structure Analysis of Firewood Processing Machine
- 10.3 Manufacturing Process Analysis of Firewood Processing Machine
- 10.4 Industry Chain Structure of Firewood Processing Machine

11 MARKETING, DISTRIBUTORS AND CUSTOMER

- 11.1 Sales Channel
 - 11.1.1 Direct Channels
 - 11.1.2 Indirect Channels
- 11.2 Firewood Processing Machine Distributors
- 11.3 Firewood Processing Machine Customer



12 WORLD FORECAST REVIEW FOR FIREWOOD PROCESSING MACHINE BY GEOGRAPHIC REGION

- 12.1 Global Firewood Processing Machine Market Size Forecast by Region
 - 12.1.1 Global Firewood Processing Machine Forecast by Region (2025-2030)
- 12.1.2 Global Firewood Processing Machine Annual Revenue Forecast by Region (2025-2030)
- 12.2 Americas Forecast by Country
- 12.3 APAC Forecast by Region
- 12.4 Europe Forecast by Country
- 12.5 Middle East & Africa Forecast by Country
- 12.6 Global Firewood Processing Machine Forecast by Type
- 12.7 Global Firewood Processing Machine Forecast by Application

13 KEY PLAYERS ANALYSIS

- 13.1 Blockbuster
 - 13.1.1 Blockbuster Company Information
- 13.1.2 Blockbuster Firewood Processing Machine Product Portfolios and Specifications
- 13.1.3 Blockbuster Firewood Processing Machine Sales, Revenue, Price and Gross Margin (2019-2024)
 - 13.1.4 Blockbuster Main Business Overview
 - 13.1.5 Blockbuster Latest Developments
- 13.2 CORD KING
 - 13.2.1 CORD KING Company Information
- 13.2.2 CORD KING Firewood Processing Machine Product Portfolios and Specifications
- 13.2.3 CORD KING Firewood Processing Machine Sales, Revenue, Price and Gross Margin (2019-2024)
 - 13.2.4 CORD KING Main Business Overview
 - 13.2.5 CORD KING Latest Developments
- 13.3 Martin Solutions
 - 13.3.1 Martin Solutions Company Information
- 13.3.2 Martin Solutions Firewood Processing Machine Product Portfolios and Specifications
- 13.3.3 Martin Solutions Firewood Processing Machine Sales, Revenue, Price and Gross Margin (2019-2024)



- 13.3.4 Martin Solutions Main Business Overview
- 13.3.5 Martin Solutions Latest Developments
- 13.4 Ryetec
 - 13.4.1 Ryetec Company Information
 - 13.4.2 Ryetec Firewood Processing Machine Product Portfolios and Specifications
- 13.4.3 Ryetec Firewood Processing Machine Sales, Revenue, Price and Gross Margin (2019-2024)
 - 13.4.4 Ryetec Main Business Overview
 - 13.4.5 Ryetec Latest Developments
- 13.5 Hud-Son Forest Equipment
- 13.5.1 Hud-Son Forest Equipment Company Information
- 13.5.2 Hud-Son Forest Equipment Firewood Processing Machine Product Portfolios and Specifications
- 13.5.3 Hud-Son Forest Equipment Firewood Processing Machine Sales, Revenue, Price and Gross Margin (2019-2024)
 - 13.5.4 Hud-Son Forest Equipment Main Business Overview
 - 13.5.5 Hud-Son Forest Equipment Latest Developments
- 13.6 HAKKI PILKE
 - 13.6.1 HAKKI PILKE Company Information
- 13.6.2 HAKKI PILKE Firewood Processing Machine Product Portfolios and Specifications
- 13.6.3 HAKKI PILKE Firewood Processing Machine Sales, Revenue, Price and Gross Margin (2019-2024)
 - 13.6.4 HAKKI PILKE Main Business Overview
 - 13.6.5 HAKKI PILKE Latest Developments
- 13.7 Metsa Machines
- 13.7.1 Metsa Machines Company Information
- 13.7.2 Metsa Machines Firewood Processing Machine Product Portfolios and Specifications
- 13.7.3 Metsa Machines Firewood Processing Machine Sales, Revenue, Price and Gross Margin (2019-2024)
 - 13.7.4 Metsa Machines Main Business Overview
 - 13.7.5 Metsa Machines Latest Developments
- 13.8 Staalmeester
 - 13.8.1 Staalmeester Company Information
 - 13.8.2 Staalmeester Firewood Processing Machine Product Portfolios and
- **Specifications**
- 13.8.3 Staalmeester Firewood Processing Machine Sales, Revenue, Price and Gross Margin (2019-2024)



- 13.8.4 Staalmeester Main Business Overview
- 13.8.5 Staalmeester Latest Developments
- 13.9 COLLINO COSTRUZIONI SRL
 - 13.9.1 COLLINO COSTRUZIONI SRL Company Information
- 13.9.2 COLLINO COSTRUZIONI SRL Firewood Processing Machine Product

Portfolios and Specifications

- 13.9.3 COLLINO COSTRUZIONI SRL Firewood Processing Machine Sales, Revenue,
- Price and Gross Margin (2019-2024)
 - 13.9.4 COLLINO COSTRUZIONI SRL Main Business Overview
 - 13.9.5 COLLINO COSTRUZIONI SRL Latest Developments
- 13.10 Dyna Products
 - 13.10.1 Dyna Products Company Information
- 13.10.2 Dyna Products Firewood Processing Machine Product Portfolios and Specifications
- 13.10.3 Dyna Products Firewood Processing Machine Sales, Revenue, Price and Gross Margin (2019-2024)
 - 13.10.4 Dyna Products Main Business Overview
 - 13.10.5 Dyna Products Latest Developments
- 13.11 Posch
- 13.11.1 Posch Company Information
- 13.11.2 Posch Firewood Processing Machine Product Portfolios and Specifications
- 13.11.3 Posch Firewood Processing Machine Sales, Revenue, Price and Gross
- Margin (2019-2024)
 - 13.11.4 Posch Main Business Overview
 - 13.11.5 Posch Latest Developments
- **13.12 RABAUD**
 - 13.12.1 RABAUD Company Information
 - 13.12.2 RABAUD Firewood Processing Machine Product Portfolios and Specifications
- 13.12.3 RABAUD Firewood Processing Machine Sales, Revenue, Price and Gross
- Margin (2019-2024)
 - 13.12.4 RABAUD Main Business Overview
 - 13.12.5 RABAUD Latest Developments

14 RESEARCH FINDINGS AND CONCLUSION



List Of Tables

LIST OF TABLES

- Table 1. Firewood Processing Machine Annual Sales CAGR by Geographic Region (2019, 2023 & 2030) & (\$ millions)
- Table 2. Firewood Processing Machine Annual Sales CAGR by Country/Region (2019, 2023 & 2030) & (\$ millions)
- Table 3. Major Players of Portable Processing Machine
- Table 4. Major Players of Stationary Processing Machine
- Table 5. Global Firewood Processing Machine Sales by Type (2019-2024) & (K Units)
- Table 6. Global Firewood Processing Machine Sales Market Share by Type (2019-2024)
- Table 7. Global Firewood Processing Machine Revenue by Type (2019-2024) & (\$million)
- Table 8. Global Firewood Processing Machine Revenue Market Share by Type (2019-2024)
- Table 9. Global Firewood Processing Machine Sale Price by Type (2019-2024) & (USD/Unit)
- Table 10. Global Firewood Processing Machine Sales by Application (2019-2024) & (K Units)
- Table 11. Global Firewood Processing Machine Sales Market Share by Application (2019-2024)
- Table 12. Global Firewood Processing Machine Revenue by Application (2019-2024)
- Table 13. Global Firewood Processing Machine Revenue Market Share by Application (2019-2024)
- Table 14. Global Firewood Processing Machine Sale Price by Application (2019-2024) & (USD/Unit)
- Table 15. Global Firewood Processing Machine Sales by Company (2019-2024) & (K Units)
- Table 16. Global Firewood Processing Machine Sales Market Share by Company (2019-2024)
- Table 17. Global Firewood Processing Machine Revenue by Company (2019-2024) (\$ Millions)
- Table 18. Global Firewood Processing Machine Revenue Market Share by Company (2019-2024)
- Table 19. Global Firewood Processing Machine Sale Price by Company (2019-2024) & (USD/Unit)
- Table 20. Key Manufacturers Firewood Processing Machine Producing Area Distribution



- and Sales Area
- Table 21. Players Firewood Processing Machine Products Offered
- Table 22. Firewood Processing Machine Concentration Ratio (CR3, CR5 and CR10) & (2019-2024)
- Table 23. New Products and Potential Entrants
- Table 24. Mergers & Acquisitions, Expansion
- Table 25. Global Firewood Processing Machine Sales by Geographic Region (2019-2024) & (K Units)
- Table 26. Global Firewood Processing Machine Sales Market Share Geographic Region (2019-2024)
- Table 27. Global Firewood Processing Machine Revenue by Geographic Region (2019-2024) & (\$ millions)
- Table 28. Global Firewood Processing Machine Revenue Market Share by Geographic Region (2019-2024)
- Table 29. Global Firewood Processing Machine Sales by Country/Region (2019-2024) & (K Units)
- Table 30. Global Firewood Processing Machine Sales Market Share by Country/Region (2019-2024)
- Table 31. Global Firewood Processing Machine Revenue by Country/Region (2019-2024) & (\$ millions)
- Table 32. Global Firewood Processing Machine Revenue Market Share by Country/Region (2019-2024)
- Table 33. Americas Firewood Processing Machine Sales by Country (2019-2024) & (K Units)
- Table 34. Americas Firewood Processing Machine Sales Market Share by Country (2019-2024)
- Table 35. Americas Firewood Processing Machine Revenue by Country (2019-2024) & (\$ Millions)
- Table 36. Americas Firewood Processing Machine Revenue Market Share by Country (2019-2024)
- Table 37. Americas Firewood Processing Machine Sales by Type (2019-2024) & (K Units)
- Table 38. Americas Firewood Processing Machine Sales by Application (2019-2024) & (K Units)
- Table 39. APAC Firewood Processing Machine Sales by Region (2019-2024) & (K Units)
- Table 40. APAC Firewood Processing Machine Sales Market Share by Region (2019-2024)
- Table 41. APAC Firewood Processing Machine Revenue by Region (2019-2024) & (\$



Millions)

- Table 42. APAC Firewood Processing Machine Revenue Market Share by Region (2019-2024)
- Table 43. APAC Firewood Processing Machine Sales by Type (2019-2024) & (K Units)
- Table 44. APAC Firewood Processing Machine Sales by Application (2019-2024) & (K Units)
- Table 45. Europe Firewood Processing Machine Sales by Country (2019-2024) & (K Units)
- Table 46. Europe Firewood Processing Machine Sales Market Share by Country (2019-2024)
- Table 47. Europe Firewood Processing Machine Revenue by Country (2019-2024) & (\$ Millions)
- Table 48. Europe Firewood Processing Machine Revenue Market Share by Country (2019-2024)
- Table 49. Europe Firewood Processing Machine Sales by Type (2019-2024) & (K Units)
- Table 50. Europe Firewood Processing Machine Sales by Application (2019-2024) & (K Units)
- Table 51. Middle East & Africa Firewood Processing Machine Sales by Country (2019-2024) & (K Units)
- Table 52. Middle East & Africa Firewood Processing Machine Sales Market Share by Country (2019-2024)
- Table 53. Middle East & Africa Firewood Processing Machine Revenue by Country (2019-2024) & (\$ Millions)
- Table 54. Middle East & Africa Firewood Processing Machine Revenue Market Share by Country (2019-2024)
- Table 55. Middle East & Africa Firewood Processing Machine Sales by Type (2019-2024) & (K Units)
- Table 56. Middle East & Africa Firewood Processing Machine Sales by Application (2019-2024) & (K Units)
- Table 57. Key Market Drivers & Growth Opportunities of Firewood Processing Machine
- Table 58. Key Market Challenges & Risks of Firewood Processing Machine
- Table 59. Key Industry Trends of Firewood Processing Machine
- Table 60. Firewood Processing Machine Raw Material
- Table 61. Key Suppliers of Raw Materials
- Table 62. Firewood Processing Machine Distributors List
- Table 63. Firewood Processing Machine Customer List
- Table 64. Global Firewood Processing Machine Sales Forecast by Region (2025-2030) & (K Units)
- Table 65. Global Firewood Processing Machine Revenue Forecast by Region



(2025-2030) & (\$ millions)

Table 66. Americas Firewood Processing Machine Sales Forecast by Country (2025-2030) & (K Units)

Table 67. Americas Firewood Processing Machine Revenue Forecast by Country (2025-2030) & (\$ millions)

Table 68. APAC Firewood Processing Machine Sales Forecast by Region (2025-2030) & (K Units)

Table 69. APAC Firewood Processing Machine Revenue Forecast by Region (2025-2030) & (\$ millions)

Table 70. Europe Firewood Processing Machine Sales Forecast by Country (2025-2030) & (K Units)

Table 71. Europe Firewood Processing Machine Revenue Forecast by Country (2025-2030) & (\$ millions)

Table 72. Middle East & Africa Firewood Processing Machine Sales Forecast by Country (2025-2030) & (K Units)

Table 73. Middle East & Africa Firewood Processing Machine Revenue Forecast by Country (2025-2030) & (\$ millions)

Table 74. Global Firewood Processing Machine Sales Forecast by Type (2025-2030) & (K Units)

Table 75. Global Firewood Processing Machine Revenue Forecast by Type (2025-2030) & (\$ Millions)

Table 76. Global Firewood Processing Machine Sales Forecast by Application (2025-2030) & (K Units)

Table 77. Global Firewood Processing Machine Revenue Forecast by Application (2025-2030) & (\$ Millions)

Table 78. Blockbuster Basic Information, Firewood Processing Machine Manufacturing Base, Sales Area and Its Competitors

Table 79. Blockbuster Firewood Processing Machine Product Portfolios and Specifications

Table 80. Blockbuster Firewood Processing Machine Sales (K Units), Revenue (\$ Million), Price (USD/Unit) and Gross Margin (2019-2024)

Table 81. Blockbuster Main Business

Table 82. Blockbuster Latest Developments

Table 83. CORD KING Basic Information, Firewood Processing Machine Manufacturing Base, Sales Area and Its Competitors

Table 84. CORD KING Firewood Processing Machine Product Portfolios and Specifications

Table 85. CORD KING Firewood Processing Machine Sales (K Units), Revenue (\$ Million), Price (USD/Unit) and Gross Margin (2019-2024)



Table 86. CORD KING Main Business

Table 87. CORD KING Latest Developments

Table 88. Martin Solutions Basic Information, Firewood Processing Machine

Manufacturing Base, Sales Area and Its Competitors

Table 89. Martin Solutions Firewood Processing Machine Product Portfolios and Specifications

Table 90. Martin Solutions Firewood Processing Machine Sales (K Units), Revenue (\$ Million), Price (USD/Unit) and Gross Margin (2019-2024)

Table 91. Martin Solutions Main Business

Table 92. Martin Solutions Latest Developments

Table 93. Ryetec Basic Information, Firewood Processing Machine Manufacturing Base,

Sales Area and Its Competitors

Table 94. Ryetec Firewood Processing Machine Product Portfolios and Specifications

Table 95. Ryetec Firewood Processing Machine Sales (K Units), Revenue (\$ Million),

Price (USD/Unit) and Gross Margin (2019-2024)

Table 96. Ryetec Main Business

Table 97. Ryetec Latest Developments

Table 98. Hud-Son Forest Equipment Basic Information, Firewood Processing Machine Manufacturing Base, Sales Area and Its Competitors

Table 99. Hud-Son Forest Equipment Firewood Processing Machine Product Portfolios and Specifications

Table 100. Hud-Son Forest Equipment Firewood Processing Machine Sales (K Units),

Revenue (\$ Million), Price (USD/Unit) and Gross Margin (2019-2024)

Table 101. Hud-Son Forest Equipment Main Business

Table 102. Hud-Son Forest Equipment Latest Developments

Table 103. HAKKI PILKE Basic Information, Firewood Processing Machine

Manufacturing Base, Sales Area and Its Competitors

Table 104. HAKKI PILKE Firewood Processing Machine Product Portfolios and Specifications

Table 105. HAKKI PILKE Firewood Processing Machine Sales (K Units), Revenue (\$

Million), Price (USD/Unit) and Gross Margin (2019-2024)

Table 106. HAKKI PILKE Main Business

Table 107. HAKKI PILKE Latest Developments

Table 108. Metsa Machines Basic Information, Firewood Processing Machine

Manufacturing Base, Sales Area and Its Competitors

Table 109. Metsa Machines Firewood Processing Machine Product Portfolios and Specifications

Table 110. Metsa Machines Firewood Processing Machine Sales (K Units), Revenue (\$ Million), Price (USD/Unit) and Gross Margin (2019-2024)



Table 111. Metsa Machines Main Business

Table 112. Metsa Machines Latest Developments

Table 113. Staalmeester Basic Information, Firewood Processing Machine

Manufacturing Base, Sales Area and Its Competitors

Table 114. Staalmeester Firewood Processing Machine Product Portfolios and Specifications

Table 115. Staalmeester Firewood Processing Machine Sales (K Units), Revenue (\$

Million), Price (USD/Unit) and Gross Margin (2019-2024)

Table 116. Staalmeester Main Business

Table 117. Staalmeester Latest Developments

Table 118. COLLINO COSTRUZIONI SRL Basic Information, Firewood Processing

Machine Manufacturing Base, Sales Area and Its Competitors

Table 119. COLLINO COSTRUZIONI SRL Firewood Processing Machine Product Portfolios and Specifications

Table 120. COLLINO COSTRUZIONI SRL Firewood Processing Machine Sales (K

Units), Revenue (\$ Million), Price (USD/Unit) and Gross Margin (2019-2024)

Table 121. COLLINO COSTRUZIONI SRL Main Business

Table 122. COLLINO COSTRUZIONI SRL Latest Developments

Table 123. Dyna Products Basic Information, Firewood Processing Machine

Manufacturing Base, Sales Area and Its Competitors

Table 124. Dyna Products Firewood Processing Machine Product Portfolios and Specifications

Table 125. Dyna Products Firewood Processing Machine Sales (K Units), Revenue (\$

Million), Price (USD/Unit) and Gross Margin (2019-2024)

Table 126. Dyna Products Main Business

Table 127. Dyna Products Latest Developments

Table 128. Posch Basic Information, Firewood Processing Machine Manufacturing

Base, Sales Area and Its Competitors

Table 129. Posch Firewood Processing Machine Product Portfolios and Specifications

Table 130. Posch Firewood Processing Machine Sales (K Units), Revenue (\$ Million),

Price (USD/Unit) and Gross Margin (2019-2024)

Table 131. Posch Main Business

Table 132. Posch Latest Developments

Table 133. RABAUD Basic Information, Firewood Processing Machine Manufacturing

Base, Sales Area and Its Competitors

Table 134. RABAUD Firewood Processing Machine Product Portfolios and

Specifications

Table 135. RABAUD Firewood Processing Machine Sales (K Units), Revenue (\$

Million), Price (USD/Unit) and Gross Margin (2019-2024)



Table 136. RABAUD Main Business

Table 137. RABAUD Latest Developments



List Of Figures

LIST OF FIGURES

- Figure 1. Picture of Firewood Processing Machine
- Figure 2. Firewood Processing Machine Report Years Considered
- Figure 3. Research Objectives
- Figure 4. Research Methodology
- Figure 5. Research Process and Data Source
- Figure 6. Global Firewood Processing Machine Sales Growth Rate 2019-2030 (K Units)
- Figure 7. Global Firewood Processing Machine Revenue Growth Rate 2019-2030 (\$ Millions)
- Figure 8. Firewood Processing Machine Sales by Region (2019, 2023 & 2030) & (\$ Millions)
- Figure 9. Product Picture of Portable Processing Machine
- Figure 10. Product Picture of Stationary Processing Machine
- Figure 11. Global Firewood Processing Machine Sales Market Share by Type in 2023
- Figure 12. Global Firewood Processing Machine Revenue Market Share by Type (2019-2024)
- Figure 13. Firewood Processing Machine Consumed in Parks
- Figure 14. Global Firewood Processing Machine Market: Parks (2019-2024) & (K Units)
- Figure 15. Firewood Processing Machine Consumed in Hotels & Resorts
- Figure 16. Global Firewood Processing Machine Market: Hotels & Resorts (2019-2024) & (K Units)
- Figure 17. Firewood Processing Machine Consumed in Restaurants
- Figure 18. Global Firewood Processing Machine Market: Restaurants (2019-2024) & (K Units)
- Figure 19. Global Firewood Processing Machine Sales Market Share by Application (2023)
- Figure 20. Global Firewood Processing Machine Revenue Market Share by Application in 2023
- Figure 21. Firewood Processing Machine Sales Market by Company in 2023 (K Units)
- Figure 22. Global Firewood Processing Machine Sales Market Share by Company in 2023
- Figure 23. Firewood Processing Machine Revenue Market by Company in 2023 (\$ Million)
- Figure 24. Global Firewood Processing Machine Revenue Market Share by Company in 2023
- Figure 25. Global Firewood Processing Machine Sales Market Share by Geographic



Region (2019-2024)

Figure 26. Global Firewood Processing Machine Revenue Market Share by Geographic Region in 2023

Figure 27. Americas Firewood Processing Machine Sales 2019-2024 (K Units)

Figure 28. Americas Firewood Processing Machine Revenue 2019-2024 (\$ Millions)

Figure 29. APAC Firewood Processing Machine Sales 2019-2024 (K Units)

Figure 30. APAC Firewood Processing Machine Revenue 2019-2024 (\$ Millions)

Figure 31. Europe Firewood Processing Machine Sales 2019-2024 (K Units)

Figure 32. Europe Firewood Processing Machine Revenue 2019-2024 (\$ Millions)

Figure 33. Middle East & Africa Firewood Processing Machine Sales 2019-2024 (K Units)

Figure 34. Middle East & Africa Firewood Processing Machine Revenue 2019-2024 (\$ Millions)

Figure 35. Americas Firewood Processing Machine Sales Market Share by Country in 2023

Figure 36. Americas Firewood Processing Machine Revenue Market Share by Country in 2023

Figure 37. Americas Firewood Processing Machine Sales Market Share by Type (2019-2024)

Figure 38. Americas Firewood Processing Machine Sales Market Share by Application (2019-2024)

Figure 39. United States Firewood Processing Machine Revenue Growth 2019-2024 (\$ Millions)

Figure 40. Canada Firewood Processing Machine Revenue Growth 2019-2024 (\$ Millions)

Figure 41. Mexico Firewood Processing Machine Revenue Growth 2019-2024 (\$ Millions)

Figure 42. Brazil Firewood Processing Machine Revenue Growth 2019-2024 (\$ Millions)

Figure 43. APAC Firewood Processing Machine Sales Market Share by Region in 2023

Figure 44. APAC Firewood Processing Machine Revenue Market Share by Regions in 2023

Figure 45. APAC Firewood Processing Machine Sales Market Share by Type (2019-2024)

Figure 46. APAC Firewood Processing Machine Sales Market Share by Application (2019-2024)

Figure 47. China Firewood Processing Machine Revenue Growth 2019-2024 (\$ Millions)

Figure 48. Japan Firewood Processing Machine Revenue Growth 2019-2024 (\$ Millions)



- Figure 49. South Korea Firewood Processing Machine Revenue Growth 2019-2024 (\$ Millions)
- Figure 50. Southeast Asia Firewood Processing Machine Revenue Growth 2019-2024 (\$ Millions)
- Figure 51. India Firewood Processing Machine Revenue Growth 2019-2024 (\$ Millions)
- Figure 52. Australia Firewood Processing Machine Revenue Growth 2019-2024 (\$ Millions)
- Figure 53. China Taiwan Firewood Processing Machine Revenue Growth 2019-2024 (\$ Millions)
- Figure 54. Europe Firewood Processing Machine Sales Market Share by Country in 2023
- Figure 55. Europe Firewood Processing Machine Revenue Market Share by Country in 2023
- Figure 56. Europe Firewood Processing Machine Sales Market Share by Type (2019-2024)
- Figure 57. Europe Firewood Processing Machine Sales Market Share by Application (2019-2024)
- Figure 58. Germany Firewood Processing Machine Revenue Growth 2019-2024 (\$ Millions)
- Figure 59. France Firewood Processing Machine Revenue Growth 2019-2024 (\$ Millions)
- Figure 60. UK Firewood Processing Machine Revenue Growth 2019-2024 (\$ Millions)
- Figure 61. Italy Firewood Processing Machine Revenue Growth 2019-2024 (\$ Millions)
- Figure 62. Russia Firewood Processing Machine Revenue Growth 2019-2024 (\$ Millions)
- Figure 63. Middle East & Africa Firewood Processing Machine Sales Market Share by Country in 2023
- Figure 64. Middle East & Africa Firewood Processing Machine Revenue Market Share by Country in 2023
- Figure 65. Middle East & Africa Firewood Processing Machine Sales Market Share by Type (2019-2024)
- Figure 66. Middle East & Africa Firewood Processing Machine Sales Market Share by Application (2019-2024)
- Figure 67. Egypt Firewood Processing Machine Revenue Growth 2019-2024 (\$ Millions)
- Figure 68. South Africa Firewood Processing Machine Revenue Growth 2019-2024 (\$ Millions)
- Figure 69. Israel Firewood Processing Machine Revenue Growth 2019-2024 (\$ Millions)
- Figure 70. Turkey Firewood Processing Machine Revenue Growth 2019-2024 (\$ Millions)



- Figure 71. GCC Country Firewood Processing Machine Revenue Growth 2019-2024 (\$ Millions)
- Figure 72. Manufacturing Cost Structure Analysis of Firewood Processing Machine in 2023
- Figure 73. Manufacturing Process Analysis of Firewood Processing Machine
- Figure 74. Industry Chain Structure of Firewood Processing Machine
- Figure 75. Channels of Distribution
- Figure 76. Global Firewood Processing Machine Sales Market Forecast by Region (2025-2030)
- Figure 77. Global Firewood Processing Machine Revenue Market Share Forecast by Region (2025-2030)
- Figure 78. Global Firewood Processing Machine Sales Market Share Forecast by Type (2025-2030)
- Figure 79. Global Firewood Processing Machine Revenue Market Share Forecast by Type (2025-2030)
- Figure 80. Global Firewood Processing Machine Sales Market Share Forecast by Application (2025-2030)
- Figure 81. Global Firewood Processing Machine Revenue Market Share Forecast by Application (2025-2030)



I would like to order

Product name: Global Firewood Processing Machine Market Growth 2024-2030

Product link: https://marketpublishers.com/r/GC96E09F4901EN.html

Price: US\$ 3,660.00 (Single User License / Electronic Delivery)

If you want to order Corporate License or Hard Copy, please, contact our Customer

Service:

info@marketpublishers.com

Payment

To pay by Credit Card (Visa, MasterCard, American Express, PayPal), please, click button on product page https://marketpublishers.com/r/GC96E09F4901EN.html

To pay by Wire Transfer, please, fill in your contact details in the form below:

First name:	
Last name:	
Email:	
Company:	
Address:	
City:	
Zip code:	
Country:	
Tel:	
Fax:	
Your message:	
	**All fields are required
	Custumer signature

Please, note that by ordering from marketpublishers.com you are agreeing to our Terms & Conditions at https://marketpublishers.com/docs/terms.html

To place an order via fax simply print this form, fill in the information below and fax the completed form to +44 20 7900 3970