

Global Fire Suppression Sticker Market Growth 2024-2030

https://marketpublishers.com/r/G62677838758EN.html

Date: June 2024

Pages: 116

Price: US\$ 3,660.00 (Single User License)

ID: G62677838758EN

Abstracts

The report requires updating with new data and is sent in 48 hours after order is placed.

According to our LPI (LP Information) latest study, the global Fire Suppression Sticker market size was valued at US\$ 241.6 million in 2023. With growing demand in downstream market, the Fire Suppression Sticker is forecast to a readjusted size of US\$ 349 million by 2030 with a CAGR of 5.4% during review period.

The research report highlights the growth potential of the global Fire Suppression Sticker market. Fire Suppression Sticker are expected to show stable growth in the future market. However, product differentiation, reducing costs, and supply chain optimization remain crucial for the widespread adoption of Fire Suppression Sticker. Market players need to invest in research and development, forge strategic partnerships, and align their offerings with evolving consumer preferences to capitalize on the immense opportunities presented by the Fire Suppression Sticker market.

Key Features:

The report on Fire Suppression Sticker market reflects various aspects and provide valuable insights into the industry.

Market Size and Growth: The research report provide an overview of the current size and growth of the Fire Suppression Sticker market. It may include historical data, market segmentation by Type (e.g., Inert Gasses Type, Aerogel Type), and regional breakdowns.

Market Drivers and Challenges: The report can identify and analyse the factors driving



the growth of the Fire Suppression Sticker market, such as government regulations, environmental concerns, technological advancements, and changing consumer preferences. It can also highlight the challenges faced by the industry, including infrastructure limitations, range anxiety, and high upfront costs.

Competitive Landscape: The research report provides analysis of the competitive landscape within the Fire Suppression Sticker market. It includes profiles of key players, their market share, strategies, and product offerings. The report can also highlight emerging players and their potential impact on the market.

Technological Developments: The research report can delve into the latest technological developments in the Fire Suppression Sticker industry. This include advancements in Fire Suppression Sticker technology, Fire Suppression Sticker new entrants, Fire Suppression Sticker new investment, and other innovations that are shaping the future of Fire Suppression Sticker.

Downstream Procumbent Preference: The report can shed light on customer procumbent behaviour and adoption trends in the Fire Suppression Sticker market. It includes factors influencing customer 'purchasing decisions, preferences for Fire Suppression Sticker product.

Government Policies and Incentives: The research report analyse the impact of government policies and incentives on the Fire Suppression Sticker market. This may include an assessment of regulatory frameworks, subsidies, tax incentives, and other measures aimed at promoting Fire Suppression Sticker market. The report also evaluates the effectiveness of these policies in driving market growth.

Environmental Impact and Sustainability: The research report assess the environmental impact and sustainability aspects of the Fire Suppression Sticker market.

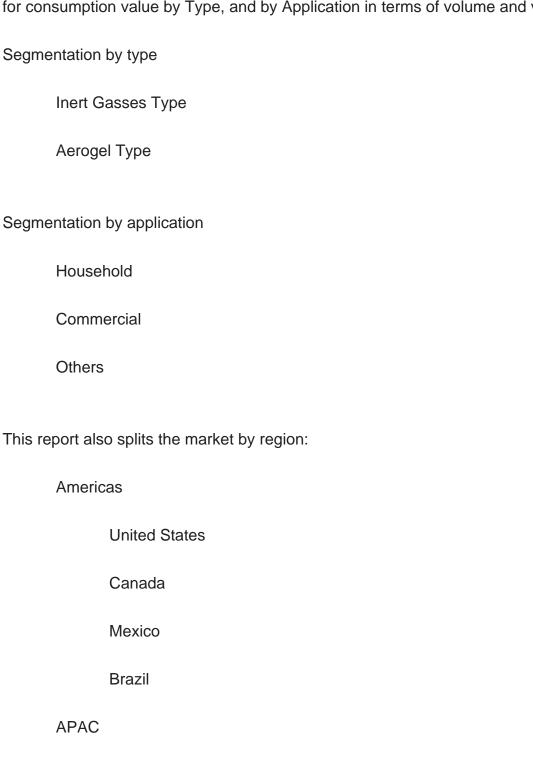
Market Forecasts and Future Outlook: Based on the analysis conducted, the research report provide market forecasts and outlook for the Fire Suppression Sticker industry. This includes projections of market size, growth rates, regional trends, and predictions on technological advancements and policy developments.

Recommendations and Opportunities: The report conclude with recommendations for industry stakeholders, policymakers, and investors. It highlights potential opportunities for market players to capitalize on emerging trends, overcome challenges, and contribute to the growth and development of the Fire Suppression Sticker market.



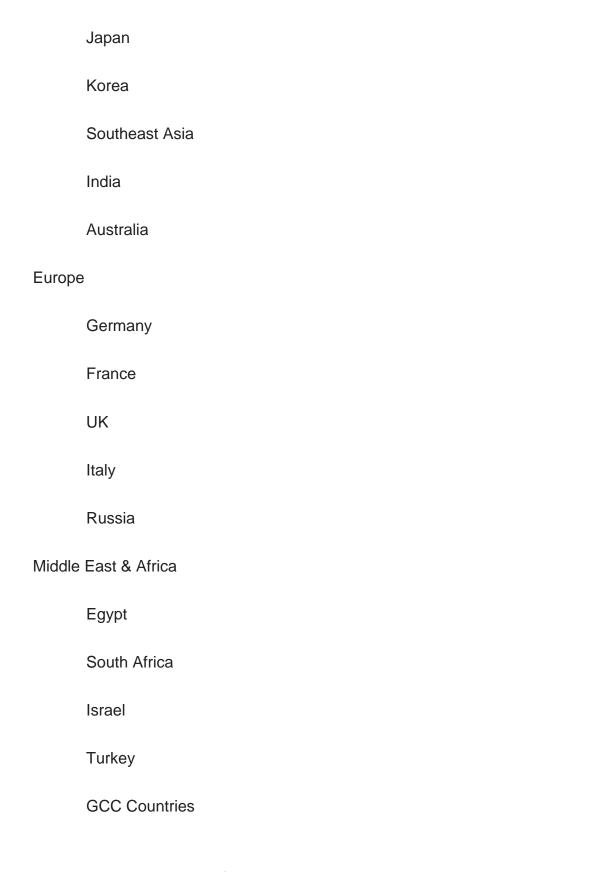
Market Segmentation:

Fire Suppression Sticker market is split by Type and by Application. For the period 2019-2030, the growth among segments provides accurate calculations and forecasts for consumption value by Type, and by Application in terms of volume and value.



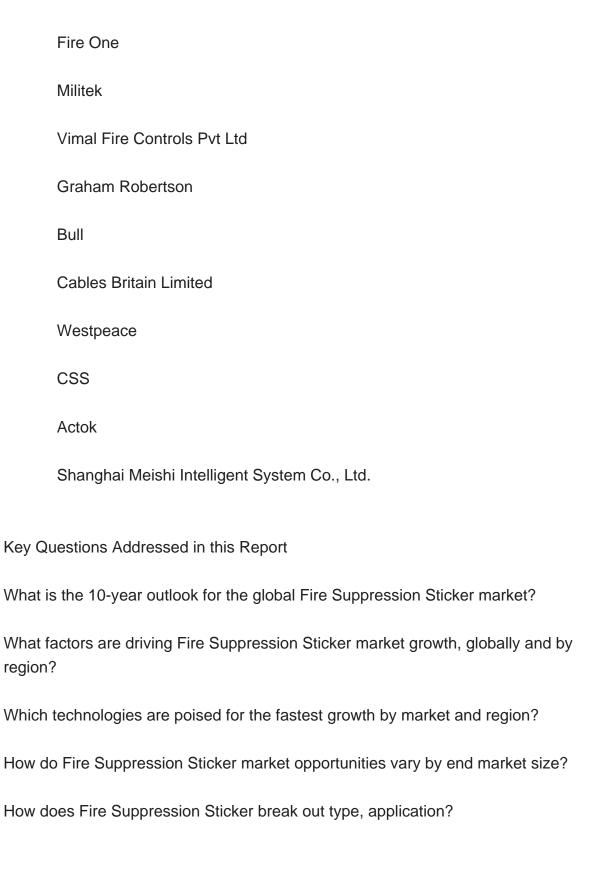
China





The below companies that are profiled have been selected based on inputs gathered from primary experts and analyzing the company's coverage, product portfolio, its market penetration.







Contents

1 SCOPE OF THE REPORT

- 1.1 Market Introduction
- 1.2 Years Considered
- 1.3 Research Objectives
- 1.4 Market Research Methodology
- 1.5 Research Process and Data Source
- 1.6 Economic Indicators
- 1.7 Currency Considered
- 1.8 Market Estimation Caveats

2 EXECUTIVE SUMMARY

- 2.1 World Market Overview
 - 2.1.1 Global Fire Suppression Sticker Annual Sales 2019-2030
- 2.1.2 World Current & Future Analysis for Fire Suppression Sticker by Geographic Region, 2019, 2023 & 2030
- 2.1.3 World Current & Future Analysis for Fire Suppression Sticker by Country/Region, 2019, 2023 & 2030
- 2.2 Fire Suppression Sticker Segment by Type
 - 2.2.1 Inert Gasses Type
 - 2.2.2 Aerogel Type
- 2.3 Fire Suppression Sticker Sales by Type
 - 2.3.1 Global Fire Suppression Sticker Sales Market Share by Type (2019-2024)
- 2.3.2 Global Fire Suppression Sticker Revenue and Market Share by Type (2019-2024)
- 2.3.3 Global Fire Suppression Sticker Sale Price by Type (2019-2024)
- 2.4 Fire Suppression Sticker Segment by Application
 - 2.4.1 Household
 - 2.4.2 Commercial
 - 2.4.3 Others
- 2.5 Fire Suppression Sticker Sales by Application
 - 2.5.1 Global Fire Suppression Sticker Sale Market Share by Application (2019-2024)
- 2.5.2 Global Fire Suppression Sticker Revenue and Market Share by Application (2019-2024)
- 2.5.3 Global Fire Suppression Sticker Sale Price by Application (2019-2024)



3 GLOBAL FIRE SUPPRESSION STICKER BY COMPANY

- 3.1 Global Fire Suppression Sticker Breakdown Data by Company
 - 3.1.1 Global Fire Suppression Sticker Annual Sales by Company (2019-2024)
 - 3.1.2 Global Fire Suppression Sticker Sales Market Share by Company (2019-2024)
- 3.2 Global Fire Suppression Sticker Annual Revenue by Company (2019-2024)
 - 3.2.1 Global Fire Suppression Sticker Revenue by Company (2019-2024)
- 3.2.2 Global Fire Suppression Sticker Revenue Market Share by Company (2019-2024)
- 3.3 Global Fire Suppression Sticker Sale Price by Company
- 3.4 Key Manufacturers Fire Suppression Sticker Producing Area Distribution, Sales Area, Product Type
 - 3.4.1 Key Manufacturers Fire Suppression Sticker Product Location Distribution
 - 3.4.2 Players Fire Suppression Sticker Products Offered
- 3.5 Market Concentration Rate Analysis
 - 3.5.1 Competition Landscape Analysis
 - 3.5.2 Concentration Ratio (CR3, CR5 and CR10) & (2019-2024)
- 3.6 New Products and Potential Entrants
- 3.7 Mergers & Acquisitions, Expansion

4 WORLD HISTORIC REVIEW FOR FIRE SUPPRESSION STICKER BY GEOGRAPHIC REGION

- 4.1 World Historic Fire Suppression Sticker Market Size by Geographic Region (2019-2024)
- 4.1.1 Global Fire Suppression Sticker Annual Sales by Geographic Region (2019-2024)
- 4.1.2 Global Fire Suppression Sticker Annual Revenue by Geographic Region (2019-2024)
- 4.2 World Historic Fire Suppression Sticker Market Size by Country/Region (2019-2024)
- 4.2.1 Global Fire Suppression Sticker Annual Sales by Country/Region (2019-2024)
- 4.2.2 Global Fire Suppression Sticker Annual Revenue by Country/Region (2019-2024)
- 4.3 Americas Fire Suppression Sticker Sales Growth
- 4.4 APAC Fire Suppression Sticker Sales Growth
- 4.5 Europe Fire Suppression Sticker Sales Growth
- 4.6 Middle East & Africa Fire Suppression Sticker Sales Growth

5 AMERICAS



- 5.1 Americas Fire Suppression Sticker Sales by Country
 - 5.1.1 Americas Fire Suppression Sticker Sales by Country (2019-2024)
 - 5.1.2 Americas Fire Suppression Sticker Revenue by Country (2019-2024)
- 5.2 Americas Fire Suppression Sticker Sales by Type
- 5.3 Americas Fire Suppression Sticker Sales by Application
- 5.4 United States
- 5.5 Canada
- 5.6 Mexico
- 5.7 Brazil

6 APAC

- 6.1 APAC Fire Suppression Sticker Sales by Region
 - 6.1.1 APAC Fire Suppression Sticker Sales by Region (2019-2024)
 - 6.1.2 APAC Fire Suppression Sticker Revenue by Region (2019-2024)
- 6.2 APAC Fire Suppression Sticker Sales by Type
- 6.3 APAC Fire Suppression Sticker Sales by Application
- 6.4 China
- 6.5 Japan
- 6.6 South Korea
- 6.7 Southeast Asia
- 6.8 India
- 6.9 Australia
- 6.10 China Taiwan

7 EUROPE

- 7.1 Europe Fire Suppression Sticker by Country
 - 7.1.1 Europe Fire Suppression Sticker Sales by Country (2019-2024)
 - 7.1.2 Europe Fire Suppression Sticker Revenue by Country (2019-2024)
- 7.2 Europe Fire Suppression Sticker Sales by Type
- 7.3 Europe Fire Suppression Sticker Sales by Application
- 7.4 Germany
- 7.5 France
- 7.6 UK
- 7.7 Italy
- 7.8 Russia



8 MIDDLE EAST & AFRICA

- 8.1 Middle East & Africa Fire Suppression Sticker by Country
 - 8.1.1 Middle East & Africa Fire Suppression Sticker Sales by Country (2019-2024)
- 8.1.2 Middle East & Africa Fire Suppression Sticker Revenue by Country (2019-2024)
- 8.2 Middle East & Africa Fire Suppression Sticker Sales by Type
- 8.3 Middle East & Africa Fire Suppression Sticker Sales by Application
- 8.4 Egypt
- 8.5 South Africa
- 8.6 Israel
- 8.7 Turkey
- 8.8 GCC Countries

9 MARKET DRIVERS, CHALLENGES AND TRENDS

- 9.1 Market Drivers & Growth Opportunities
- 9.2 Market Challenges & Risks
- 9.3 Industry Trends

10 MANUFACTURING COST STRUCTURE ANALYSIS

- 10.1 Raw Material and Suppliers
- 10.2 Manufacturing Cost Structure Analysis of Fire Suppression Sticker
- 10.3 Manufacturing Process Analysis of Fire Suppression Sticker
- 10.4 Industry Chain Structure of Fire Suppression Sticker

11 MARKETING, DISTRIBUTORS AND CUSTOMER

- 11.1 Sales Channel
 - 11.1.1 Direct Channels
 - 11.1.2 Indirect Channels
- 11.2 Fire Suppression Sticker Distributors
- 11.3 Fire Suppression Sticker Customer

12 WORLD FORECAST REVIEW FOR FIRE SUPPRESSION STICKER BY GEOGRAPHIC REGION

- 12.1 Global Fire Suppression Sticker Market Size Forecast by Region
 - 12.1.1 Global Fire Suppression Sticker Forecast by Region (2025-2030)



- 12.1.2 Global Fire Suppression Sticker Annual Revenue Forecast by Region (2025-2030)
- 12.2 Americas Forecast by Country
- 12.3 APAC Forecast by Region
- 12.4 Europe Forecast by Country
- 12.5 Middle East & Africa Forecast by Country
- 12.6 Global Fire Suppression Sticker Forecast by Type
- 12.7 Global Fire Suppression Sticker Forecast by Application

13 KEY PLAYERS ANALYSIS

- 13.1 Fire One
 - 13.1.1 Fire One Company Information
 - 13.1.2 Fire One Fire Suppression Sticker Product Portfolios and Specifications
- 13.1.3 Fire One Fire Suppression Sticker Sales, Revenue, Price and Gross Margin (2019-2024)
 - 13.1.4 Fire One Main Business Overview
 - 13.1.5 Fire One Latest Developments
- 13.2 Militek
 - 13.2.1 Militek Company Information
 - 13.2.2 Militek Fire Suppression Sticker Product Portfolios and Specifications
- 13.2.3 Militek Fire Suppression Sticker Sales, Revenue, Price and Gross Margin (2019-2024)
 - 13.2.4 Militek Main Business Overview
 - 13.2.5 Militek Latest Developments
- 13.3 Vimal Fire Controls Pvt Ltd
 - 13.3.1 Vimal Fire Controls Pvt Ltd Company Information
- 13.3.2 Vimal Fire Controls Pvt Ltd Fire Suppression Sticker Product Portfolios and Specifications
- 13.3.3 Vimal Fire Controls Pvt Ltd Fire Suppression Sticker Sales, Revenue, Price and Gross Margin (2019-2024)
 - 13.3.4 Vimal Fire Controls Pvt Ltd Main Business Overview
 - 13.3.5 Vimal Fire Controls Pvt Ltd Latest Developments
- 13.4 Graham Robertson
 - 13.4.1 Graham Robertson Company Information
- 13.4.2 Graham Robertson Fire Suppression Sticker Product Portfolios and Specifications
- 13.4.3 Graham Robertson Fire Suppression Sticker Sales, Revenue, Price and Gross Margin (2019-2024)



- 13.4.4 Graham Robertson Main Business Overview
- 13.4.5 Graham Robertson Latest Developments
- 13.5 Bull
 - 13.5.1 Bull Company Information
 - 13.5.2 Bull Fire Suppression Sticker Product Portfolios and Specifications
- 13.5.3 Bull Fire Suppression Sticker Sales, Revenue, Price and Gross Margin (2019-2024)
 - 13.5.4 Bull Main Business Overview
 - 13.5.5 Bull Latest Developments
- 13.6 Cables Britain Limited
- 13.6.1 Cables Britain Limited Company Information
- 13.6.2 Cables Britain Limited Fire Suppression Sticker Product Portfolios and Specifications
- 13.6.3 Cables Britain Limited Fire Suppression Sticker Sales, Revenue, Price and Gross Margin (2019-2024)
 - 13.6.4 Cables Britain Limited Main Business Overview
 - 13.6.5 Cables Britain Limited Latest Developments
- 13.7 Westpeace
 - 13.7.1 Westpeace Company Information
 - 13.7.2 Westpeace Fire Suppression Sticker Product Portfolios and Specifications
- 13.7.3 Westpeace Fire Suppression Sticker Sales, Revenue, Price and Gross Margin (2019-2024)
 - 13.7.4 Westpeace Main Business Overview
 - 13.7.5 Westpeace Latest Developments
- 13.8 CSS
 - 13.8.1 CSS Company Information
 - 13.8.2 CSS Fire Suppression Sticker Product Portfolios and Specifications
- 13.8.3 CSS Fire Suppression Sticker Sales, Revenue, Price and Gross Margin (2019-2024)
 - 13.8.4 CSS Main Business Overview
 - 13.8.5 CSS Latest Developments
- 13.9 Actok
 - 13.9.1 Actok Company Information
 - 13.9.2 Actok Fire Suppression Sticker Product Portfolios and Specifications
- 13.9.3 Actok Fire Suppression Sticker Sales, Revenue, Price and Gross Margin (2019-2024)
 - 13.9.4 Actok Main Business Overview
 - 13.9.5 Actok Latest Developments
- 13.10 Shanghai Meishi Intelligent System Co., Ltd.



- 13.10.1 Shanghai Meishi Intelligent System Co., Ltd. Company Information
- 13.10.2 Shanghai Meishi Intelligent System Co., Ltd. Fire Suppression Sticker Product Portfolios and Specifications
- 13.10.3 Shanghai Meishi Intelligent System Co., Ltd. Fire Suppression Sticker Sales, Revenue, Price and Gross Margin (2019-2024)
 - 13.10.4 Shanghai Meishi Intelligent System Co., Ltd. Main Business Overview
- 13.10.5 Shanghai Meishi Intelligent System Co., Ltd. Latest Developments

14 RESEARCH FINDINGS AND CONCLUSION



List Of Tables

LIST OF TABLES

- Table 1. Fire Suppression Sticker Annual Sales CAGR by Geographic Region (2019, 2023 & 2030) & (\$ millions)
- Table 2. Fire Suppression Sticker Annual Sales CAGR by Country/Region (2019, 2023 & 2030) & (\$ millions)
- Table 3. Major Players of Inert Gasses Type
- Table 4. Major Players of Aerogel Type
- Table 5. Global Fire Suppression Sticker Sales by Type (2019-2024) & (K Units)
- Table 6. Global Fire Suppression Sticker Sales Market Share by Type (2019-2024)
- Table 7. Global Fire Suppression Sticker Revenue by Type (2019-2024) & (\$ million)
- Table 8. Global Fire Suppression Sticker Revenue Market Share by Type (2019-2024)
- Table 9. Global Fire Suppression Sticker Sale Price by Type (2019-2024) & (US\$/Unit)
- Table 10. Global Fire Suppression Sticker Sales by Application (2019-2024) & (K Units)
- Table 11. Global Fire Suppression Sticker Sales Market Share by Application (2019-2024)
- Table 12. Global Fire Suppression Sticker Revenue by Application (2019-2024)
- Table 13. Global Fire Suppression Sticker Revenue Market Share by Application (2019-2024)
- Table 14. Global Fire Suppression Sticker Sale Price by Application (2019-2024) & (US\$/Unit)
- Table 15. Global Fire Suppression Sticker Sales by Company (2019-2024) & (K Units)
- Table 16. Global Fire Suppression Sticker Sales Market Share by Company (2019-2024)
- Table 17. Global Fire Suppression Sticker Revenue by Company (2019-2024) (\$ Millions)
- Table 18. Global Fire Suppression Sticker Revenue Market Share by Company (2019-2024)
- Table 19. Global Fire Suppression Sticker Sale Price by Company (2019-2024) & (US\$/Unit)
- Table 20. Key Manufacturers Fire Suppression Sticker Producing Area Distribution and Sales Area
- Table 21. Players Fire Suppression Sticker Products Offered
- Table 22. Fire Suppression Sticker Concentration Ratio (CR3, CR5 and CR10) & (2019-2024)
- Table 23. New Products and Potential Entrants
- Table 24. Mergers & Acquisitions, Expansion



- Table 25. Global Fire Suppression Sticker Sales by Geographic Region (2019-2024) & (K Units)
- Table 26. Global Fire Suppression Sticker Sales Market Share Geographic Region (2019-2024)
- Table 27. Global Fire Suppression Sticker Revenue by Geographic Region (2019-2024) & (\$ millions)
- Table 28. Global Fire Suppression Sticker Revenue Market Share by Geographic Region (2019-2024)
- Table 29. Global Fire Suppression Sticker Sales by Country/Region (2019-2024) & (K Units)
- Table 30. Global Fire Suppression Sticker Sales Market Share by Country/Region (2019-2024)
- Table 31. Global Fire Suppression Sticker Revenue by Country/Region (2019-2024) & (\$ millions)
- Table 32. Global Fire Suppression Sticker Revenue Market Share by Country/Region (2019-2024)
- Table 33. Americas Fire Suppression Sticker Sales by Country (2019-2024) & (K Units)
- Table 34. Americas Fire Suppression Sticker Sales Market Share by Country (2019-2024)
- Table 35. Americas Fire Suppression Sticker Revenue by Country (2019-2024) & (\$ Millions)
- Table 36. Americas Fire Suppression Sticker Revenue Market Share by Country (2019-2024)
- Table 37. Americas Fire Suppression Sticker Sales by Type (2019-2024) & (K Units)
- Table 38. Americas Fire Suppression Sticker Sales by Application (2019-2024) & (K Units)
- Table 39. APAC Fire Suppression Sticker Sales by Region (2019-2024) & (K Units)
- Table 40. APAC Fire Suppression Sticker Sales Market Share by Region (2019-2024)
- Table 41. APAC Fire Suppression Sticker Revenue by Region (2019-2024) & (\$ Millions)
- Table 42. APAC Fire Suppression Sticker Revenue Market Share by Region (2019-2024)
- Table 43. APAC Fire Suppression Sticker Sales by Type (2019-2024) & (K Units)
- Table 44. APAC Fire Suppression Sticker Sales by Application (2019-2024) & (K Units)
- Table 45. Europe Fire Suppression Sticker Sales by Country (2019-2024) & (K Units)
- Table 46. Europe Fire Suppression Sticker Sales Market Share by Country (2019-2024)
- Table 47. Europe Fire Suppression Sticker Revenue by Country (2019-2024) & (\$ Millions)
- Table 48. Europe Fire Suppression Sticker Revenue Market Share by Country



(2019-2024)

Table 49. Europe Fire Suppression Sticker Sales by Type (2019-2024) & (K Units)

Table 50. Europe Fire Suppression Sticker Sales by Application (2019-2024) & (K Units)

Table 51. Middle East & Africa Fire Suppression Sticker Sales by Country (2019-2024) & (K Units)

Table 52. Middle East & Africa Fire Suppression Sticker Sales Market Share by Country (2019-2024)

Table 53. Middle East & Africa Fire Suppression Sticker Revenue by Country (2019-2024) & (\$ Millions)

Table 54. Middle East & Africa Fire Suppression Sticker Revenue Market Share by Country (2019-2024)

Table 55. Middle East & Africa Fire Suppression Sticker Sales by Type (2019-2024) & (K Units)

Table 56. Middle East & Africa Fire Suppression Sticker Sales by Application (2019-2024) & (K Units)

Table 57. Key Market Drivers & Growth Opportunities of Fire Suppression Sticker

Table 58. Key Market Challenges & Risks of Fire Suppression Sticker

Table 59. Key Industry Trends of Fire Suppression Sticker

Table 60. Fire Suppression Sticker Raw Material

Table 61. Key Suppliers of Raw Materials

Table 62. Fire Suppression Sticker Distributors List

Table 63. Fire Suppression Sticker Customer List

Table 64. Global Fire Suppression Sticker Sales Forecast by Region (2025-2030) & (K Units)

Table 65. Global Fire Suppression Sticker Revenue Forecast by Region (2025-2030) & (\$ millions)

Table 66. Americas Fire Suppression Sticker Sales Forecast by Country (2025-2030) & (K Units)

Table 67. Americas Fire Suppression Sticker Revenue Forecast by Country (2025-2030) & (\$ millions)

Table 68. APAC Fire Suppression Sticker Sales Forecast by Region (2025-2030) & (K Units)

Table 69. APAC Fire Suppression Sticker Revenue Forecast by Region (2025-2030) & (\$ millions)

Table 70. Europe Fire Suppression Sticker Sales Forecast by Country (2025-2030) & (K Units)

Table 71. Europe Fire Suppression Sticker Revenue Forecast by Country (2025-2030) & (\$ millions)

Table 72. Middle East & Africa Fire Suppression Sticker Sales Forecast by Country



(2025-2030) & (K Units)

Table 73. Middle East & Africa Fire Suppression Sticker Revenue Forecast by Country (2025-2030) & (\$ millions)

Table 74. Global Fire Suppression Sticker Sales Forecast by Type (2025-2030) & (K Units)

Table 75. Global Fire Suppression Sticker Revenue Forecast by Type (2025-2030) & (\$ Millions)

Table 76. Global Fire Suppression Sticker Sales Forecast by Application (2025-2030) & (K Units)

Table 77. Global Fire Suppression Sticker Revenue Forecast by Application (2025-2030) & (\$ Millions)

Table 78. Fire One Basic Information, Fire Suppression Sticker Manufacturing Base, Sales Area and Its Competitors

Table 79. Fire One Fire Suppression Sticker Product Portfolios and Specifications

Table 80. Fire One Fire Suppression Sticker Sales (K Units), Revenue (\$ Million), Price (US\$/Unit) and Gross Margin (2019-2024)

Table 81. Fire One Main Business

Table 82. Fire One Latest Developments

Table 83. Militek Basic Information, Fire Suppression Sticker Manufacturing Base, Sales Area and Its Competitors

Table 84. Militek Fire Suppression Sticker Product Portfolios and Specifications

Table 85. Militek Fire Suppression Sticker Sales (K Units), Revenue (\$ Million), Price (US\$/Unit) and Gross Margin (2019-2024)

Table 86. Militek Main Business

Table 87. Militek Latest Developments

Table 88. Vimal Fire Controls Pvt Ltd Basic Information, Fire Suppression Sticker Manufacturing Base, Sales Area and Its Competitors

Table 89. Vimal Fire Controls Pvt Ltd Fire Suppression Sticker Product Portfolios and Specifications

Table 90. Vimal Fire Controls Pvt Ltd Fire Suppression Sticker Sales (K Units),

Revenue (\$ Million), Price (US\$/Unit) and Gross Margin (2019-2024)

Table 91. Vimal Fire Controls Pvt Ltd Main Business

Table 92. Vimal Fire Controls Pvt Ltd Latest Developments

Table 93. Graham Robertson Basic Information, Fire Suppression Sticker

Manufacturing Base, Sales Area and Its Competitors

Table 94. Graham Robertson Fire Suppression Sticker Product Portfolios and Specifications

Table 95. Graham Robertson Fire Suppression Sticker Sales (K Units), Revenue (\$ Million), Price (US\$/Unit) and Gross Margin (2019-2024)



Table 96. Graham Robertson Main Business

Table 97. Graham Robertson Latest Developments

Table 98. Bull Basic Information, Fire Suppression Sticker Manufacturing Base, Sales Area and Its Competitors

Table 99. Bull Fire Suppression Sticker Product Portfolios and Specifications

Table 100. Bull Fire Suppression Sticker Sales (K Units), Revenue (\$ Million), Price

(US\$/Unit) and Gross Margin (2019-2024)

Table 101. Bull Main Business

Table 102. Bull Latest Developments

Table 103. Cables Britain Limited Basic Information, Fire Suppression Sticker

Manufacturing Base, Sales Area and Its Competitors

Table 104. Cables Britain Limited Fire Suppression Sticker Product Portfolios and Specifications

Table 105. Cables Britain Limited Fire Suppression Sticker Sales (K Units), Revenue (\$ Million), Price (US\$/Unit) and Gross Margin (2019-2024)

Table 106. Cables Britain Limited Main Business

Table 107. Cables Britain Limited Latest Developments

Table 108. Westpeace Basic Information, Fire Suppression Sticker Manufacturing Base,

Sales Area and Its Competitors

Table 109. Westpeace Fire Suppression Sticker Product Portfolios and Specifications

Table 110. Westpeace Fire Suppression Sticker Sales (K Units), Revenue (\$ Million),

Price (US\$/Unit) and Gross Margin (2019-2024)

Table 111. Westpeace Main Business

Table 112. Westpeace Latest Developments

Table 113. CSS Basic Information, Fire Suppression Sticker Manufacturing Base, Sales Area and Its Competitors

Table 114. CSS Fire Suppression Sticker Product Portfolios and Specifications

Table 115. CSS Fire Suppression Sticker Sales (K Units), Revenue (\$ Million), Price

(US\$/Unit) and Gross Margin (2019-2024)

Table 116. CSS Main Business

Table 117. CSS Latest Developments

Table 118. Actok Basic Information, Fire Suppression Sticker Manufacturing Base,

Sales Area and Its Competitors

Table 119. Actok Fire Suppression Sticker Product Portfolios and Specifications

Table 120. Actok Fire Suppression Sticker Sales (K Units), Revenue (\$ Million), Price

(US\$/Unit) and Gross Margin (2019-2024)

Table 121. Actok Main Business

Table 122. Actok Latest Developments

Table 123. Shanghai Meishi Intelligent System Co., Ltd. Basic Information, Fire



Suppression Sticker Manufacturing Base, Sales Area and Its Competitors Table 124. Shanghai Meishi Intelligent System Co., Ltd. Fire Suppression Sticker Product Portfolios and Specifications

Table 125. Shanghai Meishi Intelligent System Co., Ltd. Fire Suppression Sticker Sales (K Units), Revenue (\$ Million), Price (US\$/Unit) and Gross Margin (2019-2024)

Table 126. Shanghai Meishi Intelligent System Co., Ltd. Main Business

Table 127. Shanghai Meishi Intelligent System Co., Ltd. Latest Developments



List Of Figures

LIST OF FIGURES

- Figure 1. Picture of Fire Suppression Sticker
- Figure 2. Fire Suppression Sticker Report Years Considered
- Figure 3. Research Objectives
- Figure 4. Research Methodology
- Figure 5. Research Process and Data Source
- Figure 6. Global Fire Suppression Sticker Sales Growth Rate 2019-2030 (K Units)
- Figure 7. Global Fire Suppression Sticker Revenue Growth Rate 2019-2030 (\$ Millions)
- Figure 8. Fire Suppression Sticker Sales by Region (2019, 2023 & 2030) & (\$ Millions)
- Figure 9. Product Picture of Inert Gasses Type
- Figure 10. Product Picture of Aerogel Type
- Figure 11. Global Fire Suppression Sticker Sales Market Share by Type in 2023
- Figure 12. Global Fire Suppression Sticker Revenue Market Share by Type (2019-2024)
- Figure 13. Fire Suppression Sticker Consumed in Household
- Figure 14. Global Fire Suppression Sticker Market: Household (2019-2024) & (K Units)
- Figure 15. Fire Suppression Sticker Consumed in Commercial
- Figure 16. Global Fire Suppression Sticker Market: Commercial (2019-2024) & (K Units)
- Figure 17. Fire Suppression Sticker Consumed in Others
- Figure 18. Global Fire Suppression Sticker Market: Others (2019-2024) & (K Units)
- Figure 19. Global Fire Suppression Sticker Sales Market Share by Application (2023)
- Figure 20. Global Fire Suppression Sticker Revenue Market Share by Application in 2023
- Figure 21. Fire Suppression Sticker Sales Market by Company in 2023 (K Units)
- Figure 22. Global Fire Suppression Sticker Sales Market Share by Company in 2023
- Figure 23. Fire Suppression Sticker Revenue Market by Company in 2023 (\$ Million)
- Figure 24. Global Fire Suppression Sticker Revenue Market Share by Company in 2023
- Figure 25. Global Fire Suppression Sticker Sales Market Share by Geographic Region (2019-2024)
- Figure 26. Global Fire Suppression Sticker Revenue Market Share by Geographic Region in 2023
- Figure 27. Americas Fire Suppression Sticker Sales 2019-2024 (K Units)
- Figure 28. Americas Fire Suppression Sticker Revenue 2019-2024 (\$ Millions)
- Figure 29. APAC Fire Suppression Sticker Sales 2019-2024 (K Units)
- Figure 30. APAC Fire Suppression Sticker Revenue 2019-2024 (\$ Millions)
- Figure 31. Europe Fire Suppression Sticker Sales 2019-2024 (K Units)
- Figure 32. Europe Fire Suppression Sticker Revenue 2019-2024 (\$ Millions)



- Figure 33. Middle East & Africa Fire Suppression Sticker Sales 2019-2024 (K Units)
- Figure 34. Middle East & Africa Fire Suppression Sticker Revenue 2019-2024 (\$ Millions)
- Figure 35. Americas Fire Suppression Sticker Sales Market Share by Country in 2023
- Figure 36. Americas Fire Suppression Sticker Revenue Market Share by Country in 2023
- Figure 37. Americas Fire Suppression Sticker Sales Market Share by Type (2019-2024)
- Figure 38. Americas Fire Suppression Sticker Sales Market Share by Application (2019-2024)
- Figure 39. United States Fire Suppression Sticker Revenue Growth 2019-2024 (\$ Millions)
- Figure 40. Canada Fire Suppression Sticker Revenue Growth 2019-2024 (\$ Millions)
- Figure 41. Mexico Fire Suppression Sticker Revenue Growth 2019-2024 (\$ Millions)
- Figure 42. Brazil Fire Suppression Sticker Revenue Growth 2019-2024 (\$ Millions)
- Figure 43. APAC Fire Suppression Sticker Sales Market Share by Region in 2023
- Figure 44. APAC Fire Suppression Sticker Revenue Market Share by Regions in 2023
- Figure 45. APAC Fire Suppression Sticker Sales Market Share by Type (2019-2024)
- Figure 46. APAC Fire Suppression Sticker Sales Market Share by Application (2019-2024)
- Figure 47. China Fire Suppression Sticker Revenue Growth 2019-2024 (\$ Millions)
- Figure 48. Japan Fire Suppression Sticker Revenue Growth 2019-2024 (\$ Millions)
- Figure 49. South Korea Fire Suppression Sticker Revenue Growth 2019-2024 (\$ Millions)
- Figure 50. Southeast Asia Fire Suppression Sticker Revenue Growth 2019-2024 (\$ Millions)
- Figure 51. India Fire Suppression Sticker Revenue Growth 2019-2024 (\$ Millions)
- Figure 52. Australia Fire Suppression Sticker Revenue Growth 2019-2024 (\$ Millions)
- Figure 53. China Taiwan Fire Suppression Sticker Revenue Growth 2019-2024 (\$ Millions)
- Figure 54. Europe Fire Suppression Sticker Sales Market Share by Country in 2023
- Figure 55. Europe Fire Suppression Sticker Revenue Market Share by Country in 2023
- Figure 56. Europe Fire Suppression Sticker Sales Market Share by Type (2019-2024)
- Figure 57. Europe Fire Suppression Sticker Sales Market Share by Application (2019-2024)
- Figure 58. Germany Fire Suppression Sticker Revenue Growth 2019-2024 (\$ Millions)
- Figure 59. France Fire Suppression Sticker Revenue Growth 2019-2024 (\$ Millions)
- Figure 60. UK Fire Suppression Sticker Revenue Growth 2019-2024 (\$ Millions)
- Figure 61. Italy Fire Suppression Sticker Revenue Growth 2019-2024 (\$ Millions)
- Figure 62. Russia Fire Suppression Sticker Revenue Growth 2019-2024 (\$ Millions)



Figure 63. Middle East & Africa Fire Suppression Sticker Sales Market Share by Country in 2023

Figure 64. Middle East & Africa Fire Suppression Sticker Revenue Market Share by Country in 2023

Figure 65. Middle East & Africa Fire Suppression Sticker Sales Market Share by Type (2019-2024)

Figure 66. Middle East & Africa Fire Suppression Sticker Sales Market Share by Application (2019-2024)

Figure 67. Egypt Fire Suppression Sticker Revenue Growth 2019-2024 (\$ Millions)

Figure 68. South Africa Fire Suppression Sticker Revenue Growth 2019-2024 (\$ Millions)

Figure 69. Israel Fire Suppression Sticker Revenue Growth 2019-2024 (\$ Millions)

Figure 70. Turkey Fire Suppression Sticker Revenue Growth 2019-2024 (\$ Millions)

Figure 71. GCC Country Fire Suppression Sticker Revenue Growth 2019-2024 (\$ Millions)

Figure 72. Manufacturing Cost Structure Analysis of Fire Suppression Sticker in 2023

Figure 73. Manufacturing Process Analysis of Fire Suppression Sticker

Figure 74. Industry Chain Structure of Fire Suppression Sticker

Figure 75. Channels of Distribution

Figure 76. Global Fire Suppression Sticker Sales Market Forecast by Region (2025-2030)

Figure 77. Global Fire Suppression Sticker Revenue Market Share Forecast by Region (2025-2030)

Figure 78. Global Fire Suppression Sticker Sales Market Share Forecast by Type (2025-2030)

Figure 79. Global Fire Suppression Sticker Revenue Market Share Forecast by Type (2025-2030)

Figure 80. Global Fire Suppression Sticker Sales Market Share Forecast by Application (2025-2030)

Figure 81. Global Fire Suppression Sticker Revenue Market Share Forecast by Application (2025-2030)



I would like to order

Product name: Global Fire Suppression Sticker Market Growth 2024-2030

Product link: https://marketpublishers.com/r/G62677838758EN.html

Price: US\$ 3,660.00 (Single User License / Electronic Delivery)

If you want to order Corporate License or Hard Copy, please, contact our Customer

Service:

info@marketpublishers.com

Payment

To pay by Credit Card (Visa, MasterCard, American Express, PayPal), please, click button on product page https://marketpublishers.com/r/G62677838758EN.html

To pay by Wire Transfer, please, fill in your contact details in the form below:

First name:	
Last name:	
Email:	
Company:	
Address:	
City:	
Zip code:	
Country:	
Tel:	
Fax:	
Your message:	
	**All fields are required
	Custumer signature

Please, note that by ordering from marketpublishers.com you are agreeing to our Terms & Conditions at https://marketpublishers.com/docs/terms.html

To place an order via fax simply print this form, fill in the information below and fax the completed form to +44 20 7900 3970