

# Global Film Capacitors Market Growth 2020-2025

https://marketpublishers.com/r/G918C9E0264DEN.html

Date: November 2020

Pages: 178

Price: US\$ 3,660.00 (Single User License)

ID: G918C9E0264DEN

# **Abstracts**

The report requires updating with new data and is sent in 48 hours after order is placed.

According to this study, over the next five years the Film Capacitors market will register a xx%% CAGR in terms of revenue, the global market size will reach \$ xx million by 2025, from \$ xx million in 2019. In particular, this report presents the global market share (sales and revenue) of key companies in Film Capacitors business, shared in Chapter 3.

This report presents a comprehensive overview, market shares, and growth opportunities of Film Capacitors market by product type, application, key manufacturers and key regions and countries.

This study specially analyses the impact of Covid-19 outbreak on the Film Capacitors, covering the supply chain analysis, impact assessment to the Film Capacitors market size growth rate in several scenarios, and the measures to be undertaken by Film Capacitors companies in response to the COVID-19 epidemic.

Segmentation by type: breakdown data from 2015 to 2020, in Section 2.3; and forecast to 2025 in section 11.7.

Polyester Film

Metallized Film

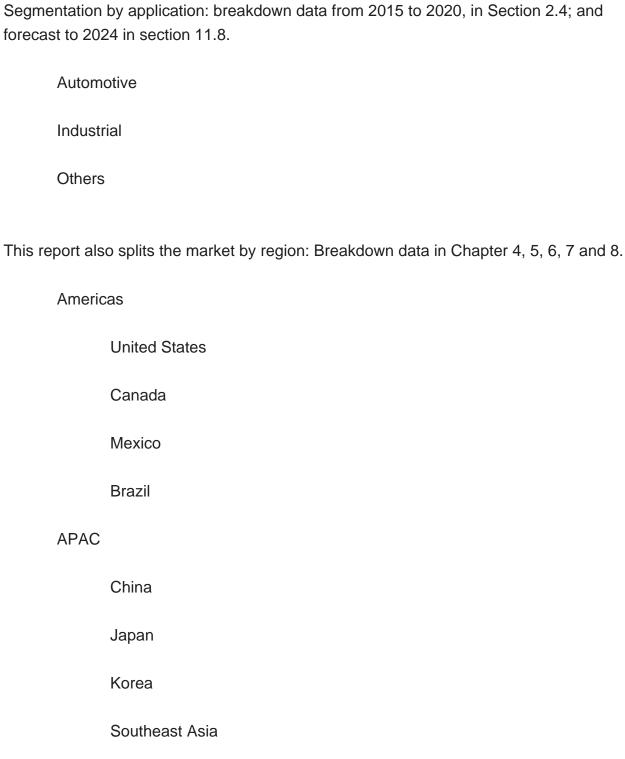
Polypropylene Film

PTFE Film



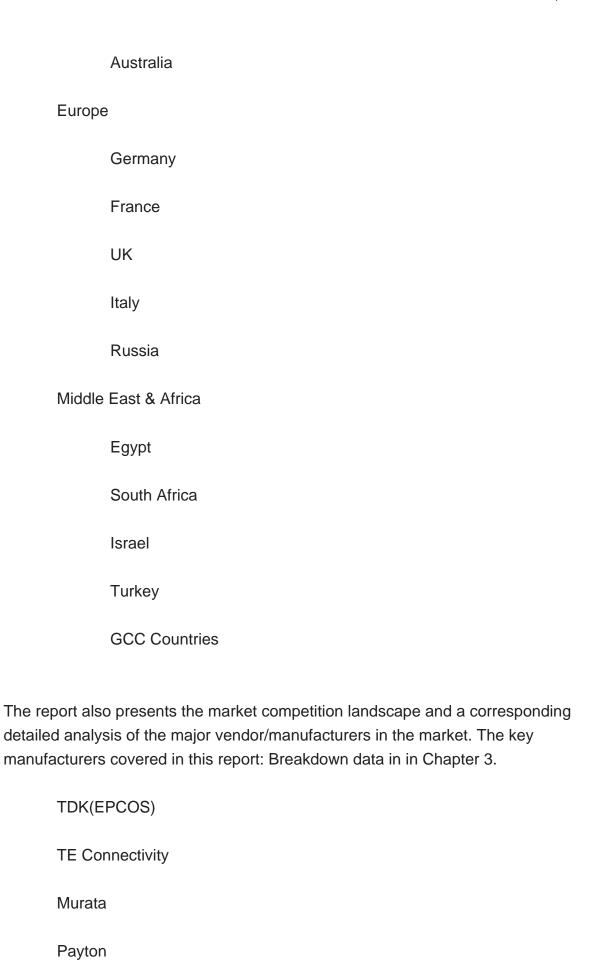
# Polystyrene Film

0	tl	h	۵	rc
` '			<b>—</b>	1.7

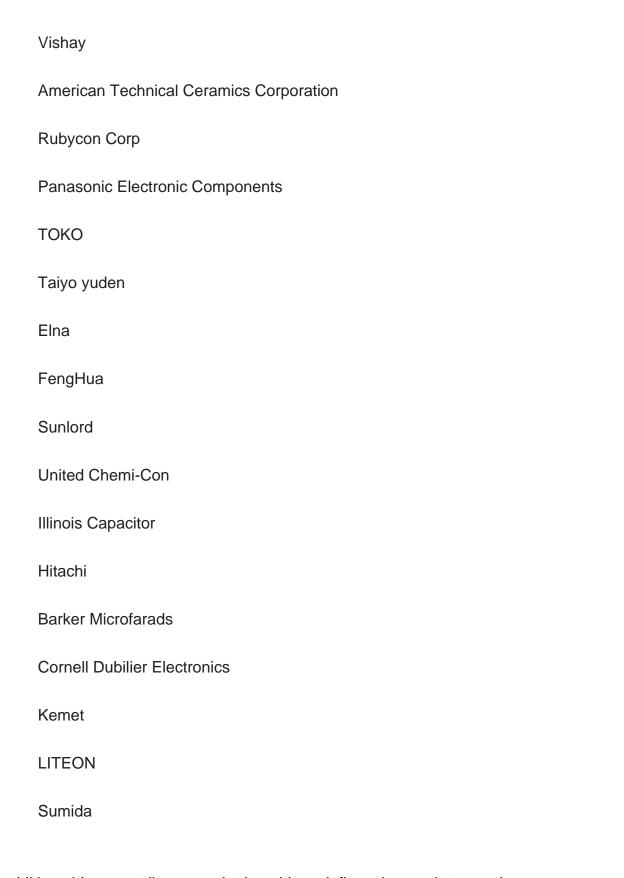


India









In addition, this report discusses the key drivers influencing market growth, opportunities, the challenges and the risks faced by key manufacturers and the market as a whole. It also analyzes key emerging trends and their impact on present and future development.



### Research objectives

To study and analyze the global Film Capacitors consumption (value & volume) by key regions/countries, type and application, history data from 2015 to 2019, and forecast to 2025.

To understand the structure of Film Capacitors market by identifying its various subsegments.

Focuses on the key global Film Capacitors manufacturers, to define, describe and analyze the sales volume, value, market share, market competition landscape, SWOT analysis and development plans in next few years.

To analyze the Film Capacitors with respect to individual growth trends, future prospects, and their contribution to the total market.

To share detailed information about the key factors influencing the growth of the market (growth potential, opportunities, drivers, industry-specific challenges and risks).

To project the consumption of Film Capacitors submarkets, with respect to key regions (along with their respective key countries).

To analyze competitive developments such as expansions, agreements, new product launches, and acquisitions in the market.

To strategically profile the key players and comprehensively analyze their growth strategies.



# **Contents**

#### 1 SCOPE OF THE REPORT

- 1.1 Market Introduction
- 1.2 Research Objectives
- 1.3 Years Considered
- 1.4 Market Research Methodology
- 1.5 Data Source
- 1.6 Economic Indicators
- 1.7 Currency Considered

### **2 EXECUTIVE SUMMARY**

- 2.1 World Market Overview
  - 2.1.1 Global Film Capacitors Consumption 2015-2025
  - 2.1.2 Film Capacitors Consumption CAGR by Region
- 2.2 Film Capacitors Segment by Type
  - 2.2.1 Polyester Film
  - 2.2.2 Metallized Film
  - 2.2.3 Polypropylene Film
  - 2.2.4 PTFE Film
  - 2.2.5 Polystyrene Film
  - 2.2.6 Others
- 2.3 Film Capacitors Consumption by Type
  - 2.3.1 Global Film Capacitors Consumption Market Share by Type (2015-2020)
  - 2.3.2 Global Film Capacitors Revenue and Market Share by Type (2015-2020)
  - 2.3.3 Global Film Capacitors Sale Price by Type (2015-2020)
- 2.4 Film Capacitors Segment by Application
  - 2.4.1 Automotive
  - 2.4.2 Industrial
  - 2.4.3 Others
- 2.5 Film Capacitors Consumption by Application
  - 2.5.1 Global Film Capacitors Consumption Market Share by Type (2015-2020)
  - 2.5.2 Global Film Capacitors Value and Market Share by Type (2015-2020)
  - 2.5.3 Global Film Capacitors Sale Price by Type (2015-2020)

#### 3 GLOBAL FILM CAPACITORS BY COMPANY



- 3.1 Global Film Capacitors Sales Market Share by Company
  - 3.1.1 Global Film Capacitors Sales by Company (2018-2020)
  - 3.1.2 Global Film Capacitors Sales Market Share by Company (2018-2020)
- 3.2 Global Film Capacitors Revenue Market Share by Company
  - 3.2.1 Global Film Capacitors Revenue by Company (2018-2020)
- 3.2.2 Global Film Capacitors Revenue Market Share by Company (2018-2020)
- 3.3 Global Film Capacitors Sale Price by Company
- 3.4 Global Film Capacitors Manufacturing Base Distribution, Sales Area, Type by Company
- 3.4.1 Global Film Capacitors Manufacturing Base Distribution and Sales Area by Company
  - 3.4.2 Players Film Capacitors Products Offered
- 3.5 Market Concentration Rate Analysis
  - 3.5.1 Competition Landscape Analysis
  - 3.5.2 Concentration Ratio (CR3, CR5 and CR10) (2018-2020)
- 3.6 New Products and Potential Entrants
- 3.7 Mergers & Acquisitions, Expansion

#### 4 FILM CAPACITORS BY REGIONS

- 4.1 Film Capacitors by Regions
- 4.2 Americas Film Capacitors Consumption Growth
- 4.3 APAC Film Capacitors Consumption Growth
- 4.4 Europe Film Capacitors Consumption Growth
- 4.5 Middle East & Africa Film Capacitors Consumption Growth

#### **5 AMERICAS**

- 5.1 Americas Film Capacitors Consumption by Countries
  - 5.1.1 Americas Film Capacitors Consumption by Countries (2015-2020)
  - 5.1.2 Americas Film Capacitors Value by Countries (2015-2020)
- 5.2 Americas Film Capacitors Consumption by Type
- 5.3 Americas Film Capacitors Consumption by Application
- 5.4 United States
- 5.5 Canada
- 5.6 Mexico
- 5.7 Brazil
- 5.8 Key Economic Indicators of Few Americas Countries



#### 6 APAC

- 6.1 APAC Film Capacitors Consumption by Regions
  - 6.1.1 APAC Film Capacitors Consumption by Regions (2015-2020)
  - 6.1.2 APAC Film Capacitors Value by Regions (2015-2020)
- 6.2 APAC Film Capacitors Consumption by Type
- 6.3 APAC Film Capacitors Consumption by Application
- 6.4 China
- 6.5 Japan
- 6.6 Korea
- 6.7 Southeast Asia
- 6.8 India
- 6.9 Australia
- 6.10 Key Economic Indicators of Few APAC Regions

#### **7 EUROPE**

- 7.1 Europe Film Capacitors by Countries
  - 7.1.1 Europe Film Capacitors Consumption by Countries (2015-2020)
  - 7.1.2 Europe Film Capacitors Value by Countries (2015-2020)
- 7.2 Europe Film Capacitors Consumption by Type
- 7.3 Europe Film Capacitors Consumption by Application
- 7.4 Germany
- 7.5 France
- 7.6 UK
- 7.7 Italy
- 7.8 Russia
- 7.9 Key Economic Indicators of Few Europe Countries

#### **8 MIDDLE EAST & AFRICA**

- 8.1 Middle East & Africa Film Capacitors by Countries
  - 8.1.1 Middle East & Africa Film Capacitors Consumption by Countries (2015-2020)
  - 8.1.2 Middle East & Africa Film Capacitors Value by Countries (2015-2020)
- 8.2 Middle East & Africa Film Capacitors Consumption by Type
- 8.3 Middle East & Africa Film Capacitors Consumption by Application
- 8.4 Egypt
- 8.5 South Africa
- 8.6 Israel



- 8.7 Turkey
- 8.8 GCC Countries

### 9 MARKET DRIVERS, CHALLENGES AND TRENDS

- 9.1 Market Drivers and Impact
  - 9.1.1 Growing Demand from Key Regions
  - 9.1.2 Growing Demand from Key Applications and Potential Industries
- 9.2 Market Challenges and Impact
- 9.3 Market Trends

## 10 MARKETING, DISTRIBUTORS AND CUSTOMER

- 10.1 Sales Channel
  - 10.1.1 Direct Channels
  - 10.1.2 Indirect Channels
- 10.2 Film Capacitors Distributors
- 10.3 Film Capacitors Customer

### 11 GLOBAL FILM CAPACITORS MARKET FORECAST

- 11.1 Global Film Capacitors Consumption Forecast (2021-2025)
- 11.2 Global Film Capacitors Forecast by Regions
- 11.2.1 Global Film Capacitors Forecast by Regions (2021-2025)
- 11.2.2 Global Film Capacitors Value Forecast by Regions (2021-2025)
- 11.2.3 Americas Consumption Forecast
- 11.2.4 APAC Consumption Forecast
- 11.2.5 Europe Consumption Forecast
- 11.2.6 Middle East & Africa Consumption Forecast
- 11.3 Americas Forecast by Countries
  - 11.3.1 United States Market Forecast
  - 11.3.2 Canada Market Forecast
  - 11.3.3 Mexico Market Forecast
  - 11.3.4 Brazil Market Forecast
- 11.4 APAC Forecast by Regions
  - 11.4.1 China Market Forecast
  - 11.4.2 Japan Market Forecast
  - 11.4.3 Korea Market Forecast
  - 11.4.4 Southeast Asia Market Forecast



- 11.4.5 India Market Forecast
- 11.4.6 Australia Market Forecast
- 11.5 Europe Forecast by Countries
  - 11.5.1 Germany Market Forecast
  - 11.5.2 France Market Forecast
  - 11.5.3 UK Market Forecast
  - 11.5.4 Italy Market Forecast
  - 11.5.5 Russia Market Forecast
- 11.6 Middle East & Africa Forecast by Countries
  - 11.6.1 Egypt Market Forecast
  - 11.6.2 South Africa Market Forecast
  - 11.6.3 Israel Market Forecast
  - 11.6.4 Turkey Market Forecast
  - 11.6.5 GCC Countries Market Forecast
- 11.7 Global Film Capacitors Forecast by Type
- 11.8 Global Film Capacitors Forecast by Application

#### 12 KEY PLAYERS ANALYSIS

- 12.1 TDK(EPCOS)
  - 12.1.1 Company Information
  - 12.1.2 Film Capacitors Product Offered
- 12.1.3 TDK(EPCOS) Film Capacitors Sales, Revenue, Price and Gross Margin (2018-2020)
- 12.1.4 Main Business Overview
- 12.1.5 TDK(EPCOS) Latest Developments
- 12.2 TE Connectivity
  - 12.2.1 Company Information
  - 12.2.2 Film Capacitors Product Offered
- 12.2.3 TE Connectivity Film Capacitors Sales, Revenue, Price and Gross Margin (2018-2020)
  - 12.2.4 Main Business Overview
  - 12.2.5 TE Connectivity Latest Developments
- 12.3 Murata
- 12.3.1 Company Information
- 12.3.2 Film Capacitors Product Offered
- 12.3.3 Murata Film Capacitors Sales, Revenue, Price and Gross Margin (2018-2020)
- 12.3.4 Main Business Overview
- 12.3.5 Murata Latest Developments



- 12.4 Payton
  - 12.4.1 Company Information
  - 12.4.2 Film Capacitors Product Offered
  - 12.4.3 Payton Film Capacitors Sales, Revenue, Price and Gross Margin (2018-2020)
  - 12.4.4 Main Business Overview
  - 12.4.5 Payton Latest Developments
- 12.5 Vishay
  - 12.5.1 Company Information
  - 12.5.2 Film Capacitors Product Offered
  - 12.5.3 Vishay Film Capacitors Sales, Revenue, Price and Gross Margin (2018-2020)
  - 12.5.4 Main Business Overview
  - 12.5.5 Vishay Latest Developments
- 12.6 American Technical Ceramics Corporation
  - 12.6.1 Company Information
  - 12.6.2 Film Capacitors Product Offered
  - 12.6.3 American Technical Ceramics Corporation Film Capacitors Sales, Revenue,

Price and Gross Margin (2018-2020)

- 12.6.4 Main Business Overview
- 12.6.5 American Technical Ceramics Corporation Latest Developments
- 12.7 Rubycon Corp
  - 12.7.1 Company Information
  - 12.7.2 Film Capacitors Product Offered
- 12.7.3 Rubycon Corp Film Capacitors Sales, Revenue, Price and Gross Margin (2018-2020)
  - 12.7.4 Main Business Overview
  - 12.7.5 Rubycon Corp Latest Developments
- 12.8 Panasonic Electronic Components
  - 12.8.1 Company Information
  - 12.8.2 Film Capacitors Product Offered
- 12.8.3 Panasonic Electronic Components Film Capacitors Sales, Revenue, Price and Gross Margin (2018-2020)
  - 12.8.4 Main Business Overview
  - 12.8.5 Panasonic Electronic Components Latest Developments
- 12.9 TOKO
- 12.9.1 Company Information
- 12.9.2 Film Capacitors Product Offered
- 12.9.3 TOKO Film Capacitors Sales, Revenue, Price and Gross Margin (2018-2020)
- 12.9.4 Main Business Overview
- 12.9.5 TOKO Latest Developments



- 12.10 Taiyo yuden
  - 12.10.1 Company Information
  - 12.10.2 Film Capacitors Product Offered
- 12.10.3 Taiyo yuden Film Capacitors Sales, Revenue, Price and Gross Margin (2018-2020)
  - 12.10.4 Main Business Overview
  - 12.10.5 Taiyo yuden Latest Developments
- 12.11 Elna
  - 12.11.1 Company Information
  - 12.11.2 Film Capacitors Product Offered
  - 12.11.3 Elna Film Capacitors Sales, Revenue, Price and Gross Margin (2018-2020)
  - 12.11.4 Main Business Overview
- 12.11.5 Elna Latest Developments
- 12.12 FengHua
  - 12.12.1 Company Information
  - 12.12.2 Film Capacitors Product Offered
- 12.12.3 FengHua Film Capacitors Sales, Revenue, Price and Gross Margin
- (2018-2020)
  - 12.12.4 Main Business Overview
  - 12.12.5 FengHua Latest Developments
- 12.13 Sunlord
  - 12.13.1 Company Information
  - 12.13.2 Film Capacitors Product Offered
  - 12.13.3 Sunlord Film Capacitors Sales, Revenue, Price and Gross Margin (2018-2020)
  - 12.13.4 Main Business Overview
  - 12.13.5 Sunlord Latest Developments
- 12.14 United Chemi-Con
  - 12.14.1 Company Information
  - 12.14.2 Film Capacitors Product Offered
- 12.14.3 United Chemi-Con Film Capacitors Sales, Revenue, Price and Gross Margin (2018-2020)
  - 12.14.4 Main Business Overview
  - 12.14.5 United Chemi-Con Latest Developments
- 12.15 Illinois Capacitor
  - 12.15.1 Company Information
  - 12.15.2 Film Capacitors Product Offered
- 12.15.3 Illinois Capacitor Film Capacitors Sales, Revenue, Price and Gross Margin (2018-2020)
  - 12.15.4 Main Business Overview



- 12.15.5 Illinois Capacitor Latest Developments
- 12.16 Hitachi
  - 12.16.1 Company Information
- 12.16.2 Film Capacitors Product Offered
- 12.16.3 Hitachi Film Capacitors Sales, Revenue, Price and Gross Margin (2018-2020)
- 12.16.4 Main Business Overview
- 12.16.5 Hitachi Latest Developments
- 12.17 Barker Microfarads
  - 12.17.1 Company Information
  - 12.17.2 Film Capacitors Product Offered
- 12.17.3 Barker Microfarads Film Capacitors Sales, Revenue, Price and Gross Margin (2018-2020)
  - 12.17.4 Main Business Overview
  - 12.17.5 Barker Microfarads Latest Developments
- 12.18 Cornell Dubilier Electronics
  - 12.18.1 Company Information
  - 12.18.2 Film Capacitors Product Offered
- 12.18.3 Cornell Dubilier Electronics Film Capacitors Sales, Revenue, Price and Gross Margin (2018-2020)
  - 12.18.4 Main Business Overview
  - 12.18.5 Cornell Dubilier Electronics Latest Developments
- 12.19 Kemet
  - 12.19.1 Company Information
  - 12.19.2 Film Capacitors Product Offered
  - 12.19.3 Kemet Film Capacitors Sales, Revenue, Price and Gross Margin (2018-2020)
  - 12.19.4 Main Business Overview
  - 12.19.5 Kemet Latest Developments
- **12.20 LITEON** 
  - 12.20.1 Company Information
  - 12.20.2 Film Capacitors Product Offered
- 12.20.3 LITEON Film Capacitors Sales, Revenue, Price and Gross Margin
- (2018-2020)
  - 12.20.4 Main Business Overview
  - 12.20.5 LITEON Latest Developments
- 12.21 Sumida
  - 12.21.1 Company Information
  - 12.21.2 Film Capacitors Product Offered
  - 12.21.3 Sumida Film Capacitors Sales, Revenue, Price and Gross Margin (2018-2020)
  - 12.21.4 Main Business Overview



# 12.21.5 Sumida Latest Developments

# 13 RESEARCH FINDINGS AND CONCLUSION



# **List Of Tables**

#### LIST OF TABLES

- Table 1. Research Methodology
- Table 2. Data Source
- Table 3. Film Capacitors Consumption CAGR by Region 2015-2025 (\$ Millions)
- Table 4. Major Players of Polyester Film
- Table 5. Major Players of Metallized Film
- Table 6. Major Players of Polypropylene Film
- Table 7. Major Players of PTFE Film
- Table 8. Major Players of Polystyrene Film
- Table 9. Major Players of Others
- Table 10. Global Consumption Sales by Type (2015-2020)
- Table 11. Global Film Capacitors Consumption Market Share by Type (2015-2020)
- Table 12. Global Film Capacitors Revenue by Type (2015-2020) (\$ million)
- Table 13. Global Film Capacitors Value Market Share by Type (2015-2020) (\$ Millions)
- Table 14. Global Film Capacitors Sale Price by Type (2015-2020)
- Table 15. Global Consumption Sales by Application (2015-2020)
- Table 16. Global Film Capacitors Consumption Market Share by Application (2015-2020)
- Table 17. Global Film Capacitors Value by Application (2015-2020)
- Table 18. Global Film Capacitors Value Market Share by Application (2015-2020)
- Table 19. Global Film Capacitors Sale Price by Application (2015-2020)
- Table 20. Global Film Capacitors Sales by Company (2017-2019) (Million Units)
- Table 21. Global Film Capacitors Sales Market Share by Company (2017-2019)
- Table 22. Global Film Capacitors Revenue by Company (2017-2019) (\$ Millions)
- Table 23. Global Film Capacitors Revenue Market Share by Company (2017-2019)
- Table 24. Global Film Capacitors Sale Price by Company (2017-2019)
- Table 25. Global Film Capacitors Manufacturing Base Distribution and Sales Area by Manufacturers
- Table 26. Players Film Capacitors Products Offered
- Table 27. Film Capacitors Concentration Ratio (CR3, CR5 and CR10) (2017-2019)
- Table 28. Global Film Capacitors Consumption by Regions 2015-2020 (Million Units)
- Table 29. Global Film Capacitors Consumption Market Share by Regions 2015-2020
- Table 30. Global Film Capacitors Value by Regions 2015-2020 (\$ Millions)
- Table 31. Global Film Capacitors Value Market Share by Regions 2015-2020
- Table 32. Americas Film Capacitors Consumption by Countries (2015-2020) (Million Units)



- Table 33. Americas Film Capacitors Consumption Market Share by Countries (2015-2020)
- Table 34. Americas Film Capacitors Value by Countries (2015-2020) (\$ Millions)
- Table 35. Americas Film Capacitors Value Market Share by Countries (2015-2020)
- Table 36. Americas Film Capacitors Consumption by Type (2015-2020) (Million Units)
- Table 37. Americas Film Capacitors Consumption Market Share by Type (2015-2020)
- Table 38. Americas Film Capacitors Consumption by Application (2015-2020) (Million Units)
- Table 39. Americas Film Capacitors Consumption Market Share by Application (2015-2020)
- Table 40. APAC Film Capacitors Consumption by Regions (2015-2020) (Million Units)
- Table 41. APAC Film Capacitors Consumption Market Share by Regions (2015-2020)
- Table 42. APAC Film Capacitors Value by Regions (2015-2020) (\$ Millions)
- Table 43. APAC Film Capacitors Value Market Share by Regions (2015-2020)
- Table 44. APAC Film Capacitors Consumption by Type (2015-2020) (Million Units)
- Table 45. APAC Film Capacitors Consumption Market Share by Type (2015-2020)
- Table 46. APAC Film Capacitors Consumption by Application (2015-2020) (Million Units)
- Table 47. APAC Film Capacitors Consumption Market Share by Application (2015-2020)
- Table 48. Europe Film Capacitors Consumption by Countries (2015-2020) (Million Units)
- Table 49. Europe Film Capacitors Consumption Market Share by Countries (2015-2020)
- Table 50. Europe Film Capacitors Value by Countries (2015-2020) (\$ Millions)
- Table 51. Europe Film Capacitors Value Market Share by Countries (2015-2020)
- Table 52. Europe Film Capacitors Consumption by Type (2015-2020) (Million Units)
- Table 53. Europe Film Capacitors Consumption Market Share by Type (2015-2020)
- Table 54. Europe Film Capacitors Consumption by Application (2015-2020) (Million Units)
- Table 55. Europe Film Capacitors Consumption Market Share by Application (2015-2020)
- Table 56. Middle East & Africa Film Capacitors Consumption by Countries (2015-2020) (Million Units)
- Table 57. Middle East & Africa Film Capacitors Consumption Market Share by Countries (2015-2020)
- Table 58. Middle East & Africa Film Capacitors Value by Countries (2015-2020) (\$ Millions)
- Table 59. Middle East & Africa Film Capacitors Value Market Share by Countries (2015-2020)



Table 60. Middle East & Africa Film Capacitors Consumption by Type (2015-2020) (Million Units)

Table 61. Middle East & Africa Film Capacitors Consumption Market Share by Type (2015-2020)

Table 62. Middle East & Africa Film Capacitors Consumption by Application (2015-2020) (Million Units)

Table 63. Middle East & Africa Film Capacitors Consumption Market Share by Application (2015-2020)

Table 64. Film Capacitors Distributors List

Table 65. Film Capacitors Customer List

Table 66. Global Film Capacitors Consumption Forecast by Countries (2021-2025) (Million Units)

Table 67. Global Film Capacitors Consumption Market Forecast by Regions

Table 68. Global Film Capacitors Value Forecast by Countries (2021-2025) (\$ Millions)

Table 69. Global Film Capacitors Value Market Share Forecast by Regions

Table 70. Global Film Capacitors Consumption Forecast by Type (2021-2025) (Million Units)

Table 71. Global Film Capacitors Consumption Market Share Forecast by Type (2021-2025)

Table 72. Global Film Capacitors Value Forecast by Type (2021-2025) (\$ Millions)

Table 73. Global Film Capacitors Value Market Share Forecast by Type (2021-2025)

Table 74. Global Film Capacitors Consumption Forecast by Application (2021-2025) (Million Units)

Table 75. Global Film Capacitors Consumption Market Share Forecast by Application (2021-2025)

Table 76. Global Film Capacitors Value Forecast by Application (2021-2025) (\$ Millions)

Table 77. Global Film Capacitors Value Market Share Forecast by Application (2021-2025)

Table 78. TDK(EPCOS) Product Offered

Table 79. TDK(EPCOS) Film Capacitors Sales (Million Units), Revenue (\$ Million), Price (USD/K Units) and Gross Margin (2018-2020E)

Table 80. TDK(EPCOS) Main Business

Table 81. TDK(EPCOS) Latest Developments

Table 82. TDK(EPCOS) Basic Information, Company Total Revenue (in \$ million), Film Capacitors Manufacturing Base, Sales Area and Its Competitors

Table 83. TE Connectivity Product Offered

Table 84. TE Connectivity Film Capacitors Sales (Million Units), Revenue (\$ Million),

Price (USD/K Units) and Gross Margin (2018-2020E)

Table 85. TE Connectivity Main Business



Table 86. TE Connectivity Latest Developments

Table 87. TE Connectivity Basic Information, Company Total Revenue (in \$ million),

Film Capacitors Manufacturing Base, Sales Area and Its Competitors

Table 88. Murata Product Offered

Table 89. Murata Film Capacitors Sales (Million Units), Revenue (\$ Million), Price (USD/K Units) and Gross Margin (2018-2020E)

Table 90. Murata Main Business

Table 91. Murata Latest Developments

Table 92. Murata Basic Information, Company Total Revenue (in \$ million), Film

Capacitors Manufacturing Base, Sales Area and Its Competitors

Table 93. Payton Product Offered

Table 94. Payton Film Capacitors Sales (Million Units), Revenue (\$ Million), Price (USD/K Units) and Gross Margin (2018-2020E)

Table 95. Payton Main Business

Table 96. Payton Latest Developments

Table 97. Payton Basic Information, Company Total Revenue (in \$ million), Film

Capacitors Manufacturing Base, Sales Area and Its Competitors

Table 98. Vishay Product Offered

Table 99. Vishay Film Capacitors Sales (Million Units), Revenue (\$ Million), Price (USD/K Units) and Gross Margin (2018-2020E)

Table 100. Vishay Main Business

Table 101. Vishay Latest Developments

Table 102. Vishay Basic Information, Company Total Revenue (in \$ million), Film

Capacitors Manufacturing Base, Sales Area and Its Competitors

Table 103. American Technical Ceramics Corporation Product Offered

Table 104. American Technical Ceramics Corporation Film Capacitors Sales (Million

Units), Revenue (\$ Million), Price (USD/K Units) and Gross Margin (2018-2020E)

Table 105. American Technical Ceramics Corporation Main Business

Table 106. American Technical Ceramics Corporation Latest Developments

Table 107. American Technical Ceramics Corporation Basic Information, Company

Total Revenue (in \$ million), Film Capacitors Manufacturing Base, Sales Area and Its Competitors

Table 108. Rubycon Corp Product Offered

Table 109. Rubycon Corp Basic Information, Company Total Revenue (in \$ million),

Film Capacitors Manufacturing Base, Sales Area and Its Competitors

Table 110. Rubycon Corp Main Business

Table 111. Rubycon Corp Latest Developments

Table 112. Rubycon Corp Film Capacitors Sales (Million Units), Revenue (\$ Million),

Price (USD/K Units) and Gross Margin (2018-2020E)



Table 113. Panasonic Electronic Components Product Offered

Table 114. Panasonic Electronic Components Film Capacitors Sales (Million Units),

Revenue (\$ Million), Price (USD/K Units) and Gross Margin (2018-2020E)

Table 115. Panasonic Electronic Components Main Business

Table 116. Panasonic Electronic Components Latest Developments

Table 117. Panasonic Electronic Components Basic Information, Company Total

Revenue (in \$ million), Film Capacitors Manufacturing Base, Sales Area and Its Competitors

Table 118. TOKO Product Offered

Table 119. TOKO Film Capacitors Sales (Million Units), Revenue (\$ Million), Price

(USD/K Units) and Gross Margin (2018-2020E)

Table 120. TOKO Main Business

Table 121. TOKO Latest Developments

Table 122. TOKO Basic Information, Company Total Revenue (in \$ million), Film

Capacitors Manufacturing Base, Sales Area and Its Competitors

Table 123. Taiyo yuden Product Offered

Table 124. Taiyo yuden Film Capacitors Sales (Million Units), Revenue (\$ Million), Price

(USD/K Units) and Gross Margin (2018-2020E)

Table 125. Taiyo yuden Main Business

Table 126. Taiyo yuden Latest Developments

Table 127. Taiyo yuden Basic Information, Company Total Revenue (in \$ million), Film

Capacitors Manufacturing Base, Sales Area and Its Competitors

Table 128. Elna Product Offered

Table 129. Elna Film Capacitors Sales (Million Units), Revenue (\$ Million), Price

(USD/K Units) and Gross Margin (2018-2020E)

Table 130. Elna Main Business

Table 131. Elna Basic Information, Manufacturing Base, Sales Area and Its Competitors

Table 132. Elna Latest Developments

Table 133. FengHua Product Offered

Table 134. FengHua Film Capacitors Sales (Million Units), Revenue (\$ Million), Price

(USD/K Units) and Gross Margin (2018-2020E)

Table 135. FengHua Main Business

Table 136. FengHua Basic Information, Manufacturing Base, Sales Area and Its

Competitors

Table 137. FengHua Latest Developments

Table 138. Sunlord Product Offered

Table 139. Sunlord Film Capacitors Sales (Million Units), Revenue (\$ Million), Price

(USD/K Units) and Gross Margin (2018-2020E)

Table 140. Sunlord Main Business



Table 141. Sunlord Latest Developments

Table 142. Sunlord Basic Information, Manufacturing Base, Sales Area and Its Competitors

Table 143. United Chemi-Con Product Offered

Table 144. United Chemi-Con Film Capacitors Sales (Million Units), Revenue (\$

Million), Price (USD/K Units) and Gross Margin (2018-2020E)

Table 145. United Chemi-Con Main Business

Table 146. United Chemi-Con Latest Developments

Table 147. United Chemi-Con Basic Information, Manufacturing Base, Sales Area and Its Competitors

Table 148. Illinois Capacitor Product Offered

Table 149. Illinois Capacitor Film Capacitors Sales (Million Units), Revenue (\$ Million),

Price (USD/K Units) and Gross Margin (2018-2020E)

Table 150. Illinois Capacitor Main Business

Table 151. Illinois Capacitor Latest Developments

Table 152. Illinois Capacitor Basic Information, Manufacturing Base, Sales Area and Its Competitors

Table 153. Hitachi Product Offered

Table 154. Hitachi Film Capacitors Sales (Million Units), Revenue (\$ Million), Price (USD/K Units) and Gross Margin (2018-2020E)

Table 155. Hitachi Main Business

Table 156. Hitachi Latest Developments

Table 157. Hitachi Basic Information, Manufacturing Base, Sales Area and Its Competitors

Table 158. Barker Microfarads Product Offered

Table 159. Barker Microfarads Film Capacitors Sales (Million Units), Revenue (\$

Million), Price (USD/K Units) and Gross Margin (2018-2020E)

Table 160. Barker Microfarads Main Business

Table 161. Barker Microfarads Latest Developments

Table 162. Barker Microfarads Basic Information, Manufacturing Base, Sales Area and Its Competitors

Table 163. Cornell Dubilier Electronics Product Offered

Table 164. Cornell Dubilier Electronics Film Capacitors Sales (Million Units), Revenue

(\$ Million), Price (USD/K Units) and Gross Margin (2018-2020E)

Table 165. Cornell Dubilier Electronics Main Business

Table 166. Cornell Dubilier Electronics Latest Developments

Table 167. Cornell Dubilier Electronics Basic Information, Manufacturing Base, Sales

Area and Its Competitors

Table 168. Kemet Product Offered



Table 169. Kemet Film Capacitors Sales (Million Units), Revenue (\$ Million), Price (USD/K Units) and Gross Margin (2018-2020E)

Table 170. Kemet Main Business

Table 171. Kemet Latest Developments

Table 172. Kemet Basic Information, Manufacturing Base, Sales Area and Its Competitors

Table 173. LITEON Product Offered

Table 174. LITEON Film Capacitors Sales (Million Units), Revenue (\$ Million), Price (USD/K Units) and Gross Margin (2018-2020E)

Table 175. LITEON Main Business

Table 176. LITEON Latest Developments

Table 177. LITEON Basic Information, Manufacturing Base, Sales Area and Its Competitors

Table 178. Sumida Product Offered

Table 179. Sumida Film Capacitors Sales (Million Units), Revenue (\$ Million), Price (USD/K Units) and Gross Margin (2018-2020E)

Table 180. Sumida Main Business

Table 181. Sumida Latest Developments

Table 182. Sumida Basic Information, Manufacturing Base, Sales Area and Its Competitors



# **List Of Figures**

#### LIST OF FIGURES

- Figure 1. Picture of Film Capacitors
- Figure 2. Film Capacitors Report Years Considered
- Figure 3. Market Research Methodology
- Figure 4. Global Film Capacitors Consumption Growth Rate 2015-2025 (Million Units)
- Figure 5. Global Film Capacitors Value Growth Rate 2015-2025 (\$ Millions)
- Figure 6. Product Picture of Polyester Film
- Figure 7. Product Picture of Metallized Film
- Figure 8. Product Picture of Polypropylene Film
- Figure 9. Product Picture of PTFE Film
- Figure 10. Product Picture of Polystyrene Film
- Figure 11. Product Picture of Others
- Figure 12. Global Film Capacitors Consumption Market Share by Type (2015-2020)
- Figure 13. Global Film Capacitors Value Market Share by Type (2015-2020)
- Figure 14. Film Capacitors Consumed in Automotive
- Figure 15. Global Film Capacitors Market: Automotive (2015-2020) (Million Units)
- Figure 16. Global Film Capacitors Market: Automotive (2015-2020) (\$ Millions)
- Figure 17. Film Capacitors Consumed in Industrial
- Figure 18. Global Film Capacitors Market: Industrial (2015-2020) (Million Units)
- Figure 19. Global Film Capacitors Market: Industrial (2015-2020) (\$ Millions)
- Figure 20. Film Capacitors Consumed in Others
- Figure 21. Global Film Capacitors Market: Others (2015-2020) (Million Units)
- Figure 22. Global Film Capacitors Market: Others (2015-2020) (\$ Millions)
- Figure 23. Global Film Capacitors Consumption Market Share by Application (2015-2020)
- Figure 24. Global Film Capacitors Value Market Share by Application (2015-2020)
- Figure 25. Global Film Capacitors Sales Market Share by Company in 2017
- Figure 26. Global Film Capacitors Sales Market Share by Company in 2019
- Figure 27. Global Film Capacitors Revenue Market Share by Company in 2017
- Figure 28. Global Film Capacitors Revenue Market Share by Company in 2019
- Figure 29. Global Film Capacitors Sale Price by Company in 2019
- Figure 30. Global Film Capacitors Consumption Market Share by Regions 2015-2020
- Figure 31. Global Film Capacitors Value Market Share by Regions 2015-2020
- Figure 32. Americas Film Capacitors Consumption 2015-2020 (Million Units)
- Figure 33. Americas Film Capacitors Value 2015-2020 (\$ Millions)
- Figure 34. APAC Film Capacitors Consumption 2015-2020 (Million Units)



- Figure 35. APAC Film Capacitors Value 2015-2020 (\$ Millions)
- Figure 36. Europe Film Capacitors Consumption 2015-2020 (Million Units)
- Figure 37. Europe Film Capacitors Value 2015-2020 (\$ Millions)
- Figure 38. Middle East & Africa Film Capacitors Consumption 2015-2020 (Million Units)
- Figure 39. Middle East & Africa Film Capacitors Value 2015-2020 (\$ Millions)
- Figure 40. Americas Film Capacitors Consumption Market Share by Countries in 2019
- Figure 41. Americas Film Capacitors Value Market Share by Countries in 2019
- Figure 42. Americas Film Capacitors Consumption Market Share by Type in 2019
- Figure 43. Americas Film Capacitors Consumption Market Share by Application in 2019
- Figure 44. United States Film Capacitors Consumption Growth 2015-2020 (Million Units)
- Figure 45. United States Film Capacitors Value Growth 2015-2020 (\$ Millions)
- Figure 46. Canada Film Capacitors Consumption Growth 2015-2020 (Million Units)
- Figure 47. Canada Film Capacitors Value Growth 2015-2020 (\$ Millions)
- Figure 48. Mexico Film Capacitors Consumption Growth 2015-2020 (Million Units)
- Figure 49. Mexico Film Capacitors Value Growth 2015-2020 (\$ Millions)
- Figure 50. APAC Film Capacitors Consumption Market Share by Countries in 2019
- Figure 51. APAC Film Capacitors Value Market Share by Regions in 2019
- Figure 52. APAC Film Capacitors Consumption Market Share by Type in 2019
- Figure 53. APAC Film Capacitors Consumption Market Share by Application in 2019
- Figure 54. China Film Capacitors Consumption Growth 2015-2020 (Million Units)
- Figure 55. China Film Capacitors Value Growth 2015-2020 (\$ Millions)
- Figure 56. Japan Film Capacitors Consumption Growth 2015-2020 (Million Units)
- Figure 57. Japan Film Capacitors Value Growth 2015-2020 (\$ Millions)
- Figure 58. Korea Film Capacitors Consumption Growth 2015-2020 (Million Units)
- Figure 59. Korea Film Capacitors Value Growth 2015-2020 (\$ Millions)
- Figure 60. Southeast Asia Film Capacitors Consumption Growth 2015-2020 (Million Units)
- Figure 61. Southeast Asia Film Capacitors Value Growth 2015-2020 (\$ Millions)
- Figure 62. India Film Capacitors Consumption Growth 2015-2020 (Million Units)
- Figure 63. India Film Capacitors Value Growth 2015-2020 (\$ Millions)
- Figure 64. Australia Film Capacitors Consumption Growth 2015-2020 (Million Units)
- Figure 65. Australia Film Capacitors Value Growth 2015-2020 (\$ Millions)
- Figure 66. Europe Film Capacitors Consumption Market Share by Countries in 2019
- Figure 67. Europe Film Capacitors Value Market Share by Countries in 2019
- Figure 68. Europe Film Capacitors Consumption Market Share by Type in 2019
- Figure 69. Europe Film Capacitors Consumption Market Share by Application in 2019
- Figure 70. Germany Film Capacitors Consumption Growth 2015-2020 (Million Units)
- Figure 71. Germany Film Capacitors Value Growth 2015-2020 (\$ Millions)



- Figure 72. France Film Capacitors Consumption Growth 2015-2020 (Million Units)
- Figure 73. France Film Capacitors Value Growth 2015-2020 (\$ Millions)
- Figure 74. UK Film Capacitors Consumption Growth 2015-2020 (Million Units)
- Figure 75. UK Film Capacitors Value Growth 2015-2020 (\$ Millions)
- Figure 76. Italy Film Capacitors Consumption Growth 2015-2020 (Million Units)
- Figure 77. Italy Film Capacitors Value Growth 2015-2020 (\$ Millions)
- Figure 78. Russia Film Capacitors Consumption Growth 2015-2020 (Million Units)
- Figure 79. Russia Film Capacitors Value Growth 2015-2020 (\$ Millions)
- Figure 80. Middle East & Africa Film Capacitors Consumption Market Share by Countries in 2019
- Figure 81. Middle East & Africa Film Capacitors Value Market Share by Countries in 2019
- Figure 82. Middle East & Africa Film Capacitors Consumption Market Share by Type in 2019
- Figure 83. Middle East & Africa Film Capacitors Consumption Market Share by Application in 2019
- Figure 84. Egypt Film Capacitors Consumption Growth 2015-2020 (Million Units)
- Figure 85. Egypt Film Capacitors Value Growth 2015-2020 (\$ Millions)
- Figure 86. South Africa Film Capacitors Consumption Growth 2015-2020 (Million Units)
- Figure 87. South Africa Film Capacitors Value Growth 2015-2020 (\$ Millions)
- Figure 88. Israel Film Capacitors Consumption Growth 2015-2020 (Million Units)
- Figure 89. Israel Film Capacitors Value Growth 2015-2020 (\$ Millions)
- Figure 90. Turkey Film Capacitors Consumption Growth 2015-2020 (Million Units)
- Figure 91. Turkey Film Capacitors Value Growth 2015-2020 (\$ Millions)
- Figure 92. GCC Countries Film Capacitors Consumption Growth 2015-2020 (Million Units)
- Figure 93. GCC Countries Film Capacitors Value Growth 2015-2020 (\$ Millions)
- Figure 94. Global Film Capacitors Consumption Growth Rate Forecast (2021-2025) (Million Units)
- Figure 95. Global Film Capacitors Value Growth Rate Forecast (2021-2025) (\$ Millions)
- Figure 96. Americas Film Capacitors Consumption 2021-2025 (Million Units)
- Figure 97. Americas Film Capacitors Value 2021-2025 (\$ Millions)
- Figure 98. APAC Film Capacitors Consumption 2021-2025 (Million Units)
- Figure 99. APAC Film Capacitors Value 2021-2025 (\$ Millions)
- Figure 100. Europe Film Capacitors Consumption 2021-2025 (Million Units)
- Figure 101. Europe Film Capacitors Value 2021-2025 (\$ Millions)
- Figure 102. Middle East & Africa Film Capacitors Consumption 2021-2025 (Million Units)
- Figure 103. Middle East & Africa Film Capacitors Value 2021-2025 (\$ Millions)



- Figure 104. United States Film Capacitors Consumption 2021-2025 (Million Units)
- Figure 105. United States Film Capacitors Value 2021-2025 (\$ Millions)
- Figure 106. Canada Film Capacitors Consumption 2021-2025 (Million Units)
- Figure 107. Canada Film Capacitors Value 2021-2025 (\$ Millions)
- Figure 108. Mexico Film Capacitors Consumption 2021-2025 (Million Units)
- Figure 109. Mexico Film Capacitors Value 2021-2025 (\$ Millions)
- Figure 110. Brazil Film Capacitors Consumption 2021-2025 (Million Units)
- Figure 111. Brazil Film Capacitors Value 2021-2025 (\$ Millions)
- Figure 112. China Film Capacitors Consumption 2021-2025 (Million Units)
- Figure 113. China Film Capacitors Value 2021-2025 (\$ Millions)
- Figure 114. Japan Film Capacitors Consumption 2021-2025 (Million Units)
- Figure 115. Japan Film Capacitors Value 2021-2025 (\$ Millions)
- Figure 116. Korea Film Capacitors Consumption 2021-2025 (Million Units)
- Figure 117. Korea Film Capacitors Value 2021-2025 (\$ Millions)
- Figure 118. Southeast Asia Film Capacitors Consumption 2021-2025 (Million Units)
- Figure 119. Southeast Asia Film Capacitors Value 2021-2025 (\$ Millions)
- Figure 120. India Film Capacitors Consumption 2021-2025 (Million Units)
- Figure 121. India Film Capacitors Value 2021-2025 (\$ Millions)
- Figure 122. Australia Film Capacitors Consumption 2021-2025 (Million Units)
- Figure 123. Australia Film Capacitors Value 2021-2025 (\$ Millions)
- Figure 124. Germany Film Capacitors Consumption 2021-2025 (Million Units)
- Figure 125. Germany Film Capacitors Value 2021-2025 (\$ Millions)
- Figure 126. France Film Capacitors Consumption 2021-2025 (Million Units)
- Figure 127. France Film Capacitors Value 2021-2025 (\$ Millions)
- Figure 128. UK Film Capacitors Consumption 2021-2025 (Million Units)
- Figure 129. UK Film Capacitors Value 2021-2025 (\$ Millions)
- Figure 130. Italy Film Capacitors Consumption 2021-2025 (Million Units)
- Figure 131. Italy Film Capacitors Value 2021-2025 (\$ Millions)
- Figure 132. Russia Film Capacitors Consumption 2021-2025 (Million Units)
- Figure 133. Russia Film Capacitors Value 2021-2025 (\$ Millions)
- Figure 134. Spain Film Capacitors Consumption 2021-2025 (Million Units)
- Figure 135. Spain Film Capacitors Value 2021-2025 (\$ Millions)
- Figure 136. Egypt Film Capacitors Consumption 2021-2025 (Million Units)
- Figure 137. Egypt Film Capacitors Value 2021-2025 (\$ Millions)
- Figure 138. South Africa Film Capacitors Consumption 2021-2025 (Million Units)
- Figure 139. South Africa Film Capacitors Value 2021-2025 (\$ Millions)
- Figure 140. Israel Film Capacitors Consumption 2021-2025 (Million Units)
- Figure 141. Israel Film Capacitors Value 2021-2025 (\$ Millions)
- Figure 142. Turkey Film Capacitors Consumption 2021-2025 (Million Units)



- Figure 143. Turkey Film Capacitors Value 2021-2025 (\$ Millions)
- Figure 144. GCC Countries Film Capacitors Consumption 2021-2025 (Million Units)
- Figure 145. GCC Countries Film Capacitors Value 2021-2025 (\$ Millions)
- Figure 146. TDK(EPCOS) Film Capacitors Market Share (2018-2020)
- Figure 147. TE Connectivity Film Capacitors Market Share (2018-2020)
- Figure 148. Murata Film Capacitors Market Share (2018-2020)
- Figure 149. Payton Film Capacitors Market Share (2018-2020)
- Figure 150. Vishay Film Capacitors Market Share (2018-2020)
- Figure 151. American Technical Ceramics Corporation Film Capacitors Market Share (2018-2020)
- Figure 152. Rubycon Corp Film Capacitors Market Share (2018-2020)
- Figure 153. Panasonic Electronic Components Film Capacitors Market Share (2018-2020)
- Figure 154. TOKO Film Capacitors Market Share (2018-2020)
- Figure 155. Taiyo yuden Film Capacitors Market Share (2018-2020)
- Figure 156. Elna Film Capacitors Market Share (2018-2020)
- Figure 157. FengHua Film Capacitors Market Share (2018-2020)
- Figure 158. Sunlord Film Capacitors Market Share (2018-2020)
- Figure 159. United Chemi-Con Film Capacitors Market Share (2018-2020)
- Figure 160. Illinois Capacitor Film Capacitors Market Share (2018-2020)
- Figure 161. Hitachi Film Capacitors Market Share (2018-2020)
- Figure 162. Barker Microfarads Film Capacitors Market Share (2018-2020)
- Figure 163. Cornell Dubilier Electronics Film Capacitors Market Share (2018-2020)
- Figure 164. Kemet Film Capacitors Market Share (2018-2020)
- Figure 165. LITEON Film Capacitors Market Share (2018-2020)
- Figure 166. Sumida Film Capacitors Market Share (2018-2020)



### I would like to order

Product name: Global Film Capacitors Market Growth 2020-2025

Product link: <a href="https://marketpublishers.com/r/G918C9E0264DEN.html">https://marketpublishers.com/r/G918C9E0264DEN.html</a>

Price: US\$ 3,660.00 (Single User License / Electronic Delivery)

If you want to order Corporate License or Hard Copy, please, contact our Customer

Service:

info@marketpublishers.com

# **Payment**

To pay by Credit Card (Visa, MasterCard, American Express, PayPal), please, click button on product page <a href="https://marketpublishers.com/r/G918C9E0264DEN.html">https://marketpublishers.com/r/G918C9E0264DEN.html</a>

To pay by Wire Transfer, please, fill in your contact details in the form below:

First name:	
Last name:	
Email:	
Company:	
Address:	
City:	
Zip code:	
Country:	
Tel:	
Fax:	
Your message:	
	**All fields are required
	Custumer signature

Please, note that by ordering from marketpublishers.com you are agreeing to our Terms & Conditions at <a href="https://marketpublishers.com/docs/terms.html">https://marketpublishers.com/docs/terms.html</a>

To place an order via fax simply print this form, fill in the information below and fax the completed form to +44 20 7900 3970