

Global Fiberglass Pools Market Growth 2024-2030

https://marketpublishers.com/r/G8670A280AC4EN.html

Date: June 2024

Pages: 112

Price: US\$ 3,660.00 (Single User License)

ID: G8670A280AC4EN

Abstracts

The report requires updating with new data and is sent in 48 hours after order is placed.

According to our LPI (LP Information) latest study, the global Fiberglass Pools market size was valued at US\$ million in 2023. With growing demand in downstream market, the Fiberglass Pools is forecast to a readjusted size of US\$ million by 2030 with a CAGR of % during review period.

The research report highlights the growth potential of the global Fiberglass Pools market. Fiberglass Pools are expected to show stable growth in the future market. However, product differentiation, reducing costs, and supply chain optimization remain crucial for the widespread adoption of Fiberglass Pools. Market players need to invest in research and development, forge strategic partnerships, and align their offerings with evolving consumer preferences to capitalize on the immense opportunities presented by the Fiberglass Pools market.

Fiberglass pools are in-mold, handcrafted pools that arrive at consumers' home ready to be installed in their yards. The fiberglass is created from millions of interwoven glass threads covered with a polyester resin. It's an incredibly sturdy material that's ideal for an in-ground pool.

Key Features:

The report on Fiberglass Pools market reflects various aspects and provide valuable insights into the industry.

Market Size and Growth: The research report provide an overview of the current size and growth of the Fiberglass Pools market. It may include historical data, market segmentation by Type (e.g., Area below 30 ?, Area 30? to 50?), and regional



breakdowns.

Market Drivers and Challenges: The report can identify and analyse the factors driving the growth of the Fiberglass Pools market, such as government regulations, environmental concerns, technological advancements, and changing consumer preferences. It can also highlight the challenges faced by the industry, including infrastructure limitations, range anxiety, and high upfront costs.

Competitive Landscape: The research report provides analysis of the competitive landscape within the Fiberglass Pools market. It includes profiles of key players, their market share, strategies, and product offerings. The report can also highlight emerging players and their potential impact on the market.

Technological Developments: The research report can delve into the latest technological developments in the Fiberglass Pools industry. This include advancements in Fiberglass Pools technology, Fiberglass Pools new entrants, Fiberglass Pools new investment, and other innovations that are shaping the future of Fiberglass Pools.

Downstream Procumbent Preference: The report can shed light on customer procumbent behaviour and adoption trends in the Fiberglass Pools market. It includes factors influencing customer 'purchasing decisions, preferences for Fiberglass Pools product.

Government Policies and Incentives: The research report analyse the impact of government policies and incentives on the Fiberglass Pools market. This may include an assessment of regulatory frameworks, subsidies, tax incentives, and other measures aimed at promoting Fiberglass Pools market. The report also evaluates the effectiveness of these policies in driving market growth.

Environmental Impact and Sustainability: The research report assess the environmental impact and sustainability aspects of the Fiberglass Pools market.

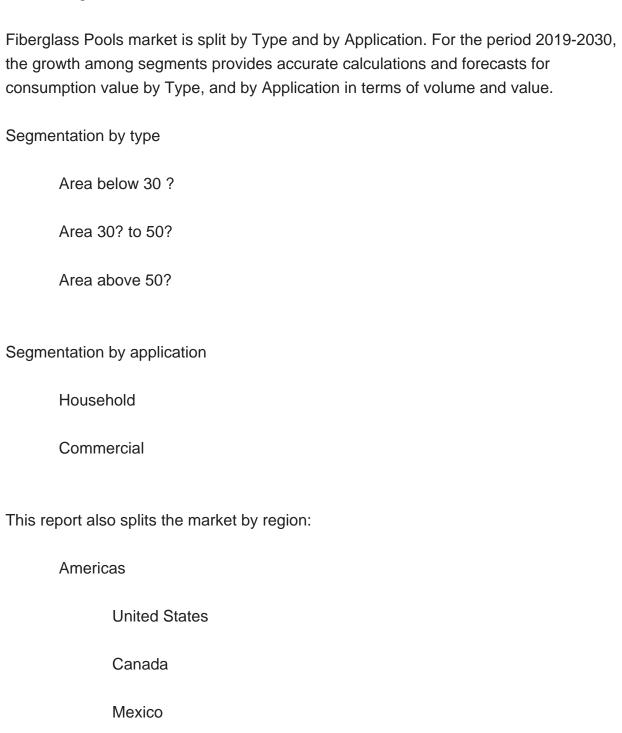
Market Forecasts and Future Outlook: Based on the analysis conducted, the research report provide market forecasts and outlook for the Fiberglass Pools industry. This includes projections of market size, growth rates, regional trends, and predictions on technological advancements and policy developments.

Recommendations and Opportunities: The report conclude with recommendations for



industry stakeholders, policymakers, and investors. It highlights potential opportunities for market players to capitalize on emerging trends, overcome challenges, and contribute to the growth and development of the Fiberglass Pools market.

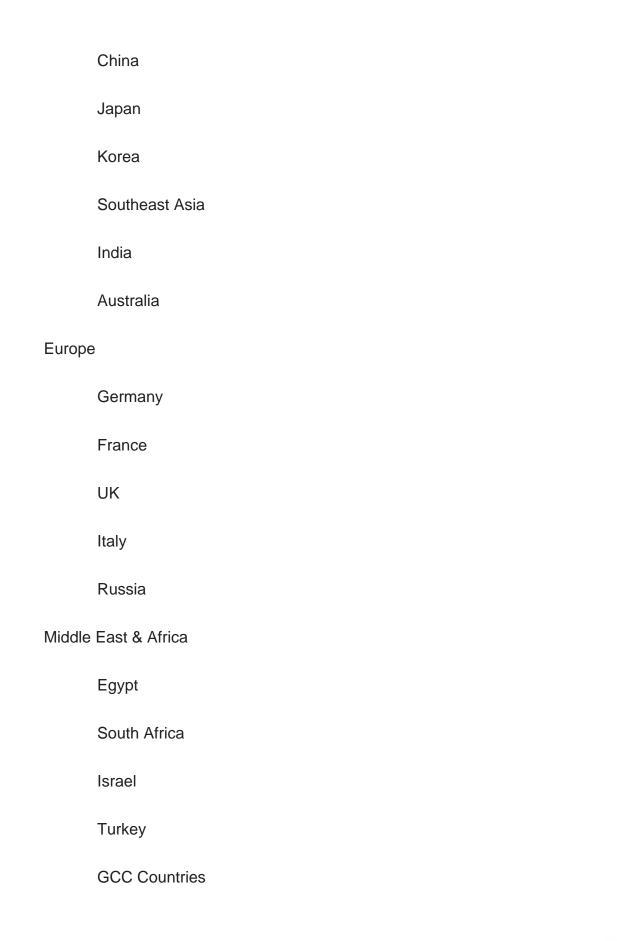
Market Segmentation:



Brazil

APAC

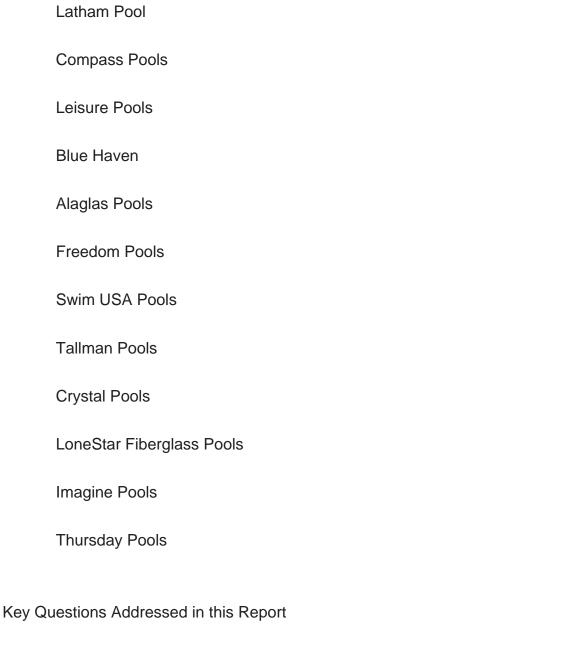




The below companies that are profiled have been selected based on inputs gathered



from primary experts and analyzing the company's coverage, product portfolio, its market penetration.



What is the 10-year outlook for the global Fiberglass Pools market?

What factors are driving Fiberglass Pools market growth, globally and by region?

Which technologies are poised for the fastest growth by market and region?

How do Fiberglass Pools market opportunities vary by end market size?

How does Fiberglass Pools break out type, application?



Contents

1 SCOPE OF THE REPORT

- 1.1 Market Introduction
- 1.2 Years Considered
- 1.3 Research Objectives
- 1.4 Market Research Methodology
- 1.5 Research Process and Data Source
- 1.6 Economic Indicators
- 1.7 Currency Considered
- 1.8 Market Estimation Caveats

2 EXECUTIVE SUMMARY

- 2.1 World Market Overview
 - 2.1.1 Global Fiberglass Pools Annual Sales 2019-2030
- 2.1.2 World Current & Future Analysis for Fiberglass Pools by Geographic Region, 2019, 2023 & 2030
- 2.1.3 World Current & Future Analysis for Fiberglass Pools by Country/Region, 2019, 2023 & 2030
- 2.2 Fiberglass Pools Segment by Type
 - 2.2.1 Area below 30 ?
 - 2.2.2 Area 30? to 50?
 - 2.2.3 Area above 50?
- 2.3 Fiberglass Pools Sales by Type
 - 2.3.1 Global Fiberglass Pools Sales Market Share by Type (2019-2024)
 - 2.3.2 Global Fiberglass Pools Revenue and Market Share by Type (2019-2024)
 - 2.3.3 Global Fiberglass Pools Sale Price by Type (2019-2024)
- 2.4 Fiberglass Pools Segment by Application
 - 2.4.1 Household
 - 2.4.2 Commercial
- 2.5 Fiberglass Pools Sales by Application
 - 2.5.1 Global Fiberglass Pools Sale Market Share by Application (2019-2024)
 - 2.5.2 Global Fiberglass Pools Revenue and Market Share by Application (2019-2024)
 - 2.5.3 Global Fiberglass Pools Sale Price by Application (2019-2024)

3 GLOBAL FIBERGLASS POOLS BY COMPANY



- 3.1 Global Fiberglass Pools Breakdown Data by Company
 - 3.1.1 Global Fiberglass Pools Annual Sales by Company (2019-2024)
 - 3.1.2 Global Fiberglass Pools Sales Market Share by Company (2019-2024)
- 3.2 Global Fiberglass Pools Annual Revenue by Company (2019-2024)
 - 3.2.1 Global Fiberglass Pools Revenue by Company (2019-2024)
 - 3.2.2 Global Fiberglass Pools Revenue Market Share by Company (2019-2024)
- 3.3 Global Fiberglass Pools Sale Price by Company
- 3.4 Key Manufacturers Fiberglass Pools Producing Area Distribution, Sales Area, Product Type
- 3.4.1 Key Manufacturers Fiberglass Pools Product Location Distribution
- 3.4.2 Players Fiberglass Pools Products Offered
- 3.5 Market Concentration Rate Analysis
 - 3.5.1 Competition Landscape Analysis
 - 3.5.2 Concentration Ratio (CR3, CR5 and CR10) & (2019-2024)
- 3.6 New Products and Potential Entrants
- 3.7 Mergers & Acquisitions, Expansion

4 WORLD HISTORIC REVIEW FOR FIBERGLASS POOLS BY GEOGRAPHIC REGION

- 4.1 World Historic Fiberglass Pools Market Size by Geographic Region (2019-2024)
- 4.1.1 Global Fiberglass Pools Annual Sales by Geographic Region (2019-2024)
- 4.1.2 Global Fiberglass Pools Annual Revenue by Geographic Region (2019-2024)
- 4.2 World Historic Fiberglass Pools Market Size by Country/Region (2019-2024)
 - 4.2.1 Global Fiberglass Pools Annual Sales by Country/Region (2019-2024)
- 4.2.2 Global Fiberglass Pools Annual Revenue by Country/Region (2019-2024)
- 4.3 Americas Fiberglass Pools Sales Growth
- 4.4 APAC Fiberglass Pools Sales Growth
- 4.5 Europe Fiberglass Pools Sales Growth
- 4.6 Middle East & Africa Fiberglass Pools Sales Growth

5 AMERICAS

- 5.1 Americas Fiberglass Pools Sales by Country
 - 5.1.1 Americas Fiberglass Pools Sales by Country (2019-2024)
 - 5.1.2 Americas Fiberglass Pools Revenue by Country (2019-2024)
- 5.2 Americas Fiberglass Pools Sales by Type
- 5.3 Americas Fiberglass Pools Sales by Application
- 5.4 United States



- 5.5 Canada
- 5.6 Mexico
- 5.7 Brazil

6 APAC

- 6.1 APAC Fiberglass Pools Sales by Region
 - 6.1.1 APAC Fiberglass Pools Sales by Region (2019-2024)
 - 6.1.2 APAC Fiberglass Pools Revenue by Region (2019-2024)
- 6.2 APAC Fiberglass Pools Sales by Type
- 6.3 APAC Fiberglass Pools Sales by Application
- 6.4 China
- 6.5 Japan
- 6.6 South Korea
- 6.7 Southeast Asia
- 6.8 India
- 6.9 Australia
- 6.10 China Taiwan

7 EUROPE

- 7.1 Europe Fiberglass Pools by Country
 - 7.1.1 Europe Fiberglass Pools Sales by Country (2019-2024)
- 7.1.2 Europe Fiberglass Pools Revenue by Country (2019-2024)
- 7.2 Europe Fiberglass Pools Sales by Type
- 7.3 Europe Fiberglass Pools Sales by Application
- 7.4 Germany
- 7.5 France
- 7.6 UK
- 7.7 Italy
- 7.8 Russia

8 MIDDLE EAST & AFRICA

- 8.1 Middle East & Africa Fiberglass Pools by Country
 - 8.1.1 Middle East & Africa Fiberglass Pools Sales by Country (2019-2024)
 - 8.1.2 Middle East & Africa Fiberglass Pools Revenue by Country (2019-2024)
- 8.2 Middle East & Africa Fiberglass Pools Sales by Type
- 8.3 Middle East & Africa Fiberglass Pools Sales by Application



- 8.4 Egypt
- 8.5 South Africa
- 8.6 Israel
- 8.7 Turkey
- 8.8 GCC Countries

9 MARKET DRIVERS, CHALLENGES AND TRENDS

- 9.1 Market Drivers & Growth Opportunities
- 9.2 Market Challenges & Risks
- 9.3 Industry Trends

10 MANUFACTURING COST STRUCTURE ANALYSIS

- 10.1 Raw Material and Suppliers
- 10.2 Manufacturing Cost Structure Analysis of Fiberglass Pools
- 10.3 Manufacturing Process Analysis of Fiberglass Pools
- 10.4 Industry Chain Structure of Fiberglass Pools

11 MARKETING, DISTRIBUTORS AND CUSTOMER

- 11.1 Sales Channel
 - 11.1.1 Direct Channels
 - 11.1.2 Indirect Channels
- 11.2 Fiberglass Pools Distributors
- 11.3 Fiberglass Pools Customer

12 WORLD FORECAST REVIEW FOR FIBERGLASS POOLS BY GEOGRAPHIC REGION

- 12.1 Global Fiberglass Pools Market Size Forecast by Region
 - 12.1.1 Global Fiberglass Pools Forecast by Region (2025-2030)
- 12.1.2 Global Fiberglass Pools Annual Revenue Forecast by Region (2025-2030)
- 12.2 Americas Forecast by Country
- 12.3 APAC Forecast by Region
- 12.4 Europe Forecast by Country
- 12.5 Middle East & Africa Forecast by Country
- 12.6 Global Fiberglass Pools Forecast by Type
- 12.7 Global Fiberglass Pools Forecast by Application



13 KEY PLAYERS ANALYSIS

- 13.1 Latham Pool
 - 13.1.1 Latham Pool Company Information
 - 13.1.2 Latham Pool Fiberglass Pools Product Portfolios and Specifications
- 13.1.3 Latham Pool Fiberglass Pools Sales, Revenue, Price and Gross Margin (2019-2024)
 - 13.1.4 Latham Pool Main Business Overview
 - 13.1.5 Latham Pool Latest Developments
- 13.2 Compass Pools
- 13.2.1 Compass Pools Company Information
- 13.2.2 Compass Pools Fiberglass Pools Product Portfolios and Specifications
- 13.2.3 Compass Pools Fiberglass Pools Sales, Revenue, Price and Gross Margin (2019-2024)
- 13.2.4 Compass Pools Main Business Overview
- 13.2.5 Compass Pools Latest Developments
- 13.3 Leisure Pools
 - 13.3.1 Leisure Pools Company Information
 - 13.3.2 Leisure Pools Fiberglass Pools Product Portfolios and Specifications
- 13.3.3 Leisure Pools Fiberglass Pools Sales, Revenue, Price and Gross Margin (2019-2024)
 - 13.3.4 Leisure Pools Main Business Overview
 - 13.3.5 Leisure Pools Latest Developments
- 13.4 Blue Haven
 - 13.4.1 Blue Haven Company Information
 - 13.4.2 Blue Haven Fiberglass Pools Product Portfolios and Specifications
- 13.4.3 Blue Haven Fiberglass Pools Sales, Revenue, Price and Gross Margin (2019-2024)
 - 13.4.4 Blue Haven Main Business Overview
 - 13.4.5 Blue Haven Latest Developments
- 13.5 Alaglas Pools
 - 13.5.1 Alaglas Pools Company Information
 - 13.5.2 Alaglas Pools Fiberglass Pools Product Portfolios and Specifications
- 13.5.3 Alaglas Pools Fiberglass Pools Sales, Revenue, Price and Gross Margin (2019-2024)
 - 13.5.4 Alaglas Pools Main Business Overview
 - 13.5.5 Alaglas Pools Latest Developments
- 13.6 Freedom Pools



- 13.6.1 Freedom Pools Company Information
- 13.6.2 Freedom Pools Fiberglass Pools Product Portfolios and Specifications
- 13.6.3 Freedom Pools Fiberglass Pools Sales, Revenue, Price and Gross Margin (2019-2024)
 - 13.6.4 Freedom Pools Main Business Overview
 - 13.6.5 Freedom Pools Latest Developments
- 13.7 Swim USA Pools
 - 13.7.1 Swim USA Pools Company Information
 - 13.7.2 Swim USA Pools Fiberglass Pools Product Portfolios and Specifications
- 13.7.3 Swim USA Pools Fiberglass Pools Sales, Revenue, Price and Gross Margin (2019-2024)
 - 13.7.4 Swim USA Pools Main Business Overview
- 13.7.5 Swim USA Pools Latest Developments
- 13.8 Tallman Pools
 - 13.8.1 Tallman Pools Company Information
 - 13.8.2 Tallman Pools Fiberglass Pools Product Portfolios and Specifications
- 13.8.3 Tallman Pools Fiberglass Pools Sales, Revenue, Price and Gross Margin (2019-2024)
 - 13.8.4 Tallman Pools Main Business Overview
 - 13.8.5 Tallman Pools Latest Developments
- 13.9 Crystal Pools
 - 13.9.1 Crystal Pools Company Information
 - 13.9.2 Crystal Pools Fiberglass Pools Product Portfolios and Specifications
- 13.9.3 Crystal Pools Fiberglass Pools Sales, Revenue, Price and Gross Margin (2019-2024)
 - 13.9.4 Crystal Pools Main Business Overview
 - 13.9.5 Crystal Pools Latest Developments
- 13.10 LoneStar Fiberglass Pools
 - 13.10.1 LoneStar Fiberglass Pools Company Information
- 13.10.2 LoneStar Fiberglass Pools Fiberglass Pools Product Portfolios and Specifications
- 13.10.3 LoneStar Fiberglass Pools Fiberglass Pools Sales, Revenue, Price and Gross Margin (2019-2024)
 - 13.10.4 LoneStar Fiberglass Pools Main Business Overview
 - 13.10.5 LoneStar Fiberglass Pools Latest Developments
- 13.11 Imagine Pools
 - 13.11.1 Imagine Pools Company Information
 - 13.11.2 Imagine Pools Fiberglass Pools Product Portfolios and Specifications
- 13.11.3 Imagine Pools Fiberglass Pools Sales, Revenue, Price and Gross Margin



(2019-2024)

- 13.11.4 Imagine Pools Main Business Overview
- 13.11.5 Imagine Pools Latest Developments
- 13.12 Thursday Pools
 - 13.12.1 Thursday Pools Company Information
 - 13.12.2 Thursday Pools Fiberglass Pools Product Portfolios and Specifications
- 13.12.3 Thursday Pools Fiberglass Pools Sales, Revenue, Price and Gross Margin (2019-2024)
 - 13.12.4 Thursday Pools Main Business Overview
 - 13.12.5 Thursday Pools Latest Developments

14 RESEARCH FINDINGS AND CONCLUSION



List Of Tables

LIST OF TABLES

- Table 1. Fiberglass Pools Annual Sales CAGR by Geographic Region (2019, 2023 &
- 2030) & (\$ millions)
- Table 2. Fiberglass Pools Annual Sales CAGR by Country/Region (2019, 2023 & 2030) & (\$ millions)
- Table 3. Major Players of Area below 30 ?
- Table 4. Major Players of Area 30? to 50?
- Table 5. Major Players of Area above 50?
- Table 6. Global Fiberglass Pools Sales by Type (2019-2024) & (Units)
- Table 7. Global Fiberglass Pools Sales Market Share by Type (2019-2024)
- Table 8. Global Fiberglass Pools Revenue by Type (2019-2024) & (\$ million)
- Table 9. Global Fiberglass Pools Revenue Market Share by Type (2019-2024)
- Table 10. Global Fiberglass Pools Sale Price by Type (2019-2024) & (US\$/Unit)
- Table 11. Global Fiberglass Pools Sales by Application (2019-2024) & (Units)
- Table 12. Global Fiberglass Pools Sales Market Share by Application (2019-2024)
- Table 13. Global Fiberglass Pools Revenue by Application (2019-2024)
- Table 14. Global Fiberglass Pools Revenue Market Share by Application (2019-2024)
- Table 15. Global Fiberglass Pools Sale Price by Application (2019-2024) & (US\$/Unit)
- Table 16. Global Fiberglass Pools Sales by Company (2019-2024) & (Units)
- Table 17. Global Fiberglass Pools Sales Market Share by Company (2019-2024)
- Table 18. Global Fiberglass Pools Revenue by Company (2019-2024) (\$ Millions)
- Table 19. Global Fiberglass Pools Revenue Market Share by Company (2019-2024)
- Table 20. Global Fiberglass Pools Sale Price by Company (2019-2024) & (US\$/Unit)
- Table 21. Key Manufacturers Fiberglass Pools Producing Area Distribution and Sales Area
- Table 22. Players Fiberglass Pools Products Offered
- Table 23. Fiberglass Pools Concentration Ratio (CR3, CR5 and CR10) & (2019-2024)
- Table 24. New Products and Potential Entrants
- Table 25. Mergers & Acquisitions, Expansion
- Table 26. Global Fiberglass Pools Sales by Geographic Region (2019-2024) & (Units)
- Table 27. Global Fiberglass Pools Sales Market Share Geographic Region (2019-2024)
- Table 28. Global Fiberglass Pools Revenue by Geographic Region (2019-2024) & (\$ millions)
- Table 29. Global Fiberglass Pools Revenue Market Share by Geographic Region (2019-2024)
- Table 30. Global Fiberglass Pools Sales by Country/Region (2019-2024) & (Units)



- Table 31. Global Fiberglass Pools Sales Market Share by Country/Region (2019-2024)
- Table 32. Global Fiberglass Pools Revenue by Country/Region (2019-2024) & (\$ millions)
- Table 33. Global Fiberglass Pools Revenue Market Share by Country/Region (2019-2024)
- Table 34. Americas Fiberglass Pools Sales by Country (2019-2024) & (Units)
- Table 35. Americas Fiberglass Pools Sales Market Share by Country (2019-2024)
- Table 36. Americas Fiberglass Pools Revenue by Country (2019-2024) & (\$ Millions)
- Table 37. Americas Fiberglass Pools Revenue Market Share by Country (2019-2024)
- Table 38. Americas Fiberglass Pools Sales by Type (2019-2024) & (Units)
- Table 39. Americas Fiberglass Pools Sales by Application (2019-2024) & (Units)
- Table 40. APAC Fiberglass Pools Sales by Region (2019-2024) & (Units)
- Table 41. APAC Fiberglass Pools Sales Market Share by Region (2019-2024)
- Table 42. APAC Fiberglass Pools Revenue by Region (2019-2024) & (\$ Millions)
- Table 43. APAC Fiberglass Pools Revenue Market Share by Region (2019-2024)
- Table 44. APAC Fiberglass Pools Sales by Type (2019-2024) & (Units)
- Table 45. APAC Fiberglass Pools Sales by Application (2019-2024) & (Units)
- Table 46. Europe Fiberglass Pools Sales by Country (2019-2024) & (Units)
- Table 47. Europe Fiberglass Pools Sales Market Share by Country (2019-2024)
- Table 48. Europe Fiberglass Pools Revenue by Country (2019-2024) & (\$ Millions)
- Table 49. Europe Fiberglass Pools Revenue Market Share by Country (2019-2024)
- Table 50. Europe Fiberglass Pools Sales by Type (2019-2024) & (Units)
- Table 51. Europe Fiberglass Pools Sales by Application (2019-2024) & (Units)
- Table 52. Middle East & Africa Fiberglass Pools Sales by Country (2019-2024) & (Units)
- Table 53. Middle East & Africa Fiberglass Pools Sales Market Share by Country (2019-2024)
- Table 54. Middle East & Africa Fiberglass Pools Revenue by Country (2019-2024) & (\$ Millions)
- Table 55. Middle East & Africa Fiberglass Pools Revenue Market Share by Country (2019-2024)
- Table 56. Middle East & Africa Fiberglass Pools Sales by Type (2019-2024) & (Units)
- Table 57. Middle East & Africa Fiberglass Pools Sales by Application (2019-2024) & (Units)
- Table 58. Key Market Drivers & Growth Opportunities of Fiberglass Pools
- Table 59. Key Market Challenges & Risks of Fiberglass Pools
- Table 60. Key Industry Trends of Fiberglass Pools
- Table 61. Fiberglass Pools Raw Material
- Table 62. Key Suppliers of Raw Materials
- Table 63. Fiberglass Pools Distributors List



- Table 64. Fiberglass Pools Customer List
- Table 65. Global Fiberglass Pools Sales Forecast by Region (2025-2030) & (Units)
- Table 66. Global Fiberglass Pools Revenue Forecast by Region (2025-2030) & (\$ millions)
- Table 67. Americas Fiberglass Pools Sales Forecast by Country (2025-2030) & (Units)
- Table 68. Americas Fiberglass Pools Revenue Forecast by Country (2025-2030) & (\$ millions)
- Table 69. APAC Fiberglass Pools Sales Forecast by Region (2025-2030) & (Units)
- Table 70. APAC Fiberglass Pools Revenue Forecast by Region (2025-2030) & (\$ millions)
- Table 71. Europe Fiberglass Pools Sales Forecast by Country (2025-2030) & (Units)
- Table 72. Europe Fiberglass Pools Revenue Forecast by Country (2025-2030) & (\$ millions)
- Table 73. Middle East & Africa Fiberglass Pools Sales Forecast by Country (2025-2030) & (Units)
- Table 74. Middle East & Africa Fiberglass Pools Revenue Forecast by Country (2025-2030) & (\$ millions)
- Table 75. Global Fiberglass Pools Sales Forecast by Type (2025-2030) & (Units)
- Table 76. Global Fiberglass Pools Revenue Forecast by Type (2025-2030) & (\$ Millions)
- Table 77. Global Fiberglass Pools Sales Forecast by Application (2025-2030) & (Units)
- Table 78. Global Fiberglass Pools Revenue Forecast by Application (2025-2030) & (\$ Millions)
- Table 79. Latham Pool Basic Information, Fiberglass Pools Manufacturing Base, Sales Area and Its Competitors
- Table 80. Latham Pool Fiberglass Pools Product Portfolios and Specifications
- Table 81. Latham Pool Fiberglass Pools Sales (Units), Revenue (\$ Million), Price (US\$/Unit) and Gross Margin (2019-2024)
- Table 82. Latham Pool Main Business
- Table 83. Latham Pool Latest Developments
- Table 84. Compass Pools Basic Information, Fiberglass Pools Manufacturing Base, Sales Area and Its Competitors
- Table 85. Compass Pools Fiberglass Pools Product Portfolios and Specifications
- Table 86. Compass Pools Fiberglass Pools Sales (Units), Revenue (\$ Million), Price (US\$/Unit) and Gross Margin (2019-2024)
- Table 87. Compass Pools Main Business
- Table 88. Compass Pools Latest Developments
- Table 89. Leisure Pools Basic Information, Fiberglass Pools Manufacturing Base, Sales Area and Its Competitors



Table 90. Leisure Pools Fiberglass Pools Product Portfolios and Specifications

Table 91. Leisure Pools Fiberglass Pools Sales (Units), Revenue (\$ Million), Price (US\$/Unit) and Gross Margin (2019-2024)

Table 92. Leisure Pools Main Business

Table 93. Leisure Pools Latest Developments

Table 94. Blue Haven Basic Information, Fiberglass Pools Manufacturing Base, Sales Area and Its Competitors

Table 95. Blue Haven Fiberglass Pools Product Portfolios and Specifications

Table 96. Blue Haven Fiberglass Pools Sales (Units), Revenue (\$ Million), Price (US\$/Unit) and Gross Margin (2019-2024)

Table 97. Blue Haven Main Business

Table 98. Blue Haven Latest Developments

Table 99. Alaglas Pools Basic Information, Fiberglass Pools Manufacturing Base, Sales Area and Its Competitors

Table 100. Alaglas Pools Fiberglass Pools Product Portfolios and Specifications

Table 101. Alaglas Pools Fiberglass Pools Sales (Units), Revenue (\$ Million), Price (US\$/Unit) and Gross Margin (2019-2024)

Table 102. Alaglas Pools Main Business

Table 103. Alaglas Pools Latest Developments

Table 104. Freedom Pools Basic Information, Fiberglass Pools Manufacturing Base,

Sales Area and Its Competitors

Table 105. Freedom Pools Fiberglass Pools Product Portfolios and Specifications

Table 106. Freedom Pools Fiberglass Pools Sales (Units), Revenue (\$ Million), Price (US\$/Unit) and Gross Margin (2019-2024)

Table 107. Freedom Pools Main Business

Table 108. Freedom Pools Latest Developments

Table 109. Swim USA Pools Basic Information, Fiberglass Pools Manufacturing Base,

Sales Area and Its Competitors

Table 110. Swim USA Pools Fiberglass Pools Product Portfolios and Specifications

Table 111. Swim USA Pools Fiberglass Pools Sales (Units), Revenue (\$ Million), Price

(US\$/Unit) and Gross Margin (2019-2024)

Table 112. Swim USA Pools Main Business

Table 113. Swim USA Pools Latest Developments

Table 114. Tallman Pools Basic Information, Fiberglass Pools Manufacturing Base,

Sales Area and Its Competitors

Table 115. Tallman Pools Fiberglass Pools Product Portfolios and Specifications

Table 116. Tallman Pools Fiberglass Pools Sales (Units), Revenue (\$ Million), Price

(US\$/Unit) and Gross Margin (2019-2024)

Table 117. Tallman Pools Main Business



Table 118. Tallman Pools Latest Developments

Table 119. Crystal Pools Basic Information, Fiberglass Pools Manufacturing Base,

Sales Area and Its Competitors

Table 120. Crystal Pools Fiberglass Pools Product Portfolios and Specifications

Table 121. Crystal Pools Fiberglass Pools Sales (Units), Revenue (\$ Million), Price

(US\$/Unit) and Gross Margin (2019-2024)

Table 122. Crystal Pools Main Business

Table 123. Crystal Pools Latest Developments

Table 124. LoneStar Fiberglass Pools Basic Information, Fiberglass Pools

Manufacturing Base, Sales Area and Its Competitors

Table 125. LoneStar Fiberglass Pools Fiberglass Pools Product Portfolios and

Specifications

Table 126. LoneStar Fiberglass Pools Fiberglass Pools Sales (Units), Revenue (\$

Million), Price (US\$/Unit) and Gross Margin (2019-2024)

Table 127. LoneStar Fiberglass Pools Main Business

Table 128. LoneStar Fiberglass Pools Latest Developments

Table 129. Imagine Pools Basic Information, Fiberglass Pools Manufacturing Base,

Sales Area and Its Competitors

Table 130. Imagine Pools Fiberglass Pools Product Portfolios and Specifications

Table 131. Imagine Pools Fiberglass Pools Sales (Units), Revenue (\$ Million), Price

(US\$/Unit) and Gross Margin (2019-2024)

Table 132. Imagine Pools Main Business

Table 133. Imagine Pools Latest Developments

Table 134. Thursday Pools Basic Information, Fiberglass Pools Manufacturing Base,

Sales Area and Its Competitors

Table 135. Thursday Pools Fiberglass Pools Product Portfolios and Specifications

Table 136. Thursday Pools Fiberglass Pools Sales (Units), Revenue (\$ Million), Price

(US\$/Unit) and Gross Margin (2019-2024)

Table 137. Thursday Pools Main Business

Table 138. Thursday Pools Latest Developments



List Of Figures

LIST OF FIGURES

- Figure 1. Picture of Fiberglass Pools
- Figure 2. Fiberglass Pools Report Years Considered
- Figure 3. Research Objectives
- Figure 4. Research Methodology
- Figure 5. Research Process and Data Source
- Figure 6. Global Fiberglass Pools Sales Growth Rate 2019-2030 (Units)
- Figure 7. Global Fiberglass Pools Revenue Growth Rate 2019-2030 (\$ Millions)
- Figure 8. Fiberglass Pools Sales by Region (2019, 2023 & 2030) & (\$ Millions)
- Figure 9. Product Picture of Area below 30?
- Figure 10. Product Picture of Area 30? to 50?
- Figure 11. Product Picture of Area above 50?
- Figure 12. Global Fiberglass Pools Sales Market Share by Type in 2023
- Figure 13. Global Fiberglass Pools Revenue Market Share by Type (2019-2024)
- Figure 14. Fiberglass Pools Consumed in Household
- Figure 15. Global Fiberglass Pools Market: Household (2019-2024) & (Units)
- Figure 16. Fiberglass Pools Consumed in Commercial
- Figure 17. Global Fiberglass Pools Market: Commercial (2019-2024) & (Units)
- Figure 18. Global Fiberglass Pools Sales Market Share by Application (2023)
- Figure 19. Global Fiberglass Pools Revenue Market Share by Application in 2023
- Figure 20. Fiberglass Pools Sales Market by Company in 2023 (Units)
- Figure 21. Global Fiberglass Pools Sales Market Share by Company in 2023
- Figure 22. Fiberglass Pools Revenue Market by Company in 2023 (\$ Million)
- Figure 23. Global Fiberglass Pools Revenue Market Share by Company in 2023
- Figure 24. Global Fiberglass Pools Sales Market Share by Geographic Region (2019-2024)
- Figure 25. Global Fiberglass Pools Revenue Market Share by Geographic Region in 2023
- Figure 26. Americas Fiberglass Pools Sales 2019-2024 (Units)
- Figure 27. Americas Fiberglass Pools Revenue 2019-2024 (\$ Millions)
- Figure 28. APAC Fiberglass Pools Sales 2019-2024 (Units)
- Figure 29. APAC Fiberglass Pools Revenue 2019-2024 (\$ Millions)
- Figure 30. Europe Fiberglass Pools Sales 2019-2024 (Units)
- Figure 31. Europe Fiberglass Pools Revenue 2019-2024 (\$ Millions)
- Figure 32. Middle East & Africa Fiberglass Pools Sales 2019-2024 (Units)
- Figure 33. Middle East & Africa Fiberglass Pools Revenue 2019-2024 (\$ Millions)



- Figure 34. Americas Fiberglass Pools Sales Market Share by Country in 2023
- Figure 35. Americas Fiberglass Pools Revenue Market Share by Country in 2023
- Figure 36. Americas Fiberglass Pools Sales Market Share by Type (2019-2024)
- Figure 37. Americas Fiberglass Pools Sales Market Share by Application (2019-2024)
- Figure 38. United States Fiberglass Pools Revenue Growth 2019-2024 (\$ Millions)
- Figure 39. Canada Fiberglass Pools Revenue Growth 2019-2024 (\$ Millions)
- Figure 40. Mexico Fiberglass Pools Revenue Growth 2019-2024 (\$ Millions)
- Figure 41. Brazil Fiberglass Pools Revenue Growth 2019-2024 (\$ Millions)
- Figure 42. APAC Fiberglass Pools Sales Market Share by Region in 2023
- Figure 43. APAC Fiberglass Pools Revenue Market Share by Regions in 2023
- Figure 44. APAC Fiberglass Pools Sales Market Share by Type (2019-2024)
- Figure 45. APAC Fiberglass Pools Sales Market Share by Application (2019-2024)
- Figure 46. China Fiberglass Pools Revenue Growth 2019-2024 (\$ Millions)
- Figure 47. Japan Fiberglass Pools Revenue Growth 2019-2024 (\$ Millions)
- Figure 48. South Korea Fiberglass Pools Revenue Growth 2019-2024 (\$ Millions)
- Figure 49. Southeast Asia Fiberglass Pools Revenue Growth 2019-2024 (\$ Millions)
- Figure 50. India Fiberglass Pools Revenue Growth 2019-2024 (\$ Millions)
- Figure 51. Australia Fiberglass Pools Revenue Growth 2019-2024 (\$ Millions)
- Figure 52. China Taiwan Fiberglass Pools Revenue Growth 2019-2024 (\$ Millions)
- Figure 53. Europe Fiberglass Pools Sales Market Share by Country in 2023
- Figure 54. Europe Fiberglass Pools Revenue Market Share by Country in 2023
- Figure 55. Europe Fiberglass Pools Sales Market Share by Type (2019-2024)
- Figure 56. Europe Fiberglass Pools Sales Market Share by Application (2019-2024)
- Figure 57. Germany Fiberglass Pools Revenue Growth 2019-2024 (\$ Millions)
- Figure 58. France Fiberglass Pools Revenue Growth 2019-2024 (\$ Millions)
- Figure 59. UK Fiberglass Pools Revenue Growth 2019-2024 (\$ Millions)
- Figure 60. Italy Fiberglass Pools Revenue Growth 2019-2024 (\$ Millions)
- Figure 61. Russia Fiberglass Pools Revenue Growth 2019-2024 (\$ Millions)
- Figure 62. Middle East & Africa Fiberglass Pools Sales Market Share by Country in 2023
- Figure 63. Middle East & Africa Fiberglass Pools Revenue Market Share by Country in 2023
- Figure 64. Middle East & Africa Fiberglass Pools Sales Market Share by Type (2019-2024)
- Figure 65. Middle East & Africa Fiberglass Pools Sales Market Share by Application (2019-2024)
- Figure 66. Egypt Fiberglass Pools Revenue Growth 2019-2024 (\$ Millions)
- Figure 67. South Africa Fiberglass Pools Revenue Growth 2019-2024 (\$ Millions)
- Figure 68. Israel Fiberglass Pools Revenue Growth 2019-2024 (\$ Millions)



- Figure 69. Turkey Fiberglass Pools Revenue Growth 2019-2024 (\$ Millions)
- Figure 70. GCC Country Fiberglass Pools Revenue Growth 2019-2024 (\$ Millions)
- Figure 71. Manufacturing Cost Structure Analysis of Fiberglass Pools in 2023
- Figure 72. Manufacturing Process Analysis of Fiberglass Pools
- Figure 73. Industry Chain Structure of Fiberglass Pools
- Figure 74. Channels of Distribution
- Figure 75. Global Fiberglass Pools Sales Market Forecast by Region (2025-2030)
- Figure 76. Global Fiberglass Pools Revenue Market Share Forecast by Region (2025-2030)
- Figure 77. Global Fiberglass Pools Sales Market Share Forecast by Type (2025-2030)
- Figure 78. Global Fiberglass Pools Revenue Market Share Forecast by Type (2025-2030)
- Figure 79. Global Fiberglass Pools Sales Market Share Forecast by Application (2025-2030)
- Figure 80. Global Fiberglass Pools Revenue Market Share Forecast by Application (2025-2030)



I would like to order

Product name: Global Fiberglass Pools Market Growth 2024-2030

Product link: https://marketpublishers.com/r/G8670A280AC4EN.html

Price: US\$ 3,660.00 (Single User License / Electronic Delivery)

If you want to order Corporate License or Hard Copy, please, contact our Customer

Service:

info@marketpublishers.com

Payment

First name: Last name:

To pay by Credit Card (Visa, MasterCard, American Express, PayPal), please, click button on product page https://marketpublishers.com/r/G8670A280AC4EN.html

To pay by Wire Transfer, please, fill in your contact details in the form below:

Email:	
Company:	
Address:	
City:	
Zip code:	
Country:	
Tel:	
Fax:	
Your message:	
	**All fields are required
	Custumer signature

Please, note that by ordering from marketpublishers.com you are agreeing to our Terms & Conditions at https://marketpublishers.com/docs/terms.html

To place an order via fax simply print this form, fill in the information below and fax the completed form to +44 20 7900 3970