

Global Fenoprofen Calcium Market Growth 2024-2030

https://marketpublishers.com/r/GC4B98EC7012EN.html

Date: June 2024

Pages: 112

Price: US\$ 3,660.00 (Single User License)

ID: GC4B98EC7012EN

Abstracts

The report requires updating with new data and is sent in 48 hours after order is placed.

According to our LPI (LP Information) latest study, the global Fenoprofen Calcium market size was valued at US\$ million in 2023. With growing demand in downstream market, the Fenoprofen Calcium is forecast to a readjusted size of US\$ million by 2030 with a CAGR of % during review period.

The research report highlights the growth potential of the global Fenoprofen Calcium market. Fenoprofen Calcium are expected to show stable growth in the future market. However, product differentiation, reducing costs, and supply chain optimization remain crucial for the widespread adoption of Fenoprofen Calcium. Market players need to invest in research and development, forge strategic partnerships, and align their offerings with evolving consumer preferences to capitalize on the immense opportunities presented by the Fenoprofen Calcium market.

Fenoprofen calcium is a nonsteroidal, anti-inflammatory antiarthritic agent. Fenoprofen calcium also possesses analgesic and antipyretic activities. Fenoprofen calcium is revealed for relief of mild to moderate pain in adults and for relief of the signs and symptoms of rheumatoid arthritis and osteoarthritis.

Key Features:

The report on Fenoprofen Calcium market reflects various aspects and provide valuable insights into the industry.

Market Size and Growth: The research report provide an overview of the current size and growth of the Fenoprofen Calcium market. It may include historical data, market segmentation by Type (e.g., Min Purity Less Than 98%, Min Purity 98%-99%), and



regional breakdowns.

Market Drivers and Challenges: The report can identify and analyse the factors driving the growth of the Fenoprofen Calcium market, such as government regulations, environmental concerns, technological advancements, and changing consumer preferences. It can also highlight the challenges faced by the industry, including infrastructure limitations, range anxiety, and high upfront costs.

Competitive Landscape: The research report provides analysis of the competitive landscape within the Fenoprofen Calcium market. It includes profiles of key players, their market share, strategies, and product offerings. The report can also highlight emerging players and their potential impact on the market.

Technological Developments: The research report can delve into the latest technological developments in the Fenoprofen Calcium industry. This include advancements in Fenoprofen Calcium technology, Fenoprofen Calcium new entrants, Fenoprofen Calcium new investment, and other innovations that are shaping the future of Fenoprofen Calcium.

Downstream Procumbent Preference: The report can shed light on customer procumbent behaviour and adoption trends in the Fenoprofen Calcium market. It includes factors influencing customer ' purchasing decisions, preferences for Fenoprofen Calcium product.

Government Policies and Incentives: The research report analyse the impact of government policies and incentives on the Fenoprofen Calcium market. This may include an assessment of regulatory frameworks, subsidies, tax incentives, and other measures aimed at promoting Fenoprofen Calcium market. The report also evaluates the effectiveness of these policies in driving market growth.

Environmental Impact and Sustainability: The research report assess the environmental impact and sustainability aspects of the Fenoprofen Calcium market.

Market Forecasts and Future Outlook: Based on the analysis conducted, the research report provide market forecasts and outlook for the Fenoprofen Calcium industry. This includes projections of market size, growth rates, regional trends, and predictions on technological advancements and policy developments.

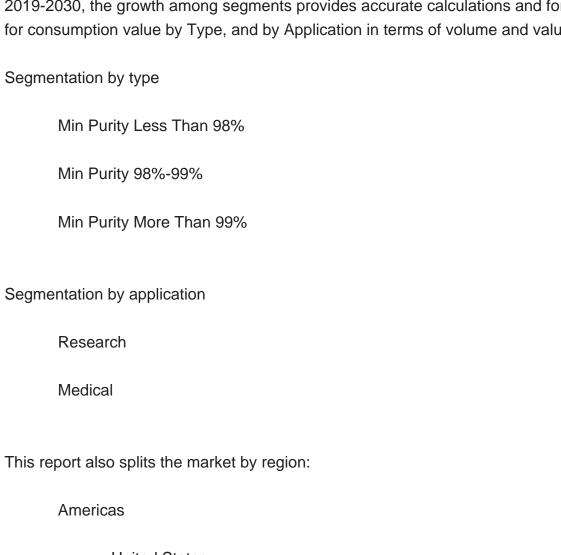
Recommendations and Opportunities: The report conclude with recommendations for



industry stakeholders, policymakers, and investors. It highlights potential opportunities for market players to capitalize on emerging trends, overcome challenges, and contribute to the growth and development of the Fenoprofen Calcium market.

Market Segmentation:

Fenoprofen Calcium market is split by Type and by Application. For the period 2019-2030, the growth among segments provides accurate calculations and forecasts for consumption value by Type, and by Application in terms of volume and value.



United States

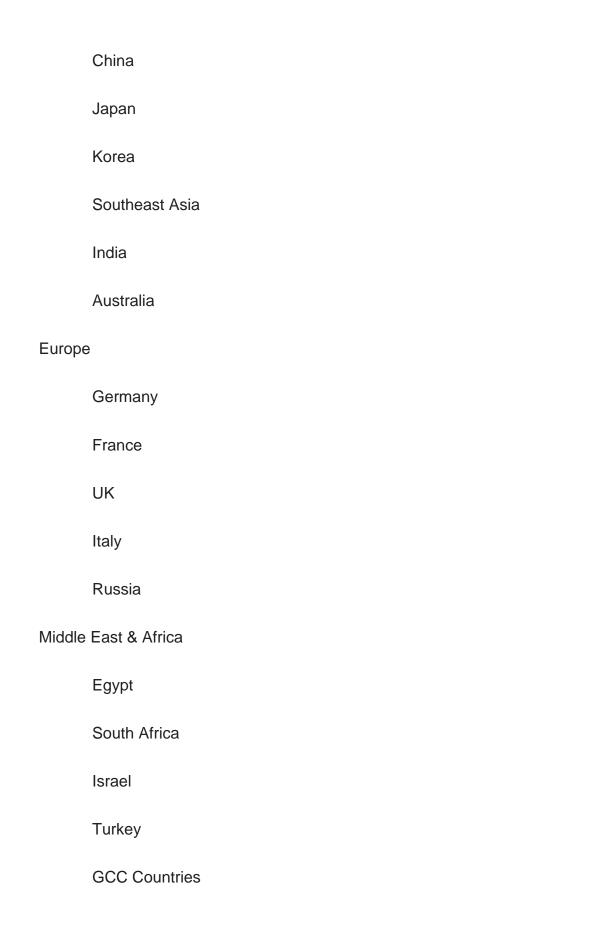
Canada

Mexico

Brazil

APAC

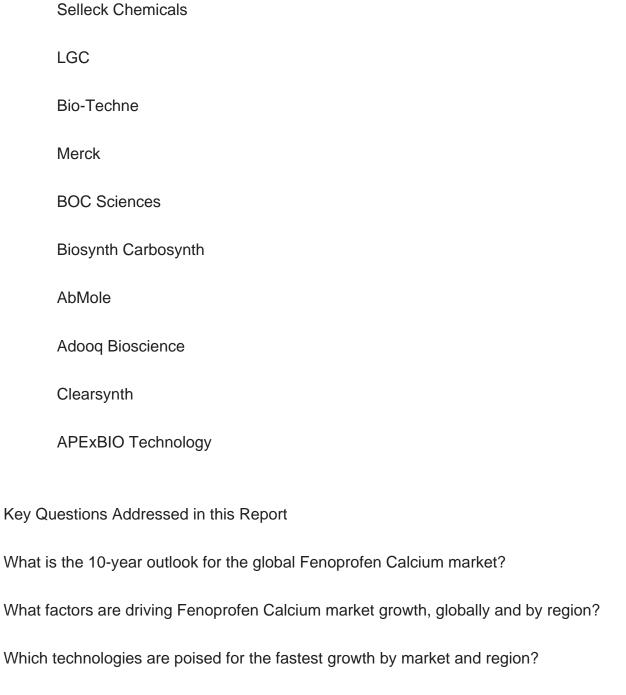




The below companies that are profiled have been selected based on inputs gathered



from primary experts and analyzing the company's coverage, product portfolio, its market penetration.



How do Fenoprofen Calcium market opportunities vary by end market size?

How does Fenoprofen Calcium break out type, application?



Contents

1 SCOPE OF THE REPORT

- 1.1 Market Introduction
- 1.2 Years Considered
- 1.3 Research Objectives
- 1.4 Market Research Methodology
- 1.5 Research Process and Data Source
- 1.6 Economic Indicators
- 1.7 Currency Considered
- 1.8 Market Estimation Caveats

2 EXECUTIVE SUMMARY

- 2.1 World Market Overview
- 2.1.1 Global Fenoprofen Calcium Annual Sales 2019-2030
- 2.1.2 World Current & Future Analysis for Fenoprofen Calcium by Geographic Region, 2019, 2023 & 2030
- 2.1.3 World Current & Future Analysis for Fenoprofen Calcium by Country/Region, 2019, 2023 & 2030
- 2.2 Fenoprofen Calcium Segment by Type
 - 2.2.1 Min Purity Less Than 98%
 - 2.2.2 Min Purity 98%-99%
 - 2.2.3 Min Purity More Than 99%
- 2.3 Fenoprofen Calcium Sales by Type
 - 2.3.1 Global Fenoprofen Calcium Sales Market Share by Type (2019-2024)
 - 2.3.2 Global Fenoprofen Calcium Revenue and Market Share by Type (2019-2024)
 - 2.3.3 Global Fenoprofen Calcium Sale Price by Type (2019-2024)
- 2.4 Fenoprofen Calcium Segment by Application
 - 2.4.1 Research
 - 2.4.2 Medical
- 2.5 Fenoprofen Calcium Sales by Application
 - 2.5.1 Global Fenoprofen Calcium Sale Market Share by Application (2019-2024)
- 2.5.2 Global Fenoprofen Calcium Revenue and Market Share by Application (2019-2024)
 - 2.5.3 Global Fenoprofen Calcium Sale Price by Application (2019-2024)

3 GLOBAL FENOPROFEN CALCIUM BY COMPANY



- 3.1 Global Fenoprofen Calcium Breakdown Data by Company
 - 3.1.1 Global Fenoprofen Calcium Annual Sales by Company (2019-2024)
 - 3.1.2 Global Fenoprofen Calcium Sales Market Share by Company (2019-2024)
- 3.2 Global Fenoprofen Calcium Annual Revenue by Company (2019-2024)
 - 3.2.1 Global Fenoprofen Calcium Revenue by Company (2019-2024)
 - 3.2.2 Global Fenoprofen Calcium Revenue Market Share by Company (2019-2024)
- 3.3 Global Fenoprofen Calcium Sale Price by Company
- 3.4 Key Manufacturers Fenoprofen Calcium Producing Area Distribution, Sales Area, Product Type
 - 3.4.1 Key Manufacturers Fenoprofen Calcium Product Location Distribution
 - 3.4.2 Players Fenoprofen Calcium Products Offered
- 3.5 Market Concentration Rate Analysis
 - 3.5.1 Competition Landscape Analysis
 - 3.5.2 Concentration Ratio (CR3, CR5 and CR10) & (2019-2024)
- 3.6 New Products and Potential Entrants
- 3.7 Mergers & Acquisitions, Expansion

4 WORLD HISTORIC REVIEW FOR FENOPROFEN CALCIUM BY GEOGRAPHIC REGION

- 4.1 World Historic Fenoprofen Calcium Market Size by Geographic Region (2019-2024)
- 4.1.1 Global Fenoprofen Calcium Annual Sales by Geographic Region (2019-2024)
- 4.1.2 Global Fenoprofen Calcium Annual Revenue by Geographic Region (2019-2024)
- 4.2 World Historic Fenoprofen Calcium Market Size by Country/Region (2019-2024)
 - 4.2.1 Global Fenoprofen Calcium Annual Sales by Country/Region (2019-2024)
 - 4.2.2 Global Fenoprofen Calcium Annual Revenue by Country/Region (2019-2024)
- 4.3 Americas Fenoprofen Calcium Sales Growth
- 4.4 APAC Fenoprofen Calcium Sales Growth
- 4.5 Europe Fenoprofen Calcium Sales Growth
- 4.6 Middle East & Africa Fenoprofen Calcium Sales Growth

5 AMERICAS

- 5.1 Americas Fenoprofen Calcium Sales by Country
 - 5.1.1 Americas Fenoprofen Calcium Sales by Country (2019-2024)
 - 5.1.2 Americas Fenoprofen Calcium Revenue by Country (2019-2024)
- 5.2 Americas Fenoprofen Calcium Sales by Type
- 5.3 Americas Fenoprofen Calcium Sales by Application



- 5.4 United States
- 5.5 Canada
- 5.6 Mexico
- 5.7 Brazil

6 APAC

- 6.1 APAC Fenoprofen Calcium Sales by Region
 - 6.1.1 APAC Fenoprofen Calcium Sales by Region (2019-2024)
 - 6.1.2 APAC Fenoprofen Calcium Revenue by Region (2019-2024)
- 6.2 APAC Fenoprofen Calcium Sales by Type
- 6.3 APAC Fenoprofen Calcium Sales by Application
- 6.4 China
- 6.5 Japan
- 6.6 South Korea
- 6.7 Southeast Asia
- 6.8 India
- 6.9 Australia
- 6.10 China Taiwan

7 EUROPE

- 7.1 Europe Fenoprofen Calcium by Country
 - 7.1.1 Europe Fenoprofen Calcium Sales by Country (2019-2024)
 - 7.1.2 Europe Fenoprofen Calcium Revenue by Country (2019-2024)
- 7.2 Europe Fenoprofen Calcium Sales by Type
- 7.3 Europe Fenoprofen Calcium Sales by Application
- 7.4 Germany
- 7.5 France
- 7.6 UK
- 7.7 Italy
- 7.8 Russia

8 MIDDLE EAST & AFRICA

- 8.1 Middle East & Africa Fenoprofen Calcium by Country
 - 8.1.1 Middle East & Africa Fenoprofen Calcium Sales by Country (2019-2024)
 - 8.1.2 Middle East & Africa Fenoprofen Calcium Revenue by Country (2019-2024)
- 8.2 Middle East & Africa Fenoprofen Calcium Sales by Type



- 8.3 Middle East & Africa Fenoprofen Calcium Sales by Application
- 8.4 Egypt
- 8.5 South Africa
- 8.6 Israel
- 8.7 Turkey
- 8.8 GCC Countries

9 MARKET DRIVERS, CHALLENGES AND TRENDS

- 9.1 Market Drivers & Growth Opportunities
- 9.2 Market Challenges & Risks
- 9.3 Industry Trends

10 MANUFACTURING COST STRUCTURE ANALYSIS

- 10.1 Raw Material and Suppliers
- 10.2 Manufacturing Cost Structure Analysis of Fenoprofen Calcium
- 10.3 Manufacturing Process Analysis of Fenoprofen Calcium
- 10.4 Industry Chain Structure of Fenoprofen Calcium

11 MARKETING, DISTRIBUTORS AND CUSTOMER

- 11.1 Sales Channel
 - 11.1.1 Direct Channels
 - 11.1.2 Indirect Channels
- 11.2 Fenoprofen Calcium Distributors
- 11.3 Fenoprofen Calcium Customer

12 WORLD FORECAST REVIEW FOR FENOPROFEN CALCIUM BY GEOGRAPHIC REGION

- 12.1 Global Fenoprofen Calcium Market Size Forecast by Region
 - 12.1.1 Global Fenoprofen Calcium Forecast by Region (2025-2030)
 - 12.1.2 Global Fenoprofen Calcium Annual Revenue Forecast by Region (2025-2030)
- 12.2 Americas Forecast by Country
- 12.3 APAC Forecast by Region
- 12.4 Europe Forecast by Country
- 12.5 Middle East & Africa Forecast by Country
- 12.6 Global Fenoprofen Calcium Forecast by Type



12.7 Global Fenoprofen Calcium Forecast by Application

13 KEY PLAYERS ANALYSIS

13	.1	Sel	leck	Chen	nicals

- 13.1.1 Selleck Chemicals Company Information
- 13.1.2 Selleck Chemicals Fenoprofen Calcium Product Portfolios and Specifications
- 13.1.3 Selleck Chemicals Fenoprofen Calcium Sales, Revenue, Price and Gross Margin (2019-2024)
 - 13.1.4 Selleck Chemicals Main Business Overview
 - 13.1.5 Selleck Chemicals Latest Developments

13.2 LGC

- 13.2.1 LGC Company Information
- 13.2.2 LGC Fenoprofen Calcium Product Portfolios and Specifications
- 13.2.3 LGC Fenoprofen Calcium Sales, Revenue, Price and Gross Margin (2019-2024)
 - 13.2.4 LGC Main Business Overview
 - 13.2.5 LGC Latest Developments

13.3 Bio-Techne

- 13.3.1 Bio-Techne Company Information
- 13.3.2 Bio-Techne Fenoprofen Calcium Product Portfolios and Specifications
- 13.3.3 Bio-Techne Fenoprofen Calcium Sales, Revenue, Price and Gross Margin (2019-2024)
 - 13.3.4 Bio-Techne Main Business Overview
 - 13.3.5 Bio-Techne Latest Developments

13.4 Merck

- 13.4.1 Merck Company Information
- 13.4.2 Merck Fenoprofen Calcium Product Portfolios and Specifications
- 13.4.3 Merck Fenoprofen Calcium Sales, Revenue, Price and Gross Margin (2019-2024)
 - 13.4.4 Merck Main Business Overview
 - 13.4.5 Merck Latest Developments

13.5 BOC Sciences

- 13.5.1 BOC Sciences Company Information
- 13.5.2 BOC Sciences Fenoprofen Calcium Product Portfolios and Specifications
- 13.5.3 BOC Sciences Fenoprofen Calcium Sales, Revenue, Price and Gross Margin (2019-2024)
 - 13.5.4 BOC Sciences Main Business Overview
 - 13.5.5 BOC Sciences Latest Developments



- 13.6 Biosynth Carbosynth
 - 13.6.1 Biosynth Carbosynth Company Information
 - 13.6.2 Biosynth Carbosynth Fenoprofen Calcium Product Portfolios and Specifications
- 13.6.3 Biosynth Carbosynth Fenoprofen Calcium Sales, Revenue, Price and Gross Margin (2019-2024)
 - 13.6.4 Biosynth Carbosynth Main Business Overview
 - 13.6.5 Biosynth Carbosynth Latest Developments
- 13.7 AbMole
 - 13.7.1 AbMole Company Information
 - 13.7.2 AbMole Fenoprofen Calcium Product Portfolios and Specifications
- 13.7.3 AbMole Fenoprofen Calcium Sales, Revenue, Price and Gross Margin (2019-2024)
 - 13.7.4 AbMole Main Business Overview
 - 13.7.5 AbMole Latest Developments
- 13.8 Adoog Bioscience
 - 13.8.1 Adoog Bioscience Company Information
 - 13.8.2 Adoog Bioscience Fenoprofen Calcium Product Portfolios and Specifications
- 13.8.3 Adooq Bioscience Fenoprofen Calcium Sales, Revenue, Price and Gross Margin (2019-2024)
 - 13.8.4 Adoog Bioscience Main Business Overview
 - 13.8.5 Adoog Bioscience Latest Developments
- 13.9 Clearsynth
 - 13.9.1 Clearsynth Company Information
 - 13.9.2 Clearsynth Fenoprofen Calcium Product Portfolios and Specifications
- 13.9.3 Clearsynth Fenoprofen Calcium Sales, Revenue, Price and Gross Margin (2019-2024)
 - 13.9.4 Clearsynth Main Business Overview
 - 13.9.5 Clearsynth Latest Developments
- 13.10 APExBIO Technology
 - 13.10.1 APExBIO Technology Company Information
- 13.10.2 APExBIO Technology Fenoprofen Calcium Product Portfolios and

Specifications

- 13.10.3 APExBIO Technology Fenoprofen Calcium Sales, Revenue, Price and Gross Margin (2019-2024)
 - 13.10.4 APExBIO Technology Main Business Overview
 - 13.10.5 APExBIO Technology Latest Developments

14 RESEARCH FINDINGS AND CONCLUSION







List Of Tables

LIST OF TABLES

- Table 1. Fenoprofen Calcium Annual Sales CAGR by Geographic Region (2019, 2023
- & 2030) & (\$ millions)
- Table 2. Fenoprofen Calcium Annual Sales CAGR by Country/Region (2019, 2023 &
- 2030) & (\$ millions)
- Table 3. Major Players of Min Purity Less Than 98%
- Table 4. Major Players of Min Purity 98%-99%
- Table 5. Major Players of Min Purity More Than 99%
- Table 6. Global Fenoprofen Calcium Sales by Type (2019-2024) & (Kg)
- Table 7. Global Fenoprofen Calcium Sales Market Share by Type (2019-2024)
- Table 8. Global Fenoprofen Calcium Revenue by Type (2019-2024) & (\$ million)
- Table 9. Global Fenoprofen Calcium Revenue Market Share by Type (2019-2024)
- Table 10. Global Fenoprofen Calcium Sale Price by Type (2019-2024) & (K USD/Kg)
- Table 11. Global Fenoprofen Calcium Sales by Application (2019-2024) & (Kg)
- Table 12. Global Fenoprofen Calcium Sales Market Share by Application (2019-2024)
- Table 13. Global Fenoprofen Calcium Revenue by Application (2019-2024)
- Table 14. Global Fenoprofen Calcium Revenue Market Share by Application (2019-2024)
- Table 15. Global Fenoprofen Calcium Sale Price by Application (2019-2024) & (K USD/Kg)
- Table 16. Global Fenoprofen Calcium Sales by Company (2019-2024) & (Kg)
- Table 17. Global Fenoprofen Calcium Sales Market Share by Company (2019-2024)
- Table 18. Global Fenoprofen Calcium Revenue by Company (2019-2024) (\$ Millions)
- Table 19. Global Fenoprofen Calcium Revenue Market Share by Company (2019-2024)
- Table 20. Global Fenoprofen Calcium Sale Price by Company (2019-2024) & (K USD/Kg)
- Table 21. Key Manufacturers Fenoprofen Calcium Producing Area Distribution and Sales Area
- Table 22. Players Fenoprofen Calcium Products Offered
- Table 23. Fenoprofen Calcium Concentration Ratio (CR3, CR5 and CR10) & (2019-2024)
- Table 24. New Products and Potential Entrants
- Table 25. Mergers & Acquisitions, Expansion
- Table 26. Global Fenoprofen Calcium Sales by Geographic Region (2019-2024) & (Kg)
- Table 27. Global Fenoprofen Calcium Sales Market Share Geographic Region (2019-2024)



- Table 28. Global Fenoprofen Calcium Revenue by Geographic Region (2019-2024) & (\$ millions)
- Table 29. Global Fenoprofen Calcium Revenue Market Share by Geographic Region (2019-2024)
- Table 30. Global Fenoprofen Calcium Sales by Country/Region (2019-2024) & (Kg)
- Table 31. Global Fenoprofen Calcium Sales Market Share by Country/Region (2019-2024)
- Table 32. Global Fenoprofen Calcium Revenue by Country/Region (2019-2024) & (\$ millions)
- Table 33. Global Fenoprofen Calcium Revenue Market Share by Country/Region (2019-2024)
- Table 34. Americas Fenoprofen Calcium Sales by Country (2019-2024) & (Kg)
- Table 35. Americas Fenoprofen Calcium Sales Market Share by Country (2019-2024)
- Table 36. Americas Fenoprofen Calcium Revenue by Country (2019-2024) & (\$ Millions)
- Table 37. Americas Fenoprofen Calcium Revenue Market Share by Country (2019-2024)
- Table 38. Americas Fenoprofen Calcium Sales by Type (2019-2024) & (Kg)
- Table 39. Americas Fenoprofen Calcium Sales by Application (2019-2024) & (Kg)
- Table 40. APAC Fenoprofen Calcium Sales by Region (2019-2024) & (Kg)
- Table 41. APAC Fenoprofen Calcium Sales Market Share by Region (2019-2024)
- Table 42. APAC Fenoprofen Calcium Revenue by Region (2019-2024) & (\$ Millions)
- Table 43. APAC Fenoprofen Calcium Revenue Market Share by Region (2019-2024)
- Table 44. APAC Fenoprofen Calcium Sales by Type (2019-2024) & (Kg)
- Table 45. APAC Fenoprofen Calcium Sales by Application (2019-2024) & (Kg)
- Table 46. Europe Fenoprofen Calcium Sales by Country (2019-2024) & (Kg)
- Table 47. Europe Fenoprofen Calcium Sales Market Share by Country (2019-2024)
- Table 48. Europe Fenoprofen Calcium Revenue by Country (2019-2024) & (\$ Millions)
- Table 49. Europe Fenoprofen Calcium Revenue Market Share by Country (2019-2024)
- Table 50. Europe Fenoprofen Calcium Sales by Type (2019-2024) & (Kg)
- Table 51. Europe Fenoprofen Calcium Sales by Application (2019-2024) & (Kg)
- Table 52. Middle East & Africa Fenoprofen Calcium Sales by Country (2019-2024) & (Kg)
- Table 53. Middle East & Africa Fenoprofen Calcium Sales Market Share by Country (2019-2024)
- Table 54. Middle East & Africa Fenoprofen Calcium Revenue by Country (2019-2024) & (\$ Millions)
- Table 55. Middle East & Africa Fenoprofen Calcium Revenue Market Share by Country (2019-2024)



- Table 56. Middle East & Africa Fenoprofen Calcium Sales by Type (2019-2024) & (Kg)
- Table 57. Middle East & Africa Fenoprofen Calcium Sales by Application (2019-2024) & (Kg)
- Table 58. Key Market Drivers & Growth Opportunities of Fenoprofen Calcium
- Table 59. Key Market Challenges & Risks of Fenoprofen Calcium
- Table 60. Key Industry Trends of Fenoprofen Calcium
- Table 61. Fenoprofen Calcium Raw Material
- Table 62. Key Suppliers of Raw Materials
- Table 63. Fenoprofen Calcium Distributors List
- Table 64. Fenoprofen Calcium Customer List
- Table 65. Global Fenoprofen Calcium Sales Forecast by Region (2025-2030) & (Kg)
- Table 66. Global Fenoprofen Calcium Revenue Forecast by Region (2025-2030) & (\$ millions)
- Table 67. Americas Fenoprofen Calcium Sales Forecast by Country (2025-2030) & (Kg)
- Table 68. Americas Fenoprofen Calcium Revenue Forecast by Country (2025-2030) & (\$ millions)
- Table 69. APAC Fenoprofen Calcium Sales Forecast by Region (2025-2030) & (Kg)
- Table 70. APAC Fenoprofen Calcium Revenue Forecast by Region (2025-2030) & (\$ millions)
- Table 71. Europe Fenoprofen Calcium Sales Forecast by Country (2025-2030) & (Kg)
- Table 72. Europe Fenoprofen Calcium Revenue Forecast by Country (2025-2030) & (\$ millions)
- Table 73. Middle East & Africa Fenoprofen Calcium Sales Forecast by Country (2025-2030) & (Kg)
- Table 74. Middle East & Africa Fenoprofen Calcium Revenue Forecast by Country (2025-2030) & (\$ millions)
- Table 75. Global Fenoprofen Calcium Sales Forecast by Type (2025-2030) & (Kg)
- Table 76. Global Fenoprofen Calcium Revenue Forecast by Type (2025-2030) & (\$ Millions)
- Table 77. Global Fenoprofen Calcium Sales Forecast by Application (2025-2030) & (Kg)
- Table 78. Global Fenoprofen Calcium Revenue Forecast by Application (2025-2030) & (\$ Millions)
- Table 79. Selleck Chemicals Basic Information, Fenoprofen Calcium Manufacturing Base, Sales Area and Its Competitors
- Table 80. Selleck Chemicals Fenoprofen Calcium Product Portfolios and Specifications
- Table 81. Selleck Chemicals Fenoprofen Calcium Sales (Kg), Revenue (\$ Million), Price (K USD/Kg) and Gross Margin (2019-2024)
- Table 82. Selleck Chemicals Main Business
- Table 83. Selleck Chemicals Latest Developments



Table 84. LGC Basic Information, Fenoprofen Calcium Manufacturing Base, Sales Area and Its Competitors

Table 85. LGC Fenoprofen Calcium Product Portfolios and Specifications

Table 86. LGC Fenoprofen Calcium Sales (Kg), Revenue (\$ Million), Price (K USD/Kg) and Gross Margin (2019-2024)

Table 87. LGC Main Business

Table 88. LGC Latest Developments

Table 89. Bio-Techne Basic Information, Fenoprofen Calcium Manufacturing Base,

Sales Area and Its Competitors

Table 90. Bio-Techne Fenoprofen Calcium Product Portfolios and Specifications

Table 91. Bio-Techne Fenoprofen Calcium Sales (Kg), Revenue (\$ Million), Price (K

USD/Kg) and Gross Margin (2019-2024)

Table 92. Bio-Techne Main Business

Table 93. Bio-Techne Latest Developments

Table 94. Merck Basic Information, Fenoprofen Calcium Manufacturing Base, Sales

Area and Its Competitors

Table 95. Merck Fenoprofen Calcium Product Portfolios and Specifications

Table 96. Merck Fenoprofen Calcium Sales (Kg), Revenue (\$ Million), Price (K USD/Kg) and Gross Margin (2019-2024)

Table 97. Merck Main Business

Table 98. Merck Latest Developments

Table 99. BOC Sciences Basic Information, Fenoprofen Calcium Manufacturing Base,

Sales Area and Its Competitors

Table 100. BOC Sciences Fenoprofen Calcium Product Portfolios and Specifications

Table 101. BOC Sciences Fenoprofen Calcium Sales (Kg), Revenue (\$ Million), Price

(K USD/Kg) and Gross Margin (2019-2024)

Table 102. BOC Sciences Main Business

Table 103. BOC Sciences Latest Developments

Table 104. Biosynth Carbosynth Basic Information, Fenoprofen Calcium Manufacturing

Base, Sales Area and Its Competitors

Table 105. Biosynth Carbosynth Fenoprofen Calcium Product Portfolios and

Specifications

Table 106. Biosynth Carbosynth Fenoprofen Calcium Sales (Kg), Revenue (\$ Million),

Price (K USD/Kg) and Gross Margin (2019-2024)

Table 107. Biosynth Carbosynth Main Business

Table 108. Biosynth Carbosynth Latest Developments

Table 109. AbMole Basic Information, Fenoprofen Calcium Manufacturing Base, Sales Area and Its Competitors

Table 110. AbMole Fenoprofen Calcium Product Portfolios and Specifications



Table 111. AbMole Fenoprofen Calcium Sales (Kg), Revenue (\$ Million), Price (K

USD/Kg) and Gross Margin (2019-2024)

Table 112. AbMole Main Business

Table 113. AbMole Latest Developments

Table 114. Adooq Bioscience Basic Information, Fenoprofen Calcium Manufacturing

Base, Sales Area and Its Competitors

Table 115. Adoog Bioscience Fenoprofen Calcium Product Portfolios and Specifications

Table 116. Adooq Bioscience Fenoprofen Calcium Sales (Kg), Revenue (\$ Million),

Price (K USD/Kg) and Gross Margin (2019-2024)

Table 117. Adooq Bioscience Main Business

Table 118. Adoog Bioscience Latest Developments

Table 119. Clearsynth Basic Information, Fenoprofen Calcium Manufacturing Base,

Sales Area and Its Competitors

Table 120. Clearsynth Fenoprofen Calcium Product Portfolios and Specifications

Table 121. Clearsynth Fenoprofen Calcium Sales (Kg), Revenue (\$ Million), Price (K

USD/Kg) and Gross Margin (2019-2024)

Table 122. Clearsynth Main Business

Table 123. Clearsynth Latest Developments

Table 124. APExBIO Technology Basic Information, Fenoprofen Calcium Manufacturing

Base, Sales Area and Its Competitors

Table 125. APExBIO Technology Fenoprofen Calcium Product Portfolios and

Specifications

Table 126. APExBIO Technology Fenoprofen Calcium Sales (Kg), Revenue (\$ Million),

Price (K USD/Kg) and Gross Margin (2019-2024)

Table 127. APExBIO Technology Main Business

Table 128. APExBIO Technology Latest Developments



List Of Figures

LIST OF FIGURES

- Figure 1. Picture of Fenoprofen Calcium
- Figure 2. Fenoprofen Calcium Report Years Considered
- Figure 3. Research Objectives
- Figure 4. Research Methodology
- Figure 5. Research Process and Data Source
- Figure 6. Global Fenoprofen Calcium Sales Growth Rate 2019-2030 (Kg)
- Figure 7. Global Fenoprofen Calcium Revenue Growth Rate 2019-2030 (\$ Millions)
- Figure 8. Fenoprofen Calcium Sales by Region (2019, 2023 & 2030) & (\$ Millions)
- Figure 9. Product Picture of Min Purity Less Than 98%
- Figure 10. Product Picture of Min Purity 98%-99%
- Figure 11. Product Picture of Min Purity More Than 99%
- Figure 12. Global Fenoprofen Calcium Sales Market Share by Type in 2023
- Figure 13. Global Fenoprofen Calcium Revenue Market Share by Type (2019-2024)
- Figure 14. Fenoprofen Calcium Consumed in Research
- Figure 15. Global Fenoprofen Calcium Market: Research (2019-2024) & (Kg)
- Figure 16. Fenoprofen Calcium Consumed in Medical
- Figure 17. Global Fenoprofen Calcium Market: Medical (2019-2024) & (Kg)
- Figure 18. Global Fenoprofen Calcium Sales Market Share by Application (2023)
- Figure 19. Global Fenoprofen Calcium Revenue Market Share by Application in 2023
- Figure 20. Fenoprofen Calcium Sales Market by Company in 2023 (Kg)
- Figure 21. Global Fenoprofen Calcium Sales Market Share by Company in 2023
- Figure 22. Fenoprofen Calcium Revenue Market by Company in 2023 (\$ Million)
- Figure 23. Global Fenoprofen Calcium Revenue Market Share by Company in 2023
- Figure 24. Global Fenoprofen Calcium Sales Market Share by Geographic Region (2019-2024)
- Figure 25. Global Fenoprofen Calcium Revenue Market Share by Geographic Region in 2023
- Figure 26. Americas Fenoprofen Calcium Sales 2019-2024 (Kg)
- Figure 27. Americas Fenoprofen Calcium Revenue 2019-2024 (\$ Millions)
- Figure 28. APAC Fenoprofen Calcium Sales 2019-2024 (Kg)
- Figure 29. APAC Fenoprofen Calcium Revenue 2019-2024 (\$ Millions)
- Figure 30. Europe Fenoprofen Calcium Sales 2019-2024 (Kg)
- Figure 31. Europe Fenoprofen Calcium Revenue 2019-2024 (\$ Millions)
- Figure 32. Middle East & Africa Fenoprofen Calcium Sales 2019-2024 (Kg)
- Figure 33. Middle East & Africa Fenoprofen Calcium Revenue 2019-2024 (\$ Millions)



- Figure 34. Americas Fenoprofen Calcium Sales Market Share by Country in 2023
- Figure 35. Americas Fenoprofen Calcium Revenue Market Share by Country in 2023
- Figure 36. Americas Fenoprofen Calcium Sales Market Share by Type (2019-2024)
- Figure 37. Americas Fenoprofen Calcium Sales Market Share by Application (2019-2024)
- Figure 38. United States Fenoprofen Calcium Revenue Growth 2019-2024 (\$ Millions)
- Figure 39. Canada Fenoprofen Calcium Revenue Growth 2019-2024 (\$ Millions)
- Figure 40. Mexico Fenoprofen Calcium Revenue Growth 2019-2024 (\$ Millions)
- Figure 41. Brazil Fenoprofen Calcium Revenue Growth 2019-2024 (\$ Millions)
- Figure 42. APAC Fenoprofen Calcium Sales Market Share by Region in 2023
- Figure 43. APAC Fenoprofen Calcium Revenue Market Share by Regions in 2023
- Figure 44. APAC Fenoprofen Calcium Sales Market Share by Type (2019-2024)
- Figure 45. APAC Fenoprofen Calcium Sales Market Share by Application (2019-2024)
- Figure 46. China Fenoprofen Calcium Revenue Growth 2019-2024 (\$ Millions)
- Figure 47. Japan Fenoprofen Calcium Revenue Growth 2019-2024 (\$ Millions)
- Figure 48. South Korea Fenoprofen Calcium Revenue Growth 2019-2024 (\$ Millions)
- Figure 49. Southeast Asia Fenoprofen Calcium Revenue Growth 2019-2024 (\$ Millions)
- Figure 50. India Fenoprofen Calcium Revenue Growth 2019-2024 (\$ Millions)
- Figure 51. Australia Fenoprofen Calcium Revenue Growth 2019-2024 (\$ Millions)
- Figure 52. China Taiwan Fenoprofen Calcium Revenue Growth 2019-2024 (\$ Millions)
- Figure 53. Europe Fenoprofen Calcium Sales Market Share by Country in 2023
- Figure 54. Europe Fenoprofen Calcium Revenue Market Share by Country in 2023
- Figure 55. Europe Fenoprofen Calcium Sales Market Share by Type (2019-2024)
- Figure 56. Europe Fenoprofen Calcium Sales Market Share by Application (2019-2024)
- Figure 57. Germany Fenoprofen Calcium Revenue Growth 2019-2024 (\$ Millions)
- Figure 58. France Fenoprofen Calcium Revenue Growth 2019-2024 (\$ Millions)
- Figure 59. UK Fenoprofen Calcium Revenue Growth 2019-2024 (\$ Millions)
- Figure 60. Italy Fenoprofen Calcium Revenue Growth 2019-2024 (\$ Millions)
- Figure 61. Russia Fenoprofen Calcium Revenue Growth 2019-2024 (\$ Millions)
- Figure 62. Middle East & Africa Fenoprofen Calcium Sales Market Share by Country in 2023
- Figure 63. Middle East & Africa Fenoprofen Calcium Revenue Market Share by Country in 2023
- Figure 64. Middle East & Africa Fenoprofen Calcium Sales Market Share by Type (2019-2024)
- Figure 65. Middle East & Africa Fenoprofen Calcium Sales Market Share by Application (2019-2024)
- Figure 66. Egypt Fenoprofen Calcium Revenue Growth 2019-2024 (\$ Millions)
- Figure 67. South Africa Fenoprofen Calcium Revenue Growth 2019-2024 (\$ Millions)



- Figure 68. Israel Fenoprofen Calcium Revenue Growth 2019-2024 (\$ Millions)
- Figure 69. Turkey Fenoprofen Calcium Revenue Growth 2019-2024 (\$ Millions)
- Figure 70. GCC Country Fenoprofen Calcium Revenue Growth 2019-2024 (\$ Millions)
- Figure 71. Manufacturing Cost Structure Analysis of Fenoprofen Calcium in 2023
- Figure 72. Manufacturing Process Analysis of Fenoprofen Calcium
- Figure 73. Industry Chain Structure of Fenoprofen Calcium
- Figure 74. Channels of Distribution
- Figure 75. Global Fenoprofen Calcium Sales Market Forecast by Region (2025-2030)
- Figure 76. Global Fenoprofen Calcium Revenue Market Share Forecast by Region (2025-2030)
- Figure 77. Global Fenoprofen Calcium Sales Market Share Forecast by Type (2025-2030)
- Figure 78. Global Fenoprofen Calcium Revenue Market Share Forecast by Type (2025-2030)
- Figure 79. Global Fenoprofen Calcium Sales Market Share Forecast by Application (2025-2030)
- Figure 80. Global Fenoprofen Calcium Revenue Market Share Forecast by Application (2025-2030)



I would like to order

Product name: Global Fenoprofen Calcium Market Growth 2024-2030
Product link: https://marketpublishers.com/r/GC4B98EC7012EN.html

Price: US\$ 3,660.00 (Single User License / Electronic Delivery)

If you want to order Corporate License or Hard Copy, please, contact our Customer

Service:

info@marketpublishers.com

Payment

First name:

To pay by Credit Card (Visa, MasterCard, American Express, PayPal), please, click button on product page https://marketpublishers.com/r/GC4B98EC7012EN.html

To pay by Wire Transfer, please, fill in your contact details in the form below:

Last name:	
Email:	
Company:	
Address:	
City:	
Zip code:	
Country:	
Tel:	
Fax:	
Your message:	
	**All fields are required
	Custumer signature

To place an order via fax simply print this form, fill in the information below and fax the completed form to +44 20 7900 3970

& Conditions at https://marketpublishers.com/docs/terms.html

Please, note that by ordering from marketpublishers.com you are agreeing to our Terms