

Global Faux Fur Market Growth 2024-2030

https://marketpublishers.com/r/GA358154BFDEN.html

Date: February 2024

Pages: 116

Price: US\$ 3,660.00 (Single User License)

ID: GA358154BFDEN

Abstracts

The report requires updating with new data and is sent in 48 hours after order is placed.

According to our LPI (LP Information) latest study, the global Faux Fur market size was valued at US\$ million in 2023. With growing demand in downstream market, the Faux Fur is forecast to a readjusted size of US\$ million by 2030 with a CAGR of % during review period.

The research report highlights the growth potential of the global Faux Fur market. Faux Fur are expected to show stable growth in the future market. However, product differentiation, reducing costs, and supply chain optimization remain crucial for the widespread adoption of Faux Fur. Market players need to invest in research and development, forge strategic partnerships, and align their offerings with evolving consumer preferences to capitalize on the immense opportunities presented by the Faux Fur market.

Fake fur begins with the production of raw materials, synthetic fibers from acrylic and modacrylic polymers. These fibers provide the primary texture and appearance for the imitation fur; backing fabric provides the structure and body.

Key Features:

The report on Faux Fur market reflects various aspects and provide valuable insights into the industry.

Market Size and Growth: The research report provide an overview of the current size and growth of the Faux Fur market. It may include historical data, market segmentation by Type (e.g., Imitation Lamb Hair, Imitation Fox Hair), and regional breakdowns.



Market Drivers and Challenges: The report can identify and analyse the factors driving the growth of the Faux Fur market, such as government regulations, environmental concerns, technological advancements, and changing consumer preferences. It can also highlight the challenges faced by the industry, including infrastructure limitations, range anxiety, and high upfront costs.

Competitive Landscape: The research report provides analysis of the competitive landscape within the Faux Fur market. It includes profiles of key players, their market share, strategies, and product offerings. The report can also highlight emerging players and their potential impact on the market.

Technological Developments: The research report can delve into the latest technological developments in the Faux Fur industry. This include advancements in Faux Fur technology, Faux Fur new entrants, Faux Fur new investment, and other innovations that are shaping the future of Faux Fur.

Downstream Procumbent Preference: The report can shed light on customer procumbent behaviour and adoption trends in the Faux Fur market. It includes factors influencing customer ' purchasing decisions, preferences for Faux Fur product.

Government Policies and Incentives: The research report analyse the impact of government policies and incentives on the Faux Fur market. This may include an assessment of regulatory frameworks, subsidies, tax incentives, and other measures aimed at promoting Faux Fur market. The report also evaluates the effectiveness of these policies in driving market growth.

Environmental Impact and Sustainability: The research report assess the environmental impact and sustainability aspects of the Faux Fur market.

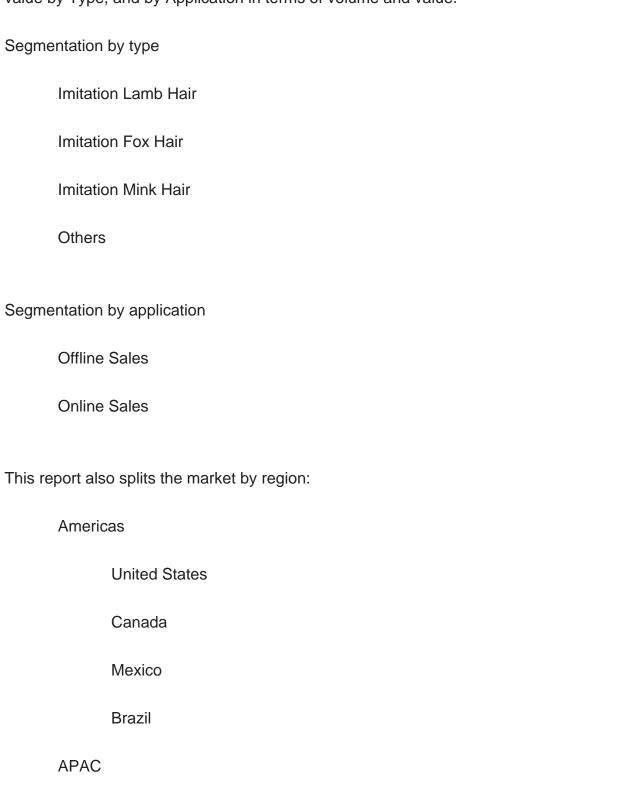
Market Forecasts and Future Outlook: Based on the analysis conducted, the research report provide market forecasts and outlook for the Faux Fur industry. This includes projections of market size, growth rates, regional trends, and predictions on technological advancements and policy developments.

Recommendations and Opportunities: The report conclude with recommendations for industry stakeholders, policymakers, and investors. It highlights potential opportunities for market players to capitalize on emerging trends, overcome challenges, and contribute to the growth and development of the Faux Fur market.



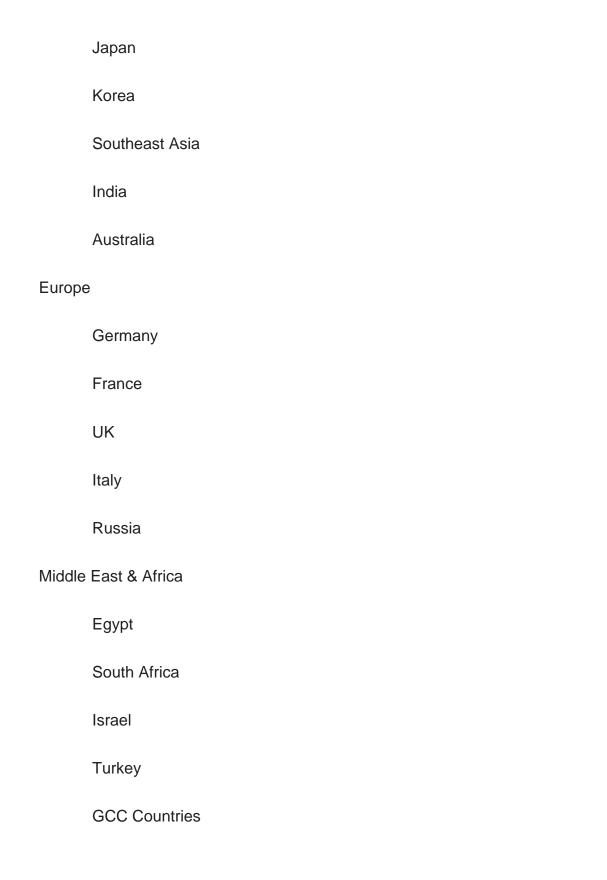
Market Segmentation:

Faux Fur market is split by Type and by Application. For the period 2019-2030, the growth among segments provides accurate calculations and forecasts for consumption value by Type, and by Application in terms of volume and value.



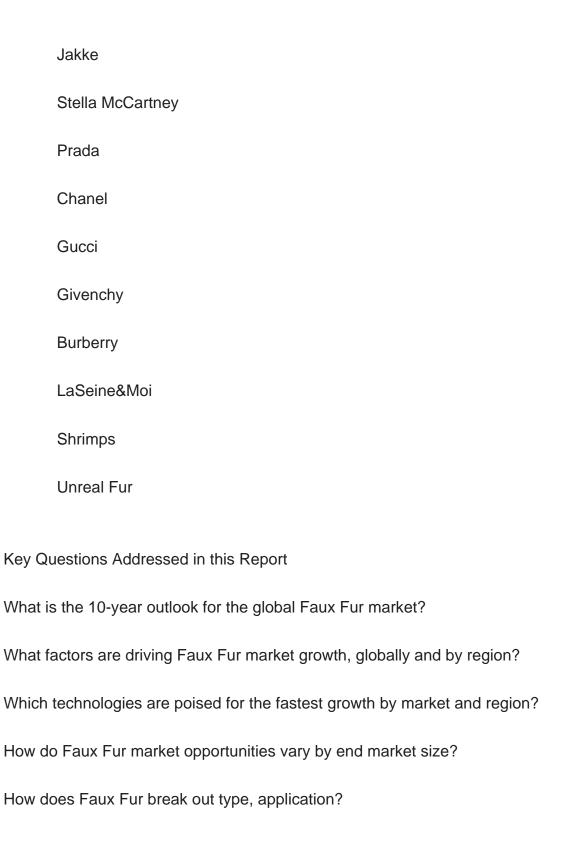
China





The below companies that are profiled have been selected based on inputs gathered from primary experts and analyzing the company's coverage, product portfolio, its market penetration.







Contents

1 SCOPE OF THE REPORT

- 1.1 Market Introduction
- 1.2 Years Considered
- 1.3 Research Objectives
- 1.4 Market Research Methodology
- 1.5 Research Process and Data Source
- 1.6 Economic Indicators
- 1.7 Currency Considered
- 1.8 Market Estimation Caveats

2 EXECUTIVE SUMMARY

- 2.1 World Market Overview
 - 2.1.1 Global Faux Fur Annual Sales 2019-2030
- 2.1.2 World Current & Future Analysis for Faux Fur by Geographic Region, 2019, 2023 & 2030
- 2.1.3 World Current & Future Analysis for Faux Fur by Country/Region, 2019, 2023 & 2030
- 2.2 Faux Fur Segment by Type
 - 2.2.1 Imitation Lamb Hair
 - 2.2.2 Imitation Fox Hair
 - 2.2.3 Imitation Mink Hair
 - 2.2.4 Others
- 2.3 Faux Fur Sales by Type
- 2.3.1 Global Faux Fur Sales Market Share by Type (2019-2024)
- 2.3.2 Global Faux Fur Revenue and Market Share by Type (2019-2024)
- 2.3.3 Global Faux Fur Sale Price by Type (2019-2024)
- 2.4 Faux Fur Segment by Application
 - 2.4.1 Offline Sales
 - 2.4.2 Online Sales
- 2.5 Faux Fur Sales by Application
 - 2.5.1 Global Faux Fur Sale Market Share by Application (2019-2024)
 - 2.5.2 Global Faux Fur Revenue and Market Share by Application (2019-2024)
 - 2.5.3 Global Faux Fur Sale Price by Application (2019-2024)

3 GLOBAL FAUX FUR BY COMPANY



- 3.1 Global Faux Fur Breakdown Data by Company
 - 3.1.1 Global Faux Fur Annual Sales by Company (2019-2024)
- 3.1.2 Global Faux Fur Sales Market Share by Company (2019-2024)
- 3.2 Global Faux Fur Annual Revenue by Company (2019-2024)
 - 3.2.1 Global Faux Fur Revenue by Company (2019-2024)
 - 3.2.2 Global Faux Fur Revenue Market Share by Company (2019-2024)
- 3.3 Global Faux Fur Sale Price by Company
- 3.4 Key Manufacturers Faux Fur Producing Area Distribution, Sales Area, Product Type
 - 3.4.1 Key Manufacturers Faux Fur Product Location Distribution
 - 3.4.2 Players Faux Fur Products Offered
- 3.5 Market Concentration Rate Analysis
 - 3.5.1 Competition Landscape Analysis
 - 3.5.2 Concentration Ratio (CR3, CR5 and CR10) & (2019-2024)
- 3.6 New Products and Potential Entrants
- 3.7 Mergers & Acquisitions, Expansion

4 WORLD HISTORIC REVIEW FOR FAUX FUR BY GEOGRAPHIC REGION

- 4.1 World Historic Faux Fur Market Size by Geographic Region (2019-2024)
 - 4.1.1 Global Faux Fur Annual Sales by Geographic Region (2019-2024)
 - 4.1.2 Global Faux Fur Annual Revenue by Geographic Region (2019-2024)
- 4.2 World Historic Faux Fur Market Size by Country/Region (2019-2024)
 - 4.2.1 Global Faux Fur Annual Sales by Country/Region (2019-2024)
 - 4.2.2 Global Faux Fur Annual Revenue by Country/Region (2019-2024)
- 4.3 Americas Faux Fur Sales Growth
- 4.4 APAC Faux Fur Sales Growth
- 4.5 Europe Faux Fur Sales Growth
- 4.6 Middle East & Africa Faux Fur Sales Growth

5 AMERICAS

- 5.1 Americas Faux Fur Sales by Country
 - 5.1.1 Americas Faux Fur Sales by Country (2019-2024)
 - 5.1.2 Americas Faux Fur Revenue by Country (2019-2024)
- 5.2 Americas Faux Fur Sales by Type
- 5.3 Americas Faux Fur Sales by Application
- 5.4 United States
- 5.5 Canada



- 5.6 Mexico
- 5.7 Brazil

6 APAC

- 6.1 APAC Faux Fur Sales by Region
 - 6.1.1 APAC Faux Fur Sales by Region (2019-2024)
 - 6.1.2 APAC Faux Fur Revenue by Region (2019-2024)
- 6.2 APAC Faux Fur Sales by Type
- 6.3 APAC Faux Fur Sales by Application
- 6.4 China
- 6.5 Japan
- 6.6 South Korea
- 6.7 Southeast Asia
- 6.8 India
- 6.9 Australia
- 6.10 China Taiwan

7 EUROPE

- 7.1 Europe Faux Fur by Country
 - 7.1.1 Europe Faux Fur Sales by Country (2019-2024)
 - 7.1.2 Europe Faux Fur Revenue by Country (2019-2024)
- 7.2 Europe Faux Fur Sales by Type
- 7.3 Europe Faux Fur Sales by Application
- 7.4 Germany
- 7.5 France
- 7.6 UK
- 7.7 Italy
- 7.8 Russia

8 MIDDLE EAST & AFRICA

- 8.1 Middle East & Africa Faux Fur by Country
 - 8.1.1 Middle East & Africa Faux Fur Sales by Country (2019-2024)
 - 8.1.2 Middle East & Africa Faux Fur Revenue by Country (2019-2024)
- 8.2 Middle East & Africa Faux Fur Sales by Type
- 8.3 Middle East & Africa Faux Fur Sales by Application
- 8.4 Egypt



- 8.5 South Africa
- 8.6 Israel
- 8.7 Turkey
- 8.8 GCC Countries

9 MARKET DRIVERS, CHALLENGES AND TRENDS

- 9.1 Market Drivers & Growth Opportunities
- 9.2 Market Challenges & Risks
- 9.3 Industry Trends

10 MANUFACTURING COST STRUCTURE ANALYSIS

- 10.1 Raw Material and Suppliers
- 10.2 Manufacturing Cost Structure Analysis of Faux Fur
- 10.3 Manufacturing Process Analysis of Faux Fur
- 10.4 Industry Chain Structure of Faux Fur

11 MARKETING, DISTRIBUTORS AND CUSTOMER

- 11.1 Sales Channel
 - 11.1.1 Direct Channels
 - 11.1.2 Indirect Channels
- 11.2 Faux Fur Distributors
- 11.3 Faux Fur Customer

12 WORLD FORECAST REVIEW FOR FAUX FUR BY GEOGRAPHIC REGION

- 12.1 Global Faux Fur Market Size Forecast by Region
 - 12.1.1 Global Faux Fur Forecast by Region (2025-2030)
 - 12.1.2 Global Faux Fur Annual Revenue Forecast by Region (2025-2030)
- 12.2 Americas Forecast by Country
- 12.3 APAC Forecast by Region
- 12.4 Europe Forecast by Country
- 12.5 Middle East & Africa Forecast by Country
- 12.6 Global Faux Fur Forecast by Type
- 12.7 Global Faux Fur Forecast by Application

13 KEY PLAYERS ANALYSIS



13.1 Jakke

- 13.1.1 Jakke Company Information
- 13.1.2 Jakke Faux Fur Product Portfolios and Specifications
- 13.1.3 Jakke Faux Fur Sales, Revenue, Price and Gross Margin (2019-2024)
- 13.1.4 Jakke Main Business Overview
- 13.1.5 Jakke Latest Developments
- 13.2 Stella McCartney
 - 13.2.1 Stella McCartney Company Information
 - 13.2.2 Stella McCartney Faux Fur Product Portfolios and Specifications
- 13.2.3 Stella McCartney Faux Fur Sales, Revenue, Price and Gross Margin (2019-2024)
 - 13.2.4 Stella McCartney Main Business Overview
- 13.2.5 Stella McCartney Latest Developments

13.3 Prada

- 13.3.1 Prada Company Information
- 13.3.2 Prada Faux Fur Product Portfolios and Specifications
- 13.3.3 Prada Faux Fur Sales, Revenue, Price and Gross Margin (2019-2024)
- 13.3.4 Prada Main Business Overview
- 13.3.5 Prada Latest Developments
- 13.4 Chanel
 - 13.4.1 Chanel Company Information
 - 13.4.2 Chanel Faux Fur Product Portfolios and Specifications
 - 13.4.3 Chanel Faux Fur Sales, Revenue, Price and Gross Margin (2019-2024)
 - 13.4.4 Chanel Main Business Overview
 - 13.4.5 Chanel Latest Developments

13.5 Gucci

- 13.5.1 Gucci Company Information
- 13.5.2 Gucci Faux Fur Product Portfolios and Specifications
- 13.5.3 Gucci Faux Fur Sales, Revenue, Price and Gross Margin (2019-2024)
- 13.5.4 Gucci Main Business Overview
- 13.5.5 Gucci Latest Developments

13.6 Givenchy

- 13.6.1 Givenchy Company Information
- 13.6.2 Givenchy Faux Fur Product Portfolios and Specifications
- 13.6.3 Givenchy Faux Fur Sales, Revenue, Price and Gross Margin (2019-2024)
- 13.6.4 Givenchy Main Business Overview
- 13.6.5 Givenchy Latest Developments

13.7 Burberry



- 13.7.1 Burberry Company Information
- 13.7.2 Burberry Faux Fur Product Portfolios and Specifications
- 13.7.3 Burberry Faux Fur Sales, Revenue, Price and Gross Margin (2019-2024)
- 13.7.4 Burberry Main Business Overview
- 13.7.5 Burberry Latest Developments
- 13.8 LaSeine&Moi
 - 13.8.1 LaSeine&Moi Company Information
 - 13.8.2 LaSeine&Moi Faux Fur Product Portfolios and Specifications
- 13.8.3 LaSeine&Moi Faux Fur Sales, Revenue, Price and Gross Margin (2019-2024)
- 13.8.4 LaSeine&Moi Main Business Overview
- 13.8.5 LaSeine&Moi Latest Developments
- 13.9 Shrimps
 - 13.9.1 Shrimps Company Information
 - 13.9.2 Shrimps Faux Fur Product Portfolios and Specifications
 - 13.9.3 Shrimps Faux Fur Sales, Revenue, Price and Gross Margin (2019-2024)
 - 13.9.4 Shrimps Main Business Overview
 - 13.9.5 Shrimps Latest Developments
- 13.10 Unreal Fur
 - 13.10.1 Unreal Fur Company Information
 - 13.10.2 Unreal Fur Faux Fur Product Portfolios and Specifications
 - 13.10.3 Unreal Fur Faux Fur Sales, Revenue, Price and Gross Margin (2019-2024)
 - 13.10.4 Unreal Fur Main Business Overview
 - 13.10.5 Unreal Fur Latest Developments

14 RESEARCH FINDINGS AND CONCLUSION



List Of Tables

LIST OF TABLES

- Table 1. Faux Fur Annual Sales CAGR by Geographic Region (2019, 2023 & 2030) & (\$ millions)
- Table 2. Faux Fur Annual Sales CAGR by Country/Region (2019, 2023 & 2030) & (\$ millions)
- Table 3. Major Players of Imitation Lamb Hair
- Table 4. Major Players of Imitation Fox Hair
- Table 5. Major Players of Imitation Mink Hair
- Table 6. Major Players of Others
- Table 7. Global Faux Fur Sales by Type (2019-2024) & (K Units)
- Table 8. Global Faux Fur Sales Market Share by Type (2019-2024)
- Table 9. Global Faux Fur Revenue by Type (2019-2024) & (\$ million)
- Table 10. Global Faux Fur Revenue Market Share by Type (2019-2024)
- Table 11. Global Faux Fur Sale Price by Type (2019-2024) & (USD/Unit)
- Table 12. Global Faux Fur Sales by Application (2019-2024) & (K Units)
- Table 13. Global Faux Fur Sales Market Share by Application (2019-2024)
- Table 14. Global Faux Fur Revenue by Application (2019-2024)
- Table 15. Global Faux Fur Revenue Market Share by Application (2019-2024)
- Table 16. Global Faux Fur Sale Price by Application (2019-2024) & (USD/Unit)
- Table 17. Global Faux Fur Sales by Company (2019-2024) & (K Units)
- Table 18. Global Faux Fur Sales Market Share by Company (2019-2024)
- Table 19. Global Faux Fur Revenue by Company (2019-2024) (\$ Millions)
- Table 20. Global Faux Fur Revenue Market Share by Company (2019-2024)
- Table 21. Global Faux Fur Sale Price by Company (2019-2024) & (USD/Unit)
- Table 22. Key Manufacturers Faux Fur Producing Area Distribution and Sales Area
- Table 23. Players Faux Fur Products Offered
- Table 24. Faux Fur Concentration Ratio (CR3, CR5 and CR10) & (2019-2024)
- Table 25. New Products and Potential Entrants
- Table 26. Mergers & Acquisitions, Expansion
- Table 27. Global Faux Fur Sales by Geographic Region (2019-2024) & (K Units)
- Table 28. Global Faux Fur Sales Market Share Geographic Region (2019-2024)
- Table 29. Global Faux Fur Revenue by Geographic Region (2019-2024) & (\$ millions)
- Table 30. Global Faux Fur Revenue Market Share by Geographic Region (2019-2024)
- Table 31. Global Faux Fur Sales by Country/Region (2019-2024) & (K Units)
- Table 32. Global Faux Fur Sales Market Share by Country/Region (2019-2024)
- Table 33. Global Faux Fur Revenue by Country/Region (2019-2024) & (\$ millions)



- Table 34. Global Faux Fur Revenue Market Share by Country/Region (2019-2024)
- Table 35. Americas Faux Fur Sales by Country (2019-2024) & (K Units)
- Table 36. Americas Faux Fur Sales Market Share by Country (2019-2024)
- Table 37. Americas Faux Fur Revenue by Country (2019-2024) & (\$ Millions)
- Table 38. Americas Faux Fur Revenue Market Share by Country (2019-2024)
- Table 39. Americas Faux Fur Sales by Type (2019-2024) & (K Units)
- Table 40. Americas Faux Fur Sales by Application (2019-2024) & (K Units)
- Table 41. APAC Faux Fur Sales by Region (2019-2024) & (K Units)
- Table 42. APAC Faux Fur Sales Market Share by Region (2019-2024)
- Table 43. APAC Faux Fur Revenue by Region (2019-2024) & (\$ Millions)
- Table 44. APAC Faux Fur Revenue Market Share by Region (2019-2024)
- Table 45. APAC Faux Fur Sales by Type (2019-2024) & (K Units)
- Table 46. APAC Faux Fur Sales by Application (2019-2024) & (K Units)
- Table 47. Europe Faux Fur Sales by Country (2019-2024) & (K Units)
- Table 48. Europe Faux Fur Sales Market Share by Country (2019-2024)
- Table 49. Europe Faux Fur Revenue by Country (2019-2024) & (\$ Millions)
- Table 50. Europe Faux Fur Revenue Market Share by Country (2019-2024)
- Table 51. Europe Faux Fur Sales by Type (2019-2024) & (K Units)
- Table 52. Europe Faux Fur Sales by Application (2019-2024) & (K Units)
- Table 53. Middle East & Africa Faux Fur Sales by Country (2019-2024) & (K Units)
- Table 54. Middle East & Africa Faux Fur Sales Market Share by Country (2019-2024)
- Table 55. Middle East & Africa Faux Fur Revenue by Country (2019-2024) & (\$ Millions)
- Table 56. Middle East & Africa Faux Fur Revenue Market Share by Country (2019-2024)
- Table 57. Middle East & Africa Faux Fur Sales by Type (2019-2024) & (K Units)
- Table 58. Middle East & Africa Faux Fur Sales by Application (2019-2024) & (K Units)
- Table 59. Key Market Drivers & Growth Opportunities of Faux Fur
- Table 60. Key Market Challenges & Risks of Faux Fur
- Table 61. Key Industry Trends of Faux Fur
- Table 62. Faux Fur Raw Material
- Table 63. Key Suppliers of Raw Materials
- Table 64. Faux Fur Distributors List
- Table 65. Faux Fur Customer List
- Table 66. Global Faux Fur Sales Forecast by Region (2025-2030) & (K Units)
- Table 67. Global Faux Fur Revenue Forecast by Region (2025-2030) & (\$ millions)
- Table 68. Americas Faux Fur Sales Forecast by Country (2025-2030) & (K Units)
- Table 69. Americas Faux Fur Revenue Forecast by Country (2025-2030) & (\$ millions)
- Table 70. APAC Faux Fur Sales Forecast by Region (2025-2030) & (K Units)
- Table 71. APAC Faux Fur Revenue Forecast by Region (2025-2030) & (\$ millions)



- Table 72. Europe Faux Fur Sales Forecast by Country (2025-2030) & (K Units)
- Table 73. Europe Faux Fur Revenue Forecast by Country (2025-2030) & (\$ millions)
- Table 74. Middle East & Africa Faux Fur Sales Forecast by Country (2025-2030) & (K Units)
- Table 75. Middle East & Africa Faux Fur Revenue Forecast by Country (2025-2030) & (\$ millions)
- Table 76. Global Faux Fur Sales Forecast by Type (2025-2030) & (K Units)
- Table 77. Global Faux Fur Revenue Forecast by Type (2025-2030) & (\$ Millions)
- Table 78. Global Faux Fur Sales Forecast by Application (2025-2030) & (K Units)
- Table 79. Global Faux Fur Revenue Forecast by Application (2025-2030) & (\$ Millions)
- Table 80. Jakke Basic Information, Faux Fur Manufacturing Base, Sales Area and Its Competitors
- Table 81. Jakke Faux Fur Product Portfolios and Specifications
- Table 82. Jakke Faux Fur Sales (K Units), Revenue (\$ Million), Price (USD/Unit) and Gross Margin (2019-2024)
- Table 83. Jakke Main Business
- Table 84. Jakke Latest Developments
- Table 85. Stella McCartney Basic Information, Faux Fur Manufacturing Base, Sales Area and Its Competitors
- Table 86. Stella McCartney Faux Fur Product Portfolios and Specifications
- Table 87. Stella McCartney Faux Fur Sales (K Units), Revenue (\$ Million), Price (USD/Unit) and Gross Margin (2019-2024)
- Table 88. Stella McCartney Main Business
- Table 89. Stella McCartney Latest Developments
- Table 90. Prada Basic Information, Faux Fur Manufacturing Base, Sales Area and Its Competitors
- Table 91. Prada Faux Fur Product Portfolios and Specifications
- Table 92. Prada Faux Fur Sales (K Units), Revenue (\$ Million), Price (USD/Unit) and Gross Margin (2019-2024)
- Table 93. Prada Main Business
- Table 94. Prada Latest Developments
- Table 95. Chanel Basic Information, Faux Fur Manufacturing Base, Sales Area and Its Competitors
- Table 96. Chanel Faux Fur Product Portfolios and Specifications
- Table 97. Chanel Faux Fur Sales (K Units), Revenue (\$ Million), Price (USD/Unit) and Gross Margin (2019-2024)
- Table 98. Chanel Main Business
- Table 99. Chanel Latest Developments
- Table 100. Gucci Basic Information, Faux Fur Manufacturing Base, Sales Area and Its



Competitors

Table 101. Gucci Faux Fur Product Portfolios and Specifications

Table 102. Gucci Faux Fur Sales (K Units), Revenue (\$ Million), Price (USD/Unit) and Gross Margin (2019-2024)

Table 103. Gucci Main Business

Table 104. Gucci Latest Developments

Table 105. Givenchy Basic Information, Faux Fur Manufacturing Base, Sales Area and Its Competitors

Table 106. Givenchy Faux Fur Product Portfolios and Specifications

Table 107. Givenchy Faux Fur Sales (K Units), Revenue (\$ Million), Price (USD/Unit) and Gross Margin (2019-2024)

Table 108. Givenchy Main Business

Table 109. Givenchy Latest Developments

Table 110. Burberry Basic Information, Faux Fur Manufacturing Base, Sales Area and Its Competitors

Table 111. Burberry Faux Fur Product Portfolios and Specifications

Table 112. Burberry Faux Fur Sales (K Units), Revenue (\$ Million), Price (USD/Unit) and Gross Margin (2019-2024)

Table 113. Burberry Main Business

Table 114. Burberry Latest Developments

Table 115. LaSeine&Moi Basic Information, Faux Fur Manufacturing Base, Sales Area and Its Competitors

Table 116. LaSeine&Moi Faux Fur Product Portfolios and Specifications

Table 117. LaSeine&Moi Faux Fur Sales (K Units), Revenue (\$ Million), Price

(USD/Unit) and Gross Margin (2019-2024)

Table 118. LaSeine&Moi Main Business

Table 119. LaSeine&Moi Latest Developments

Table 120. Shrimps Basic Information, Faux Fur Manufacturing Base, Sales Area and Its Competitors

Table 121. Shrimps Faux Fur Product Portfolios and Specifications

Table 122. Shrimps Faux Fur Sales (K Units), Revenue (\$ Million), Price (USD/Unit) and Gross Margin (2019-2024)

Table 123. Shrimps Main Business

Table 124. Shrimps Latest Developments

Table 125. Unreal Fur Basic Information, Faux Fur Manufacturing Base, Sales Area and Its Competitors

Table 126. Unreal Fur Faux Fur Product Portfolios and Specifications

Table 127. Unreal Fur Faux Fur Sales (K Units), Revenue (\$ Million), Price (USD/Unit) and Gross Margin (2019-2024)



Table 128. Unreal Fur Main Business

Table 129. Unreal Fur Latest Developments



List Of Figures

LIST OF FIGURES

- Figure 1. Picture of Faux Fur
- Figure 2. Faux Fur Report Years Considered
- Figure 3. Research Objectives
- Figure 4. Research Methodology
- Figure 5. Research Process and Data Source
- Figure 6. Global Faux Fur Sales Growth Rate 2019-2030 (K Units)
- Figure 7. Global Faux Fur Revenue Growth Rate 2019-2030 (\$ Millions)
- Figure 8. Faux Fur Sales by Region (2019, 2023 & 2030) & (\$ Millions)
- Figure 9. Product Picture of Imitation Lamb Hair
- Figure 10. Product Picture of Imitation Fox Hair
- Figure 11. Product Picture of Imitation Mink Hair
- Figure 12. Product Picture of Others
- Figure 13. Global Faux Fur Sales Market Share by Type in 2023
- Figure 14. Global Faux Fur Revenue Market Share by Type (2019-2024)
- Figure 15. Faux Fur Consumed in Offline Sales
- Figure 16. Global Faux Fur Market: Offline Sales (2019-2024) & (K Units)
- Figure 17. Faux Fur Consumed in Online Sales
- Figure 18. Global Faux Fur Market: Online Sales (2019-2024) & (K Units)
- Figure 19. Global Faux Fur Sales Market Share by Application (2023)
- Figure 20. Global Faux Fur Revenue Market Share by Application in 2023
- Figure 21. Faux Fur Sales Market by Company in 2023 (K Units)
- Figure 22. Global Faux Fur Sales Market Share by Company in 2023
- Figure 23. Faux Fur Revenue Market by Company in 2023 (\$ Million)
- Figure 24. Global Faux Fur Revenue Market Share by Company in 2023
- Figure 25. Global Faux Fur Sales Market Share by Geographic Region (2019-2024)
- Figure 26. Global Faux Fur Revenue Market Share by Geographic Region in 2023
- Figure 27. Americas Faux Fur Sales 2019-2024 (K Units)
- Figure 28. Americas Faux Fur Revenue 2019-2024 (\$ Millions)
- Figure 29. APAC Faux Fur Sales 2019-2024 (K Units)
- Figure 30. APAC Faux Fur Revenue 2019-2024 (\$ Millions)
- Figure 31. Europe Faux Fur Sales 2019-2024 (K Units)
- Figure 32. Europe Faux Fur Revenue 2019-2024 (\$ Millions)
- Figure 33. Middle East & Africa Faux Fur Sales 2019-2024 (K Units)
- Figure 34. Middle East & Africa Faux Fur Revenue 2019-2024 (\$ Millions)
- Figure 35. Americas Faux Fur Sales Market Share by Country in 2023



- Figure 36. Americas Faux Fur Revenue Market Share by Country in 2023
- Figure 37. Americas Faux Fur Sales Market Share by Type (2019-2024)
- Figure 38. Americas Faux Fur Sales Market Share by Application (2019-2024)
- Figure 39. United States Faux Fur Revenue Growth 2019-2024 (\$ Millions)
- Figure 40. Canada Faux Fur Revenue Growth 2019-2024 (\$ Millions)
- Figure 41. Mexico Faux Fur Revenue Growth 2019-2024 (\$ Millions)
- Figure 42. Brazil Faux Fur Revenue Growth 2019-2024 (\$ Millions)
- Figure 43. APAC Faux Fur Sales Market Share by Region in 2023
- Figure 44. APAC Faux Fur Revenue Market Share by Regions in 2023
- Figure 45. APAC Faux Fur Sales Market Share by Type (2019-2024)
- Figure 46. APAC Faux Fur Sales Market Share by Application (2019-2024)
- Figure 47. China Faux Fur Revenue Growth 2019-2024 (\$ Millions)
- Figure 48. Japan Faux Fur Revenue Growth 2019-2024 (\$ Millions)
- Figure 49. South Korea Faux Fur Revenue Growth 2019-2024 (\$ Millions)
- Figure 50. Southeast Asia Faux Fur Revenue Growth 2019-2024 (\$ Millions)
- Figure 51. India Faux Fur Revenue Growth 2019-2024 (\$ Millions)
- Figure 52. Australia Faux Fur Revenue Growth 2019-2024 (\$ Millions)
- Figure 53. China Taiwan Faux Fur Revenue Growth 2019-2024 (\$ Millions)
- Figure 54. Europe Faux Fur Sales Market Share by Country in 2023
- Figure 55. Europe Faux Fur Revenue Market Share by Country in 2023
- Figure 56. Europe Faux Fur Sales Market Share by Type (2019-2024)
- Figure 57. Europe Faux Fur Sales Market Share by Application (2019-2024)
- Figure 58. Germany Faux Fur Revenue Growth 2019-2024 (\$ Millions)
- Figure 59. France Faux Fur Revenue Growth 2019-2024 (\$ Millions)
- Figure 60. UK Faux Fur Revenue Growth 2019-2024 (\$ Millions)
- Figure 61. Italy Faux Fur Revenue Growth 2019-2024 (\$ Millions)
- Figure 62. Russia Faux Fur Revenue Growth 2019-2024 (\$ Millions)
- Figure 63. Middle East & Africa Faux Fur Sales Market Share by Country in 2023
- Figure 64. Middle East & Africa Faux Fur Revenue Market Share by Country in 2023
- Figure 65. Middle East & Africa Faux Fur Sales Market Share by Type (2019-2024)
- Figure 66. Middle East & Africa Faux Fur Sales Market Share by Application (2019-2024)
- Figure 67. Egypt Faux Fur Revenue Growth 2019-2024 (\$ Millions)
- Figure 68. South Africa Faux Fur Revenue Growth 2019-2024 (\$ Millions)
- Figure 69. Israel Faux Fur Revenue Growth 2019-2024 (\$ Millions)
- Figure 70. Turkey Faux Fur Revenue Growth 2019-2024 (\$ Millions)
- Figure 71. GCC Country Faux Fur Revenue Growth 2019-2024 (\$ Millions)
- Figure 72. Manufacturing Cost Structure Analysis of Faux Fur in 2023
- Figure 73. Manufacturing Process Analysis of Faux Fur



- Figure 74. Industry Chain Structure of Faux Fur
- Figure 75. Channels of Distribution
- Figure 76. Global Faux Fur Sales Market Forecast by Region (2025-2030)
- Figure 77. Global Faux Fur Revenue Market Share Forecast by Region (2025-2030)
- Figure 78. Global Faux Fur Sales Market Share Forecast by Type (2025-2030)
- Figure 79. Global Faux Fur Revenue Market Share Forecast by Type (2025-2030)
- Figure 80. Global Faux Fur Sales Market Share Forecast by Application (2025-2030)
- Figure 81. Global Faux Fur Revenue Market Share Forecast by Application (2025-2030)



I would like to order

Product name: Global Faux Fur Market Growth 2024-2030

Product link: https://marketpublishers.com/r/GA358154BFDEN.html

Price: US\$ 3,660.00 (Single User License / Electronic Delivery)

If you want to order Corporate License or Hard Copy, please, contact our Customer

Service:

info@marketpublishers.com

Payment

To pay by Credit Card (Visa, MasterCard, American Express, PayPal), please, click button on product page https://marketpublishers.com/r/GA358154BFDEN.html

To pay by Wire Transfer, please, fill in your contact details in the form below:

First name:		
Last name:		
Email:		
Company:		
Address:		
City:		
Zip code:		
Country:		
Tel:		
Fax:		
Your message:		
	**All fields are required	
	Custumer signature	

Please, note that by ordering from marketpublishers.com you are agreeing to our Terms & Conditions at https://marketpublishers.com/docs/terms.html

To place an order via fax simply print this form, fill in the information below and fax the completed form to +44 20 7900 3970