

Global Fast Scarlet RC Base Market Growth 2024-2030

https://marketpublishers.com/r/G5869E0ED00CEN.html

Date: June 2024

Pages: 114

Price: US\$ 3,660.00 (Single User License)

ID: G5869E0ED00CEN

Abstracts

The report requires updating with new data and is sent in 48 hours after order is placed.

According to our LPI (LP Information) latest study, the global Fast Scarlet RC Base market size was valued at US\$ million in 2023. With growing demand in downstream market, the Fast Scarlet RC Base is forecast to a readjusted size of US\$ million by 2030 with a CAGR of % during review period.

The research report highlights the growth potential of the global Fast Scarlet RC Base market. Fast Scarlet RC Base are expected to show stable growth in the future market. However, product differentiation, reducing costs, and supply chain optimization remain crucial for the widespread adoption of Fast Scarlet RC Base. Market players need to invest in research and development, forge strategic partnerships, and align their offerings with evolving consumer preferences to capitalize on the immense opportunities presented by the Fast Scarlet RC Base market.

Fast Scarlet RC Base (CAS#27165-17-9) is a very important intermediate for dyes and organic pigments, and it can also be used directly.

Key Features:

The report on Fast Scarlet RC Base market reflects various aspects and provide valuable insights into the industry.

Market Size and Growth: The research report provide an overview of the current size and growth of the Fast Scarlet RC Base market. It may include historical data, market segmentation by Type (e.g., Purity ?98%, Purity ?99%), and regional breakdowns.

Market Drivers and Challenges: The report can identify and analyse the factors driving



the growth of the Fast Scarlet RC Base market, such as government regulations, environmental concerns, technological advancements, and changing consumer preferences. It can also highlight the challenges faced by the industry, including infrastructure limitations, range anxiety, and high upfront costs.

Competitive Landscape: The research report provides analysis of the competitive landscape within the Fast Scarlet RC Base market. It includes profiles of key players, their market share, strategies, and product offerings. The report can also highlight emerging players and their potential impact on the market.

Technological Developments: The research report can delve into the latest technological developments in the Fast Scarlet RC Base industry. This include advancements in Fast Scarlet RC Base technology, Fast Scarlet RC Base new entrants, Fast Scarlet RC Base new investment, and other innovations that are shaping the future of Fast Scarlet RC Base.

Downstream Procumbent Preference: The report can shed light on customer procumbent behaviour and adoption trends in the Fast Scarlet RC Base market. It includes factors influencing customer 'purchasing decisions, preferences for Fast Scarlet RC Base product.

Government Policies and Incentives: The research report analyse the impact of government policies and incentives on the Fast Scarlet RC Base market. This may include an assessment of regulatory frameworks, subsidies, tax incentives, and other measures aimed at promoting Fast Scarlet RC Base market. The report also evaluates the effectiveness of these policies in driving market growth.

Environmental Impact and Sustainability: The research report assess the environmental impact and sustainability aspects of the Fast Scarlet RC Base market.

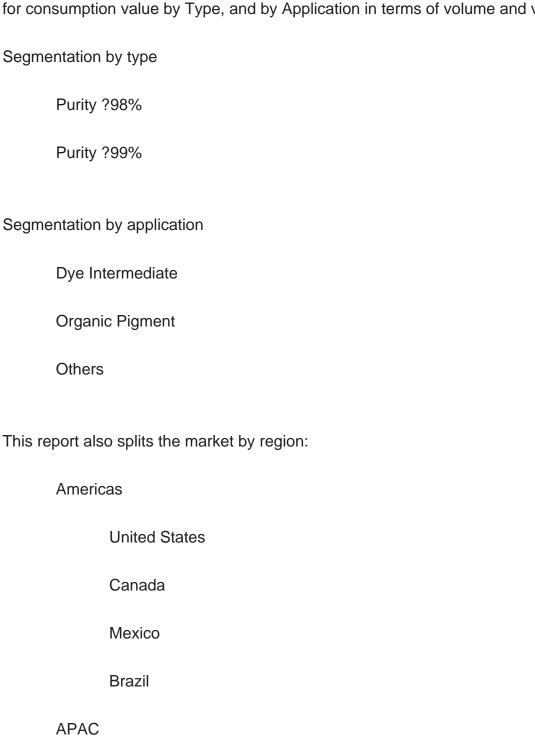
Market Forecasts and Future Outlook: Based on the analysis conducted, the research report provide market forecasts and outlook for the Fast Scarlet RC Base industry. This includes projections of market size, growth rates, regional trends, and predictions on technological advancements and policy developments.

Recommendations and Opportunities: The report conclude with recommendations for industry stakeholders, policymakers, and investors. It highlights potential opportunities for market players to capitalize on emerging trends, overcome challenges, and contribute to the growth and development of the Fast Scarlet RC Base market.



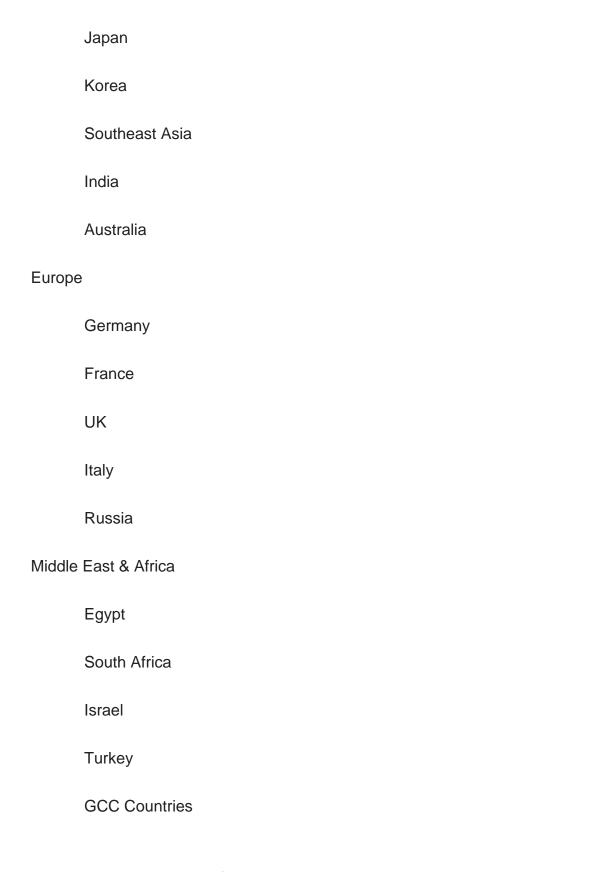
Market Segmentation:

Fast Scarlet RC Base market is split by Type and by Application. For the period 2019-2030, the growth among segments provides accurate calculations and forecasts for consumption value by Type, and by Application in terms of volume and value.



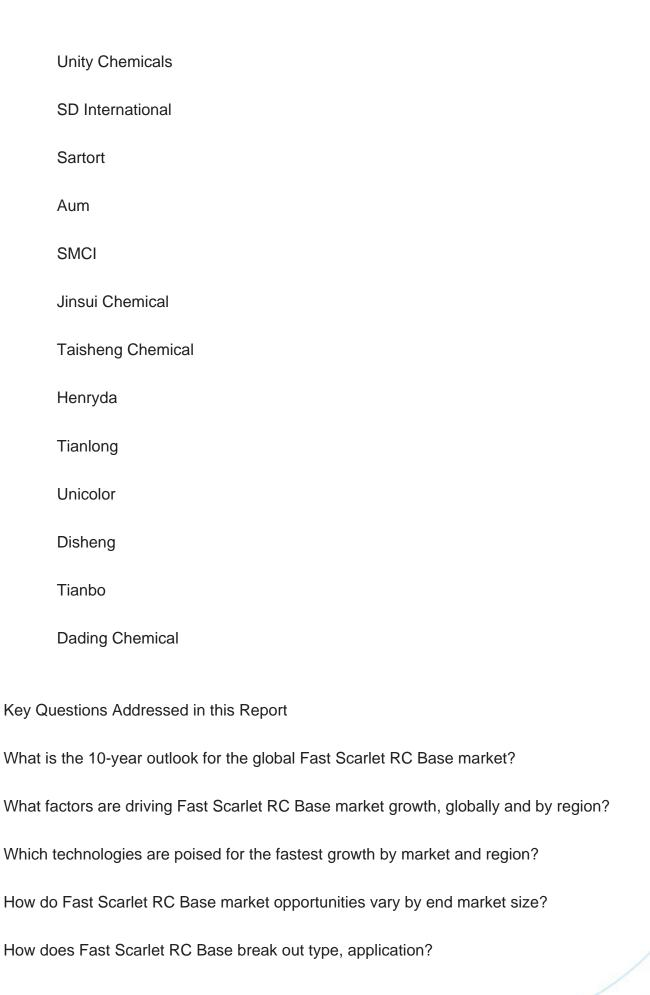
China





The below companies that are profiled have been selected based on inputs gathered from primary experts and analyzing the company's coverage, product portfolio, its market penetration.







Contents

1 SCOPE OF THE REPORT

- 1.1 Market Introduction
- 1.2 Years Considered
- 1.3 Research Objectives
- 1.4 Market Research Methodology
- 1.5 Research Process and Data Source
- 1.6 Economic Indicators
- 1.7 Currency Considered
- 1.8 Market Estimation Caveats

2 EXECUTIVE SUMMARY

- 2.1 World Market Overview
 - 2.1.1 Global Fast Scarlet RC Base Annual Sales 2019-2030
- 2.1.2 World Current & Future Analysis for Fast Scarlet RC Base by Geographic Region, 2019, 2023 & 2030
- 2.1.3 World Current & Future Analysis for Fast Scarlet RC Base by Country/Region, 2019, 2023 & 2030
- 2.2 Fast Scarlet RC Base Segment by Type
 - 2.2.1 Purity ?98%
 - 2.2.2 Purity ?99%
- 2.3 Fast Scarlet RC Base Sales by Type
 - 2.3.1 Global Fast Scarlet RC Base Sales Market Share by Type (2019-2024)
 - 2.3.2 Global Fast Scarlet RC Base Revenue and Market Share by Type (2019-2024)
 - 2.3.3 Global Fast Scarlet RC Base Sale Price by Type (2019-2024)
- 2.4 Fast Scarlet RC Base Segment by Application
 - 2.4.1 Dye Intermediate
 - 2.4.2 Organic Pigment
 - 2.4.3 Others
- 2.5 Fast Scarlet RC Base Sales by Application
 - 2.5.1 Global Fast Scarlet RC Base Sale Market Share by Application (2019-2024)
- 2.5.2 Global Fast Scarlet RC Base Revenue and Market Share by Application (2019-2024)
 - 2.5.3 Global Fast Scarlet RC Base Sale Price by Application (2019-2024)

3 GLOBAL FAST SCARLET RC BASE BY COMPANY



- 3.1 Global Fast Scarlet RC Base Breakdown Data by Company
 - 3.1.1 Global Fast Scarlet RC Base Annual Sales by Company (2019-2024)
 - 3.1.2 Global Fast Scarlet RC Base Sales Market Share by Company (2019-2024)
- 3.2 Global Fast Scarlet RC Base Annual Revenue by Company (2019-2024)
 - 3.2.1 Global Fast Scarlet RC Base Revenue by Company (2019-2024)
- 3.2.2 Global Fast Scarlet RC Base Revenue Market Share by Company (2019-2024)
- 3.3 Global Fast Scarlet RC Base Sale Price by Company
- 3.4 Key Manufacturers Fast Scarlet RC Base Producing Area Distribution, Sales Area, Product Type
 - 3.4.1 Key Manufacturers Fast Scarlet RC Base Product Location Distribution
 - 3.4.2 Players Fast Scarlet RC Base Products Offered
- 3.5 Market Concentration Rate Analysis
 - 3.5.1 Competition Landscape Analysis
 - 3.5.2 Concentration Ratio (CR3, CR5 and CR10) & (2019-2024)
- 3.6 New Products and Potential Entrants
- 3.7 Mergers & Acquisitions, Expansion

4 WORLD HISTORIC REVIEW FOR FAST SCARLET RC BASE BY GEOGRAPHIC REGION

- 4.1 World Historic Fast Scarlet RC Base Market Size by Geographic Region (2019-2024)
 - 4.1.1 Global Fast Scarlet RC Base Annual Sales by Geographic Region (2019-2024)
- 4.1.2 Global Fast Scarlet RC Base Annual Revenue by Geographic Region (2019-2024)
- 4.2 World Historic Fast Scarlet RC Base Market Size by Country/Region (2019-2024)
- 4.2.1 Global Fast Scarlet RC Base Annual Sales by Country/Region (2019-2024)
- 4.2.2 Global Fast Scarlet RC Base Annual Revenue by Country/Region (2019-2024)
- 4.3 Americas Fast Scarlet RC Base Sales Growth
- 4.4 APAC Fast Scarlet RC Base Sales Growth
- 4.5 Europe Fast Scarlet RC Base Sales Growth
- 4.6 Middle East & Africa Fast Scarlet RC Base Sales Growth

5 AMERICAS

- 5.1 Americas Fast Scarlet RC Base Sales by Country
- 5.1.1 Americas Fast Scarlet RC Base Sales by Country (2019-2024)
- 5.1.2 Americas Fast Scarlet RC Base Revenue by Country (2019-2024)



- 5.2 Americas Fast Scarlet RC Base Sales by Type
- 5.3 Americas Fast Scarlet RC Base Sales by Application
- 5.4 United States
- 5.5 Canada
- 5.6 Mexico
- 5.7 Brazil

6 APAC

- 6.1 APAC Fast Scarlet RC Base Sales by Region
 - 6.1.1 APAC Fast Scarlet RC Base Sales by Region (2019-2024)
 - 6.1.2 APAC Fast Scarlet RC Base Revenue by Region (2019-2024)
- 6.2 APAC Fast Scarlet RC Base Sales by Type
- 6.3 APAC Fast Scarlet RC Base Sales by Application
- 6.4 China
- 6.5 Japan
- 6.6 South Korea
- 6.7 Southeast Asia
- 6.8 India
- 6.9 Australia
- 6.10 China Taiwan

7 EUROPE

- 7.1 Europe Fast Scarlet RC Base by Country
 - 7.1.1 Europe Fast Scarlet RC Base Sales by Country (2019-2024)
 - 7.1.2 Europe Fast Scarlet RC Base Revenue by Country (2019-2024)
- 7.2 Europe Fast Scarlet RC Base Sales by Type
- 7.3 Europe Fast Scarlet RC Base Sales by Application
- 7.4 Germany
- 7.5 France
- 7.6 UK
- 7.7 Italy
- 7.8 Russia

8 MIDDLE EAST & AFRICA

- 8.1 Middle East & Africa Fast Scarlet RC Base by Country
 - 8.1.1 Middle East & Africa Fast Scarlet RC Base Sales by Country (2019-2024)



- 8.1.2 Middle East & Africa Fast Scarlet RC Base Revenue by Country (2019-2024)
- 8.2 Middle East & Africa Fast Scarlet RC Base Sales by Type
- 8.3 Middle East & Africa Fast Scarlet RC Base Sales by Application
- 8.4 Egypt
- 8.5 South Africa
- 8.6 Israel
- 8.7 Turkey
- 8.8 GCC Countries

9 MARKET DRIVERS, CHALLENGES AND TRENDS

- 9.1 Market Drivers & Growth Opportunities
- 9.2 Market Challenges & Risks
- 9.3 Industry Trends

10 MANUFACTURING COST STRUCTURE ANALYSIS

- 10.1 Raw Material and Suppliers
- 10.2 Manufacturing Cost Structure Analysis of Fast Scarlet RC Base
- 10.3 Manufacturing Process Analysis of Fast Scarlet RC Base
- 10.4 Industry Chain Structure of Fast Scarlet RC Base

11 MARKETING, DISTRIBUTORS AND CUSTOMER

- 11.1 Sales Channel
 - 11.1.1 Direct Channels
 - 11.1.2 Indirect Channels
- 11.2 Fast Scarlet RC Base Distributors
- 11.3 Fast Scarlet RC Base Customer

12 WORLD FORECAST REVIEW FOR FAST SCARLET RC BASE BY GEOGRAPHIC REGION

- 12.1 Global Fast Scarlet RC Base Market Size Forecast by Region
 - 12.1.1 Global Fast Scarlet RC Base Forecast by Region (2025-2030)
 - 12.1.2 Global Fast Scarlet RC Base Annual Revenue Forecast by Region (2025-2030)
- 12.2 Americas Forecast by Country
- 12.3 APAC Forecast by Region
- 12.4 Europe Forecast by Country



- 12.5 Middle East & Africa Forecast by Country
- 12.6 Global Fast Scarlet RC Base Forecast by Type
- 12.7 Global Fast Scarlet RC Base Forecast by Application

13 KEY PLAYERS ANALYSIS

- 13.1 Unity Chemicals
 - 13.1.1 Unity Chemicals Company Information
 - 13.1.2 Unity Chemicals Fast Scarlet RC Base Product Portfolios and Specifications
- 13.1.3 Unity Chemicals Fast Scarlet RC Base Sales, Revenue, Price and Gross Margin (2019-2024)
 - 13.1.4 Unity Chemicals Main Business Overview
 - 13.1.5 Unity Chemicals Latest Developments
- 13.2 SD International
 - 13.2.1 SD International Company Information
 - 13.2.2 SD International Fast Scarlet RC Base Product Portfolios and Specifications
- 13.2.3 SD International Fast Scarlet RC Base Sales, Revenue, Price and Gross Margin (2019-2024)
 - 13.2.4 SD International Main Business Overview
 - 13.2.5 SD International Latest Developments
- 13.3 Sartort
 - 13.3.1 Sartort Company Information
 - 13.3.2 Sartort Fast Scarlet RC Base Product Portfolios and Specifications
- 13.3.3 Sartort Fast Scarlet RC Base Sales, Revenue, Price and Gross Margin (2019-2024)
 - 13.3.4 Sartort Main Business Overview
 - 13.3.5 Sartort Latest Developments
- 13.4 Aum
 - 13.4.1 Aum Company Information
 - 13.4.2 Aum Fast Scarlet RC Base Product Portfolios and Specifications
- 13.4.3 Aum Fast Scarlet RC Base Sales, Revenue, Price and Gross Margin (2019-2024)
 - 13.4.4 Aum Main Business Overview
 - 13.4.5 Aum Latest Developments
- 13.5 SMCI
 - 13.5.1 SMCI Company Information
 - 13.5.2 SMCI Fast Scarlet RC Base Product Portfolios and Specifications
- 13.5.3 SMCI Fast Scarlet RC Base Sales, Revenue, Price and Gross Margin (2019-2024)



- 13.5.4 SMCI Main Business Overview
- 13.5.5 SMCI Latest Developments
- 13.6 Jinsui Chemical
 - 13.6.1 Jinsui Chemical Company Information
 - 13.6.2 Jinsui Chemical Fast Scarlet RC Base Product Portfolios and Specifications
- 13.6.3 Jinsui Chemical Fast Scarlet RC Base Sales, Revenue, Price and Gross Margin (2019-2024)
 - 13.6.4 Jinsui Chemical Main Business Overview
 - 13.6.5 Jinsui Chemical Latest Developments
- 13.7 Taisheng Chemical
 - 13.7.1 Taisheng Chemical Company Information
 - 13.7.2 Taisheng Chemical Fast Scarlet RC Base Product Portfolios and Specifications
- 13.7.3 Taisheng Chemical Fast Scarlet RC Base Sales, Revenue, Price and Gross Margin (2019-2024)
 - 13.7.4 Taisheng Chemical Main Business Overview
 - 13.7.5 Taisheng Chemical Latest Developments
- 13.8 Henryda
 - 13.8.1 Henryda Company Information
 - 13.8.2 Henryda Fast Scarlet RC Base Product Portfolios and Specifications
- 13.8.3 Henryda Fast Scarlet RC Base Sales, Revenue, Price and Gross Margin (2019-2024)
 - 13.8.4 Henryda Main Business Overview
 - 13.8.5 Henryda Latest Developments
- 13.9 Tianlong
 - 13.9.1 Tianlong Company Information
 - 13.9.2 Tianlong Fast Scarlet RC Base Product Portfolios and Specifications
- 13.9.3 Tianlong Fast Scarlet RC Base Sales, Revenue, Price and Gross Margin (2019-2024)
 - 13.9.4 Tianlong Main Business Overview
 - 13.9.5 Tianlong Latest Developments
- 13.10 Unicolor
 - 13.10.1 Unicolor Company Information
 - 13.10.2 Unicolor Fast Scarlet RC Base Product Portfolios and Specifications
- 13.10.3 Unicolor Fast Scarlet RC Base Sales, Revenue, Price and Gross Margin (2019-2024)
 - 13.10.4 Unicolor Main Business Overview
 - 13.10.5 Unicolor Latest Developments
- 13.11 Disheng
- 13.11.1 Disheng Company Information



- 13.11.2 Disheng Fast Scarlet RC Base Product Portfolios and Specifications
- 13.11.3 Disheng Fast Scarlet RC Base Sales, Revenue, Price and Gross Margin (2019-2024)
 - 13.11.4 Disheng Main Business Overview
 - 13.11.5 Disheng Latest Developments
- 13.12 Tianbo
 - 13.12.1 Tianbo Company Information
 - 13.12.2 Tianbo Fast Scarlet RC Base Product Portfolios and Specifications
- 13.12.3 Tianbo Fast Scarlet RC Base Sales, Revenue, Price and Gross Margin (2019-2024)
 - 13.12.4 Tianbo Main Business Overview
 - 13.12.5 Tianbo Latest Developments
- 13.13 Dading Chemical
 - 13.13.1 Dading Chemical Company Information
- 13.13.2 Dading Chemical Fast Scarlet RC Base Product Portfolios and Specifications
- 13.13.3 Dading Chemical Fast Scarlet RC Base Sales, Revenue, Price and Gross Margin (2019-2024)
 - 13.13.4 Dading Chemical Main Business Overview
 - 13.13.5 Dading Chemical Latest Developments

14 RESEARCH FINDINGS AND CONCLUSION



List Of Tables

LIST OF TABLES

- Table 1. Fast Scarlet RC Base Annual Sales CAGR by Geographic Region (2019, 2023 & 2030) & (\$ millions)
- Table 2. Fast Scarlet RC Base Annual Sales CAGR by Country/Region (2019, 2023 & 2030) & (\$ millions)
- Table 3. Major Players of Purity ?98%
- Table 4. Major Players of Purity ?99%
- Table 5. Global Fast Scarlet RC Base Sales by Type (2019-2024) & (Tons)
- Table 6. Global Fast Scarlet RC Base Sales Market Share by Type (2019-2024)
- Table 7. Global Fast Scarlet RC Base Revenue by Type (2019-2024) & (\$ million)
- Table 8. Global Fast Scarlet RC Base Revenue Market Share by Type (2019-2024)
- Table 9. Global Fast Scarlet RC Base Sale Price by Type (2019-2024) & (US\$/Ton)
- Table 10. Global Fast Scarlet RC Base Sales by Application (2019-2024) & (Tons)
- Table 11. Global Fast Scarlet RC Base Sales Market Share by Application (2019-2024)
- Table 12. Global Fast Scarlet RC Base Revenue by Application (2019-2024)
- Table 13. Global Fast Scarlet RC Base Revenue Market Share by Application (2019-2024)
- Table 14. Global Fast Scarlet RC Base Sale Price by Application (2019-2024) & (US\$/Ton)
- Table 15. Global Fast Scarlet RC Base Sales by Company (2019-2024) & (Tons)
- Table 16. Global Fast Scarlet RC Base Sales Market Share by Company (2019-2024)
- Table 17. Global Fast Scarlet RC Base Revenue by Company (2019-2024) (\$ Millions)
- Table 18. Global Fast Scarlet RC Base Revenue Market Share by Company (2019-2024)
- Table 19. Global Fast Scarlet RC Base Sale Price by Company (2019-2024) & (US\$/Ton)
- Table 20. Key Manufacturers Fast Scarlet RC Base Producing Area Distribution and Sales Area
- Table 21. Players Fast Scarlet RC Base Products Offered
- Table 22. Fast Scarlet RC Base Concentration Ratio (CR3, CR5 and CR10) & (2019-2024)
- Table 23. New Products and Potential Entrants
- Table 24. Mergers & Acquisitions, Expansion
- Table 25. Global Fast Scarlet RC Base Sales by Geographic Region (2019-2024) & (Tons)
- Table 26. Global Fast Scarlet RC Base Sales Market Share Geographic Region



(2019-2024)

- Table 27. Global Fast Scarlet RC Base Revenue by Geographic Region (2019-2024) & (\$ millions)
- Table 28. Global Fast Scarlet RC Base Revenue Market Share by Geographic Region (2019-2024)
- Table 29. Global Fast Scarlet RC Base Sales by Country/Region (2019-2024) & (Tons)
- Table 30. Global Fast Scarlet RC Base Sales Market Share by Country/Region (2019-2024)
- Table 31. Global Fast Scarlet RC Base Revenue by Country/Region (2019-2024) & (\$ millions)
- Table 32. Global Fast Scarlet RC Base Revenue Market Share by Country/Region (2019-2024)
- Table 33. Americas Fast Scarlet RC Base Sales by Country (2019-2024) & (Tons)
- Table 34. Americas Fast Scarlet RC Base Sales Market Share by Country (2019-2024)
- Table 35. Americas Fast Scarlet RC Base Revenue by Country (2019-2024) & (\$ Millions)
- Table 36. Americas Fast Scarlet RC Base Revenue Market Share by Country (2019-2024)
- Table 37. Americas Fast Scarlet RC Base Sales by Type (2019-2024) & (Tons)
- Table 38. Americas Fast Scarlet RC Base Sales by Application (2019-2024) & (Tons)
- Table 39. APAC Fast Scarlet RC Base Sales by Region (2019-2024) & (Tons)
- Table 40. APAC Fast Scarlet RC Base Sales Market Share by Region (2019-2024)
- Table 41. APAC Fast Scarlet RC Base Revenue by Region (2019-2024) & (\$ Millions)
- Table 42. APAC Fast Scarlet RC Base Revenue Market Share by Region (2019-2024)
- Table 43. APAC Fast Scarlet RC Base Sales by Type (2019-2024) & (Tons)
- Table 44. APAC Fast Scarlet RC Base Sales by Application (2019-2024) & (Tons)
- Table 45. Europe Fast Scarlet RC Base Sales by Country (2019-2024) & (Tons)
- Table 46. Europe Fast Scarlet RC Base Sales Market Share by Country (2019-2024)
- Table 47. Europe Fast Scarlet RC Base Revenue by Country (2019-2024) & (\$ Millions)
- Table 48. Europe Fast Scarlet RC Base Revenue Market Share by Country (2019-2024)
- Table 49. Europe Fast Scarlet RC Base Sales by Type (2019-2024) & (Tons)
- Table 50. Europe Fast Scarlet RC Base Sales by Application (2019-2024) & (Tons)
- Table 51. Middle East & Africa Fast Scarlet RC Base Sales by Country (2019-2024) & (Tons)
- Table 52. Middle East & Africa Fast Scarlet RC Base Sales Market Share by Country (2019-2024)
- Table 53. Middle East & Africa Fast Scarlet RC Base Revenue by Country (2019-2024) & (\$ Millions)
- Table 54. Middle East & Africa Fast Scarlet RC Base Revenue Market Share by



Country (2019-2024)

Table 55. Middle East & Africa Fast Scarlet RC Base Sales by Type (2019-2024) & (Tons)

Table 56. Middle East & Africa Fast Scarlet RC Base Sales by Application (2019-2024) & (Tons)

Table 57. Key Market Drivers & Growth Opportunities of Fast Scarlet RC Base

Table 58. Key Market Challenges & Risks of Fast Scarlet RC Base

Table 59. Key Industry Trends of Fast Scarlet RC Base

Table 60. Fast Scarlet RC Base Raw Material

Table 61. Key Suppliers of Raw Materials

Table 62. Fast Scarlet RC Base Distributors List

Table 63. Fast Scarlet RC Base Customer List

Table 64. Global Fast Scarlet RC Base Sales Forecast by Region (2025-2030) & (Tons)

Table 65. Global Fast Scarlet RC Base Revenue Forecast by Region (2025-2030) & (\$ millions)

Table 66. Americas Fast Scarlet RC Base Sales Forecast by Country (2025-2030) & (Tons)

Table 67. Americas Fast Scarlet RC Base Revenue Forecast by Country (2025-2030) & (\$ millions)

Table 68. APAC Fast Scarlet RC Base Sales Forecast by Region (2025-2030) & (Tons)

Table 69. APAC Fast Scarlet RC Base Revenue Forecast by Region (2025-2030) & (\$ millions)

Table 70. Europe Fast Scarlet RC Base Sales Forecast by Country (2025-2030) & (Tons)

Table 71. Europe Fast Scarlet RC Base Revenue Forecast by Country (2025-2030) & (\$ millions)

Table 72. Middle East & Africa Fast Scarlet RC Base Sales Forecast by Country (2025-2030) & (Tons)

Table 73. Middle East & Africa Fast Scarlet RC Base Revenue Forecast by Country (2025-2030) & (\$ millions)

Table 74. Global Fast Scarlet RC Base Sales Forecast by Type (2025-2030) & (Tons)

Table 75. Global Fast Scarlet RC Base Revenue Forecast by Type (2025-2030) & (\$ Millions)

Table 76. Global Fast Scarlet RC Base Sales Forecast by Application (2025-2030) & (Tons)

Table 77. Global Fast Scarlet RC Base Revenue Forecast by Application (2025-2030) & (\$ Millions)

Table 78. Unity Chemicals Basic Information, Fast Scarlet RC Base Manufacturing Base, Sales Area and Its Competitors



Table 79. Unity Chemicals Fast Scarlet RC Base Product Portfolios and Specifications

Table 80. Unity Chemicals Fast Scarlet RC Base Sales (Tons), Revenue (\$ Million),

Price (US\$/Ton) and Gross Margin (2019-2024)

Table 81. Unity Chemicals Main Business

Table 82. Unity Chemicals Latest Developments

Table 83. SD International Basic Information, Fast Scarlet RC Base Manufacturing

Base, Sales Area and Its Competitors

Table 84. SD International Fast Scarlet RC Base Product Portfolios and Specifications

Table 85. SD International Fast Scarlet RC Base Sales (Tons), Revenue (\$ Million),

Price (US\$/Ton) and Gross Margin (2019-2024)

Table 86. SD International Main Business

Table 87. SD International Latest Developments

Table 88. Sartort Basic Information, Fast Scarlet RC Base Manufacturing Base, Sales

Area and Its Competitors

Table 89. Sartort Fast Scarlet RC Base Product Portfolios and Specifications

Table 90. Sartort Fast Scarlet RC Base Sales (Tons), Revenue (\$ Million), Price

(US\$/Ton) and Gross Margin (2019-2024)

Table 91. Sartort Main Business

Table 92. Sartort Latest Developments

Table 93. Aum Basic Information, Fast Scarlet RC Base Manufacturing Base, Sales

Area and Its Competitors

Table 94. Aum Fast Scarlet RC Base Product Portfolios and Specifications

Table 95. Aum Fast Scarlet RC Base Sales (Tons), Revenue (\$ Million), Price

(US\$/Ton) and Gross Margin (2019-2024)

Table 96. Aum Main Business

Table 97. Aum Latest Developments

Table 98. SMCI Basic Information, Fast Scarlet RC Base Manufacturing Base, Sales

Area and Its Competitors

Table 99. SMCI Fast Scarlet RC Base Product Portfolios and Specifications

Table 100. SMCI Fast Scarlet RC Base Sales (Tons), Revenue (\$ Million), Price

(US\$/Ton) and Gross Margin (2019-2024)

Table 101. SMCI Main Business

Table 102. SMCI Latest Developments

Table 103. Jinsui Chemical Basic Information, Fast Scarlet RC Base Manufacturing

Base, Sales Area and Its Competitors

Table 104. Jinsui Chemical Fast Scarlet RC Base Product Portfolios and Specifications

Table 105. Jinsui Chemical Fast Scarlet RC Base Sales (Tons), Revenue (\$ Million),

Price (US\$/Ton) and Gross Margin (2019-2024)

Table 106. Jinsui Chemical Main Business



Table 107. Jinsui Chemical Latest Developments

Table 108. Taisheng Chemical Basic Information, Fast Scarlet RC Base Manufacturing

Base, Sales Area and Its Competitors

Table 109. Taisheng Chemical Fast Scarlet RC Base Product Portfolios and

Specifications

Table 110. Taisheng Chemical Fast Scarlet RC Base Sales (Tons), Revenue (\$ Million),

Price (US\$/Ton) and Gross Margin (2019-2024)

Table 111. Taisheng Chemical Main Business

Table 112. Taisheng Chemical Latest Developments

Table 113. Henryda Basic Information, Fast Scarlet RC Base Manufacturing Base,

Sales Area and Its Competitors

Table 114. Henryda Fast Scarlet RC Base Product Portfolios and Specifications

Table 115. Henryda Fast Scarlet RC Base Sales (Tons), Revenue (\$ Million), Price

(US\$/Ton) and Gross Margin (2019-2024)

Table 116. Henryda Main Business

Table 117. Henryda Latest Developments

Table 118. Tianlong Basic Information, Fast Scarlet RC Base Manufacturing Base,

Sales Area and Its Competitors

Table 119. Tianlong Fast Scarlet RC Base Product Portfolios and Specifications

Table 120. Tianlong Fast Scarlet RC Base Sales (Tons), Revenue (\$ Million), Price

(US\$/Ton) and Gross Margin (2019-2024)

Table 121. Tianlong Main Business

Table 122. Tianlong Latest Developments

Table 123. Unicolor Basic Information, Fast Scarlet RC Base Manufacturing Base,

Sales Area and Its Competitors

Table 124. Unicolor Fast Scarlet RC Base Product Portfolios and Specifications

Table 125. Unicolor Fast Scarlet RC Base Sales (Tons), Revenue (\$ Million), Price

(US\$/Ton) and Gross Margin (2019-2024)

Table 126. Unicolor Main Business

Table 127. Unicolor Latest Developments

Table 128. Disheng Basic Information, Fast Scarlet RC Base Manufacturing Base,

Sales Area and Its Competitors

Table 129. Disheng Fast Scarlet RC Base Product Portfolios and Specifications

Table 130. Disheng Fast Scarlet RC Base Sales (Tons), Revenue (\$ Million), Price

(US\$/Ton) and Gross Margin (2019-2024)

Table 131. Disheng Main Business

Table 132. Disheng Latest Developments

Table 133. Tianbo Basic Information, Fast Scarlet RC Base Manufacturing Base, Sales

Area and Its Competitors



Table 134. Tianbo Fast Scarlet RC Base Product Portfolios and Specifications

Table 135. Tianbo Fast Scarlet RC Base Sales (Tons), Revenue (\$ Million), Price

(US\$/Ton) and Gross Margin (2019-2024)

Table 136. Tianbo Main Business

Table 137. Tianbo Latest Developments

Table 138. Dading Chemical Basic Information, Fast Scarlet RC Base Manufacturing

Base, Sales Area and Its Competitors

Table 139. Dading Chemical Fast Scarlet RC Base Product Portfolios and

Specifications

Table 140. Dading Chemical Fast Scarlet RC Base Sales (Tons), Revenue (\$ Million),

Price (US\$/Ton) and Gross Margin (2019-2024)

Table 141. Dading Chemical Main Business

Table 142. Dading Chemical Latest Developments



List Of Figures

LIST OF FIGURES

- Figure 1. Picture of Fast Scarlet RC Base
- Figure 2. Fast Scarlet RC Base Report Years Considered
- Figure 3. Research Objectives
- Figure 4. Research Methodology
- Figure 5. Research Process and Data Source
- Figure 6. Global Fast Scarlet RC Base Sales Growth Rate 2019-2030 (Tons)
- Figure 7. Global Fast Scarlet RC Base Revenue Growth Rate 2019-2030 (\$ Millions)
- Figure 8. Fast Scarlet RC Base Sales by Region (2019, 2023 & 2030) & (\$ Millions)
- Figure 9. Product Picture of Purity ?98%
- Figure 10. Product Picture of Purity ?99%
- Figure 11. Global Fast Scarlet RC Base Sales Market Share by Type in 2023
- Figure 12. Global Fast Scarlet RC Base Revenue Market Share by Type (2019-2024)
- Figure 13. Fast Scarlet RC Base Consumed in Dye Intermediate
- Figure 14. Global Fast Scarlet RC Base Market: Dye Intermediate (2019-2024) & (Tons)
- Figure 15. Fast Scarlet RC Base Consumed in Organic Pigment
- Figure 16. Global Fast Scarlet RC Base Market: Organic Pigment (2019-2024) & (Tons)
- Figure 17. Fast Scarlet RC Base Consumed in Others
- Figure 18. Global Fast Scarlet RC Base Market: Others (2019-2024) & (Tons)
- Figure 19. Global Fast Scarlet RC Base Sales Market Share by Application (2023)
- Figure 20. Global Fast Scarlet RC Base Revenue Market Share by Application in 2023
- Figure 21. Fast Scarlet RC Base Sales Market by Company in 2023 (Tons)
- Figure 22. Global Fast Scarlet RC Base Sales Market Share by Company in 2023
- Figure 23. Fast Scarlet RC Base Revenue Market by Company in 2023 (\$ Million)
- Figure 24. Global Fast Scarlet RC Base Revenue Market Share by Company in 2023
- Figure 25. Global Fast Scarlet RC Base Sales Market Share by Geographic Region (2019-2024)
- Figure 26. Global Fast Scarlet RC Base Revenue Market Share by Geographic Region in 2023
- Figure 27. Americas Fast Scarlet RC Base Sales 2019-2024 (Tons)
- Figure 28. Americas Fast Scarlet RC Base Revenue 2019-2024 (\$ Millions)
- Figure 29. APAC Fast Scarlet RC Base Sales 2019-2024 (Tons)
- Figure 30. APAC Fast Scarlet RC Base Revenue 2019-2024 (\$ Millions)
- Figure 31. Europe Fast Scarlet RC Base Sales 2019-2024 (Tons)
- Figure 32. Europe Fast Scarlet RC Base Revenue 2019-2024 (\$ Millions)
- Figure 33. Middle East & Africa Fast Scarlet RC Base Sales 2019-2024 (Tons)



- Figure 34. Middle East & Africa Fast Scarlet RC Base Revenue 2019-2024 (\$ Millions)
- Figure 35. Americas Fast Scarlet RC Base Sales Market Share by Country in 2023
- Figure 36. Americas Fast Scarlet RC Base Revenue Market Share by Country in 2023
- Figure 37. Americas Fast Scarlet RC Base Sales Market Share by Type (2019-2024)
- Figure 38. Americas Fast Scarlet RC Base Sales Market Share by Application (2019-2024)
- Figure 39. United States Fast Scarlet RC Base Revenue Growth 2019-2024 (\$ Millions)
- Figure 40. Canada Fast Scarlet RC Base Revenue Growth 2019-2024 (\$ Millions)
- Figure 41. Mexico Fast Scarlet RC Base Revenue Growth 2019-2024 (\$ Millions)
- Figure 42. Brazil Fast Scarlet RC Base Revenue Growth 2019-2024 (\$ Millions)
- Figure 43. APAC Fast Scarlet RC Base Sales Market Share by Region in 2023
- Figure 44. APAC Fast Scarlet RC Base Revenue Market Share by Regions in 2023
- Figure 45. APAC Fast Scarlet RC Base Sales Market Share by Type (2019-2024)
- Figure 46. APAC Fast Scarlet RC Base Sales Market Share by Application (2019-2024)
- Figure 47. China Fast Scarlet RC Base Revenue Growth 2019-2024 (\$ Millions)
- Figure 48. Japan Fast Scarlet RC Base Revenue Growth 2019-2024 (\$ Millions)
- Figure 49. South Korea Fast Scarlet RC Base Revenue Growth 2019-2024 (\$ Millions)
- Figure 50. Southeast Asia Fast Scarlet RC Base Revenue Growth 2019-2024 (\$ Millions)
- Figure 51. India Fast Scarlet RC Base Revenue Growth 2019-2024 (\$ Millions)
- Figure 52. Australia Fast Scarlet RC Base Revenue Growth 2019-2024 (\$ Millions)
- Figure 53. China Taiwan Fast Scarlet RC Base Revenue Growth 2019-2024 (\$ Millions)
- Figure 54. Europe Fast Scarlet RC Base Sales Market Share by Country in 2023
- Figure 55. Europe Fast Scarlet RC Base Revenue Market Share by Country in 2023
- Figure 56. Europe Fast Scarlet RC Base Sales Market Share by Type (2019-2024)
- Figure 57. Europe Fast Scarlet RC Base Sales Market Share by Application (2019-2024)
- Figure 58. Germany Fast Scarlet RC Base Revenue Growth 2019-2024 (\$ Millions)
- Figure 59. France Fast Scarlet RC Base Revenue Growth 2019-2024 (\$ Millions)
- Figure 60. UK Fast Scarlet RC Base Revenue Growth 2019-2024 (\$ Millions)
- Figure 61. Italy Fast Scarlet RC Base Revenue Growth 2019-2024 (\$ Millions)
- Figure 62. Russia Fast Scarlet RC Base Revenue Growth 2019-2024 (\$ Millions)
- Figure 63. Middle East & Africa Fast Scarlet RC Base Sales Market Share by Country in 2023
- Figure 64. Middle East & Africa Fast Scarlet RC Base Revenue Market Share by Country in 2023
- Figure 65. Middle East & Africa Fast Scarlet RC Base Sales Market Share by Type (2019-2024)
- Figure 66. Middle East & Africa Fast Scarlet RC Base Sales Market Share by



Application (2019-2024)

Figure 67. Egypt Fast Scarlet RC Base Revenue Growth 2019-2024 (\$ Millions)

Figure 68. South Africa Fast Scarlet RC Base Revenue Growth 2019-2024 (\$ Millions)

Figure 69. Israel Fast Scarlet RC Base Revenue Growth 2019-2024 (\$ Millions)

Figure 70. Turkey Fast Scarlet RC Base Revenue Growth 2019-2024 (\$ Millions)

Figure 71. GCC Country Fast Scarlet RC Base Revenue Growth 2019-2024 (\$ Millions)

Figure 72. Manufacturing Cost Structure Analysis of Fast Scarlet RC Base in 2023

Figure 73. Manufacturing Process Analysis of Fast Scarlet RC Base

Figure 74. Industry Chain Structure of Fast Scarlet RC Base

Figure 75. Channels of Distribution

Figure 76. Global Fast Scarlet RC Base Sales Market Forecast by Region (2025-2030)

Figure 77. Global Fast Scarlet RC Base Revenue Market Share Forecast by Region (2025-2030)

Figure 78. Global Fast Scarlet RC Base Sales Market Share Forecast by Type (2025-2030)

Figure 79. Global Fast Scarlet RC Base Revenue Market Share Forecast by Type (2025-2030)

Figure 80. Global Fast Scarlet RC Base Sales Market Share Forecast by Application (2025-2030)

Figure 81. Global Fast Scarlet RC Base Revenue Market Share Forecast by Application (2025-2030)



I would like to order

Product name: Global Fast Scarlet RC Base Market Growth 2024-2030 Product link: https://marketpublishers.com/r/G5869E0ED00CEN.html

Price: US\$ 3,660.00 (Single User License / Electronic Delivery)

If you want to order Corporate License or Hard Copy, please, contact our Customer

Service:

info@marketpublishers.com

Payment

First name: Last name:

To pay by Credit Card (Visa, MasterCard, American Express, PayPal), please, click button on product page https://marketpublishers.com/r/G5869E0ED00CEN.html

To pay by Wire Transfer, please, fill in your contact details in the form below:

Email:	
Company:	
Address:	
City:	
Zip code:	
Country:	
Tel:	
Fax:	
Your message:	
	**All fields are required
	Custumer signature

Please, note that by ordering from marketpublishers.com you are agreeing to our Terms & Conditions at https://marketpublishers.com/docs/terms.html

To place an order via fax simply print this form, fill in the information below and fax the completed form to +44 20 7900 3970