

Global Fanless Industrial Control Computer Market Growth 2023-2029

https://marketpublishers.com/r/G71AEC87281FEN.html

Date: March 2023

Pages: 114

Price: US\$ 3,660.00 (Single User License)

ID: G71AEC87281FEN

Abstracts

The report requires updating with new data and is sent in 48 hours after order is placed.

The global Fanless Industrial Control Computer market size is projected to grow from US\$ million in 2022 to US\$ million in 2029; it is expected to grow at a CAGR of % from 2023 to 2029.

United States market for Fanless Industrial Control Computer is estimated to increase from US\$ million in 2022 to US\$ million by 2029, at a CAGR of % from 2023 through 2029.

China market for Fanless Industrial Control Computer is estimated to increase from US\$ million in 2022 to US\$ million by 2029, at a CAGR of % from 2023 through 2029.

Europe market for Fanless Industrial Control Computer is estimated to increase from US\$ million in 2022 to US\$ million by 2029, at a CAGR of % from 2023 through 2029.

Global key Fanless Industrial Control Computer players cover Neousys Technology, OnLogic, CoastIPC, Cayee Network Systems, ADLINK, NEXCOM, Advantech, AAEON and Kingdel, etc. In terms of revenue, the global two largest companies occupied for a share nearly % in 2022.

A fanless industrial computer is a ruggedized enhanced industrial computer that can operate reliably in an industrial environment as an industrial controller.

LPI (LP Information)' newest research report, the "Fanless Industrial Control Computer Industry Forecast" looks at past sales and reviews total world Fanless Industrial Control



Computer sales in 2022, providing a comprehensive analysis by region and market sector of projected Fanless Industrial Control Computer sales for 2023 through 2029. With Fanless Industrial Control Computer sales broken down by region, market sector and sub-sector, this report provides a detailed analysis in US\$ millions of the world Fanless Industrial Control Computer industry.

This Insight Report provides a comprehensive analysis of the global Fanless Industrial Control Computer landscape and highlights key trends related to product segmentation, company formation, revenue, and market share, latest development, and M&A activity. This report also analyzes the strategies of leading global companies with a focus on Fanless Industrial Control Computer portfolios and capabilities, market entry strategies, market positions, and geographic footprints, to better understand these firms' unique position in an accelerating global Fanless Industrial Control Computer market.

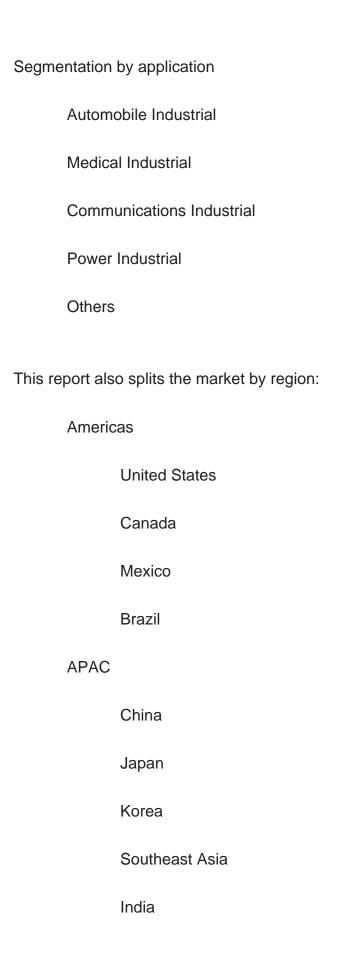
This Insight Report evaluates the key market trends, drivers, and affecting factors shaping the global outlook for Fanless Industrial Control Computer and breaks down the forecast by type, by application, geography, and market size to highlight emerging pockets of opportunity. With a transparent methodology based on hundreds of bottom-up qualitative and quantitative market inputs, this study forecast offers a highly nuanced view of the current state and future trajectory in the global Fanless Industrial Control Computer.

This report presents a comprehensive overview, market shares, and growth opportunities of Fanless Industrial Control Computer market by product type, application, key manufacturers and key regions and countries.

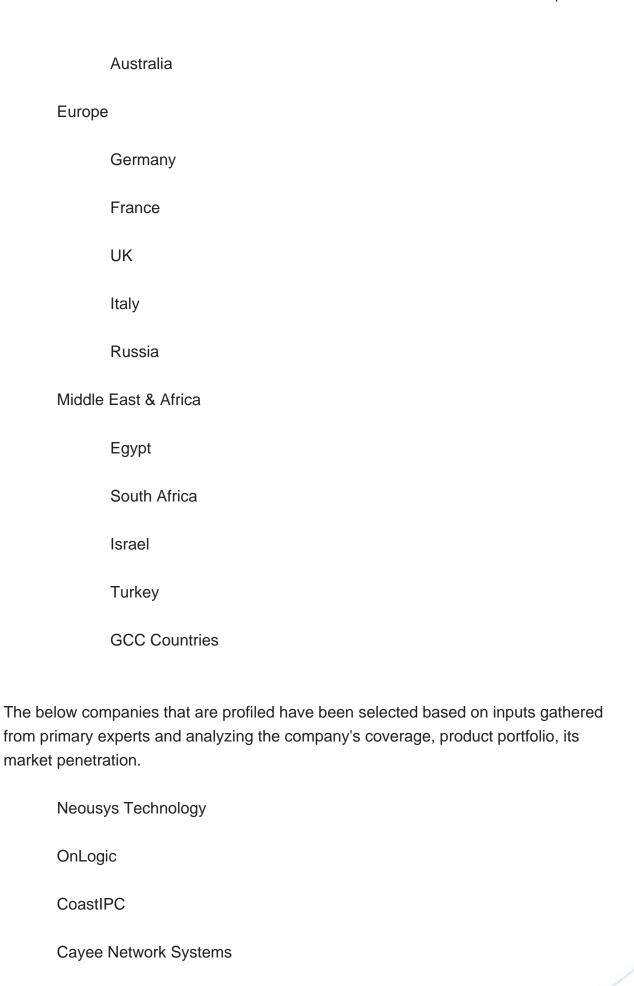
Market Segment	ation:	
Segmentation by	/ type	
1U		
2U		
3U		
411		

Others

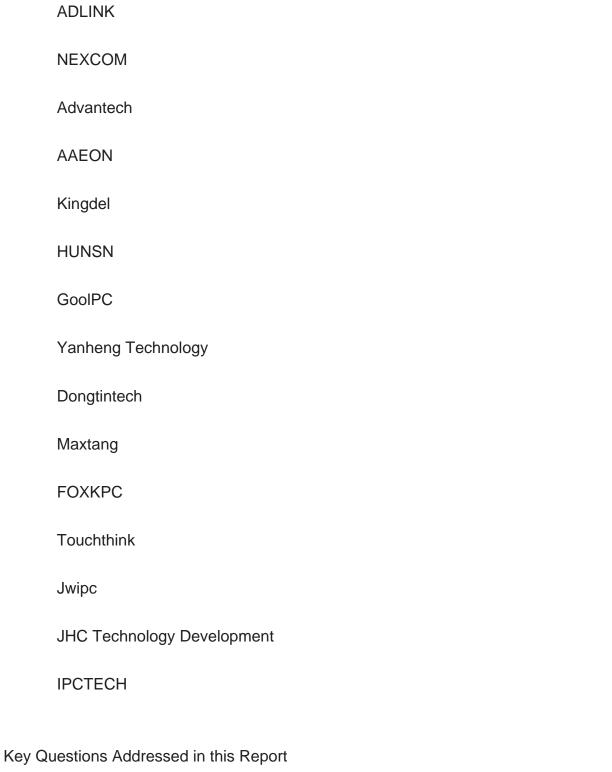












What is the 10-year outlook for the global Fanless Industrial Control Computer market?

What factors are driving Fanless Industrial Control Computer market growth, globally and by region?

Which technologies are poised for the fastest growth by market and region?



How do Fanless Industrial Control Computer market opportunities vary by end market size?

How does Fanless Industrial Control Computer break out type, application?

What are the influences of COVID-19 and Russia-Ukraine war?



Contents

1 SCOPE OF THE REPORT

- 1.1 Market Introduction
- 1.2 Years Considered
- 1.3 Research Objectives
- 1.4 Market Research Methodology
- 1.5 Research Process and Data Source
- 1.6 Economic Indicators
- 1.7 Currency Considered
- 1.8 Market Estimation Caveats

2 EXECUTIVE SUMMARY

- 2.1 World Market Overview
 - 2.1.1 Global Fanless Industrial Control Computer Annual Sales 2018-2029
- 2.1.2 World Current & Future Analysis for Fanless Industrial Control Computer by Geographic Region, 2018, 2022 & 2029
- 2.1.3 World Current & Future Analysis for Fanless Industrial Control Computer by Country/Region, 2018, 2022 & 2029
- 2.2 Fanless Industrial Control Computer Segment by Type
 - 2.2.1 1U
 - 2.2.2 2U
 - 2.2.3 3U
 - 2.2.4 4U
 - 2.2.5 Others
- 2.3 Fanless Industrial Control Computer Sales by Type
- 2.3.1 Global Fanless Industrial Control Computer Sales Market Share by Type (2018-2023)
- 2.3.2 Global Fanless Industrial Control Computer Revenue and Market Share by Type (2018-2023)
- 2.3.3 Global Fanless Industrial Control Computer Sale Price by Type (2018-2023)
- 2.4 Fanless Industrial Control Computer Segment by Application
 - 2.4.1 Automobile Industrial
 - 2.4.2 Medical Industrial
 - 2.4.3 Communications Industrial
 - 2.4.4 Power Industrial
 - 2.4.5 Others



- 2.5 Fanless Industrial Control Computer Sales by Application
- 2.5.1 Global Fanless Industrial Control Computer Sale Market Share by Application (2018-2023)
- 2.5.2 Global Fanless Industrial Control Computer Revenue and Market Share by Application (2018-2023)
- 2.5.3 Global Fanless Industrial Control Computer Sale Price by Application (2018-2023)

3 GLOBAL FANLESS INDUSTRIAL CONTROL COMPUTER BY COMPANY

- 3.1 Global Fanless Industrial Control Computer Breakdown Data by Company
- 3.1.1 Global Fanless Industrial Control Computer Annual Sales by Company (2018-2023)
- 3.1.2 Global Fanless Industrial Control Computer Sales Market Share by Company (2018-2023)
- 3.2 Global Fanless Industrial Control Computer Annual Revenue by Company (2018-2023)
 - 3.2.1 Global Fanless Industrial Control Computer Revenue by Company (2018-2023)
- 3.2.2 Global Fanless Industrial Control Computer Revenue Market Share by Company (2018-2023)
- 3.3 Global Fanless Industrial Control Computer Sale Price by Company
- 3.4 Key Manufacturers Fanless Industrial Control Computer Producing Area Distribution, Sales Area, Product Type
- 3.4.1 Key Manufacturers Fanless Industrial Control Computer Product Location Distribution
- 3.4.2 Players Fanless Industrial Control Computer Products Offered
- 3.5 Market Concentration Rate Analysis
 - 3.5.1 Competition Landscape Analysis
 - 3.5.2 Concentration Ratio (CR3, CR5 and CR10) & (2018-2023)
- 3.6 New Products and Potential Entrants
- 3.7 Mergers & Acquisitions, Expansion

4 WORLD HISTORIC REVIEW FOR FANLESS INDUSTRIAL CONTROL COMPUTER BY GEOGRAPHIC REGION

- 4.1 World Historic Fanless Industrial Control Computer Market Size by Geographic Region (2018-2023)
- 4.1.1 Global Fanless Industrial Control Computer Annual Sales by Geographic Region (2018-2023)



- 4.1.2 Global Fanless Industrial Control Computer Annual Revenue by Geographic Region (2018-2023)
- 4.2 World Historic Fanless Industrial Control Computer Market Size by Country/Region (2018-2023)
- 4.2.1 Global Fanless Industrial Control Computer Annual Sales by Country/Region (2018-2023)
- 4.2.2 Global Fanless Industrial Control Computer Annual Revenue by Country/Region (2018-2023)
- 4.3 Americas Fanless Industrial Control Computer Sales Growth
- 4.4 APAC Fanless Industrial Control Computer Sales Growth
- 4.5 Europe Fanless Industrial Control Computer Sales Growth
- 4.6 Middle East & Africa Fanless Industrial Control Computer Sales Growth

5 AMERICAS

- 5.1 Americas Fanless Industrial Control Computer Sales by Country
 - 5.1.1 Americas Fanless Industrial Control Computer Sales by Country (2018-2023)
 - 5.1.2 Americas Fanless Industrial Control Computer Revenue by Country (2018-2023)
- 5.2 Americas Fanless Industrial Control Computer Sales by Type
- 5.3 Americas Fanless Industrial Control Computer Sales by Application
- 5.4 United States
- 5.5 Canada
- 5.6 Mexico
- 5.7 Brazil

6 APAC

- 6.1 APAC Fanless Industrial Control Computer Sales by Region
 - 6.1.1 APAC Fanless Industrial Control Computer Sales by Region (2018-2023)
 - 6.1.2 APAC Fanless Industrial Control Computer Revenue by Region (2018-2023)
- 6.2 APAC Fanless Industrial Control Computer Sales by Type
- 6.3 APAC Fanless Industrial Control Computer Sales by Application
- 6.4 China
- 6.5 Japan
- 6.6 South Korea
- 6.7 Southeast Asia
- 6.8 India
- 6.9 Australia
- 6.10 China Taiwan



7 EUROPE

- 7.1 Europe Fanless Industrial Control Computer by Country
 - 7.1.1 Europe Fanless Industrial Control Computer Sales by Country (2018-2023)
- 7.1.2 Europe Fanless Industrial Control Computer Revenue by Country (2018-2023)
- 7.2 Europe Fanless Industrial Control Computer Sales by Type
- 7.3 Europe Fanless Industrial Control Computer Sales by Application
- 7.4 Germany
- 7.5 France
- 7.6 UK
- 7.7 Italy
- 7.8 Russia

8 MIDDLE EAST & AFRICA

- 8.1 Middle East & Africa Fanless Industrial Control Computer by Country
- 8.1.1 Middle East & Africa Fanless Industrial Control Computer Sales by Country (2018-2023)
- 8.1.2 Middle East & Africa Fanless Industrial Control Computer Revenue by Country (2018-2023)
- 8.2 Middle East & Africa Fanless Industrial Control Computer Sales by Type
- 8.3 Middle East & Africa Fanless Industrial Control Computer Sales by Application
- 8.4 Egypt
- 8.5 South Africa
- 8.6 Israel
- 8.7 Turkey
- 8.8 GCC Countries

9 MARKET DRIVERS, CHALLENGES AND TRENDS

- 9.1 Market Drivers & Growth Opportunities
- 9.2 Market Challenges & Risks
- 9.3 Industry Trends

10 MANUFACTURING COST STRUCTURE ANALYSIS

- 10.1 Raw Material and Suppliers
- 10.2 Manufacturing Cost Structure Analysis of Fanless Industrial Control Computer



- 10.3 Manufacturing Process Analysis of Fanless Industrial Control Computer
- 10.4 Industry Chain Structure of Fanless Industrial Control Computer

11 MARKETING, DISTRIBUTORS AND CUSTOMER

- 11.1 Sales Channel
 - 11.1.1 Direct Channels
 - 11.1.2 Indirect Channels
- 11.2 Fanless Industrial Control Computer Distributors
- 11.3 Fanless Industrial Control Computer Customer

12 WORLD FORECAST REVIEW FOR FANLESS INDUSTRIAL CONTROL COMPUTER BY GEOGRAPHIC REGION

- 12.1 Global Fanless Industrial Control Computer Market Size Forecast by Region
- 12.1.1 Global Fanless Industrial Control Computer Forecast by Region (2024-2029)
- 12.1.2 Global Fanless Industrial Control Computer Annual Revenue Forecast by Region (2024-2029)
- 12.2 Americas Forecast by Country
- 12.3 APAC Forecast by Region
- 12.4 Europe Forecast by Country
- 12.5 Middle East & Africa Forecast by Country
- 12.6 Global Fanless Industrial Control Computer Forecast by Type
- 12.7 Global Fanless Industrial Control Computer Forecast by Application

13 KEY PLAYERS ANALYSIS

- 13.1 Neousys Technology
 - 13.1.1 Neousys Technology Company Information
- 13.1.2 Neousys Technology Fanless Industrial Control Computer Product Portfolios and Specifications
- 13.1.3 Neousys Technology Fanless Industrial Control Computer Sales, Revenue, Price and Gross Margin (2018-2023)
 - 13.1.4 Neousys Technology Main Business Overview
 - 13.1.5 Neousys Technology Latest Developments
- 13.2 OnLogic
 - 13.2.1 OnLogic Company Information
- 13.2.2 OnLogic Fanless Industrial Control Computer Product Portfolios and Specifications



- 13.2.3 OnLogic Fanless Industrial Control Computer Sales, Revenue, Price and Gross Margin (2018-2023)
 - 13.2.4 OnLogic Main Business Overview
 - 13.2.5 OnLogic Latest Developments
- 13.3 CoastIPC
 - 13.3.1 CoastIPC Company Information
- 13.3.2 CoastIPC Fanless Industrial Control Computer Product Portfolios and Specifications
- 13.3.3 CoastIPC Fanless Industrial Control Computer Sales, Revenue, Price and Gross Margin (2018-2023)
 - 13.3.4 CoastIPC Main Business Overview
 - 13.3.5 CoastIPC Latest Developments
- 13.4 Cayee Network Systems
 - 13.4.1 Cayee Network Systems Company Information
- 13.4.2 Cayee Network Systems Fanless Industrial Control Computer Product

Portfolios and Specifications

- 13.4.3 Cayee Network Systems Fanless Industrial Control Computer Sales, Revenue, Price and Gross Margin (2018-2023)
 - 13.4.4 Cayee Network Systems Main Business Overview
 - 13.4.5 Cayee Network Systems Latest Developments
- 13.5 ADLINK
 - 13.5.1 ADLINK Company Information
- 13.5.2 ADLINK Fanless Industrial Control Computer Product Portfolios and Specifications
- 13.5.3 ADLINK Fanless Industrial Control Computer Sales, Revenue, Price and Gross Margin (2018-2023)
 - 13.5.4 ADLINK Main Business Overview
 - 13.5.5 ADLINK Latest Developments
- 13.6 NEXCOM
 - 13.6.1 NEXCOM Company Information
- 13.6.2 NEXCOM Fanless Industrial Control Computer Product Portfolios and Specifications
- 13.6.3 NEXCOM Fanless Industrial Control Computer Sales, Revenue, Price and Gross Margin (2018-2023)
 - 13.6.4 NEXCOM Main Business Overview
 - 13.6.5 NEXCOM Latest Developments
- 13.7 Advantech
 - 13.7.1 Advantech Company Information
- 13.7.2 Advantech Fanless Industrial Control Computer Product Portfolios and



Specifications

- 13.7.3 Advantech Fanless Industrial Control Computer Sales, Revenue, Price and Gross Margin (2018-2023)
 - 13.7.4 Advantech Main Business Overview
 - 13.7.5 Advantech Latest Developments
- **13.8 AAEON**
 - 13.8.1 AAEON Company Information
- 13.8.2 AAEON Fanless Industrial Control Computer Product Portfolios and Specifications
- 13.8.3 AAEON Fanless Industrial Control Computer Sales, Revenue, Price and Gross Margin (2018-2023)
 - 13.8.4 AAEON Main Business Overview
 - 13.8.5 AAEON Latest Developments
- 13.9 Kingdel
 - 13.9.1 Kingdel Company Information
- 13.9.2 Kingdel Fanless Industrial Control Computer Product Portfolios and Specifications
- 13.9.3 Kingdel Fanless Industrial Control Computer Sales, Revenue, Price and Gross Margin (2018-2023)
 - 13.9.4 Kingdel Main Business Overview
 - 13.9.5 Kingdel Latest Developments
- 13.10 HUNSN
 - 13.10.1 HUNSN Company Information
- 13.10.2 HUNSN Fanless Industrial Control Computer Product Portfolios and Specifications
- 13.10.3 HUNSN Fanless Industrial Control Computer Sales, Revenue, Price and Gross Margin (2018-2023)
 - 13.10.4 HUNSN Main Business Overview
 - 13.10.5 HUNSN Latest Developments
- 13.11 GoolPC
 - 13.11.1 GoolPC Company Information
- 13.11.2 GoolPC Fanless Industrial Control Computer Product Portfolios and Specifications
- 13.11.3 GoolPC Fanless Industrial Control Computer Sales, Revenue, Price and Gross Margin (2018-2023)
 - 13.11.4 GooIPC Main Business Overview
 - 13.11.5 GoolPC Latest Developments
- 13.12 Yanheng Technology
 - 13.12.1 Yanheng Technology Company Information



- 13.12.2 Yanheng Technology Fanless Industrial Control Computer Product Portfolios and Specifications
- 13.12.3 Yanheng Technology Fanless Industrial Control Computer Sales, Revenue, Price and Gross Margin (2018-2023)
 - 13.12.4 Yanheng Technology Main Business Overview
 - 13.12.5 Yanheng Technology Latest Developments
- 13.13 Dongtintech
 - 13.13.1 Dongtintech Company Information
- 13.13.2 Dongtintech Fanless Industrial Control Computer Product Portfolios and Specifications
- 13.13.3 Dongtintech Fanless Industrial Control Computer Sales, Revenue, Price and Gross Margin (2018-2023)
 - 13.13.4 Dongtintech Main Business Overview
 - 13.13.5 Dongtintech Latest Developments
- 13.14 Maxtang
 - 13.14.1 Maxtang Company Information
- 13.14.2 Maxtang Fanless Industrial Control Computer Product Portfolios and Specifications
- 13.14.3 Maxtang Fanless Industrial Control Computer Sales, Revenue, Price and Gross Margin (2018-2023)
 - 13.14.4 Maxtang Main Business Overview
 - 13.14.5 Maxtang Latest Developments
- **13.15 FOXKPC**
 - 13.15.1 FOXKPC Company Information
- 13.15.2 FOXKPC Fanless Industrial Control Computer Product Portfolios and Specifications
- 13.15.3 FOXKPC Fanless Industrial Control Computer Sales, Revenue, Price and Gross Margin (2018-2023)
 - 13.15.4 FOXKPC Main Business Overview
 - 13.15.5 FOXKPC Latest Developments
- 13.16 Touchthink
 - 13.16.1 Touchthink Company Information
- 13.16.2 Touchthink Fanless Industrial Control Computer Product Portfolios and Specifications
- 13.16.3 Touchthink Fanless Industrial Control Computer Sales, Revenue, Price and Gross Margin (2018-2023)
 - 13.16.4 Touchthink Main Business Overview
 - 13.16.5 Touchthink Latest Developments
- 13.17 Jwipc



- 13.17.1 Jwipc Company Information
- 13.17.2 Jwipc Fanless Industrial Control Computer Product Portfolios and Specifications
- 13.17.3 Jwipc Fanless Industrial Control Computer Sales, Revenue, Price and Gross Margin (2018-2023)
 - 13.17.4 Jwipc Main Business Overview
 - 13.17.5 Jwipc Latest Developments
- 13.18 JHC Technology Development
 - 13.18.1 JHC Technology Development Company Information
- 13.18.2 JHC Technology Development Fanless Industrial Control Computer Product Portfolios and Specifications
- 13.18.3 JHC Technology Development Fanless Industrial Control Computer Sales, Revenue, Price and Gross Margin (2018-2023)
 - 13.18.4 JHC Technology Development Main Business Overview
- 13.18.5 JHC Technology Development Latest Developments
- **13.19 IPCTECH**
 - 13.19.1 IPCTECH Company Information
- 13.19.2 IPCTECH Fanless Industrial Control Computer Product Portfolios and Specifications
- 13.19.3 IPCTECH Fanless Industrial Control Computer Sales, Revenue, Price and Gross Margin (2018-2023)
 - 13.19.4 IPCTECH Main Business Overview
 - 13.19.5 IPCTECH Latest Developments

14 RESEARCH FINDINGS AND CONCLUSION



List Of Tables

LIST OF TABLES

Table 1. Fanless Industrial Control Computer Annual Sales CAGR by Geographic Region (2018, 2022 & 2029) & (\$ millions)

Table 2. Fanless Industrial Control Computer Annual Sales CAGR by Country/Region (2018, 2022 & 2029) & (\$ millions)

Table 3. Major Players of 1U

Table 4. Major Players of 2U

Table 5. Major Players of 3U

Table 6. Major Players of 4U

Table 7. Major Players of Others

Table 8. Global Fanless Industrial Control Computer Sales by Type (2018-2023) & (K Units)

Table 9. Global Fanless Industrial Control Computer Sales Market Share by Type (2018-2023)

Table 10. Global Fanless Industrial Control Computer Revenue by Type (2018-2023) & (\$ million)

Table 11. Global Fanless Industrial Control Computer Revenue Market Share by Type (2018-2023)

Table 12. Global Fanless Industrial Control Computer Sale Price by Type (2018-2023) & (US\$/Unit)

Table 13. Global Fanless Industrial Control Computer Sales by Application (2018-2023) & (K Units)

Table 14. Global Fanless Industrial Control Computer Sales Market Share by Application (2018-2023)

Table 15. Global Fanless Industrial Control Computer Revenue by Application (2018-2023)

Table 16. Global Fanless Industrial Control Computer Revenue Market Share by Application (2018-2023)

Table 17. Global Fanless Industrial Control Computer Sale Price by Application (2018-2023) & (US\$/Unit)

Table 18. Global Fanless Industrial Control Computer Sales by Company (2018-2023) & (K Units)

Table 19. Global Fanless Industrial Control Computer Sales Market Share by Company (2018-2023)

Table 20. Global Fanless Industrial Control Computer Revenue by Company (2018-2023) (\$ Millions)



- Table 21. Global Fanless Industrial Control Computer Revenue Market Share by Company (2018-2023)
- Table 22. Global Fanless Industrial Control Computer Sale Price by Company (2018-2023) & (US\$/Unit)
- Table 23. Key Manufacturers Fanless Industrial Control Computer Producing Area Distribution and Sales Area
- Table 24. Players Fanless Industrial Control Computer Products Offered
- Table 25. Fanless Industrial Control Computer Concentration Ratio (CR3, CR5 and CR10) & (2018-2023)
- Table 26. New Products and Potential Entrants
- Table 27. Mergers & Acquisitions, Expansion
- Table 28. Global Fanless Industrial Control Computer Sales by Geographic Region (2018-2023) & (K Units)
- Table 29. Global Fanless Industrial Control Computer Sales Market Share Geographic Region (2018-2023)
- Table 30. Global Fanless Industrial Control Computer Revenue by Geographic Region (2018-2023) & (\$ millions)
- Table 31. Global Fanless Industrial Control Computer Revenue Market Share by Geographic Region (2018-2023)
- Table 32. Global Fanless Industrial Control Computer Sales by Country/Region (2018-2023) & (K Units)
- Table 33. Global Fanless Industrial Control Computer Sales Market Share by Country/Region (2018-2023)
- Table 34. Global Fanless Industrial Control Computer Revenue by Country/Region (2018-2023) & (\$ millions)
- Table 35. Global Fanless Industrial Control Computer Revenue Market Share by Country/Region (2018-2023)
- Table 36. Americas Fanless Industrial Control Computer Sales by Country (2018-2023) & (K Units)
- Table 37. Americas Fanless Industrial Control Computer Sales Market Share by Country (2018-2023)
- Table 38. Americas Fanless Industrial Control Computer Revenue by Country (2018-2023) & (\$ Millions)
- Table 39. Americas Fanless Industrial Control Computer Revenue Market Share by Country (2018-2023)
- Table 40. Americas Fanless Industrial Control Computer Sales by Type (2018-2023) & (K Units)
- Table 41. Americas Fanless Industrial Control Computer Sales by Application (2018-2023) & (K Units)



- Table 42. APAC Fanless Industrial Control Computer Sales by Region (2018-2023) & (K Units)
- Table 43. APAC Fanless Industrial Control Computer Sales Market Share by Region (2018-2023)
- Table 44. APAC Fanless Industrial Control Computer Revenue by Region (2018-2023) & (\$ Millions)
- Table 45. APAC Fanless Industrial Control Computer Revenue Market Share by Region (2018-2023)
- Table 46. APAC Fanless Industrial Control Computer Sales by Type (2018-2023) & (K Units)
- Table 47. APAC Fanless Industrial Control Computer Sales by Application (2018-2023) & (K Units)
- Table 48. Europe Fanless Industrial Control Computer Sales by Country (2018-2023) & (K Units)
- Table 49. Europe Fanless Industrial Control Computer Sales Market Share by Country (2018-2023)
- Table 50. Europe Fanless Industrial Control Computer Revenue by Country (2018-2023) & (\$ Millions)
- Table 51. Europe Fanless Industrial Control Computer Revenue Market Share by Country (2018-2023)
- Table 52. Europe Fanless Industrial Control Computer Sales by Type (2018-2023) & (K Units)
- Table 53. Europe Fanless Industrial Control Computer Sales by Application (2018-2023) & (K Units)
- Table 54. Middle East & Africa Fanless Industrial Control Computer Sales by Country (2018-2023) & (K Units)
- Table 55. Middle East & Africa Fanless Industrial Control Computer Sales Market Share by Country (2018-2023)
- Table 56. Middle East & Africa Fanless Industrial Control Computer Revenue by Country (2018-2023) & (\$ Millions)
- Table 57. Middle East & Africa Fanless Industrial Control Computer Revenue Market Share by Country (2018-2023)
- Table 58. Middle East & Africa Fanless Industrial Control Computer Sales by Type (2018-2023) & (K Units)
- Table 59. Middle East & Africa Fanless Industrial Control Computer Sales by Application (2018-2023) & (K Units)
- Table 60. Key Market Drivers & Growth Opportunities of Fanless Industrial Control Computer
- Table 61. Key Market Challenges & Risks of Fanless Industrial Control Computer



- Table 62. Key Industry Trends of Fanless Industrial Control Computer
- Table 63. Fanless Industrial Control Computer Raw Material
- Table 64. Key Suppliers of Raw Materials
- Table 65. Fanless Industrial Control Computer Distributors List
- Table 66. Fanless Industrial Control Computer Customer List
- Table 67. Global Fanless Industrial Control Computer Sales Forecast by Region (2024-2029) & (K Units)
- Table 68. Global Fanless Industrial Control Computer Revenue Forecast by Region (2024-2029) & (\$ millions)
- Table 69. Americas Fanless Industrial Control Computer Sales Forecast by Country (2024-2029) & (K Units)
- Table 70. Americas Fanless Industrial Control Computer Revenue Forecast by Country (2024-2029) & (\$ millions)
- Table 71. APAC Fanless Industrial Control Computer Sales Forecast by Region (2024-2029) & (K Units)
- Table 72. APAC Fanless Industrial Control Computer Revenue Forecast by Region (2024-2029) & (\$ millions)
- Table 73. Europe Fanless Industrial Control Computer Sales Forecast by Country (2024-2029) & (K Units)
- Table 74. Europe Fanless Industrial Control Computer Revenue Forecast by Country (2024-2029) & (\$ millions)
- Table 75. Middle East & Africa Fanless Industrial Control Computer Sales Forecast by Country (2024-2029) & (K Units)
- Table 76. Middle East & Africa Fanless Industrial Control Computer Revenue Forecast by Country (2024-2029) & (\$ millions)
- Table 77. Global Fanless Industrial Control Computer Sales Forecast by Type (2024-2029) & (K Units)
- Table 78. Global Fanless Industrial Control Computer Revenue Forecast by Type (2024-2029) & (\$ Millions)
- Table 79. Global Fanless Industrial Control Computer Sales Forecast by Application (2024-2029) & (K Units)
- Table 80. Global Fanless Industrial Control Computer Revenue Forecast by Application (2024-2029) & (\$ Millions)
- Table 81. Neousys Technology Basic Information, Fanless Industrial Control Computer Manufacturing Base, Sales Area and Its Competitors
- Table 82. Neousys Technology Fanless Industrial Control Computer Product Portfolios and Specifications
- Table 83. Neousys Technology Fanless Industrial Control Computer Sales (K Units), Revenue (\$ Million), Price (US\$/Unit) and Gross Margin (2018-2023)



Table 84. Neousys Technology Main Business

Table 85. Neousys Technology Latest Developments

Table 86. OnLogic Basic Information, Fanless Industrial Control Computer

Manufacturing Base, Sales Area and Its Competitors

Table 87. OnLogic Fanless Industrial Control Computer Product Portfolios and Specifications

Table 88. OnLogic Fanless Industrial Control Computer Sales (K Units), Revenue (\$

Million), Price (US\$/Unit) and Gross Margin (2018-2023)

Table 89. OnLogic Main Business

Table 90. OnLogic Latest Developments

Table 91. CoastIPC Basic Information, Fanless Industrial Control Computer

Manufacturing Base, Sales Area and Its Competitors

Table 92. CoastIPC Fanless Industrial Control Computer Product Portfolios and Specifications

Table 93. CoastIPC Fanless Industrial Control Computer Sales (K Units), Revenue (\$

Million), Price (US\$/Unit) and Gross Margin (2018-2023)

Table 94. CoastIPC Main Business

Table 95. CoastIPC Latest Developments

Table 96. Cayee Network Systems Basic Information, Fanless Industrial Control

Computer Manufacturing Base, Sales Area and Its Competitors

Table 97. Cayee Network Systems Fanless Industrial Control Computer Product

Portfolios and Specifications

Table 98. Cayee Network Systems Fanless Industrial Control Computer Sales (K Units),

Revenue (\$ Million), Price (US\$/Unit) and Gross Margin (2018-2023)

Table 99. Cayee Network Systems Main Business

Table 100. Cayee Network Systems Latest Developments

Table 101. ADLINK Basic Information, Fanless Industrial Control Computer

Manufacturing Base, Sales Area and Its Competitors

Table 102. ADLINK Fanless Industrial Control Computer Product Portfolios and Specifications

Table 103. ADLINK Fanless Industrial Control Computer Sales (K Units), Revenue (\$

Million), Price (US\$/Unit) and Gross Margin (2018-2023)

Table 104. ADLINK Main Business

Table 105. ADLINK Latest Developments

Table 106. NEXCOM Basic Information, Fanless Industrial Control Computer

Manufacturing Base, Sales Area and Its Competitors

Table 107. NEXCOM Fanless Industrial Control Computer Product Portfolios and Specifications

Table 108. NEXCOM Fanless Industrial Control Computer Sales (K Units), Revenue (\$



Million), Price (US\$/Unit) and Gross Margin (2018-2023)

Table 109. NEXCOM Main Business

Table 110. NEXCOM Latest Developments

Table 111. Advantech Basic Information, Fanless Industrial Control Computer

Manufacturing Base, Sales Area and Its Competitors

Table 112. Advantech Fanless Industrial Control Computer Product Portfolios and Specifications

Table 113. Advantech Fanless Industrial Control Computer Sales (K Units), Revenue (\$ Million), Price (US\$/Unit) and Gross Margin (2018-2023)

Table 114. Advantech Main Business

Table 115. Advantech Latest Developments

Table 116. AAEON Basic Information, Fanless Industrial Control Computer

Manufacturing Base, Sales Area and Its Competitors

Table 117. AAEON Fanless Industrial Control Computer Product Portfolios and Specifications

Table 118. AAEON Fanless Industrial Control Computer Sales (K Units), Revenue (\$

Million), Price (US\$/Unit) and Gross Margin (2018-2023)

Table 119. AAEON Main Business

Table 120. AAEON Latest Developments

Table 121. Kingdel Basic Information, Fanless Industrial Control Computer

Manufacturing Base, Sales Area and Its Competitors

Table 122. Kingdel Fanless Industrial Control Computer Product Portfolios and Specifications

Table 123. Kingdel Fanless Industrial Control Computer Sales (K Units), Revenue (\$

Million), Price (US\$/Unit) and Gross Margin (2018-2023)

Table 124. Kingdel Main Business

Table 125. Kingdel Latest Developments

Table 126. HUNSN Basic Information, Fanless Industrial Control Computer

Manufacturing Base, Sales Area and Its Competitors

Table 127. HUNSN Fanless Industrial Control Computer Product Portfolios and Specifications

Table 128. HUNSN Fanless Industrial Control Computer Sales (K Units), Revenue (\$

Million), Price (US\$/Unit) and Gross Margin (2018-2023)

Table 129. HUNSN Main Business

Table 130. HUNSN Latest Developments

Table 131. GoolPC Basic Information, Fanless Industrial Control Computer

Manufacturing Base, Sales Area and Its Competitors

Table 132. GoolPC Fanless Industrial Control Computer Product Portfolios and Specifications



Table 133. GoolPC Fanless Industrial Control Computer Sales (K Units), Revenue (\$ Million), Price (US\$/Unit) and Gross Margin (2018-2023)

Table 134. GoolPC Main Business

Table 135. GoolPC Latest Developments

Table 136. Yanheng Technology Basic Information, Fanless Industrial Control

Computer Manufacturing Base, Sales Area and Its Competitors

Table 137. Yanheng Technology Fanless Industrial Control Computer Product Portfolios and Specifications

Table 138. Yanheng Technology Fanless Industrial Control Computer Sales (K Units),

Revenue (\$ Million), Price (US\$/Unit) and Gross Margin (2018-2023)

Table 139. Yanheng Technology Main Business

Table 140. Yanheng Technology Latest Developments

Table 141. Dongtintech Basic Information, Fanless Industrial Control Computer

Manufacturing Base, Sales Area and Its Competitors

Table 142. Dongtintech Fanless Industrial Control Computer Product Portfolios and Specifications

Table 143. Dongtintech Fanless Industrial Control Computer Sales (K Units), Revenue (\$ Million), Price (US\$/Unit) and Gross Margin (2018-2023)

Table 144. Dongtintech Main Business

Table 145. Dongtintech Latest Developments

Table 146. Maxtang Basic Information, Fanless Industrial Control Computer

Manufacturing Base, Sales Area and Its Competitors

Table 147. Maxtang Fanless Industrial Control Computer Product Portfolios and Specifications

Table 148. Maxtang Fanless Industrial Control Computer Sales (K Units), Revenue (\$ Million), Price (US\$/Unit) and Gross Margin (2018-2023)

Table 149. Maxtang Main Business

Table 150. Maxtang Latest Developments

Table 151. FOXKPC Basic Information, Fanless Industrial Control Computer

Manufacturing Base, Sales Area and Its Competitors

Table 152. FOXKPC Fanless Industrial Control Computer Product Portfolios and Specifications

Table 153. FOXKPC Fanless Industrial Control Computer Sales (K Units), Revenue (\$ Million), Price (US\$/Unit) and Gross Margin (2018-2023)

Table 154. FOXKPC Main Business

Table 155. FOXKPC Latest Developments

Table 156. Touchthink Basic Information, Fanless Industrial Control Computer

Manufacturing Base, Sales Area and Its Competitors

Table 157. Touchthink Fanless Industrial Control Computer Product Portfolios and



Specifications

Table 158. Touchthink Fanless Industrial Control Computer Sales (K Units), Revenue (\$ Million), Price (US\$/Unit) and Gross Margin (2018-2023)

Table 159. Touchthink Main Business

Table 160. Touchthink Latest Developments

Table 161. Jwipc Basic Information, Fanless Industrial Control Computer Manufacturing Base, Sales Area and Its Competitors

Table 162. Jwipc Fanless Industrial Control Computer Product Portfolios and Specifications

Table 163. Jwipc Fanless Industrial Control Computer Sales (K Units), Revenue (\$ Million), Price (US\$/Unit) and Gross Margin (2018-2023)

Table 164. Jwipc Main Business

Table 165. Jwipc Latest Developments

Table 166. JHC Technology Development Basic Information, Fanless Industrial Control Computer Manufacturing Base, Sales Area and Its Competitors

Table 167. JHC Technology Development Fanless Industrial Control Computer Product Portfolios and Specifications

Table 168. JHC Technology Development Fanless Industrial Control Computer Sales (K Units), Revenue (\$ Million), Price (US\$/Unit) and Gross Margin (2018-2023)

Table 169. JHC Technology Development Main Business

Table 170. JHC Technology Development Latest Developments

Table 171. IPCTECH Basic Information, Fanless Industrial Control Computer

Manufacturing Base, Sales Area and Its Competitors

Table 172. IPCTECH Fanless Industrial Control Computer Product Portfolios and Specifications

Table 173. IPCTECH Fanless Industrial Control Computer Sales (K Units), Revenue (\$ Million), Price (US\$/Unit) and Gross Margin (2018-2023)

Table 174. IPCTECH Main Business

Table 175. IPCTECH Latest Developments



List Of Figures

LIST OF FIGURES

- Figure 1. Picture of Fanless Industrial Control Computer
- Figure 2. Fanless Industrial Control Computer Report Years Considered
- Figure 3. Research Objectives
- Figure 4. Research Methodology
- Figure 5. Research Process and Data Source
- Figure 6. Global Fanless Industrial Control Computer Sales Growth Rate 2018-2029 (K Units)
- Figure 7. Global Fanless Industrial Control Computer Revenue Growth Rate 2018-2029 (\$ Millions)
- Figure 8. Fanless Industrial Control Computer Sales by Region (2018, 2022 & 2029) & (\$ Millions)
- Figure 9. Product Picture of 1U
- Figure 10. Product Picture of 2U
- Figure 11. Product Picture of 3U
- Figure 12. Product Picture of 4U
- Figure 13. Product Picture of Others
- Figure 14. Global Fanless Industrial Control Computer Sales Market Share by Type in 2022
- Figure 15. Global Fanless Industrial Control Computer Revenue Market Share by Type (2018-2023)
- Figure 16. Fanless Industrial Control Computer Consumed in Automobile Industrial
- Figure 17. Global Fanless Industrial Control Computer Market: Automobile Industrial (2018-2023) & (K Units)
- Figure 18. Fanless Industrial Control Computer Consumed in Medical Industrial
- Figure 19. Global Fanless Industrial Control Computer Market: Medical Industrial (2018-2023) & (K Units)
- Figure 20. Fanless Industrial Control Computer Consumed in Communications Industrial
- Figure 21. Global Fanless Industrial Control Computer Market: Communications Industrial (2018-2023) & (K Units)
- Figure 22. Fanless Industrial Control Computer Consumed in Power Industrial
- Figure 23. Global Fanless Industrial Control Computer Market: Power Industrial (2018-2023) & (K Units)
- Figure 24. Fanless Industrial Control Computer Consumed in Others
- Figure 25. Global Fanless Industrial Control Computer Market: Others (2018-2023) & (K



Units)

- Figure 26. Global Fanless Industrial Control Computer Sales Market Share by Application (2022)
- Figure 27. Global Fanless Industrial Control Computer Revenue Market Share by Application in 2022
- Figure 28. Fanless Industrial Control Computer Sales Market by Company in 2022 (K Units)
- Figure 29. Global Fanless Industrial Control Computer Sales Market Share by Company in 2022
- Figure 30. Fanless Industrial Control Computer Revenue Market by Company in 2022 (\$ Million)
- Figure 31. Global Fanless Industrial Control Computer Revenue Market Share by Company in 2022
- Figure 32. Global Fanless Industrial Control Computer Sales Market Share by Geographic Region (2018-2023)
- Figure 33. Global Fanless Industrial Control Computer Revenue Market Share by Geographic Region in 2022
- Figure 34. Americas Fanless Industrial Control Computer Sales 2018-2023 (K Units)
- Figure 35. Americas Fanless Industrial Control Computer Revenue 2018-2023 (\$ Millions)
- Figure 36. APAC Fanless Industrial Control Computer Sales 2018-2023 (K Units)
- Figure 37. APAC Fanless Industrial Control Computer Revenue 2018-2023 (\$ Millions)
- Figure 38. Europe Fanless Industrial Control Computer Sales 2018-2023 (K Units)
- Figure 39. Europe Fanless Industrial Control Computer Revenue 2018-2023 (\$ Millions)
- Figure 40. Middle East & Africa Fanless Industrial Control Computer Sales 2018-2023 (K Units)
- Figure 41. Middle East & Africa Fanless Industrial Control Computer Revenue 2018-2023 (\$ Millions)
- Figure 42. Americas Fanless Industrial Control Computer Sales Market Share by Country in 2022
- Figure 43. Americas Fanless Industrial Control Computer Revenue Market Share by Country in 2022
- Figure 44. Americas Fanless Industrial Control Computer Sales Market Share by Type (2018-2023)
- Figure 45. Americas Fanless Industrial Control Computer Sales Market Share by Application (2018-2023)
- Figure 46. United States Fanless Industrial Control Computer Revenue Growth 2018-2023 (\$ Millions)
- Figure 47. Canada Fanless Industrial Control Computer Revenue Growth 2018-2023 (\$



Millions)

Figure 48. Mexico Fanless Industrial Control Computer Revenue Growth 2018-2023 (\$ Millions)

Figure 49. Brazil Fanless Industrial Control Computer Revenue Growth 2018-2023 (\$ Millions)

Figure 50. APAC Fanless Industrial Control Computer Sales Market Share by Region in 2022

Figure 51. APAC Fanless Industrial Control Computer Revenue Market Share by Regions in 2022

Figure 52. APAC Fanless Industrial Control Computer Sales Market Share by Type (2018-2023)

Figure 53. APAC Fanless Industrial Control Computer Sales Market Share by Application (2018-2023)

Figure 54. China Fanless Industrial Control Computer Revenue Growth 2018-2023 (\$ Millions)

Figure 55. Japan Fanless Industrial Control Computer Revenue Growth 2018-2023 (\$ Millions)

Figure 56. South Korea Fanless Industrial Control Computer Revenue Growth 2018-2023 (\$ Millions)

Figure 57. Southeast Asia Fanless Industrial Control Computer Revenue Growth 2018-2023 (\$ Millions)

Figure 58. India Fanless Industrial Control Computer Revenue Growth 2018-2023 (\$ Millions)

Figure 59. Australia Fanless Industrial Control Computer Revenue Growth 2018-2023 (\$ Millions)

Figure 60. China Taiwan Fanless Industrial Control Computer Revenue Growth 2018-2023 (\$ Millions)

Figure 61. Europe Fanless Industrial Control Computer Sales Market Share by Country in 2022

Figure 62. Europe Fanless Industrial Control Computer Revenue Market Share by Country in 2022

Figure 63. Europe Fanless Industrial Control Computer Sales Market Share by Type (2018-2023)

Figure 64. Europe Fanless Industrial Control Computer Sales Market Share by Application (2018-2023)

Figure 65. Germany Fanless Industrial Control Computer Revenue Growth 2018-2023 (\$ Millions)

Figure 66. France Fanless Industrial Control Computer Revenue Growth 2018-2023 (\$ Millions)



- Figure 67. UK Fanless Industrial Control Computer Revenue Growth 2018-2023 (\$ Millions)
- Figure 68. Italy Fanless Industrial Control Computer Revenue Growth 2018-2023 (\$ Millions)
- Figure 69. Russia Fanless Industrial Control Computer Revenue Growth 2018-2023 (\$ Millions)
- Figure 70. Middle East & Africa Fanless Industrial Control Computer Sales Market Share by Country in 2022
- Figure 71. Middle East & Africa Fanless Industrial Control Computer Revenue Market Share by Country in 2022
- Figure 72. Middle East & Africa Fanless Industrial Control Computer Sales Market Share by Type (2018-2023)
- Figure 73. Middle East & Africa Fanless Industrial Control Computer Sales Market Share by Application (2018-2023)
- Figure 74. Egypt Fanless Industrial Control Computer Revenue Growth 2018-2023 (\$ Millions)
- Figure 75. South Africa Fanless Industrial Control Computer Revenue Growth 2018-2023 (\$ Millions)
- Figure 76. Israel Fanless Industrial Control Computer Revenue Growth 2018-2023 (\$ Millions)
- Figure 77. Turkey Fanless Industrial Control Computer Revenue Growth 2018-2023 (\$ Millions)
- Figure 78. GCC Country Fanless Industrial Control Computer Revenue Growth 2018-2023 (\$ Millions)
- Figure 79. Manufacturing Cost Structure Analysis of Fanless Industrial Control Computer in 2022
- Figure 80. Manufacturing Process Analysis of Fanless Industrial Control Computer
- Figure 81. Industry Chain Structure of Fanless Industrial Control Computer
- Figure 82. Channels of Distribution
- Figure 83. Global Fanless Industrial Control Computer Sales Market Forecast by Region (2024-2029)
- Figure 84. Global Fanless Industrial Control Computer Revenue Market Share Forecast by Region (2024-2029)
- Figure 85. Global Fanless Industrial Control Computer Sales Market Share Forecast by Type (2024-2029)
- Figure 86. Global Fanless Industrial Control Computer Revenue Market Share Forecast by Type (2024-2029)
- Figure 87. Global Fanless Industrial Control Computer Sales Market Share Forecast by Application (2024-2029)



Figure 88. Global Fanless Industrial Control Computer Revenue Market Share Forecast by Application (2024-2029)



I would like to order

Product name: Global Fanless Industrial Control Computer Market Growth 2023-2029

Product link: https://marketpublishers.com/r/G71AEC87281FEN.html

Price: US\$ 3,660.00 (Single User License / Electronic Delivery)

If you want to order Corporate License or Hard Copy, please, contact our Customer

Service:

info@marketpublishers.com

Payment

First name: Last name:

To pay by Credit Card (Visa, MasterCard, American Express, PayPal), please, click button on product page https://marketpublishers.com/r/G71AEC87281FEN.html

To pay by Wire Transfer, please, fill in your contact details in the form below:

Email:	
Company:	
Address:	
City:	
Zip code:	
Country:	
Tel:	
Fax:	
Your message:	
	**All fields are required
	Custumer signature

Please, note that by ordering from marketpublishers.com you are agreeing to our Terms & Conditions at https://marketpublishers.com/docs/terms.html

To place an order via fax simply print this form, fill in the information below and fax the completed form to +44 20 7900 3970