

Global Fan Ceiling Lights Market Growth 2023-2029

https://marketpublishers.com/r/G8AB5F9C6406EN.html

Date: August 2023

Pages: 103

Price: US\$ 3,660.00 (Single User License)

ID: G8AB5F9C6406EN

Abstracts

The report requires updating with new data and is sent in 48 hours after order is placed.

According to our (LP Info Research) latest study, the global Fan Ceiling Lights market size was valued at US\$ million in 2022. With growing demand in downstream market and recovery from influence of COVID-19 and the Russia-Ukraine War, the Fan Ceiling Lights is forecast to a readjusted size of US\$ million by 2029 with a CAGR of % during review period.

The research report highlights the growth potential of the global Fan Ceiling Lights market. With recovery from influence of COVID-19 and the Russia-Ukraine War, Fan Ceiling Lights are expected to show stable growth in the future market. However, product differentiation, reducing costs, and supply chain optimization remain crucial for the widespread adoption of Fan Ceiling Lights. Market players need to invest in research and development, forge strategic partnerships, and align their offerings with evolving consumer preferences to capitalize on the immense opportunities presented by the Fan Ceiling Lights market.

Key Features:

The report on Fan Ceiling Lights market reflects various aspects and provide valuable insights into the industry.

Market Size and Growth: The research report provide an overview of the current size and growth of the Fan Ceiling Lights market. It may include historical data, market segmentation by Type (e.g., ?10?, 10-15?), and regional breakdowns.

Market Drivers and Challenges: The report can identify and analyse the factors driving the growth of the Fan Ceiling Lights market, such as government regulations,



environmental concerns, technological advancements, and changing consumer preferences. It can also highlight the challenges faced by the industry, including infrastructure limitations, range anxiety, and high upfront costs.

Competitive Landscape: The research report provides analysis of the competitive landscape within the Fan Ceiling Lights market. It includes profiles of key players, their market share, strategies, and product offerings. The report can also highlight emerging players and their potential impact on the market.

Technological Developments: The research report can delve into the latest technological developments in the Fan Ceiling Lights industry. This include advancements in Fan Ceiling Lights technology, Fan Ceiling Lights new entrants, Fan Ceiling Lights new investment, and other innovations that are shaping the future of Fan Ceiling Lights.

Downstream Procumbent Preference: The report can shed light on customer procumbent behaviour and adoption trends in the Fan Ceiling Lights market. It includes factors influencing customer ' purchasing decisions, preferences for Fan Ceiling Lights product.

Government Policies and Incentives: The research report analyse the impact of government policies and incentives on the Fan Ceiling Lights market. This may include an assessment of regulatory frameworks, subsidies, tax incentives, and other measures aimed at promoting Fan Ceiling Lights market. The report also evaluates the effectiveness of these policies in driving market growth.

Environmental Impact and Sustainability: The research report assess the environmental impact and sustainability aspects of the Fan Ceiling Lights market.

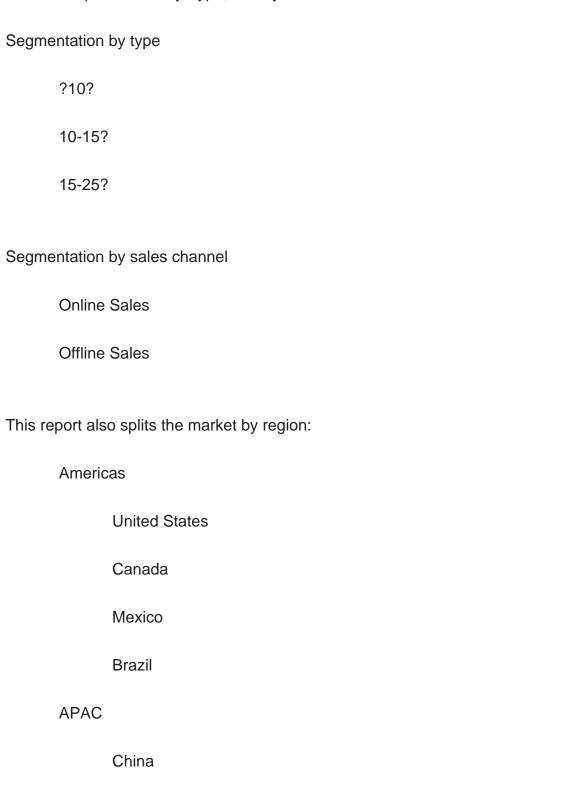
Market Forecasts and Future Outlook: Based on the analysis conducted, the research report provide market forecasts and outlook for the Fan Ceiling Lights industry. This includes projections of market size, growth rates, regional trends, and predictions on technological advancements and policy developments.

Recommendations and Opportunities: The report conclude with recommendations for industry stakeholders, policymakers, and investors. It highlights potential opportunities for market players to capitalize on emerging trends, overcome challenges, and contribute to the growth and development of the Fan Ceiling Lights market.



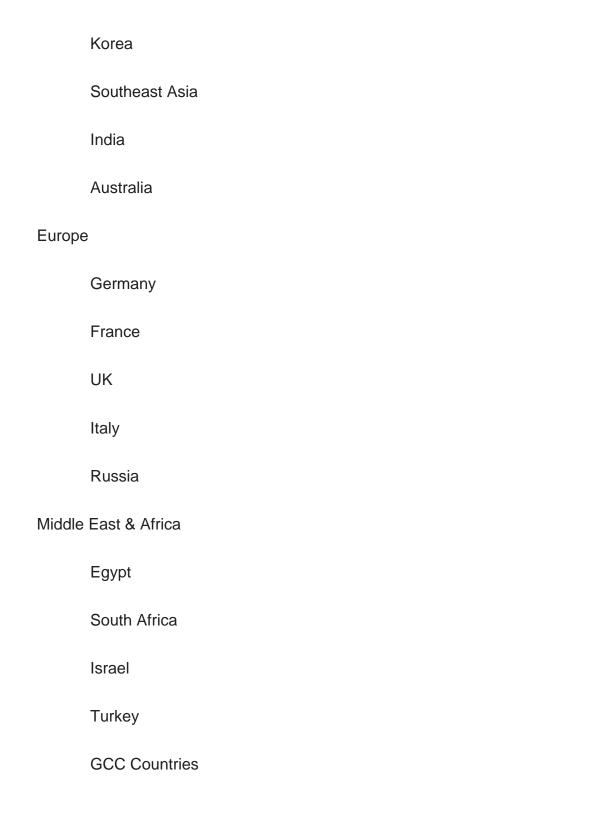
Market Segmentation:

Fan Ceiling Lights market is split by Type and by Sales Channel. For the period 2018-2029, the growth among segments provides accurate calculations and forecasts for consumption value by Type, and by Sales Channel in terms of volume and value.



Japan

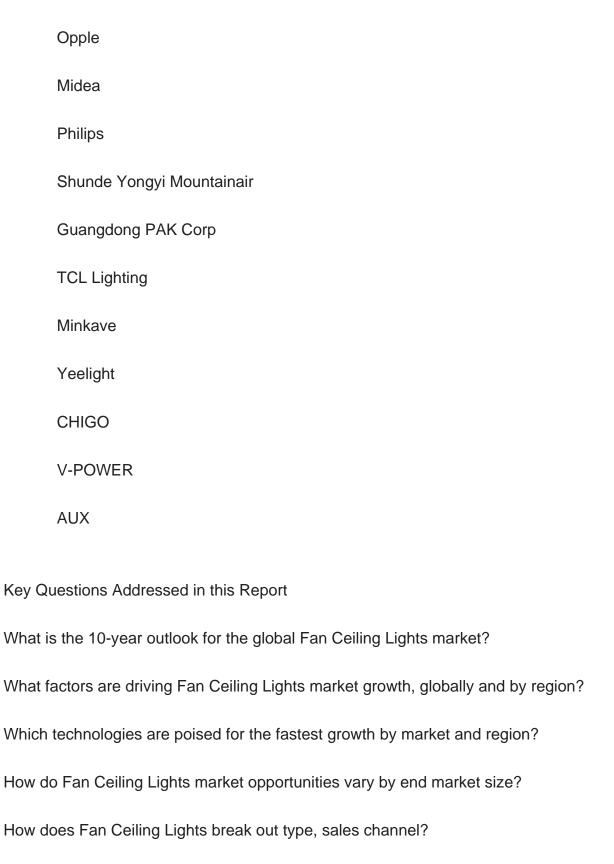




The below companies that are profiled have been selected based on inputs gathered from primary experts and analyzing the company's coverage, product portfolio, its market penetration.

NVC Lighting





What are the influences of COVID-19 and Russia-Ukraine war?



Contents

1 SCOPE OF THE REPORT

- 1.1 Market Introduction
- 1.2 Years Considered
- 1.3 Research Objectives
- 1.4 Market Research Methodology
- 1.5 Research Process and Data Source
- 1.6 Economic Indicators
- 1.7 Currency Considered
- 1.8 Market Estimation Caveats

2 EXECUTIVE SUMMARY

- 2.1 World Market Overview
 - 2.1.1 Global Fan Ceiling Lights Annual Sales 2018-2029
- 2.1.2 World Current & Future Analysis for Fan Ceiling Lights by Geographic Region, 2018, 2022 & 2029
- 2.1.3 World Current & Future Analysis for Fan Ceiling Lights by Country/Region, 2018, 2022 & 2029
- 2.2 Fan Ceiling Lights Segment by Type
 - 2.2.1 ?10?
 - 2.2.2 10-15?
 - 2.2.3 15-25?
- 2.3 Fan Ceiling Lights Sales by Type
 - 2.3.1 Global Fan Ceiling Lights Sales Market Share by Type (2018-2023)
 - 2.3.2 Global Fan Ceiling Lights Revenue and Market Share by Type (2018-2023)
 - 2.3.3 Global Fan Ceiling Lights Sale Price by Type (2018-2023)
- 2.4 Fan Ceiling Lights Segment by Sales Channel
 - 2.4.1 Online Sales
 - 2.4.2 Offline Sales
- 2.5 Fan Ceiling Lights Sales by Sales Channel
 - 2.5.1 Global Fan Ceiling Lights Sale Market Share by Sales Channel (2018-2023)
- 2.5.2 Global Fan Ceiling Lights Revenue and Market Share by Sales Channel (2018-2023)
 - 2.5.3 Global Fan Ceiling Lights Sale Price by Sales Channel (2018-2023)

3 GLOBAL FAN CEILING LIGHTS BY COMPANY



- 3.1 Global Fan Ceiling Lights Breakdown Data by Company
 - 3.1.1 Global Fan Ceiling Lights Annual Sales by Company (2018-2023)
 - 3.1.2 Global Fan Ceiling Lights Sales Market Share by Company (2018-2023)
- 3.2 Global Fan Ceiling Lights Annual Revenue by Company (2018-2023)
 - 3.2.1 Global Fan Ceiling Lights Revenue by Company (2018-2023)
- 3.2.2 Global Fan Ceiling Lights Revenue Market Share by Company (2018-2023)
- 3.3 Global Fan Ceiling Lights Sale Price by Company
- 3.4 Key Manufacturers Fan Ceiling Lights Producing Area Distribution, Sales Area, Product Type
 - 3.4.1 Key Manufacturers Fan Ceiling Lights Product Location Distribution
 - 3.4.2 Players Fan Ceiling Lights Products Offered
- 3.5 Market Concentration Rate Analysis
 - 3.5.1 Competition Landscape Analysis
 - 3.5.2 Concentration Ratio (CR3, CR5 and CR10) & (2018-2023)
- 3.6 New Products and Potential Entrants
- 3.7 Mergers & Acquisitions, Expansion

4 WORLD HISTORIC REVIEW FOR FAN CEILING LIGHTS BY GEOGRAPHIC REGION

- 4.1 World Historic Fan Ceiling Lights Market Size by Geographic Region (2018-2023)
 - 4.1.1 Global Fan Ceiling Lights Annual Sales by Geographic Region (2018-2023)
- 4.1.2 Global Fan Ceiling Lights Annual Revenue by Geographic Region (2018-2023)
- 4.2 World Historic Fan Ceiling Lights Market Size by Country/Region (2018-2023)
 - 4.2.1 Global Fan Ceiling Lights Annual Sales by Country/Region (2018-2023)
 - 4.2.2 Global Fan Ceiling Lights Annual Revenue by Country/Region (2018-2023)
- 4.3 Americas Fan Ceiling Lights Sales Growth
- 4.4 APAC Fan Ceiling Lights Sales Growth
- 4.5 Europe Fan Ceiling Lights Sales Growth
- 4.6 Middle East & Africa Fan Ceiling Lights Sales Growth

5 AMERICAS

- 5.1 Americas Fan Ceiling Lights Sales by Country
 - 5.1.1 Americas Fan Ceiling Lights Sales by Country (2018-2023)
 - 5.1.2 Americas Fan Ceiling Lights Revenue by Country (2018-2023)
- 5.2 Americas Fan Ceiling Lights Sales by Type
- 5.3 Americas Fan Ceiling Lights Sales by Sales Channel



- 5.4 United States
- 5.5 Canada
- 5.6 Mexico
- 5.7 Brazil

6 APAC

- 6.1 APAC Fan Ceiling Lights Sales by Region
 - 6.1.1 APAC Fan Ceiling Lights Sales by Region (2018-2023)
 - 6.1.2 APAC Fan Ceiling Lights Revenue by Region (2018-2023)
- 6.2 APAC Fan Ceiling Lights Sales by Type
- 6.3 APAC Fan Ceiling Lights Sales by Sales Channel
- 6.4 China
- 6.5 Japan
- 6.6 South Korea
- 6.7 Southeast Asia
- 6.8 India
- 6.9 Australia
- 6.10 China Taiwan

7 EUROPE

- 7.1 Europe Fan Ceiling Lights by Country
 - 7.1.1 Europe Fan Ceiling Lights Sales by Country (2018-2023)
 - 7.1.2 Europe Fan Ceiling Lights Revenue by Country (2018-2023)
- 7.2 Europe Fan Ceiling Lights Sales by Type
- 7.3 Europe Fan Ceiling Lights Sales by Sales Channel
- 7.4 Germany
- 7.5 France
- 7.6 UK
- 7.7 Italy
- 7.8 Russia

8 MIDDLE EAST & AFRICA

- 8.1 Middle East & Africa Fan Ceiling Lights by Country
 - 8.1.1 Middle East & Africa Fan Ceiling Lights Sales by Country (2018-2023)
 - 8.1.2 Middle East & Africa Fan Ceiling Lights Revenue by Country (2018-2023)
- 8.2 Middle East & Africa Fan Ceiling Lights Sales by Type



- 8.3 Middle East & Africa Fan Ceiling Lights Sales by Sales Channel
- 8.4 Egypt
- 8.5 South Africa
- 8.6 Israel
- 8.7 Turkey
- 8.8 GCC Countries

9 MARKET DRIVERS, CHALLENGES AND TRENDS

- 9.1 Market Drivers & Growth Opportunities
- 9.2 Market Challenges & Risks
- 9.3 Industry Trends

10 MANUFACTURING COST STRUCTURE ANALYSIS

- 10.1 Raw Material and Suppliers
- 10.2 Manufacturing Cost Structure Analysis of Fan Ceiling Lights
- 10.3 Manufacturing Process Analysis of Fan Ceiling Lights
- 10.4 Industry Chain Structure of Fan Ceiling Lights

11 MARKETING, DISTRIBUTORS AND CUSTOMER

- 11.1 Sales Channel
 - 11.1.1 Direct Channels
 - 11.1.2 Indirect Channels
- 11.2 Fan Ceiling Lights Distributors
- 11.3 Fan Ceiling Lights Customer

12 WORLD FORECAST REVIEW FOR FAN CEILING LIGHTS BY GEOGRAPHIC REGION

- 12.1 Global Fan Ceiling Lights Market Size Forecast by Region
 - 12.1.1 Global Fan Ceiling Lights Forecast by Region (2024-2029)
 - 12.1.2 Global Fan Ceiling Lights Annual Revenue Forecast by Region (2024-2029)
- 12.2 Americas Forecast by Country
- 12.3 APAC Forecast by Region
- 12.4 Europe Forecast by Country
- 12.5 Middle East & Africa Forecast by Country
- 12.6 Global Fan Ceiling Lights Forecast by Type



12.7 Global Fan Ceiling Lights Forecast by Sales Channel

13 KEY PLAYERS ANALYSIS

4	\sim	4	A 11	10		1 4 .	
1	٠.	1	NIV	'''	1 1/1	htin	\sim
- 1	v).		1 / 1	\sim	Lig	IIIII	ıu
•	-			-	:3		. 3

- 13.1.1 NVC Lighting Company Information
- 13.1.2 NVC Lighting Fan Ceiling Lights Product Portfolios and Specifications
- 13.1.3 NVC Lighting Fan Ceiling Lights Sales, Revenue, Price and Gross Margin (2018-2023)
- 13.1.4 NVC Lighting Main Business Overview
- 13.1.5 NVC Lighting Latest Developments

13.2 Opple

- 13.2.1 Opple Company Information
- 13.2.2 Opple Fan Ceiling Lights Product Portfolios and Specifications
- 13.2.3 Opple Fan Ceiling Lights Sales, Revenue, Price and Gross Margin (2018-2023)
- 13.2.4 Opple Main Business Overview
- 13.2.5 Opple Latest Developments

13.3 Midea

- 13.3.1 Midea Company Information
- 13.3.2 Midea Fan Ceiling Lights Product Portfolios and Specifications
- 13.3.3 Midea Fan Ceiling Lights Sales, Revenue, Price and Gross Margin (2018-2023)
- 13.3.4 Midea Main Business Overview
- 13.3.5 Midea Latest Developments

13.4 Philips

- 13.4.1 Philips Company Information
- 13.4.2 Philips Fan Ceiling Lights Product Portfolios and Specifications
- 13.4.3 Philips Fan Ceiling Lights Sales, Revenue, Price and Gross Margin (2018-2023)
- 13.4.4 Philips Main Business Overview
- 13.4.5 Philips Latest Developments
- 13.5 Shunde Yongyi Mountainair
 - 13.5.1 Shunde Yongyi Mountainair Company Information
- 13.5.2 Shunde Yongyi Mountainair Fan Ceiling Lights Product Portfolios and

Specifications

- 13.5.3 Shunde Yongyi Mountainair Fan Ceiling Lights Sales, Revenue, Price and Gross Margin (2018-2023)
 - 13.5.4 Shunde Yongyi Mountainair Main Business Overview
 - 13.5.5 Shunde Yongyi Mountainair Latest Developments
- 13.6 Guangdong PAK Corp
 - 13.6.1 Guangdong PAK Corp Company Information



- 13.6.2 Guangdong PAK Corp Fan Ceiling Lights Product Portfolios and Specifications
- 13.6.3 Guangdong PAK Corp Fan Ceiling Lights Sales, Revenue, Price and Gross Margin (2018-2023)
 - 13.6.4 Guangdong PAK Corp Main Business Overview
 - 13.6.5 Guangdong PAK Corp Latest Developments
- 13.7 TCL Lighting
 - 13.7.1 TCL Lighting Company Information
 - 13.7.2 TCL Lighting Fan Ceiling Lights Product Portfolios and Specifications
- 13.7.3 TCL Lighting Fan Ceiling Lights Sales, Revenue, Price and Gross Margin (2018-2023)
 - 13.7.4 TCL Lighting Main Business Overview
 - 13.7.5 TCL Lighting Latest Developments
- 13.8 Minkave
 - 13.8.1 Minkave Company Information
 - 13.8.2 Minkave Fan Ceiling Lights Product Portfolios and Specifications
- 13.8.3 Minkave Fan Ceiling Lights Sales, Revenue, Price and Gross Margin (2018-2023)
 - 13.8.4 Minkave Main Business Overview
 - 13.8.5 Minkave Latest Developments
- 13.9 Yeelight
 - 13.9.1 Yeelight Company Information
 - 13.9.2 Yeelight Fan Ceiling Lights Product Portfolios and Specifications
- 13.9.3 Yeelight Fan Ceiling Lights Sales, Revenue, Price and Gross Margin (2018-2023)
 - 13.9.4 Yeelight Main Business Overview
 - 13.9.5 Yeelight Latest Developments
- 13.10 CHIGO
- 13.10.1 CHIGO Company Information
- 13.10.2 CHIGO Fan Ceiling Lights Product Portfolios and Specifications
- 13.10.3 CHIGO Fan Ceiling Lights Sales, Revenue, Price and Gross Margin (2018-2023)
 - 13.10.4 CHIGO Main Business Overview
 - 13.10.5 CHIGO Latest Developments
- 13.11 V-POWER
- 13.11.1 V-POWER Company Information
- 13.11.2 V-POWER Fan Ceiling Lights Product Portfolios and Specifications
- 13.11.3 V-POWER Fan Ceiling Lights Sales, Revenue, Price and Gross Margin (2018-2023)
 - 13.11.4 V-POWER Main Business Overview



13.11.5 V-POWER Latest Developments

- 13.12 AUX
 - 13.12.1 AUX Company Information
 - 13.12.2 AUX Fan Ceiling Lights Product Portfolios and Specifications
 - 13.12.3 AUX Fan Ceiling Lights Sales, Revenue, Price and Gross Margin (2018-2023)
 - 13.12.4 AUX Main Business Overview
 - 13.12.5 AUX Latest Developments

14 RESEARCH FINDINGS AND CONCLUSION



List Of Tables

LIST OF TABLES

- Table 1. Fan Ceiling Lights Annual Sales CAGR by Geographic Region (2018, 2022 &
- 2029) & (\$ millions)
- Table 2. Fan Ceiling Lights Annual Sales CAGR by Country/Region (2018, 2022 &
- 2029) & (\$ millions)
- Table 3. Major Players of ?10?
- Table 4. Major Players of 10-15?
- Table 5. Major Players of 15-25?
- Table 6. Global Fan Ceiling Lights Sales by Type (2018-2023) & (K Units)
- Table 7. Global Fan Ceiling Lights Sales Market Share by Type (2018-2023)
- Table 8. Global Fan Ceiling Lights Revenue by Type (2018-2023) & (\$ million)
- Table 9. Global Fan Ceiling Lights Revenue Market Share by Type (2018-2023)
- Table 10. Global Fan Ceiling Lights Sale Price by Type (2018-2023) & (US\$/Unit)
- Table 11. Global Fan Ceiling Lights Sales by Sales Channel (2018-2023) & (K Units)
- Table 12. Global Fan Ceiling Lights Sales Market Share by Sales Channel (2018-2023)
- Table 13. Global Fan Ceiling Lights Revenue by Sales Channel (2018-2023)
- Table 14. Global Fan Ceiling Lights Revenue Market Share by Sales Channel (2018-2023)
- Table 15. Global Fan Ceiling Lights Sale Price by Sales Channel (2018-2023) & (US\$/Unit)
- Table 16. Global Fan Ceiling Lights Sales by Company (2018-2023) & (K Units)
- Table 17. Global Fan Ceiling Lights Sales Market Share by Company (2018-2023)
- Table 18. Global Fan Ceiling Lights Revenue by Company (2018-2023) (\$ Millions)
- Table 19. Global Fan Ceiling Lights Revenue Market Share by Company (2018-2023)
- Table 20. Global Fan Ceiling Lights Sale Price by Company (2018-2023) & (US\$/Unit)
- Table 21. Key Manufacturers Fan Ceiling Lights Producing Area Distribution and Sales Area
- Table 22. Players Fan Ceiling Lights Products Offered
- Table 23. Fan Ceiling Lights Concentration Ratio (CR3, CR5 and CR10) & (2018-2023)
- Table 24. New Products and Potential Entrants
- Table 25. Mergers & Acquisitions, Expansion
- Table 26. Global Fan Ceiling Lights Sales by Geographic Region (2018-2023) & (K Units)
- Table 27. Global Fan Ceiling Lights Sales Market Share Geographic Region (2018-2023)
- Table 28. Global Fan Ceiling Lights Revenue by Geographic Region (2018-2023) & (\$



millions)

- Table 29. Global Fan Ceiling Lights Revenue Market Share by Geographic Region (2018-2023)
- Table 30. Global Fan Ceiling Lights Sales by Country/Region (2018-2023) & (K Units)
- Table 31. Global Fan Ceiling Lights Sales Market Share by Country/Region (2018-2023)
- Table 32. Global Fan Ceiling Lights Revenue by Country/Region (2018-2023) & (\$ millions)
- Table 33. Global Fan Ceiling Lights Revenue Market Share by Country/Region (2018-2023)
- Table 34. Americas Fan Ceiling Lights Sales by Country (2018-2023) & (K Units)
- Table 35. Americas Fan Ceiling Lights Sales Market Share by Country (2018-2023)
- Table 36. Americas Fan Ceiling Lights Revenue by Country (2018-2023) & (\$ Millions)
- Table 37. Americas Fan Ceiling Lights Revenue Market Share by Country (2018-2023)
- Table 38. Americas Fan Ceiling Lights Sales by Type (2018-2023) & (K Units)
- Table 39. Americas Fan Ceiling Lights Sales by Sales Channel (2018-2023) & (K Units)
- Table 40. APAC Fan Ceiling Lights Sales by Region (2018-2023) & (K Units)
- Table 41. APAC Fan Ceiling Lights Sales Market Share by Region (2018-2023)
- Table 42. APAC Fan Ceiling Lights Revenue by Region (2018-2023) & (\$ Millions)
- Table 43. APAC Fan Ceiling Lights Revenue Market Share by Region (2018-2023)
- Table 44. APAC Fan Ceiling Lights Sales by Type (2018-2023) & (K Units)
- Table 45. APAC Fan Ceiling Lights Sales by Sales Channel (2018-2023) & (K Units)
- Table 46. Europe Fan Ceiling Lights Sales by Country (2018-2023) & (K Units)
- Table 47. Europe Fan Ceiling Lights Sales Market Share by Country (2018-2023)
- Table 48. Europe Fan Ceiling Lights Revenue by Country (2018-2023) & (\$ Millions)
- Table 49. Europe Fan Ceiling Lights Revenue Market Share by Country (2018-2023)
- Table 50. Europe Fan Ceiling Lights Sales by Type (2018-2023) & (K Units)
- Table 51. Europe Fan Ceiling Lights Sales by Sales Channel (2018-2023) & (K Units)
- Table 52. Middle East & Africa Fan Ceiling Lights Sales by Country (2018-2023) & (K Units)
- Table 53. Middle East & Africa Fan Ceiling Lights Sales Market Share by Country (2018-2023)
- Table 54. Middle East & Africa Fan Ceiling Lights Revenue by Country (2018-2023) & (\$ Millions)
- Table 55. Middle East & Africa Fan Ceiling Lights Revenue Market Share by Country (2018-2023)
- Table 56. Middle East & Africa Fan Ceiling Lights Sales by Type (2018-2023) & (K Units)
- Table 57. Middle East & Africa Fan Ceiling Lights Sales by Sales Channel (2018-2023) & (K Units)



- Table 58. Key Market Drivers & Growth Opportunities of Fan Ceiling Lights
- Table 59. Key Market Challenges & Risks of Fan Ceiling Lights
- Table 60. Key Industry Trends of Fan Ceiling Lights
- Table 61. Fan Ceiling Lights Raw Material
- Table 62. Key Suppliers of Raw Materials
- Table 63. Fan Ceiling Lights Distributors List
- Table 64. Fan Ceiling Lights Customer List
- Table 65. Global Fan Ceiling Lights Sales Forecast by Region (2024-2029) & (K Units)
- Table 66. Global Fan Ceiling Lights Revenue Forecast by Region (2024-2029) & (\$ millions)
- Table 67. Americas Fan Ceiling Lights Sales Forecast by Country (2024-2029) & (K Units)
- Table 68. Americas Fan Ceiling Lights Revenue Forecast by Country (2024-2029) & (\$ millions)
- Table 69. APAC Fan Ceiling Lights Sales Forecast by Region (2024-2029) & (K Units)
- Table 70. APAC Fan Ceiling Lights Revenue Forecast by Region (2024-2029) & (\$ millions)
- Table 71. Europe Fan Ceiling Lights Sales Forecast by Country (2024-2029) & (K Units)
- Table 72. Europe Fan Ceiling Lights Revenue Forecast by Country (2024-2029) & (\$ millions)
- Table 73. Middle East & Africa Fan Ceiling Lights Sales Forecast by Country (2024-2029) & (K Units)
- Table 74. Middle East & Africa Fan Ceiling Lights Revenue Forecast by Country (2024-2029) & (\$ millions)
- Table 75. Global Fan Ceiling Lights Sales Forecast by Type (2024-2029) & (K Units)
- Table 76. Global Fan Ceiling Lights Revenue Forecast by Type (2024-2029) & (\$ Millions)
- Table 77. Global Fan Ceiling Lights Sales Forecast by Sales Channel (2024-2029) & (K Units)
- Table 78. Global Fan Ceiling Lights Revenue Forecast by Sales Channel (2024-2029) & (\$ Millions)
- Table 79. NVC Lighting Basic Information, Fan Ceiling Lights Manufacturing Base,
- Sales Area and Its Competitors
- Table 80. NVC Lighting Fan Ceiling Lights Product Portfolios and Specifications
- Table 81. NVC Lighting Fan Ceiling Lights Sales (K Units), Revenue (\$ Million), Price (US\$/Unit) and Gross Margin (2018-2023)
- Table 82. NVC Lighting Main Business
- Table 83. NVC Lighting Latest Developments
- Table 84. Opple Basic Information, Fan Ceiling Lights Manufacturing Base, Sales Area



and Its Competitors

Table 85. Opple Fan Ceiling Lights Product Portfolios and Specifications

Table 86. Opple Fan Ceiling Lights Sales (K Units), Revenue (\$ Million), Price

(US\$/Unit) and Gross Margin (2018-2023)

Table 87. Opple Main Business

Table 88. Opple Latest Developments

Table 89. Midea Basic Information, Fan Ceiling Lights Manufacturing Base, Sales Area and Its Competitors

Table 90. Midea Fan Ceiling Lights Product Portfolios and Specifications

Table 91. Midea Fan Ceiling Lights Sales (K Units), Revenue (\$ Million), Price

(US\$/Unit) and Gross Margin (2018-2023)

Table 92. Midea Main Business

Table 93. Midea Latest Developments

Table 94. Philips Basic Information, Fan Ceiling Lights Manufacturing Base, Sales Area and Its Competitors

Table 95. Philips Fan Ceiling Lights Product Portfolios and Specifications

Table 96. Philips Fan Ceiling Lights Sales (K Units), Revenue (\$ Million), Price

(US\$/Unit) and Gross Margin (2018-2023)

Table 97. Philips Main Business

Table 98. Philips Latest Developments

Table 99. Shunde Yongyi Mountainair Basic Information, Fan Ceiling Lights

Manufacturing Base, Sales Area and Its Competitors

Table 100. Shunde Yongyi Mountainair Fan Ceiling Lights Product Portfolios and Specifications

Table 101. Shunde Yongyi Mountainair Fan Ceiling Lights Sales (K Units), Revenue (\$

Million), Price (US\$/Unit) and Gross Margin (2018-2023)

Table 102. Shunde Yongyi Mountainair Main Business

Table 103. Shunde Yongyi Mountainair Latest Developments

Table 104. Guangdong PAK Corp Basic Information, Fan Ceiling Lights Manufacturing

Base, Sales Area and Its Competitors

Table 105. Guangdong PAK Corp Fan Ceiling Lights Product Portfolios and

Specifications

Table 106. Guangdong PAK Corp Fan Ceiling Lights Sales (K Units), Revenue (\$

Million), Price (US\$/Unit) and Gross Margin (2018-2023)

Table 107. Guangdong PAK Corp Main Business

Table 108. Guangdong PAK Corp Latest Developments

Table 109. TCL Lighting Basic Information, Fan Ceiling Lights Manufacturing Base,

Sales Area and Its Competitors

Table 110. TCL Lighting Fan Ceiling Lights Product Portfolios and Specifications



Table 111. TCL Lighting Fan Ceiling Lights Sales (K Units), Revenue (\$ Million), Price (US\$/Unit) and Gross Margin (2018-2023)

Table 112. TCL Lighting Main Business

Table 113. TCL Lighting Latest Developments

Table 114. Minkave Basic Information, Fan Ceiling Lights Manufacturing Base, Sales Area and Its Competitors

Table 115. Minkave Fan Ceiling Lights Product Portfolios and Specifications

Table 116. Minkave Fan Ceiling Lights Sales (K Units), Revenue (\$ Million), Price (US\$/Unit) and Gross Margin (2018-2023)

Table 117. Minkave Main Business

Table 118. Minkave Latest Developments

Table 119. Yeelight Basic Information, Fan Ceiling Lights Manufacturing Base, Sales Area and Its Competitors

Table 120. Yeelight Fan Ceiling Lights Product Portfolios and Specifications

Table 121. Yeelight Fan Ceiling Lights Sales (K Units), Revenue (\$ Million), Price (US\$/Unit) and Gross Margin (2018-2023)

Table 122. Yeelight Main Business

Table 123. Yeelight Latest Developments

Table 124. CHIGO Basic Information, Fan Ceiling Lights Manufacturing Base, Sales Area and Its Competitors

Table 125. CHIGO Fan Ceiling Lights Product Portfolios and Specifications

Table 126. CHIGO Fan Ceiling Lights Sales (K Units), Revenue (\$ Million), Price (US\$/Unit) and Gross Margin (2018-2023)

Table 127. CHIGO Main Business

Table 128. CHIGO Latest Developments

Table 129. V-POWER Basic Information, Fan Ceiling Lights Manufacturing Base, Sales Area and Its Competitors

Table 130. V-POWER Fan Ceiling Lights Product Portfolios and Specifications

Table 131. V-POWER Fan Ceiling Lights Sales (K Units), Revenue (\$ Million), Price (US\$/Unit) and Gross Margin (2018-2023)

Table 132. V-POWER Main Business

Table 133. V-POWER Latest Developments

Table 134. AUX Basic Information, Fan Ceiling Lights Manufacturing Base, Sales Area and Its Competitors

Table 135. AUX Fan Ceiling Lights Product Portfolios and Specifications

Table 136. AUX Fan Ceiling Lights Sales (K Units), Revenue (\$ Million), Price

(US\$/Unit) and Gross Margin (2018-2023)

Table 137. AUX Main Business

Table 138. AUX Latest Developments







List Of Figures

LIST OF FIGURES

- Figure 1. Picture of Fan Ceiling Lights
- Figure 2. Fan Ceiling Lights Report Years Considered
- Figure 3. Research Objectives
- Figure 4. Research Methodology
- Figure 5. Research Process and Data Source
- Figure 6. Global Fan Ceiling Lights Sales Growth Rate 2018-2029 (K Units)
- Figure 7. Global Fan Ceiling Lights Revenue Growth Rate 2018-2029 (\$ Millions)
- Figure 8. Fan Ceiling Lights Sales by Region (2018, 2022 & 2029) & (\$ Millions)
- Figure 9. Product Picture of ?10?
- Figure 10. Product Picture of 10-15?
- Figure 11. Product Picture of 15-25?
- Figure 12. Global Fan Ceiling Lights Sales Market Share by Type in 2022
- Figure 13. Global Fan Ceiling Lights Revenue Market Share by Type (2018-2023)
- Figure 14. Fan Ceiling Lights Consumed in Online Sales
- Figure 15. Global Fan Ceiling Lights Market: Online Sales (2018-2023) & (K Units)
- Figure 16. Fan Ceiling Lights Consumed in Offline Sales
- Figure 17. Global Fan Ceiling Lights Market: Offline Sales (2018-2023) & (K Units)
- Figure 18. Global Fan Ceiling Lights Sales Market Share by Sales Channel (2022)
- Figure 19. Global Fan Ceiling Lights Revenue Market Share by Sales Channel in 2022
- Figure 20. Fan Ceiling Lights Sales Market by Company in 2022 (K Units)
- Figure 21. Global Fan Ceiling Lights Sales Market Share by Company in 2022
- Figure 22. Fan Ceiling Lights Revenue Market by Company in 2022 (\$ Million)
- Figure 23. Global Fan Ceiling Lights Revenue Market Share by Company in 2022
- Figure 24. Global Fan Ceiling Lights Sales Market Share by Geographic Region (2018-2023)
- Figure 25. Global Fan Ceiling Lights Revenue Market Share by Geographic Region in 2022
- Figure 26. Americas Fan Ceiling Lights Sales 2018-2023 (K Units)
- Figure 27. Americas Fan Ceiling Lights Revenue 2018-2023 (\$ Millions)
- Figure 28. APAC Fan Ceiling Lights Sales 2018-2023 (K Units)
- Figure 29. APAC Fan Ceiling Lights Revenue 2018-2023 (\$ Millions)
- Figure 30. Europe Fan Ceiling Lights Sales 2018-2023 (K Units)
- Figure 31. Europe Fan Ceiling Lights Revenue 2018-2023 (\$ Millions)
- Figure 32. Middle East & Africa Fan Ceiling Lights Sales 2018-2023 (K Units)
- Figure 33. Middle East & Africa Fan Ceiling Lights Revenue 2018-2023 (\$ Millions)



- Figure 34. Americas Fan Ceiling Lights Sales Market Share by Country in 2022
- Figure 35. Americas Fan Ceiling Lights Revenue Market Share by Country in 2022
- Figure 36. Americas Fan Ceiling Lights Sales Market Share by Type (2018-2023)
- Figure 37. Americas Fan Ceiling Lights Sales Market Share by Sales Channel (2018-2023)
- Figure 38. United States Fan Ceiling Lights Revenue Growth 2018-2023 (\$ Millions)
- Figure 39. Canada Fan Ceiling Lights Revenue Growth 2018-2023 (\$ Millions)
- Figure 40. Mexico Fan Ceiling Lights Revenue Growth 2018-2023 (\$ Millions)
- Figure 41. Brazil Fan Ceiling Lights Revenue Growth 2018-2023 (\$ Millions)
- Figure 42. APAC Fan Ceiling Lights Sales Market Share by Region in 2022
- Figure 43. APAC Fan Ceiling Lights Revenue Market Share by Regions in 2022
- Figure 44. APAC Fan Ceiling Lights Sales Market Share by Type (2018-2023)
- Figure 45. APAC Fan Ceiling Lights Sales Market Share by Sales Channel (2018-2023)
- Figure 46. China Fan Ceiling Lights Revenue Growth 2018-2023 (\$ Millions)
- Figure 47. Japan Fan Ceiling Lights Revenue Growth 2018-2023 (\$ Millions)
- Figure 48. South Korea Fan Ceiling Lights Revenue Growth 2018-2023 (\$ Millions)
- Figure 49. Southeast Asia Fan Ceiling Lights Revenue Growth 2018-2023 (\$ Millions)
- Figure 50. India Fan Ceiling Lights Revenue Growth 2018-2023 (\$ Millions)
- Figure 51. Australia Fan Ceiling Lights Revenue Growth 2018-2023 (\$ Millions)
- Figure 52. China Taiwan Fan Ceiling Lights Revenue Growth 2018-2023 (\$ Millions)
- Figure 53. Europe Fan Ceiling Lights Sales Market Share by Country in 2022.
- Figure 54. Europe Fan Ceiling Lights Revenue Market Share by Country in 2022
- Figure 55. Europe Fan Ceiling Lights Sales Market Share by Type (2018-2023)
- Figure 56. Europe Fan Ceiling Lights Sales Market Share by Sales Channel (2018-2023)
- Figure 57. Germany Fan Ceiling Lights Revenue Growth 2018-2023 (\$ Millions)
- Figure 58. France Fan Ceiling Lights Revenue Growth 2018-2023 (\$ Millions)
- Figure 59. UK Fan Ceiling Lights Revenue Growth 2018-2023 (\$ Millions)
- Figure 60. Italy Fan Ceiling Lights Revenue Growth 2018-2023 (\$ Millions)
- Figure 61. Russia Fan Ceiling Lights Revenue Growth 2018-2023 (\$ Millions)
- Figure 62. Middle East & Africa Fan Ceiling Lights Sales Market Share by Country in 2022
- Figure 63. Middle East & Africa Fan Ceiling Lights Revenue Market Share by Country in 2022
- Figure 64. Middle East & Africa Fan Ceiling Lights Sales Market Share by Type (2018-2023)
- Figure 65. Middle East & Africa Fan Ceiling Lights Sales Market Share by Sales Channel (2018-2023)
- Figure 66. Egypt Fan Ceiling Lights Revenue Growth 2018-2023 (\$ Millions)



- Figure 67. South Africa Fan Ceiling Lights Revenue Growth 2018-2023 (\$ Millions)
- Figure 68. Israel Fan Ceiling Lights Revenue Growth 2018-2023 (\$ Millions)
- Figure 69. Turkey Fan Ceiling Lights Revenue Growth 2018-2023 (\$ Millions)
- Figure 70. GCC Country Fan Ceiling Lights Revenue Growth 2018-2023 (\$ Millions)
- Figure 71. Manufacturing Cost Structure Analysis of Fan Ceiling Lights in 2022
- Figure 72. Manufacturing Process Analysis of Fan Ceiling Lights
- Figure 73. Industry Chain Structure of Fan Ceiling Lights
- Figure 74. Channels of Distribution
- Figure 75. Global Fan Ceiling Lights Sales Market Forecast by Region (2024-2029)
- Figure 76. Global Fan Ceiling Lights Revenue Market Share Forecast by Region (2024-2029)
- Figure 77. Global Fan Ceiling Lights Sales Market Share Forecast by Type (2024-2029)
- Figure 78. Global Fan Ceiling Lights Revenue Market Share Forecast by Type (2024-2029)
- Figure 79. Global Fan Ceiling Lights Sales Market Share Forecast by Sales Channel (2024-2029)
- Figure 80. Global Fan Ceiling Lights Revenue Market Share Forecast by Sales Channel (2024-2029)



I would like to order

Product name: Global Fan Ceiling Lights Market Growth 2023-2029

Product link: https://marketpublishers.com/r/G8AB5F9C6406EN.html

Price: US\$ 3,660.00 (Single User License / Electronic Delivery)

If you want to order Corporate License or Hard Copy, please, contact our Customer

Service:

info@marketpublishers.com

Payment

To pay by Credit Card (Visa, MasterCard, American Express, PayPal), please, click button on product page https://marketpublishers.com/r/G8AB5F9C6406EN.html

To pay by Wire Transfer, please, fill in your contact details in the form below:

First name:	
Last name:	
Email:	
Company:	
Address:	
City:	
Zip code:	
Country:	
Tel:	
Fax:	
Your message:	
	**All fields are required
	Custumer signature

Please, note that by ordering from marketpublishers.com you are agreeing to our Terms & Conditions at https://marketpublishers.com/docs/terms.html

To place an order via fax simply print this form, fill in the information below and fax the completed form to +44 20 7900 3970