

Global Fall Protection Equipments Market Growth 2024-2030

https://marketpublishers.com/r/G2E94C6650DEN.html

Date: January 2024

Pages: 151

Price: US\$ 3,660.00 (Single User License)

ID: G2E94C6650DEN

Abstracts

The report requires updating with new data and is sent in 48 hours after order is placed.

According to our LPI (LP Information) latest study, the global Fall Protection Equipments market size was valued at US\$ 3610.7 million in 2023. With growing demand in downstream market, the Fall Protection Equipments is forecast to a readjusted size of US\$ 6480.2 million by 2030 with a CAGR of 8.7% during review period.

The research report highlights the growth potential of the global Fall Protection Equipments market. Fall Protection Equipments are expected to show stable growth in the future market. However, product differentiation, reducing costs, and supply chain optimization remain crucial for the widespread adoption of Fall Protection Equipments. Market players need to invest in research and development, forge strategic partnerships, and align their offerings with evolving consumer preferences to capitalize on the immense opportunities presented by the Fall Protection Equipments market.

Fall protection equipment is the equipment planned for a worker who could lose his or her balance at height, in order to control or eliminate injury potential.

Global Fall Protection Equipments key players include 3M, MSA, Petzl, Karam, TRACTEL, etc. Global top five manufacturers hold a share over 25%.

USA is the largest market, with a share over 30%, followed by China, and Europe, both have a share about 35 percent.

In terms of product, Harness is the largest segment, with a share nearly 35%. And in terms of application, the largest application is Construction, followed by Oil and Gas,



Manufacturing, etc.

Key Features:

The report on Fall Protection Equipments market reflects various aspects and provide valuable insights into the industry.

Market Size and Growth: The research report provide an overview of the current size and growth of the Fall Protection Equipments market. It may include historical data, market segmentation by Type (e.g., Harness, Lanyard), and regional breakdowns.

Market Drivers and Challenges: The report can identify and analyse the factors driving the growth of the Fall Protection Equipments market, such as government regulations, environmental concerns, technological advancements, and changing consumer preferences. It can also highlight the challenges faced by the industry, including infrastructure limitations, range anxiety, and high upfront costs.

Competitive Landscape: The research report provides analysis of the competitive landscape within the Fall Protection Equipments market. It includes profiles of key players, their market share, strategies, and product offerings. The report can also highlight emerging players and their potential impact on the market.

Technological Developments: The research report can delve into the latest technological developments in the Fall Protection Equipments industry. This include advancements in Fall Protection Equipments technology, Fall Protection Equipments new entrants, Fall Protection Equipments new investment, and other innovations that are shaping the future of Fall Protection Equipments.

Downstream Procumbent Preference: The report can shed light on customer procumbent behaviour and adoption trends in the Fall Protection Equipments market. It includes factors influencing customer 'purchasing decisions, preferences for Fall Protection Equipments product.

Government Policies and Incentives: The research report analyse the impact of government policies and incentives on the Fall Protection Equipments market. This may include an assessment of regulatory frameworks, subsidies, tax incentives, and other measures aimed at promoting Fall Protection Equipments market. The report also evaluates the effectiveness of these policies in driving market growth.



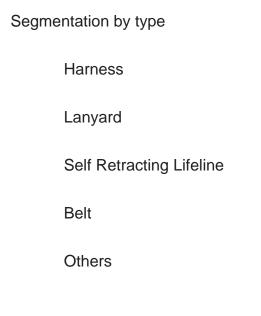
Environmental Impact and Sustainability: The research report assess the environmental impact and sustainability aspects of the Fall Protection Equipments market.

Market Forecasts and Future Outlook: Based on the analysis conducted, the research report provide market forecasts and outlook for the Fall Protection Equipments industry. This includes projections of market size, growth rates, regional trends, and predictions on technological advancements and policy developments.

Recommendations and Opportunities: The report conclude with recommendations for industry stakeholders, policymakers, and investors. It highlights potential opportunities for market players to capitalize on emerging trends, overcome challenges, and contribute to the growth and development of the Fall Protection Equipments market.

Market Segmentation:

Fall Protection Equipments market is split by Type and by Application. For the period 2019-2030, the growth among segments provides accurate calculations and forecasts for consumption value by Type, and by Application in terms of volume and value.



Segmentation by application

Construction

Manufacturing

Oil and Gas



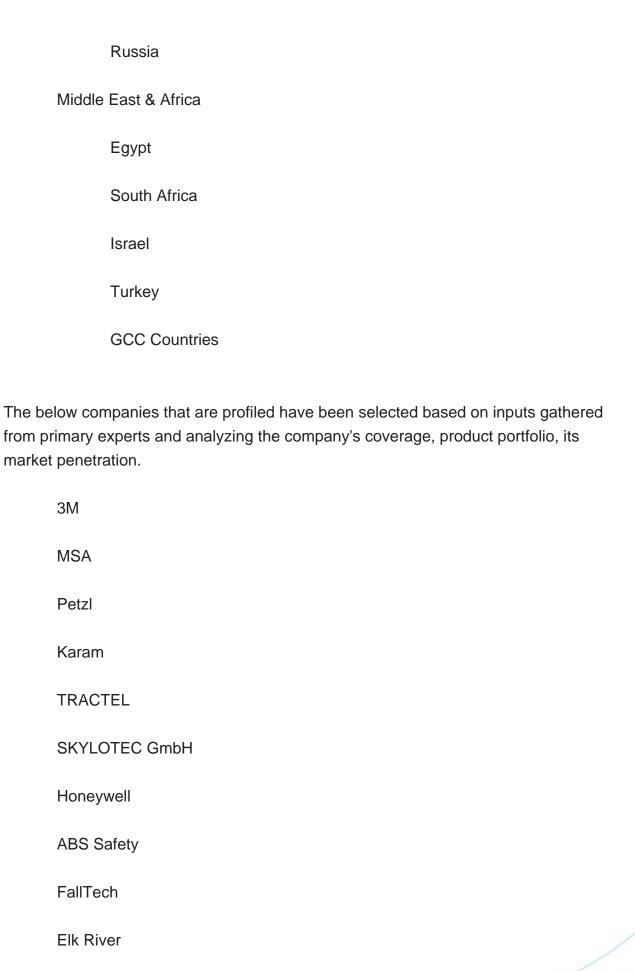
Others

This report also splits the market by region:	This report	also	splits	the	market	bγ	region:
-----------------------------------------------	-------------	------	--------	-----	--------	----	---------

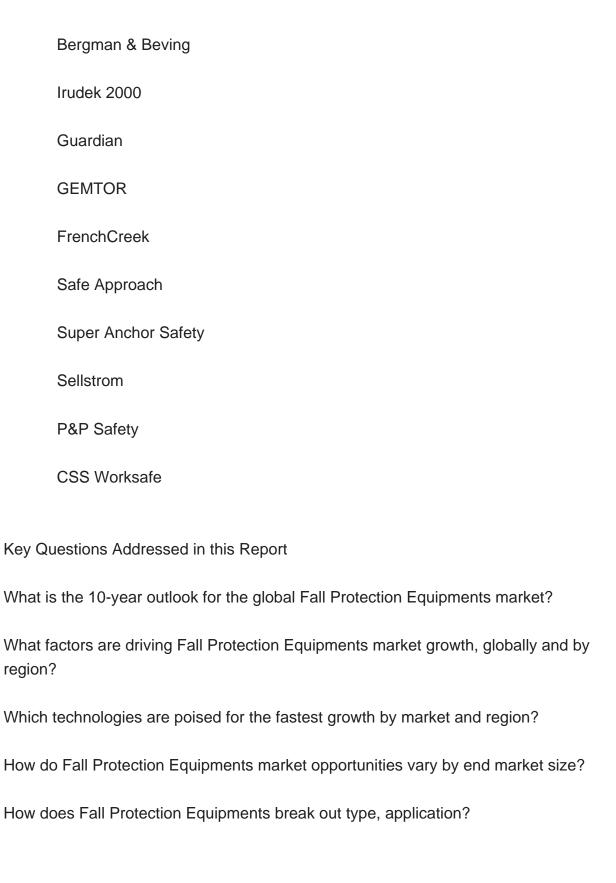
is report also splits the market by region:				
Americas				
	United States			
	Canada			
	Mexico			
	Brazil			
APAC				
	China			
	Japan			
	Korea			
	Southeast Asia			
	India			
	Australia			
Europe				
	Germany			
	France			
	UK			

Italy











Contents

1 SCOPE OF THE REPORT

- 1.1 Market Introduction
- 1.2 Years Considered
- 1.3 Research Objectives
- 1.4 Market Research Methodology
- 1.5 Research Process and Data Source
- 1.6 Economic Indicators
- 1.7 Currency Considered
- 1.8 Market Estimation Caveats

2 EXECUTIVE SUMMARY

- 2.1 World Market Overview
- 2.1.1 Global Fall Protection Equipments Annual Sales 2019-2030
- 2.1.2 World Current & Future Analysis for Fall Protection Equipments by Geographic Region, 2019, 2023 & 2030
- 2.1.3 World Current & Future Analysis for Fall Protection Equipments by Country/Region, 2019, 2023 & 2030
- 2.2 Fall Protection Equipments Segment by Type
 - 2.2.1 Harness
 - 2.2.2 Lanyard
 - 2.2.3 Self Retracting Lifeline
 - 2.2.4 Belt
 - 2.2.5 Others
- 2.3 Fall Protection Equipments Sales by Type
 - 2.3.1 Global Fall Protection Equipments Sales Market Share by Type (2019-2024)
- 2.3.2 Global Fall Protection Equipments Revenue and Market Share by Type (2019-2024)
 - 2.3.3 Global Fall Protection Equipments Sale Price by Type (2019-2024)
- 2.4 Fall Protection Equipments Segment by Application
 - 2.4.1 Construction
 - 2.4.2 Manufacturing
 - 2.4.3 Oil and Gas
 - 2.4.4 Others
- 2.5 Fall Protection Equipments Sales by Application
 - 2.5.1 Global Fall Protection Equipments Sale Market Share by Application (2019-2024)



- 2.5.2 Global Fall Protection Equipments Revenue and Market Share by Application (2019-2024)
- 2.5.3 Global Fall Protection Equipments Sale Price by Application (2019-2024)

3 GLOBAL FALL PROTECTION EQUIPMENTS BY COMPANY

- 3.1 Global Fall Protection Equipments Breakdown Data by Company
 - 3.1.1 Global Fall Protection Equipments Annual Sales by Company (2019-2024)
- 3.1.2 Global Fall Protection Equipments Sales Market Share by Company (2019-2024)
- 3.2 Global Fall Protection Equipments Annual Revenue by Company (2019-2024)
 - 3.2.1 Global Fall Protection Equipments Revenue by Company (2019-2024)
- 3.2.2 Global Fall Protection Equipments Revenue Market Share by Company (2019-2024)
- 3.3 Global Fall Protection Equipments Sale Price by Company
- 3.4 Key Manufacturers Fall Protection Equipments Producing Area Distribution, Sales Area, Product Type
 - 3.4.1 Key Manufacturers Fall Protection Equipments Product Location Distribution
- 3.4.2 Players Fall Protection Equipments Products Offered
- 3.5 Market Concentration Rate Analysis
 - 3.5.1 Competition Landscape Analysis
 - 3.5.2 Concentration Ratio (CR3, CR5 and CR10) & (2019-2024)
- 3.6 New Products and Potential Entrants
- 3.7 Mergers & Acquisitions, Expansion

4 WORLD HISTORIC REVIEW FOR FALL PROTECTION EQUIPMENTS BY GEOGRAPHIC REGION

- 4.1 World Historic Fall Protection Equipments Market Size by Geographic Region (2019-2024)
- 4.1.1 Global Fall Protection Equipments Annual Sales by Geographic Region (2019-2024)
- 4.1.2 Global Fall Protection Equipments Annual Revenue by Geographic Region (2019-2024)
- 4.2 World Historic Fall Protection Equipments Market Size by Country/Region (2019-2024)
 - 4.2.1 Global Fall Protection Equipments Annual Sales by Country/Region (2019-2024)
- 4.2.2 Global Fall Protection Equipments Annual Revenue by Country/Region (2019-2024)
- 4.3 Americas Fall Protection Equipments Sales Growth



- 4.4 APAC Fall Protection Equipments Sales Growth
- 4.5 Europe Fall Protection Equipments Sales Growth
- 4.6 Middle East & Africa Fall Protection Equipments Sales Growth

5 AMERICAS

- 5.1 Americas Fall Protection Equipments Sales by Country
 - 5.1.1 Americas Fall Protection Equipments Sales by Country (2019-2024)
 - 5.1.2 Americas Fall Protection Equipments Revenue by Country (2019-2024)
- 5.2 Americas Fall Protection Equipments Sales by Type
- 5.3 Americas Fall Protection Equipments Sales by Application
- 5.4 United States
- 5.5 Canada
- 5.6 Mexico
- 5.7 Brazil

6 APAC

- 6.1 APAC Fall Protection Equipments Sales by Region
 - 6.1.1 APAC Fall Protection Equipments Sales by Region (2019-2024)
 - 6.1.2 APAC Fall Protection Equipments Revenue by Region (2019-2024)
- 6.2 APAC Fall Protection Equipments Sales by Type
- 6.3 APAC Fall Protection Equipments Sales by Application
- 6.4 China
- 6.5 Japan
- 6.6 South Korea
- 6.7 Southeast Asia
- 6.8 India
- 6.9 Australia
- 6.10 China Taiwan

7 EUROPE

- 7.1 Europe Fall Protection Equipments by Country
- 7.1.1 Europe Fall Protection Equipments Sales by Country (2019-2024)
- 7.1.2 Europe Fall Protection Equipments Revenue by Country (2019-2024)
- 7.2 Europe Fall Protection Equipments Sales by Type
- 7.3 Europe Fall Protection Equipments Sales by Application
- 7.4 Germany



- 7.5 France
- 7.6 UK
- 7.7 Italy
- 7.8 Russia

8 MIDDLE EAST & AFRICA

- 8.1 Middle East & Africa Fall Protection Equipments by Country
 - 8.1.1 Middle East & Africa Fall Protection Equipments Sales by Country (2019-2024)
- 8.1.2 Middle East & Africa Fall Protection Equipments Revenue by Country (2019-2024)
- 8.2 Middle East & Africa Fall Protection Equipments Sales by Type
- 8.3 Middle East & Africa Fall Protection Equipments Sales by Application
- 8.4 Egypt
- 8.5 South Africa
- 8.6 Israel
- 8.7 Turkey
- 8.8 GCC Countries

9 MARKET DRIVERS, CHALLENGES AND TRENDS

- 9.1 Market Drivers & Growth Opportunities
- 9.2 Market Challenges & Risks
- 9.3 Industry Trends

10 MANUFACTURING COST STRUCTURE ANALYSIS

- 10.1 Raw Material and Suppliers
- 10.2 Manufacturing Cost Structure Analysis of Fall Protection Equipments
- 10.3 Manufacturing Process Analysis of Fall Protection Equipments
- 10.4 Industry Chain Structure of Fall Protection Equipments

11 MARKETING, DISTRIBUTORS AND CUSTOMER

- 11.1 Sales Channel
 - 11.1.1 Direct Channels
 - 11.1.2 Indirect Channels
- 11.2 Fall Protection Equipments Distributors
- 11.3 Fall Protection Equipments Customer



12 WORLD FORECAST REVIEW FOR FALL PROTECTION EQUIPMENTS BY GEOGRAPHIC REGION

- 12.1 Global Fall Protection Equipments Market Size Forecast by Region
 - 12.1.1 Global Fall Protection Equipments Forecast by Region (2025-2030)
- 12.1.2 Global Fall Protection Equipments Annual Revenue Forecast by Region (2025-2030)
- 12.2 Americas Forecast by Country
- 12.3 APAC Forecast by Region
- 12.4 Europe Forecast by Country
- 12.5 Middle East & Africa Forecast by Country
- 12.6 Global Fall Protection Equipments Forecast by Type
- 12.7 Global Fall Protection Equipments Forecast by Application

13 KEY PLAYERS ANALYSIS

- 13.1 3M
 - 13.1.1 3M Company Information
 - 13.1.2 3M Fall Protection Equipments Product Portfolios and Specifications
- 13.1.3 3M Fall Protection Equipments Sales, Revenue, Price and Gross Margin (2019-2024)
 - 13.1.4 3M Main Business Overview
 - 13.1.5 3M Latest Developments
- 13.2 MSA
 - 13.2.1 MSA Company Information
 - 13.2.2 MSA Fall Protection Equipments Product Portfolios and Specifications
- 13.2.3 MSA Fall Protection Equipments Sales, Revenue, Price and Gross Margin (2019-2024)
 - 13.2.4 MSA Main Business Overview
 - 13.2.5 MSA Latest Developments
- 13.3 Petzl
 - 13.3.1 Petzl Company Information
 - 13.3.2 Petzl Fall Protection Equipments Product Portfolios and Specifications
- 13.3.3 Petzl Fall Protection Equipments Sales, Revenue, Price and Gross Margin (2019-2024)
 - 13.3.4 Petzl Main Business Overview
 - 13.3.5 Petzl Latest Developments
- 13.4 Karam



- 13.4.1 Karam Company Information
- 13.4.2 Karam Fall Protection Equipments Product Portfolios and Specifications
- 13.4.3 Karam Fall Protection Equipments Sales, Revenue, Price and Gross Margin (2019-2024)
 - 13.4.4 Karam Main Business Overview
 - 13.4.5 Karam Latest Developments
- 13.5 TRACTEL
 - 13.5.1 TRACTEL Company Information
 - 13.5.2 TRACTEL Fall Protection Equipments Product Portfolios and Specifications
- 13.5.3 TRACTEL Fall Protection Equipments Sales, Revenue, Price and Gross Margin (2019-2024)
 - 13.5.4 TRACTEL Main Business Overview
 - 13.5.5 TRACTEL Latest Developments
- 13.6 SKYLOTEC GmbH
- 13.6.1 SKYLOTEC GmbH Company Information
- 13.6.2 SKYLOTEC GmbH Fall Protection Equipments Product Portfolios and Specifications
- 13.6.3 SKYLOTEC GmbH Fall Protection Equipments Sales, Revenue, Price and Gross Margin (2019-2024)
 - 13.6.4 SKYLOTEC GmbH Main Business Overview
 - 13.6.5 SKYLOTEC GmbH Latest Developments
- 13.7 Honeywell
 - 13.7.1 Honeywell Company Information
 - 13.7.2 Honeywell Fall Protection Equipments Product Portfolios and Specifications
- 13.7.3 Honeywell Fall Protection Equipments Sales, Revenue, Price and Gross Margin (2019-2024)
 - 13.7.4 Honeywell Main Business Overview
 - 13.7.5 Honeywell Latest Developments
- 13.8 ABS Safety
 - 13.8.1 ABS Safety Company Information
 - 13.8.2 ABS Safety Fall Protection Equipments Product Portfolios and Specifications
- 13.8.3 ABS Safety Fall Protection Equipments Sales, Revenue, Price and Gross Margin (2019-2024)
 - 13.8.4 ABS Safety Main Business Overview
 - 13.8.5 ABS Safety Latest Developments
- 13.9 FallTech
- 13.9.1 FallTech Company Information
- 13.9.2 FallTech Fall Protection Equipments Product Portfolios and Specifications
- 13.9.3 FallTech Fall Protection Equipments Sales, Revenue, Price and Gross Margin



(2019-2024)

- 13.9.4 FallTech Main Business Overview
- 13.9.5 FallTech Latest Developments
- 13.10 Elk River
- 13.10.1 Elk River Company Information
- 13.10.2 Elk River Fall Protection Equipments Product Portfolios and Specifications
- 13.10.3 Elk River Fall Protection Equipments Sales, Revenue, Price and Gross Margin (2019-2024)
 - 13.10.4 Elk River Main Business Overview
 - 13.10.5 Elk River Latest Developments
- 13.11 Bergman & Beving
 - 13.11.1 Bergman & Beving Company Information
- 13.11.2 Bergman & Beving Fall Protection Equipments Product Portfolios and Specifications
- 13.11.3 Bergman & Beving Fall Protection Equipments Sales, Revenue, Price and Gross Margin (2019-2024)
 - 13.11.4 Bergman & Beving Main Business Overview
 - 13.11.5 Bergman & Beving Latest Developments
- 13.12 Irudek 2000
 - 13.12.1 Irudek 2000 Company Information
 - 13.12.2 Irudek 2000 Fall Protection Equipments Product Portfolios and Specifications
- 13.12.3 Irudek 2000 Fall Protection Equipments Sales, Revenue, Price and Gross Margin (2019-2024)
 - 13.12.4 Irudek 2000 Main Business Overview
 - 13.12.5 Irudek 2000 Latest Developments
- 13.13 Guardian
- 13.13.1 Guardian Company Information
- 13.13.2 Guardian Fall Protection Equipments Product Portfolios and Specifications
- 13.13.3 Guardian Fall Protection Equipments Sales, Revenue, Price and Gross Margin (2019-2024)
 - 13.13.4 Guardian Main Business Overview
 - 13.13.5 Guardian Latest Developments
- **13.14 GEMTOR**
 - 13.14.1 GEMTOR Company Information
 - 13.14.2 GEMTOR Fall Protection Equipments Product Portfolios and Specifications
- 13.14.3 GEMTOR Fall Protection Equipments Sales, Revenue, Price and Gross Margin (2019-2024)
- 13.14.4 GEMTOR Main Business Overview
- 13.14.5 GEMTOR Latest Developments



- 13.15 FrenchCreek
 - 13.15.1 FrenchCreek Company Information
 - 13.15.2 FrenchCreek Fall Protection Equipments Product Portfolios and Specifications
- 13.15.3 FrenchCreek Fall Protection Equipments Sales, Revenue, Price and Gross Margin (2019-2024)
 - 13.15.4 FrenchCreek Main Business Overview
 - 13.15.5 FrenchCreek Latest Developments
- 13.16 Safe Approach
 - 13.16.1 Safe Approach Company Information
- 13.16.2 Safe Approach Fall Protection Equipments Product Portfolios and Specifications
- 13.16.3 Safe Approach Fall Protection Equipments Sales, Revenue, Price and Gross Margin (2019-2024)
 - 13.16.4 Safe Approach Main Business Overview
 - 13.16.5 Safe Approach Latest Developments
- 13.17 Super Anchor Safety
 - 13.17.1 Super Anchor Safety Company Information
- 13.17.2 Super Anchor Safety Fall Protection Equipments Product Portfolios and Specifications
- 13.17.3 Super Anchor Safety Fall Protection Equipments Sales, Revenue, Price and Gross Margin (2019-2024)
 - 13.17.4 Super Anchor Safety Main Business Overview
 - 13.17.5 Super Anchor Safety Latest Developments
- 13.18 Sellstrom
 - 13.18.1 Sellstrom Company Information
 - 13.18.2 Sellstrom Fall Protection Equipments Product Portfolios and Specifications
- 13.18.3 Sellstrom Fall Protection Equipments Sales, Revenue, Price and Gross Margin (2019-2024)
 - 13.18.4 Sellstrom Main Business Overview
 - 13.18.5 Sellstrom Latest Developments
- 13.19 P&P Safety
 - 13.19.1 P&P Safety Company Information
 - 13.19.2 P&P Safety Fall Protection Equipments Product Portfolios and Specifications
- 13.19.3 P&P Safety Fall Protection Equipments Sales, Revenue, Price and Gross
- Margin (2019-2024)
 - 13.19.4 P&P Safety Main Business Overview
 - 13.19.5 P&P Safety Latest Developments
- 13.20 CSS Worksafe
- 13.20.1 CSS Worksafe Company Information



13.20.2 CSS Worksafe Fall Protection Equipments Product Portfolios and Specifications

13.20.3 CSS Worksafe Fall Protection Equipments Sales, Revenue, Price and Gross Margin (2019-2024)

13.20.4 CSS Worksafe Main Business Overview

13.20.5 CSS Worksafe Latest Developments

14 RESEARCH FINDINGS AND CONCLUSION



List Of Tables

LIST OF TABLES

Table 1. Fall Protection Equipments Annual Sales CAGR by Geographic Region (2019, 2023 & 2030) & (\$ millions)

Table 2. Fall Protection Equipments Annual Sales CAGR by Country/Region (2019, 2023 & 2030) & (\$ millions)

Table 3. Major Players of Harness

Table 4. Major Players of Lanyard

Table 5. Major Players of Self Retracting Lifeline

Table 6. Major Players of Belt

Table 7. Major Players of Others

Table 8. Global Fall Protection Equipments Sales by Type (2019-2024) & (K Units)

Table 9. Global Fall Protection Equipments Sales Market Share by Type (2019-2024)

Table 10. Global Fall Protection Equipments Revenue by Type (2019-2024) & (\$ million)

Table 11. Global Fall Protection Equipments Revenue Market Share by Type (2019-2024)

Table 12. Global Fall Protection Equipments Sale Price by Type (2019-2024) & (USD/Unit)

Table 13. Global Fall Protection Equipments Sales by Application (2019-2024) & (K Units)

Table 14. Global Fall Protection Equipments Sales Market Share by Application (2019-2024)

Table 15. Global Fall Protection Equipments Revenue by Application (2019-2024)

Table 16. Global Fall Protection Equipments Revenue Market Share by Application (2019-2024)

Table 17. Global Fall Protection Equipments Sale Price by Application (2019-2024) & (USD/Unit)

Table 18. Global Fall Protection Equipments Sales by Company (2019-2024) & (K Units)

Table 19. Global Fall Protection Equipments Sales Market Share by Company (2019-2024)

Table 20. Global Fall Protection Equipments Revenue by Company (2019-2024) (\$ Millions)

Table 21. Global Fall Protection Equipments Revenue Market Share by Company (2019-2024)

Table 22. Global Fall Protection Equipments Sale Price by Company (2019-2024) & (USD/Unit)



- Table 23. Key Manufacturers Fall Protection Equipments Producing Area Distribution and Sales Area
- Table 24. Players Fall Protection Equipments Products Offered
- Table 25. Fall Protection Equipments Concentration Ratio (CR3, CR5 and CR10) & (2019-2024)
- Table 26. New Products and Potential Entrants
- Table 27. Mergers & Acquisitions, Expansion
- Table 28. Global Fall Protection Equipments Sales by Geographic Region (2019-2024) & (K Units)
- Table 29. Global Fall Protection Equipments Sales Market Share Geographic Region (2019-2024)
- Table 30. Global Fall Protection Equipments Revenue by Geographic Region (2019-2024) & (\$ millions)
- Table 31. Global Fall Protection Equipments Revenue Market Share by Geographic Region (2019-2024)
- Table 32. Global Fall Protection Equipments Sales by Country/Region (2019-2024) & (K Units)
- Table 33. Global Fall Protection Equipments Sales Market Share by Country/Region (2019-2024)
- Table 34. Global Fall Protection Equipments Revenue by Country/Region (2019-2024) & (\$ millions)
- Table 35. Global Fall Protection Equipments Revenue Market Share by Country/Region (2019-2024)
- Table 36. Americas Fall Protection Equipments Sales by Country (2019-2024) & (K Units)
- Table 37. Americas Fall Protection Equipments Sales Market Share by Country (2019-2024)
- Table 38. Americas Fall Protection Equipments Revenue by Country (2019-2024) & (\$ Millions)
- Table 39. Americas Fall Protection Equipments Revenue Market Share by Country (2019-2024)
- Table 40. Americas Fall Protection Equipments Sales by Type (2019-2024) & (K Units)
- Table 41. Americas Fall Protection Equipments Sales by Application (2019-2024) & (K Units)
- Table 42. APAC Fall Protection Equipments Sales by Region (2019-2024) & (K Units)
- Table 43. APAC Fall Protection Equipments Sales Market Share by Region (2019-2024)
- Table 44. APAC Fall Protection Equipments Revenue by Region (2019-2024) & (\$ Millions)
- Table 45. APAC Fall Protection Equipments Revenue Market Share by Region



(2019-2024)

Table 46. APAC Fall Protection Equipments Sales by Type (2019-2024) & (K Units)

Table 47. APAC Fall Protection Equipments Sales by Application (2019-2024) & (K Units)

Table 48. Europe Fall Protection Equipments Sales by Country (2019-2024) & (K Units)

Table 49. Europe Fall Protection Equipments Sales Market Share by Country (2019-2024)

Table 50. Europe Fall Protection Equipments Revenue by Country (2019-2024) & (\$ Millions)

Table 51. Europe Fall Protection Equipments Revenue Market Share by Country (2019-2024)

Table 52. Europe Fall Protection Equipments Sales by Type (2019-2024) & (K Units)

Table 53. Europe Fall Protection Equipments Sales by Application (2019-2024) & (K Units)

Table 54. Middle East & Africa Fall Protection Equipments Sales by Country (2019-2024) & (K Units)

Table 55. Middle East & Africa Fall Protection Equipments Sales Market Share by Country (2019-2024)

Table 56. Middle East & Africa Fall Protection Equipments Revenue by Country (2019-2024) & (\$ Millions)

Table 57. Middle East & Africa Fall Protection Equipments Revenue Market Share by Country (2019-2024)

Table 58. Middle East & Africa Fall Protection Equipments Sales by Type (2019-2024) & (K Units)

Table 59. Middle East & Africa Fall Protection Equipments Sales by Application (2019-2024) & (K Units)

Table 60. Key Market Drivers & Growth Opportunities of Fall Protection Equipments

Table 61. Key Market Challenges & Risks of Fall Protection Equipments

Table 62. Key Industry Trends of Fall Protection Equipments

Table 63. Fall Protection Equipments Raw Material

Table 64. Key Suppliers of Raw Materials

Table 65. Fall Protection Equipments Distributors List

Table 66. Fall Protection Equipments Customer List

Table 67. Global Fall Protection Equipments Sales Forecast by Region (2025-2030) & (K Units)

Table 68. Global Fall Protection Equipments Revenue Forecast by Region (2025-2030) & (\$ millions)

Table 69. Americas Fall Protection Equipments Sales Forecast by Country (2025-2030) & (K Units)



Table 70. Americas Fall Protection Equipments Revenue Forecast by Country (2025-2030) & (\$ millions)

Table 71. APAC Fall Protection Equipments Sales Forecast by Region (2025-2030) & (K Units)

Table 72. APAC Fall Protection Equipments Revenue Forecast by Region (2025-2030) & (\$ millions)

Table 73. Europe Fall Protection Equipments Sales Forecast by Country (2025-2030) & (K Units)

Table 74. Europe Fall Protection Equipments Revenue Forecast by Country (2025-2030) & (\$ millions)

Table 75. Middle East & Africa Fall Protection Equipments Sales Forecast by Country (2025-2030) & (K Units)

Table 76. Middle East & Africa Fall Protection Equipments Revenue Forecast by Country (2025-2030) & (\$ millions)

Table 77. Global Fall Protection Equipments Sales Forecast by Type (2025-2030) & (K Units)

Table 78. Global Fall Protection Equipments Revenue Forecast by Type (2025-2030) & (\$ Millions)

Table 79. Global Fall Protection Equipments Sales Forecast by Application (2025-2030) & (K Units)

Table 80. Global Fall Protection Equipments Revenue Forecast by Application (2025-2030) & (\$ Millions)

Table 81. 3M Basic Information, Fall Protection Equipments Manufacturing Base, Sales Area and Its Competitors

Table 82. 3M Fall Protection Equipments Product Portfolios and Specifications

Table 83. 3M Fall Protection Equipments Sales (K Units), Revenue (\$ Million), Price (USD/Unit) and Gross Margin (2019-2024)

Table 84. 3M Main Business

Table 85. 3M Latest Developments

Table 86. MSA Basic Information, Fall Protection Equipments Manufacturing Base, Sales Area and Its Competitors

Table 87. MSA Fall Protection Equipments Product Portfolios and Specifications

Table 88. MSA Fall Protection Equipments Sales (K Units), Revenue (\$ Million), Price (USD/Unit) and Gross Margin (2019-2024)

Table 89. MSA Main Business

Table 90. MSA Latest Developments

Table 91. Petzl Basic Information, Fall Protection Equipments Manufacturing Base,

Sales Area and Its Competitors

Table 92. Petzl Fall Protection Equipments Product Portfolios and Specifications



Table 93. Petzl Fall Protection Equipments Sales (K Units), Revenue (\$ Million), Price (USD/Unit) and Gross Margin (2019-2024)

Table 94. Petzl Main Business

Table 95. Petzl Latest Developments

Table 96. Karam Basic Information, Fall Protection Equipments Manufacturing Base,

Sales Area and Its Competitors

Table 97. Karam Fall Protection Equipments Product Portfolios and Specifications

Table 98. Karam Fall Protection Equipments Sales (K Units), Revenue (\$ Million), Price (USD/Unit) and Gross Margin (2019-2024)

Table 99. Karam Main Business

Table 100. Karam Latest Developments

Table 101. TRACTEL Basic Information, Fall Protection Equipments Manufacturing

Base, Sales Area and Its Competitors

Table 102. TRACTEL Fall Protection Equipments Product Portfolios and Specifications

Table 103. TRACTEL Fall Protection Equipments Sales (K Units), Revenue (\$ Million),

Price (USD/Unit) and Gross Margin (2019-2024)

Table 104. TRACTEL Main Business

Table 105. TRACTEL Latest Developments

Table 106. SKYLOTEC GmbH Basic Information, Fall Protection Equipments

Manufacturing Base, Sales Area and Its Competitors

Table 107. SKYLOTEC GmbH Fall Protection Equipments Product Portfolios and Specifications

Table 108. SKYLOTEC GmbH Fall Protection Equipments Sales (K Units), Revenue (\$ Million), Price (USD/Unit) and Gross Margin (2019-2024)

Table 109. SKYLOTEC GmbH Main Business

Table 110. SKYLOTEC GmbH Latest Developments

Table 111. Honeywell Basic Information, Fall Protection Equipments Manufacturing

Base, Sales Area and Its Competitors

Table 112. Honeywell Fall Protection Equipments Product Portfolios and Specifications

Table 113. Honeywell Fall Protection Equipments Sales (K Units), Revenue (\$ Million),

Price (USD/Unit) and Gross Margin (2019-2024)

Table 114. Honeywell Main Business

Table 115. Honeywell Latest Developments

Table 116. ABS Safety Basic Information, Fall Protection Equipments Manufacturing

Base, Sales Area and Its Competitors

Table 117. ABS Safety Fall Protection Equipments Product Portfolios and Specifications

Table 118. ABS Safety Fall Protection Equipments Sales (K Units), Revenue (\$ Million),

Price (USD/Unit) and Gross Margin (2019-2024)

Table 119. ABS Safety Main Business



Table 120. ABS Safety Latest Developments

Table 121. FallTech Basic Information, Fall Protection Equipments Manufacturing Base,

Sales Area and Its Competitors

Table 122. FallTech Fall Protection Equipments Product Portfolios and Specifications

Table 123. FallTech Fall Protection Equipments Sales (K Units), Revenue (\$ Million),

Price (USD/Unit) and Gross Margin (2019-2024)

Table 124. FallTech Main Business

Table 125. FallTech Latest Developments

Table 126. Elk River Basic Information, Fall Protection Equipments Manufacturing Base,

Sales Area and Its Competitors

Table 127. Elk River Fall Protection Equipments Product Portfolios and Specifications

Table 128. Elk River Fall Protection Equipments Sales (K Units), Revenue (\$ Million),

Price (USD/Unit) and Gross Margin (2019-2024)

Table 129. Elk River Main Business

Table 130. Elk River Latest Developments

Table 131. Bergman & Beving Basic Information, Fall Protection Equipments

Manufacturing Base, Sales Area and Its Competitors

Table 132. Bergman & Beving Fall Protection Equipments Product Portfolios and Specifications

Table 133. Bergman & Beving Fall Protection Equipments Sales (K Units), Revenue (\$ Million), Price (USD/Unit) and Gross Margin (2019-2024)

Table 134. Bergman & Beving Main Business

Table 135. Bergman & Beving Latest Developments

Table 136. Irudek 2000 Basic Information, Fall Protection Equipments Manufacturing

Base, Sales Area and Its Competitors

Table 137. Irudek 2000 Fall Protection Equipments Product Portfolios and

Specifications

Table 138. Irudek 2000 Fall Protection Equipments Sales (K Units), Revenue (\$ Million),

Price (USD/Unit) and Gross Margin (2019-2024)

Table 139. Irudek 2000 Main Business

Table 140. Irudek 2000 Latest Developments

Table 141. Guardian Basic Information, Fall Protection Equipments Manufacturing

Base, Sales Area and Its Competitors

Table 142. Guardian Fall Protection Equipments Product Portfolios and Specifications

Table 143. Guardian Fall Protection Equipments Sales (K Units), Revenue (\$ Million),

Price (USD/Unit) and Gross Margin (2019-2024)

Table 144. Guardian Main Business

Table 145. Guardian Latest Developments

Table 146. GEMTOR Basic Information, Fall Protection Equipments Manufacturing



Base, Sales Area and Its Competitors

Table 147. GEMTOR Fall Protection Equipments Product Portfolios and Specifications

Table 148. GEMTOR Fall Protection Equipments Sales (K Units), Revenue (\$ Million),

Price (USD/Unit) and Gross Margin (2019-2024)

Table 149. GEMTOR Main Business

Table 150. GEMTOR Latest Developments

Table 151. FrenchCreek Basic Information, Fall Protection Equipments Manufacturing

Base, Sales Area and Its Competitors

Table 152. FrenchCreek Fall Protection Equipments Product Portfolios and

Specifications

Table 153. FrenchCreek Fall Protection Equipments Sales (K Units), Revenue (\$

Million), Price (USD/Unit) and Gross Margin (2019-2024)

Table 154. FrenchCreek Main Business

Table 155. FrenchCreek Latest Developments

Table 156. Safe Approach Basic Information, Fall Protection Equipments Manufacturing

Base, Sales Area and Its Competitors

Table 157. Safe Approach Fall Protection Equipments Product Portfolios and

Specifications

Table 158. Safe Approach Fall Protection Equipments Sales (K Units), Revenue (\$

Million), Price (USD/Unit) and Gross Margin (2019-2024)

Table 159. Safe Approach Main Business

Table 160. Safe Approach Latest Developments

Table 161. Super Anchor Safety Basic Information, Fall Protection Equipments

Manufacturing Base, Sales Area and Its Competitors

Table 162. Super Anchor Safety Fall Protection Equipments Product Portfolios and

Specifications

Table 163. Super Anchor Safety Fall Protection Equipments Sales (K Units), Revenue

(\$ Million), Price (USD/Unit) and Gross Margin (2019-2024)

Table 164. Super Anchor Safety Main Business

Table 165. Super Anchor Safety Latest Developments

Table 166. Sellstrom Basic Information, Fall Protection Equipments Manufacturing

Base, Sales Area and Its Competitors

Table 167. Sellstrom Fall Protection Equipments Product Portfolios and Specifications

Table 168. Sellstrom Fall Protection Equipments Sales (K Units), Revenue (\$ Million),

Price (USD/Unit) and Gross Margin (2019-2024)

Table 169. Sellstrom Main Business

Table 170. Sellstrom Latest Developments

Table 171. P&P Safety Basic Information, Fall Protection Equipments Manufacturing

Base, Sales Area and Its Competitors



Table 172. P&P Safety Fall Protection Equipments Product Portfolios and Specifications

Table 173. P&P Safety Fall Protection Equipments Sales (K Units), Revenue (\$ Million),

Price (USD/Unit) and Gross Margin (2019-2024)

Table 174. P&P Safety Main Business

Table 175. P&P Safety Latest Developments

Table 176. CSS Worksafe Basic Information, Fall Protection Equipments Manufacturing

Base, Sales Area and Its Competitors

Table 177. CSS Worksafe Fall Protection Equipments Product Portfolios and

Specifications

Table 178. CSS Worksafe Fall Protection Equipments Sales (K Units), Revenue (\$

Million), Price (USD/Unit) and Gross Margin (2019-2024)

Table 179. CSS Worksafe Main Business

Table 180. CSS Worksafe Latest Developments



List Of Figures

LIST OF FIGURES

- Figure 1. Picture of Fall Protection Equipments
- Figure 2. Fall Protection Equipments Report Years Considered
- Figure 3. Research Objectives
- Figure 4. Research Methodology
- Figure 5. Research Process and Data Source
- Figure 6. Global Fall Protection Equipments Sales Growth Rate 2019-2030 (K Units)
- Figure 7. Global Fall Protection Equipments Revenue Growth Rate 2019-2030 (\$ Millions)
- Figure 8. Fall Protection Equipments Sales by Region (2019, 2023 & 2030) & (\$ Millions)
- Figure 9. Product Picture of Harness
- Figure 10. Product Picture of Lanyard
- Figure 11. Product Picture of Self Retracting Lifeline
- Figure 12. Product Picture of Belt
- Figure 13. Product Picture of Others
- Figure 14. Global Fall Protection Equipments Sales Market Share by Type in 2023
- Figure 15. Global Fall Protection Equipments Revenue Market Share by Type (2019-2024)
- Figure 16. Fall Protection Equipments Consumed in Construction
- Figure 17. Global Fall Protection Equipments Market: Construction (2019-2024) & (K Units)
- Figure 18. Fall Protection Equipments Consumed in Manufacturing
- Figure 19. Global Fall Protection Equipments Market: Manufacturing (2019-2024) & (K Units)
- Figure 20. Fall Protection Equipments Consumed in Oil and Gas
- Figure 21. Global Fall Protection Equipments Market: Oil and Gas (2019-2024) & (K Units)
- Figure 22. Fall Protection Equipments Consumed in Others
- Figure 23. Global Fall Protection Equipments Market: Others (2019-2024) & (K Units)
- Figure 24. Global Fall Protection Equipments Sales Market Share by Application (2023)
- Figure 25. Global Fall Protection Equipments Revenue Market Share by Application in 2023
- Figure 26. Fall Protection Equipments Sales Market by Company in 2023 (K Units)
- Figure 27. Global Fall Protection Equipments Sales Market Share by Company in 2023
- Figure 28. Fall Protection Equipments Revenue Market by Company in 2023 (\$ Million)



- Figure 29. Global Fall Protection Equipments Revenue Market Share by Company in 2023
- Figure 30. Global Fall Protection Equipments Sales Market Share by Geographic Region (2019-2024)
- Figure 31. Global Fall Protection Equipments Revenue Market Share by Geographic Region in 2023
- Figure 32. Americas Fall Protection Equipments Sales 2019-2024 (K Units)
- Figure 33. Americas Fall Protection Equipments Revenue 2019-2024 (\$ Millions)
- Figure 34. APAC Fall Protection Equipments Sales 2019-2024 (K Units)
- Figure 35. APAC Fall Protection Equipments Revenue 2019-2024 (\$ Millions)
- Figure 36. Europe Fall Protection Equipments Sales 2019-2024 (K Units)
- Figure 37. Europe Fall Protection Equipments Revenue 2019-2024 (\$ Millions)
- Figure 38. Middle East & Africa Fall Protection Equipments Sales 2019-2024 (K Units)
- Figure 39. Middle East & Africa Fall Protection Equipments Revenue 2019-2024 (\$ Millions)
- Figure 40. Americas Fall Protection Equipments Sales Market Share by Country in 2023
- Figure 41. Americas Fall Protection Equipments Revenue Market Share by Country in 2023
- Figure 42. Americas Fall Protection Equipments Sales Market Share by Type (2019-2024)
- Figure 43. Americas Fall Protection Equipments Sales Market Share by Application (2019-2024)
- Figure 44. United States Fall Protection Equipments Revenue Growth 2019-2024 (\$ Millions)
- Figure 45. Canada Fall Protection Equipments Revenue Growth 2019-2024 (\$ Millions)
- Figure 46. Mexico Fall Protection Equipments Revenue Growth 2019-2024 (\$ Millions)
- Figure 47. Brazil Fall Protection Equipments Revenue Growth 2019-2024 (\$ Millions)
- Figure 48. APAC Fall Protection Equipments Sales Market Share by Region in 2023
- Figure 49. APAC Fall Protection Equipments Revenue Market Share by Regions in 2023
- Figure 50. APAC Fall Protection Equipments Sales Market Share by Type (2019-2024)
- Figure 51. APAC Fall Protection Equipments Sales Market Share by Application (2019-2024)
- Figure 52. China Fall Protection Equipments Revenue Growth 2019-2024 (\$ Millions)
- Figure 53. Japan Fall Protection Equipments Revenue Growth 2019-2024 (\$ Millions)
- Figure 54. South Korea Fall Protection Equipments Revenue Growth 2019-2024 (\$ Millions)
- Figure 55. Southeast Asia Fall Protection Equipments Revenue Growth 2019-2024 (\$ Millions)



- Figure 56. India Fall Protection Equipments Revenue Growth 2019-2024 (\$ Millions)
- Figure 57. Australia Fall Protection Equipments Revenue Growth 2019-2024 (\$ Millions)
- Figure 58. China Taiwan Fall Protection Equipments Revenue Growth 2019-2024 (\$ Millions)
- Figure 59. Europe Fall Protection Equipments Sales Market Share by Country in 2023
- Figure 60. Europe Fall Protection Equipments Revenue Market Share by Country in 2023
- Figure 61. Europe Fall Protection Equipments Sales Market Share by Type (2019-2024)
- Figure 62. Europe Fall Protection Equipments Sales Market Share by Application (2019-2024)
- Figure 63. Germany Fall Protection Equipments Revenue Growth 2019-2024 (\$ Millions)
- Figure 64. France Fall Protection Equipments Revenue Growth 2019-2024 (\$ Millions)
- Figure 65. UK Fall Protection Equipments Revenue Growth 2019-2024 (\$ Millions)
- Figure 66. Italy Fall Protection Equipments Revenue Growth 2019-2024 (\$ Millions)
- Figure 67. Russia Fall Protection Equipments Revenue Growth 2019-2024 (\$ Millions)
- Figure 68. Middle East & Africa Fall Protection Equipments Sales Market Share by Country in 2023
- Figure 69. Middle East & Africa Fall Protection Equipments Revenue Market Share by Country in 2023
- Figure 70. Middle East & Africa Fall Protection Equipments Sales Market Share by Type (2019-2024)
- Figure 71. Middle East & Africa Fall Protection Equipments Sales Market Share by Application (2019-2024)
- Figure 72. Egypt Fall Protection Equipments Revenue Growth 2019-2024 (\$ Millions)
- Figure 73. South Africa Fall Protection Equipments Revenue Growth 2019-2024 (\$ Millions)
- Figure 74. Israel Fall Protection Equipments Revenue Growth 2019-2024 (\$ Millions)
- Figure 75. Turkey Fall Protection Equipments Revenue Growth 2019-2024 (\$ Millions)
- Figure 76. GCC Country Fall Protection Equipments Revenue Growth 2019-2024 (\$ Millions)
- Figure 77. Manufacturing Cost Structure Analysis of Fall Protection Equipments in 2023
- Figure 78. Manufacturing Process Analysis of Fall Protection Equipments
- Figure 79. Industry Chain Structure of Fall Protection Equipments
- Figure 80. Channels of Distribution
- Figure 81. Global Fall Protection Equipments Sales Market Forecast by Region (2025-2030)
- Figure 82. Global Fall Protection Equipments Revenue Market Share Forecast by Region (2025-2030)



Figure 83. Global Fall Protection Equipments Sales Market Share Forecast by Type (2025-2030)

Figure 84. Global Fall Protection Equipments Revenue Market Share Forecast by Type (2025-2030)

Figure 85. Global Fall Protection Equipments Sales Market Share Forecast by Application (2025-2030)

Figure 86. Global Fall Protection Equipments Revenue Market Share Forecast by Application (2025-2030)



I would like to order

Product name: Global Fall Protection Equipments Market Growth 2024-2030

Product link: https://marketpublishers.com/r/G2E94C6650DEN.html

Price: US\$ 3,660.00 (Single User License / Electronic Delivery)

If you want to order Corporate License or Hard Copy, please, contact our Customer

Service:

info@marketpublishers.com

Payment

To pay by Credit Card (Visa, MasterCard, American Express, PayPal), please, click button on product page https://marketpublishers.com/r/G2E94C6650DEN.html

To pay by Wire Transfer, please, fill in your contact details in the form below:

First name:	
Last name:	
Email:	
Company:	
Address:	
City:	
Zip code:	
Country:	
Tel:	
Fax:	
Your message:	
	**All fields are required
	Custumer signature

Please, note that by ordering from marketpublishers.com you are agreeing to our Terms & Conditions at https://marketpublishers.com/docs/terms.html

To place an order via fax simply print this form, fill in the information below and fax the completed form to +44 20 7900 3970