

Global Fake Image Detection Solution Market Growth (Status and Outlook) 2024-2030

https://marketpublishers.com/r/G026D4D020B2EN.html

Date: August 2024

Pages: 127

Price: US\$ 3,660.00 (Single User License)

ID: G026D4D020B2EN

Abstracts

The report requires updating with new data and is sent in 48 hours after order is placed.

As of my last update, the market for fake image detection has experienced significant growth due to the increasing prevalence of deepfakes and other synthetic media. Advancements in deep learning and AI have allowed for the creation of highly realistic fake images, videos, and audio, which has raised concerns about the spread of misinformation and the potential for manipulation in various sectors, including media, politics, and security.

The fake image detection market is expected to grow at a CAGR of 30-40% over the next few years, as more organizations and individuals seek solutions to identify and mitigate the risks associated with fake images

The global Fake Image Detection Solution market size is projected to grow from US\$ 619 million in 2024 to US\$ 5583 million in 2030; it is expected to grow at a CAGR of 44.3% from 2024 to 2030.

LPI (LP Information)' newest research report, the "Fake Image Detection Solution Industry Forecast" looks at past sales and reviews total world Fake Image Detection Solution sales in 2022, providing a comprehensive analysis by region and market sector of projected Fake Image Detection Solution sales for 2023 through 2029. With Fake Image Detection Solution sales broken down by region, market sector and sub-sector, this report provides a detailed analysis in US\$ millions of the world Fake Image Detection Solution industry.

This Insight Report provides a comprehensive analysis of the global Fake Image



Detection Solution landscape and highlights key trends related to product segmentation, company formation, revenue, and market share, latest development, and M&A activity. This report also analyses the strategies of leading global companies with a focus on Fake Image Detection Solution portfolios and capabilities, market entry strategies, market positions, and geographic footprints, to better understand these firms' unique position in an accelerating global Fake Image Detection Solution market.

This Insight Report evaluates the key market trends, drivers, and affecting factors shaping the global outlook for Fake Image Detection Solution and breaks down the forecast by Type, by Application, geography, and market size to highlight emerging pockets of opportunity. With a transparent methodology based on hundreds of bottom-up qualitative and quantitative market inputs, this study forecast offers a highly nuanced view of the current state and future trajectory in the global Fake Image Detection Solution.

The fake image machine learning and deep learning detection market is influenced by several market factors as follows?

Increase in deepfake attacks: The number of deepfake attacks has been increasing, and this has prompted organizations to invest in fake image detection technologies to protect their brands and reputations.

Growth in social media usage: As social media becomes more prevalent, the risk of fake images being spread on these platforms also increases. This has led to a greater need for fake image detection solutions among social media companies.

Government and regulatory initiatives: Some governments and regulatory bodies have been taking steps to crack down on the use of fake images and other synthetic media for malicious purposes. This has led to an increased focus on developing and implementing fake image detection technologies.

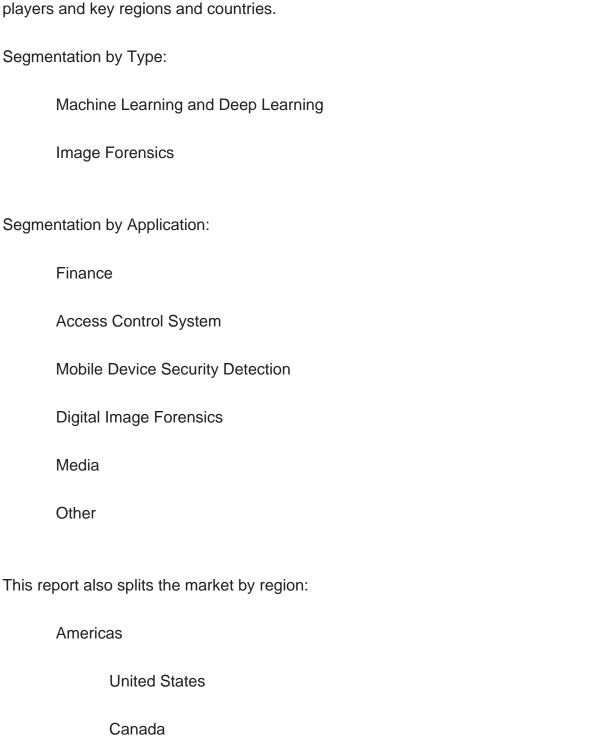
Adoption of AI and machine learning: Advanced AI and machine learning algorithms are being used to develop more sophisticated fake image detection solutions. These technologies can analyze images and videos to determine whether they are real or fake, and they are becoming more accurate and efficient over time.

Overall, the fake image detection market is expected to continue growing as the threat of fake images and other synthetic media becomes more prevalent. The key players in the market include CognitiveScale, Ascertiv, Viscopic, and others, and they are



developing advanced technologies to help organizations protect themselves against fake images and other types of malicious content.

This report presents a comprehensive overview, market shares, and growth opportunities of Fake Image Detection Solution market by product type, application, key players and key regions and countries.



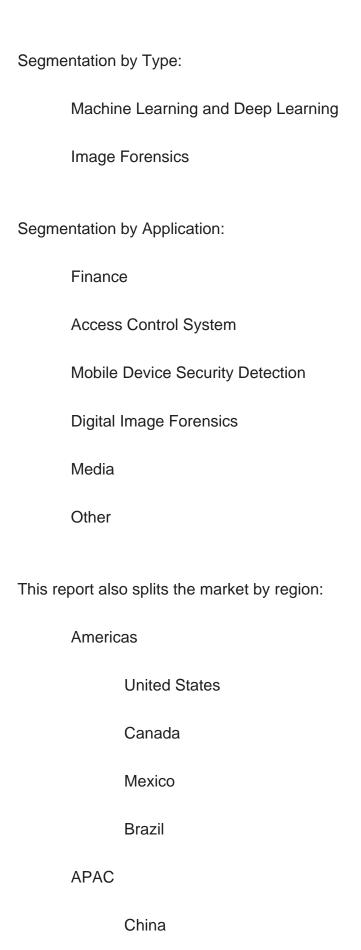
Mexico



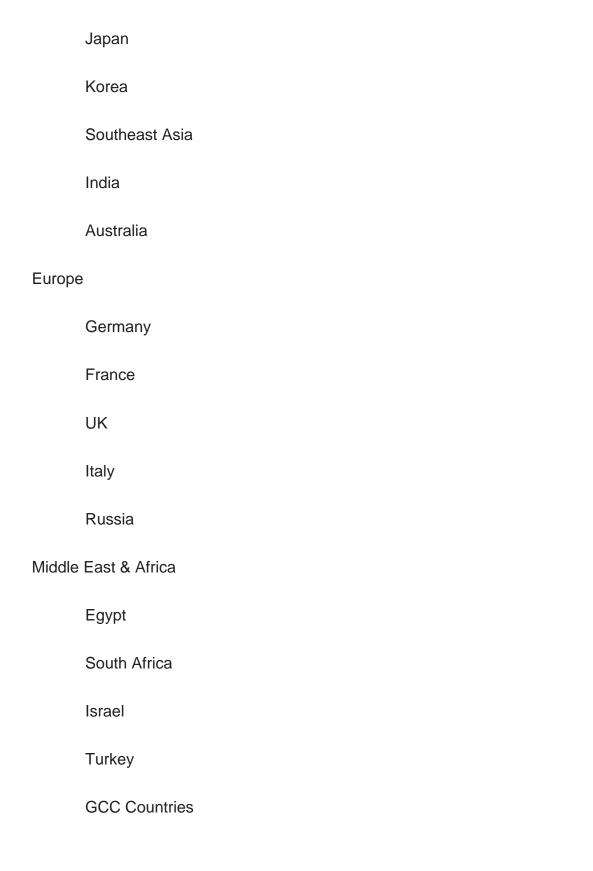
| | Brazil |
|--------|-----------------|
| APAC | |
| | China |
| | Japan |
| | Korea |
| | Southeast Asia |
| | India |
| | Australia |
| Europ | е |
| | Germany |
| | France |
| | UK |
| | Italy |
| | Russia |
| Middle | e East & Africa |
| | Egypt |
| | South Africa |
| | Israel |
| | Turkey |
| | CCC Countries |

GCC Countries









The below companies that are profiled have been selected based on inputs gathered from primary experts and analyzing the company's coverage, product portfolio, its market penetration.



| Microsoft Corporation | | |
|------------------------|--|--|
| Gradiant | | |
| Facia | | |
| Image Forgery Detector | | |
| Q-integrity | | |
| iDenfy | | |
| DuckDuckGoose AI | | |
| Primeau Forensics | | |
| Sentinel AI | | |
| iProov | | |
| Truepic | | |
| Sensity AI | | |
| BioID | | |
| Reality Defender | | |
| Clearview AI | | |
| Kairos | | |
| | | |



Contents

1 SCOPE OF THE REPORT

- 1.1 Market Introduction
- 1.2 Years Considered
- 1.3 Research Objectives
- 1.4 Market Research Methodology
- 1.5 Research Process and Data Source
- 1.6 Economic Indicators
- 1.7 Currency Considered
- 1.8 Market Estimation Caveats

2 EXECUTIVE SUMMARY

- 2.1 World Market Overview
 - 2.1.1 Global Fake Image Detection Solution Market Size 2019-2030
- 2.1.2 Fake Image Detection Solution Market Size CAGR by Region (2019 VS 2023 VS 2030)
- 2.1.3 World Current & Future Analysis for Fake Image Detection Solution by Country/Region, 2019, 2023 & 2030
- 2.2 Fake Image Detection Solution Segment by Type
 - 2.2.1 Machine Learning and Deep Learning
 - 2.2.2 Image Forensics
- 2.3 Fake Image Detection Solution Market Size by Type
- 2.3.1 Fake Image Detection Solution Market Size CAGR by Type (2019 VS 2023 VS 2030)
- 2.3.2 Global Fake Image Detection Solution Market Size Market Share by Type (2019-2024)
- 2.4 Fake Image Detection Solution Segment by Application
 - 2.4.1 Finance
 - 2.4.2 Access Control System
 - 2.4.3 Mobile Device Security Detection
 - 2.4.4 Digital Image Forensics
 - 2.4.5 Media
 - 2.4.6 Other
- 2.5 Fake Image Detection Solution Market Size by Application
- 2.5.1 Fake Image Detection Solution Market Size CAGR by Application (2019 VS 2023 VS 2030)



2.5.2 Global Fake Image Detection Solution Market Size Market Share by Application (2019-2024)

3 FAKE IMAGE DETECTION SOLUTION MARKET SIZE BY PLAYER

- 3.1 Fake Image Detection Solution Market Size Market Share by Player
 - 3.1.1 Global Fake Image Detection Solution Revenue by Player (2019-2024)
- 3.1.2 Global Fake Image Detection Solution Revenue Market Share by Player (2019-2024)
- 3.2 Global Fake Image Detection Solution Key Players Head office and Products Offered
- 3.3 Market Concentration Rate Analysis
 - 3.3.1 Competition Landscape Analysis
- 3.3.2 Concentration Ratio (CR3, CR5 and CR10) & (2022-2024)
- 3.4 New Products and Potential Entrants
- 3.5 Mergers & Acquisitions, Expansion

4 FAKE IMAGE DETECTION SOLUTION BY REGION

- 4.1 Fake Image Detection Solution Market Size by Region (2019-2024)
- 4.2 Global Fake Image Detection Solution Annual Revenue by Country/Region (2019-2024)
- 4.3 Americas Fake Image Detection Solution Market Size Growth (2019-2024)
- 4.4 APAC Fake Image Detection Solution Market Size Growth (2019-2024)
- 4.5 Europe Fake Image Detection Solution Market Size Growth (2019-2024)
- 4.6 Middle East & Africa Fake Image Detection Solution Market Size Growth (2019-2024)

5 AMERICAS

- 5.1 Americas Fake Image Detection Solution Market Size by Country (2019-2024)
- 5.2 Americas Fake Image Detection Solution Market Size by Type (2019-2024)
- 5.3 Americas Fake Image Detection Solution Market Size by Application (2019-2024)
- 5.4 United States
- 5.5 Canada
- 5.6 Mexico
- 5.7 Brazil

6 APAC



- 6.1 APAC Fake Image Detection Solution Market Size by Region (2019-2024)
- 6.2 APAC Fake Image Detection Solution Market Size by Type (2019-2024)
- 6.3 APAC Fake Image Detection Solution Market Size by Application (2019-2024)
- 6.4 China
- 6.5 Japan
- 6.6 South Korea
- 6.7 Southeast Asia
- 6.8 India
- 6.9 Australia

7 EUROPE

- 7.1 Europe Fake Image Detection Solution Market Size by Country (2019-2024)
- 7.2 Europe Fake Image Detection Solution Market Size by Type (2019-2024)
- 7.3 Europe Fake Image Detection Solution Market Size by Application (2019-2024)
- 7.4 Germany
- 7.5 France
- 7.6 UK
- 7.7 Italy
- 7.8 Russia

8 MIDDLE EAST & AFRICA

- 8.1 Middle East & Africa Fake Image Detection Solution by Region (2019-2024)
- 8.2 Middle East & Africa Fake Image Detection Solution Market Size by Type (2019-2024)
- 8.3 Middle East & Africa Fake Image Detection Solution Market Size by Application (2019-2024)
- 8.4 Egypt
- 8.5 South Africa
- 8.6 Israel
- 8.7 Turkey
- 8.8 GCC Countries

9 MARKET DRIVERS, CHALLENGES AND TRENDS

- 9.1 Market Drivers & Growth Opportunities
- 9.2 Market Challenges & Risks



9.3 Industry Trends

10 GLOBAL FAKE IMAGE DETECTION SOLUTION MARKET FORECAST

- 10.1 Global Fake Image Detection Solution Forecast by Region (2025-2030)
 - 10.1.1 Global Fake Image Detection Solution Forecast by Region (2025-2030)
 - 10.1.2 Americas Fake Image Detection Solution Forecast
 - 10.1.3 APAC Fake Image Detection Solution Forecast
 - 10.1.4 Europe Fake Image Detection Solution Forecast
 - 10.1.5 Middle East & Africa Fake Image Detection Solution Forecast
- 10.2 Americas Fake Image Detection Solution Forecast by Country (2025-2030)
 - 10.2.1 United States Market Fake Image Detection Solution Forecast
 - 10.2.2 Canada Market Fake Image Detection Solution Forecast
 - 10.2.3 Mexico Market Fake Image Detection Solution Forecast
 - 10.2.4 Brazil Market Fake Image Detection Solution Forecast
- 10.3 APAC Fake Image Detection Solution Forecast by Region (2025-2030)
- 10.3.1 China Fake Image Detection Solution Market Forecast
- 10.3.2 Japan Market Fake Image Detection Solution Forecast
- 10.3.3 Korea Market Fake Image Detection Solution Forecast
- 10.3.4 Southeast Asia Market Fake Image Detection Solution Forecast
- 10.3.5 India Market Fake Image Detection Solution Forecast
- 10.3.6 Australia Market Fake Image Detection Solution Forecast
- 10.4 Europe Fake Image Detection Solution Forecast by Country (2025-2030)
 - 10.4.1 Germany Market Fake Image Detection Solution Forecast
 - 10.4.2 France Market Fake Image Detection Solution Forecast
 - 10.4.3 UK Market Fake Image Detection Solution Forecast
 - 10.4.4 Italy Market Fake Image Detection Solution Forecast
 - 10.4.5 Russia Market Fake Image Detection Solution Forecast
- 10.5 Middle East & Africa Fake Image Detection Solution Forecast by Region (2025-2030)
 - 10.5.1 Egypt Market Fake Image Detection Solution Forecast
- 10.5.2 South Africa Market Fake Image Detection Solution Forecast
- 10.5.3 Israel Market Fake Image Detection Solution Forecast
- 10.5.4 Turkey Market Fake Image Detection Solution Forecast
- 10.6 Global Fake Image Detection Solution Forecast by Type (2025-2030)
- 10.7 Global Fake Image Detection Solution Forecast by Application (2025-2030)
 - 10.7.1 GCC Countries Market Fake Image Detection Solution Forecast

11 KEY PLAYERS ANALYSIS



- 11.1 Microsoft Corporation
 - 11.1.1 Microsoft Corporation Company Information
 - 11.1.2 Microsoft Corporation Fake Image Detection Solution Product Offered
- 11.1.3 Microsoft Corporation Fake Image Detection Solution Revenue, Gross Margin and Market Share (2019-2024)
 - 11.1.4 Microsoft Corporation Main Business Overview
 - 11.1.5 Microsoft Corporation Latest Developments
- 11.2 Gradiant
 - 11.2.1 Gradiant Company Information
 - 11.2.2 Gradiant Fake Image Detection Solution Product Offered
- 11.2.3 Gradiant Fake Image Detection Solution Revenue, Gross Margin and Market Share (2019-2024)
 - 11.2.4 Gradiant Main Business Overview
 - 11.2.5 Gradiant Latest Developments
- 11.3 Facia
 - 11.3.1 Facia Company Information
 - 11.3.2 Facia Fake Image Detection Solution Product Offered
- 11.3.3 Facia Fake Image Detection Solution Revenue, Gross Margin and Market Share (2019-2024)
 - 11.3.4 Facia Main Business Overview
 - 11.3.5 Facia Latest Developments
- 11.4 Image Forgery Detector
 - 11.4.1 Image Forgery Detector Company Information
 - 11.4.2 Image Forgery Detector Fake Image Detection Solution Product Offered
- 11.4.3 Image Forgery Detector Fake Image Detection Solution Revenue, Gross Margin and Market Share (2019-2024)
 - 11.4.4 Image Forgery Detector Main Business Overview
 - 11.4.5 Image Forgery Detector Latest Developments
- 11.5 Q-integrity
 - 11.5.1 Q-integrity Company Information
 - 11.5.2 Q-integrity Fake Image Detection Solution Product Offered
- 11.5.3 Q-integrity Fake Image Detection Solution Revenue, Gross Margin and Market Share (2019-2024)
 - 11.5.4 Q-integrity Main Business Overview
 - 11.5.5 Q-integrity Latest Developments
- 11.6 iDenfy
- 11.6.1 iDenfy Company Information
- 11.6.2 iDenfy Fake Image Detection Solution Product Offered



- 11.6.3 iDenfy Fake Image Detection Solution Revenue, Gross Margin and Market Share (2019-2024)
 - 11.6.4 iDenfy Main Business Overview
 - 11.6.5 iDenfy Latest Developments
- 11.7 DuckDuckGoose Al
- 11.7.1 DuckDuckGoose AI Company Information
- 11.7.2 DuckDuckGoose AI Fake Image Detection Solution Product Offered
- 11.7.3 DuckDuckGoose Al Fake Image Detection Solution Revenue, Gross Margin and Market Share (2019-2024)
 - 11.7.4 DuckDuckGoose Al Main Business Overview
 - 11.7.5 DuckDuckGoose AI Latest Developments
- 11.8 Primeau Forensics
- 11.8.1 Primeau Forensics Company Information
- 11.8.2 Primeau Forensics Fake Image Detection Solution Product Offered
- 11.8.3 Primeau Forensics Fake Image Detection Solution Revenue, Gross Margin and Market Share (2019-2024)
 - 11.8.4 Primeau Forensics Main Business Overview
 - 11.8.5 Primeau Forensics Latest Developments
- 11.9 Sentinel Al
 - 11.9.1 Sentinel Al Company Information
 - 11.9.2 Sentinel Al Fake Image Detection Solution Product Offered
- 11.9.3 Sentinel AI Fake Image Detection Solution Revenue, Gross Margin and Market Share (2019-2024)
 - 11.9.4 Sentinel Al Main Business Overview
 - 11.9.5 Sentinel Al Latest Developments
- 11.10 iProov
- 11.10.1 iProov Company Information
- 11.10.2 iProov Fake Image Detection Solution Product Offered
- 11.10.3 iProov Fake Image Detection Solution Revenue, Gross Margin and Market Share (2019-2024)
 - 11.10.4 iProov Main Business Overview
 - 11.10.5 iProov Latest Developments
- 11.11 Truepic
 - 11.11.1 Truepic Company Information
 - 11.11.2 Truepic Fake Image Detection Solution Product Offered
- 11.11.3 Truepic Fake Image Detection Solution Revenue, Gross Margin and Market Share (2019-2024)
 - 11.11.4 Truepic Main Business Overview
- 11.11.5 Truepic Latest Developments



- 11.12 Sensity AI
 - 11.12.1 Sensity Al Company Information
 - 11.12.2 Sensity AI Fake Image Detection Solution Product Offered
- 11.12.3 Sensity Al Fake Image Detection Solution Revenue, Gross Margin and Market Share (2019-2024)
 - 11.12.4 Sensity Al Main Business Overview
 - 11.12.5 Sensity AI Latest Developments
- 11.13 BioID
 - 11.13.1 BioID Company Information
 - 11.13.2 BioID Fake Image Detection Solution Product Offered
- 11.13.3 BioID Fake Image Detection Solution Revenue, Gross Margin and Market Share (2019-2024)
 - 11.13.4 BioID Main Business Overview
 - 11.13.5 BioID Latest Developments
- 11.14 Reality Defender
 - 11.14.1 Reality Defender Company Information
 - 11.14.2 Reality Defender Fake Image Detection Solution Product Offered
- 11.14.3 Reality Defender Fake Image Detection Solution Revenue, Gross Margin and Market Share (2019-2024)
 - 11.14.4 Reality Defender Main Business Overview
 - 11.14.5 Reality Defender Latest Developments
- 11.15 Clearview AI
 - 11.15.1 Clearview Al Company Information
- 11.15.2 Clearview Al Fake Image Detection Solution Product Offered
- 11.15.3 Clearview Al Fake Image Detection Solution Revenue, Gross Margin and Market Share (2019-2024)
 - 11.15.4 Clearview Al Main Business Overview
 - 11.15.5 Clearview AI Latest Developments
- 11.16 Kairos
 - 11.16.1 Kairos Company Information
 - 11.16.2 Kairos Fake Image Detection Solution Product Offered
- 11.16.3 Kairos Fake Image Detection Solution Revenue, Gross Margin and Market Share (2019-2024)
 - 11.16.4 Kairos Main Business Overview
 - 11.16.5 Kairos Latest Developments

12 RESEARCH FINDINGS AND CONCLUSION



List Of Tables

LIST OF TABLES

- Table 1. Fake Image Detection Solution Market Size CAGR by Region (2019 VS 2023 VS 2030) & (\$ millions)
- Table 2. Fake Image Detection Solution Annual Sales CAGR by Country/Region (2019, 2023 & 2030) & (\$ millions)
- Table 3. Major Players of Machine Learning and Deep Learning
- Table 4. Major Players of Image Forensics
- Table 5. Fake Image Detection Solution Market Size CAGR by Type (2019 VS 2023 VS 2030) & (\$ millions)
- Table 6. Global Fake Image Detection Solution Market Size by Type (2019-2024) & (\$ millions)
- Table 7. Global Fake Image Detection Solution Market Size Market Share by Type (2019-2024)
- Table 8. Fake Image Detection Solution Market Size CAGR by Application (2019 VS 2023 VS 2030) & (\$ millions)
- Table 9. Global Fake Image Detection Solution Market Size by Application (2019-2024) & (\$ millions)
- Table 10. Global Fake Image Detection Solution Market Size Market Share by Application (2019-2024)
- Table 11. Global Fake Image Detection Solution Revenue by Player (2019-2024) & (\$ millions)
- Table 12. Global Fake Image Detection Solution Revenue Market Share by Player (2019-2024)
- Table 13. Fake Image Detection Solution Key Players Head office and Products Offered
- Table 14. Fake Image Detection Solution Concentration Ratio (CR3, CR5 and CR10) & (2022-2024)
- Table 15. New Products and Potential Entrants
- Table 16. Mergers & Acquisitions, Expansion
- Table 17. Global Fake Image Detection Solution Market Size by Region (2019-2024) & (\$ millions)
- Table 18. Global Fake Image Detection Solution Market Size Market Share by Region (2019-2024)
- Table 19. Global Fake Image Detection Solution Revenue by Country/Region (2019-2024) & (\$ millions)
- Table 20. Global Fake Image Detection Solution Revenue Market Share by Country/Region (2019-2024)



- Table 21. Americas Fake Image Detection Solution Market Size by Country (2019-2024) & (\$ millions)
- Table 22. Americas Fake Image Detection Solution Market Size Market Share by Country (2019-2024)
- Table 23. Americas Fake Image Detection Solution Market Size by Type (2019-2024) & (\$ millions)
- Table 24. Americas Fake Image Detection Solution Market Size Market Share by Type (2019-2024)
- Table 25. Americas Fake Image Detection Solution Market Size by Application (2019-2024) & (\$ millions)
- Table 26. Americas Fake Image Detection Solution Market Size Market Share by Application (2019-2024)
- Table 27. APAC Fake Image Detection Solution Market Size by Region (2019-2024) & (\$ millions)
- Table 28. APAC Fake Image Detection Solution Market Size Market Share by Region (2019-2024)
- Table 29. APAC Fake Image Detection Solution Market Size by Type (2019-2024) & (\$ millions)
- Table 30. APAC Fake Image Detection Solution Market Size by Application (2019-2024) & (\$ millions)
- Table 31. Europe Fake Image Detection Solution Market Size by Country (2019-2024) & (\$ millions)
- Table 32. Europe Fake Image Detection Solution Market Size Market Share by Country (2019-2024)
- Table 33. Europe Fake Image Detection Solution Market Size by Type (2019-2024) & (\$ millions)
- Table 34. Europe Fake Image Detection Solution Market Size by Application (2019-2024) & (\$ millions)
- Table 35. Middle East & Africa Fake Image Detection Solution Market Size by Region (2019-2024) & (\$ millions)
- Table 36. Middle East & Africa Fake Image Detection Solution Market Size by Type (2019-2024) & (\$ millions)
- Table 37. Middle East & Africa Fake Image Detection Solution Market Size by Application (2019-2024) & (\$ millions)
- Table 38. Key Market Drivers & Growth Opportunities of Fake Image Detection Solution
- Table 39. Key Market Challenges & Risks of Fake Image Detection Solution
- Table 40. Key Industry Trends of Fake Image Detection Solution
- Table 41. Global Fake Image Detection Solution Market Size Forecast by Region (2025-2030) & (\$ millions)



Table 42. Global Fake Image Detection Solution Market Size Market Share Forecast by Region (2025-2030)

Table 43. Global Fake Image Detection Solution Market Size Forecast by Type (2025-2030) & (\$ millions)

Table 44. Global Fake Image Detection Solution Market Size Forecast by Application (2025-2030) & (\$ millions)

Table 45. Microsoft Corporation Details, Company Type, Fake Image Detection Solution Area Served and Its Competitors

Table 46. Microsoft Corporation Fake Image Detection Solution Product Offered

Table 47. Microsoft Corporation Fake Image Detection Solution Revenue (\$ million),

Gross Margin and Market Share (2019-2024)

Table 48. Microsoft Corporation Main Business

Table 49. Microsoft Corporation Latest Developments

Table 50. Gradiant Details, Company Type, Fake Image Detection Solution Area Served and Its Competitors

Table 51. Gradiant Fake Image Detection Solution Product Offered

Table 52. Gradiant Fake Image Detection Solution Revenue (\$ million), Gross Margin and Market Share (2019-2024)

Table 53. Gradiant Main Business

Table 54. Gradiant Latest Developments

Table 55. Facia Details, Company Type, Fake Image Detection Solution Area Served and Its Competitors

Table 56. Facia Fake Image Detection Solution Product Offered

Table 57. Facia Fake Image Detection Solution Revenue (\$ million), Gross Margin and Market Share (2019-2024)

Table 58. Facia Main Business

Table 59. Facia Latest Developments

Table 60. Image Forgery Detector Details, Company Type, Fake Image Detection Solution Area Served and Its Competitors

Table 61. Image Forgery Detector Fake Image Detection Solution Product Offered

Table 62. Image Forgery Detector Fake Image Detection Solution Revenue (\$ million),

Gross Margin and Market Share (2019-2024)

Table 63. Image Forgery Detector Main Business

Table 64. Image Forgery Detector Latest Developments

Table 65. Q-integrity Details, Company Type, Fake Image Detection Solution Area Served and Its Competitors

Table 66. Q-integrity Fake Image Detection Solution Product Offered

Table 67. Q-integrity Fake Image Detection Solution Revenue (\$ million), Gross Margin and Market Share (2019-2024)



- Table 68. Q-integrity Main Business
- Table 69. Q-integrity Latest Developments
- Table 70. iDenfy Details, Company Type, Fake Image Detection Solution Area Served and Its Competitors
- Table 71. iDenfy Fake Image Detection Solution Product Offered
- Table 72. iDenfy Fake Image Detection Solution Revenue (\$ million), Gross Margin and Market Share (2019-2024)
- Table 73. iDenfy Main Business
- Table 74. iDenfy Latest Developments
- Table 75. DuckDuckGoose Al Details, Company Type, Fake Image Detection Solution Area Served and Its Competitors
- Table 76. DuckDuckGoose Al Fake Image Detection Solution Product Offered
- Table 77. DuckDuckGoose Al Fake Image Detection Solution Revenue (\$ million),
- Gross Margin and Market Share (2019-2024)
- Table 78. DuckDuckGoose Al Main Business
- Table 79. DuckDuckGoose Al Latest Developments
- Table 80. Primeau Forensics Details, Company Type, Fake Image Detection Solution Area Served and Its Competitors
- Table 81. Primeau Forensics Fake Image Detection Solution Product Offered
- Table 82. Primeau Forensics Fake Image Detection Solution Revenue (\$ million), Gross Margin and Market Share (2019-2024)
- Table 83. Primeau Forensics Main Business
- Table 84. Primeau Forensics Latest Developments
- Table 85. Sentinel Al Details, Company Type, Fake Image Detection Solution Area Served and Its Competitors
- Table 86. Sentinel AI Fake Image Detection Solution Product Offered
- Table 87. Sentinel Al Fake Image Detection Solution Revenue (\$ million), Gross Margin and Market Share (2019-2024)
- Table 88. Sentinel Al Main Business
- Table 89. Sentinel Al Latest Developments
- Table 90. iProov Details, Company Type, Fake Image Detection Solution Area Served and Its Competitors
- Table 91. iProov Fake Image Detection Solution Product Offered
- Table 92. iProov Fake Image Detection Solution Revenue (\$ million), Gross Margin and Market Share (2019-2024)
- Table 93. iProov Main Business
- Table 94. iProov Latest Developments
- Table 95. Truepic Details, Company Type, Fake Image Detection Solution Area Served and Its Competitors



Table 96. Truepic Fake Image Detection Solution Product Offered

Table 97. Truepic Fake Image Detection Solution Revenue (\$ million), Gross Margin and Market Share (2019-2024)

Table 98. Truepic Main Business

Table 99. Truepic Latest Developments

Table 100. Sensity Al Details, Company Type, Fake Image Detection Solution Area Served and Its Competitors

Table 101. Sensity Al Fake Image Detection Solution Product Offered

Table 102. Sensity Al Fake Image Detection Solution Revenue (\$ million), Gross Margin and Market Share (2019-2024)

Table 103. Sensity Al Main Business

Table 104. Sensity AI Latest Developments

Table 105. BioID Details, Company Type, Fake Image Detection Solution Area Served and Its Competitors

Table 106. BioID Fake Image Detection Solution Product Offered

Table 107. BioID Fake Image Detection Solution Revenue (\$ million), Gross Margin and Market Share (2019-2024)

Table 108. BioID Main Business

Table 109. BioID Latest Developments

Table 110. Reality Defender Details, Company Type, Fake Image Detection Solution Area Served and Its Competitors

Table 111. Reality Defender Fake Image Detection Solution Product Offered

Table 112. Reality Defender Fake Image Detection Solution Revenue (\$ million), Gross Margin and Market Share (2019-2024)

Table 113. Reality Defender Main Business

Table 114. Reality Defender Latest Developments

Table 115. Clearview Al Details, Company Type, Fake Image Detection Solution Area Served and Its Competitors

Table 116. Clearview AI Fake Image Detection Solution Product Offered

Table 117. Clearview AI Fake Image Detection Solution Revenue (\$ million), Gross Margin and Market Share (2019-2024)

Table 118. Clearview Al Main Business

Table 119. Clearview Al Latest Developments

Table 120. Kairos Details, Company Type, Fake Image Detection Solution Area Served and Its Competitors

Table 121. Kairos Fake Image Detection Solution Product Offered

Table 122. Kairos Fake Image Detection Solution Revenue (\$ million), Gross Margin and Market Share (2019-2024)

Table 123. Kairos Main Business



Table 124. Kairos Latest Developments



List Of Figures

LIST OF FIGURES

- Figure 1. Fake Image Detection Solution Report Years Considered
- Figure 2. Research Objectives
- Figure 3. Research Methodology
- Figure 4. Research Process and Data Source
- Figure 5. Global Fake Image Detection Solution Market Size Growth Rate 2019-2030 (\$ millions)
- Figure 6. Fake Image Detection Solution Sales by Geographic Region (2019, 2023 & 2030) & (\$ millions)
- Figure 7. Fake Image Detection Solution Sales Market Share by Country/Region (2023)
- Figure 8. Fake Image Detection Solution Sales Market Share by Country/Region (2019, 2023 & 2030)
- Figure 9. Global Fake Image Detection Solution Market Size Market Share by Type in 2023
- Figure 10. Fake Image Detection Solution in Finance
- Figure 11. Global Fake Image Detection Solution Market: Finance (2019-2024) & (\$ millions)
- Figure 12. Fake Image Detection Solution in Access Control System
- Figure 13. Global Fake Image Detection Solution Market: Access Control System (2019-2024) & (\$ millions)
- Figure 14. Fake Image Detection Solution in Mobile Device Security Detection
- Figure 15. Global Fake Image Detection Solution Market: Mobile Device Security Detection (2019-2024) & (\$ millions)
- Figure 16. Fake Image Detection Solution in Digital Image Forensics
- Figure 17. Global Fake Image Detection Solution Market: Digital Image Forensics (2019-2024) & (\$ millions)
- Figure 18. Fake Image Detection Solution in Media
- Figure 19. Global Fake Image Detection Solution Market: Media (2019-2024) & (\$ millions)
- Figure 20. Fake Image Detection Solution in Other
- Figure 21. Global Fake Image Detection Solution Market: Other (2019-2024) & (\$ millions)
- Figure 22. Global Fake Image Detection Solution Market Size Market Share by Application in 2023
- Figure 23. Global Fake Image Detection Solution Revenue Market Share by Player in 2023



- Figure 24. Global Fake Image Detection Solution Market Size Market Share by Region (2019-2024)
- Figure 25. Americas Fake Image Detection Solution Market Size 2019-2024 (\$ millions)
- Figure 26. APAC Fake Image Detection Solution Market Size 2019-2024 (\$ millions)
- Figure 27. Europe Fake Image Detection Solution Market Size 2019-2024 (\$ millions)
- Figure 28. Middle East & Africa Fake Image Detection Solution Market Size 2019-2024 (\$ millions)
- Figure 29. Americas Fake Image Detection Solution Value Market Share by Country in 2023
- Figure 30. United States Fake Image Detection Solution Market Size Growth 2019-2024 (\$ millions)
- Figure 31. Canada Fake Image Detection Solution Market Size Growth 2019-2024 (\$ millions)
- Figure 32. Mexico Fake Image Detection Solution Market Size Growth 2019-2024 (\$ millions)
- Figure 33. Brazil Fake Image Detection Solution Market Size Growth 2019-2024 (\$ millions)
- Figure 34. APAC Fake Image Detection Solution Market Size Market Share by Region in 2023
- Figure 35. APAC Fake Image Detection Solution Market Size Market Share by Type (2019-2024)
- Figure 36. APAC Fake Image Detection Solution Market Size Market Share by Application (2019-2024)
- Figure 37. China Fake Image Detection Solution Market Size Growth 2019-2024 (\$ millions)
- Figure 38. Japan Fake Image Detection Solution Market Size Growth 2019-2024 (\$ millions)
- Figure 39. South Korea Fake Image Detection Solution Market Size Growth 2019-2024 (\$ millions)
- Figure 40. Southeast Asia Fake Image Detection Solution Market Size Growth 2019-2024 (\$ millions)
- Figure 41. India Fake Image Detection Solution Market Size Growth 2019-2024 (\$ millions)
- Figure 42. Australia Fake Image Detection Solution Market Size Growth 2019-2024 (\$ millions)
- Figure 43. Europe Fake Image Detection Solution Market Size Market Share by Country in 2023
- Figure 44. Europe Fake Image Detection Solution Market Size Market Share by Type (2019-2024)



- Figure 45. Europe Fake Image Detection Solution Market Size Market Share by Application (2019-2024)
- Figure 46. Germany Fake Image Detection Solution Market Size Growth 2019-2024 (\$ millions)
- Figure 47. France Fake Image Detection Solution Market Size Growth 2019-2024 (\$ millions)
- Figure 48. UK Fake Image Detection Solution Market Size Growth 2019-2024 (\$ millions)
- Figure 49. Italy Fake Image Detection Solution Market Size Growth 2019-2024 (\$ millions)
- Figure 50. Russia Fake Image Detection Solution Market Size Growth 2019-2024 (\$ millions)
- Figure 51. Middle East & Africa Fake Image Detection Solution Market Size Market Share by Region (2019-2024)
- Figure 52. Middle East & Africa Fake Image Detection Solution Market Size Market Share by Type (2019-2024)
- Figure 53. Middle East & Africa Fake Image Detection Solution Market Size Market Share by Application (2019-2024)
- Figure 54. Egypt Fake Image Detection Solution Market Size Growth 2019-2024 (\$ millions)
- Figure 55. South Africa Fake Image Detection Solution Market Size Growth 2019-2024 (\$ millions)
- Figure 56. Israel Fake Image Detection Solution Market Size Growth 2019-2024 (\$ millions)
- Figure 57. Turkey Fake Image Detection Solution Market Size Growth 2019-2024 (\$ millions)
- Figure 58. GCC Countries Fake Image Detection Solution Market Size Growth 2019-2024 (\$ millions)
- Figure 59. Americas Fake Image Detection Solution Market Size 2025-2030 (\$ millions)
- Figure 60. APAC Fake Image Detection Solution Market Size 2025-2030 (\$ millions)
- Figure 61. Europe Fake Image Detection Solution Market Size 2025-2030 (\$ millions)
- Figure 62. Middle East & Africa Fake Image Detection Solution Market Size 2025-2030 (\$ millions)
- Figure 63. United States Fake Image Detection Solution Market Size 2025-2030 (\$ millions)
- Figure 64. Canada Fake Image Detection Solution Market Size 2025-2030 (\$ millions)
- Figure 65. Mexico Fake Image Detection Solution Market Size 2025-2030 (\$ millions)
- Figure 66. Brazil Fake Image Detection Solution Market Size 2025-2030 (\$ millions)
- Figure 67. China Fake Image Detection Solution Market Size 2025-2030 (\$ millions)



- Figure 68. Japan Fake Image Detection Solution Market Size 2025-2030 (\$ millions)
- Figure 69. Korea Fake Image Detection Solution Market Size 2025-2030 (\$ millions)
- Figure 70. Southeast Asia Fake Image Detection Solution Market Size 2025-2030 (\$ millions)
- Figure 71. India Fake Image Detection Solution Market Size 2025-2030 (\$ millions)
- Figure 72. Australia Fake Image Detection Solution Market Size 2025-2030 (\$ millions)
- Figure 73. Germany Fake Image Detection Solution Market Size 2025-2030 (\$ millions)
- Figure 74. France Fake Image Detection Solution Market Size 2025-2030 (\$ millions)
- Figure 75. UK Fake Image Detection Solution Market Size 2025-2030 (\$ millions)
- Figure 76. Italy Fake Image Detection Solution Market Size 2025-2030 (\$ millions)
- Figure 77. Russia Fake Image Detection Solution Market Size 2025-2030 (\$ millions)
- Figure 78. Egypt Fake Image Detection Solution Market Size 2025-2030 (\$ millions)
- Figure 79. South Africa Fake Image Detection Solution Market Size 2025-2030 (\$ millions)
- Figure 80. Israel Fake Image Detection Solution Market Size 2025-2030 (\$ millions)
- Figure 81. Turkey Fake Image Detection Solution Market Size 2025-2030 (\$ millions)
- Figure 82. GCC Countries Fake Image Detection Solution Market Size 2025-2030 (\$ millions)
- Figure 83. Global Fake Image Detection Solution Market Size Market Share Forecast by Type (2025-2030)
- Figure 84. Global Fake Image Detection Solution Market Size Market Share Forecast by Application (2025-2030)



I would like to order

Product name: Global Fake Image Detection Solution Market Growth (Status and Outlook) 2024-2030

Product link: https://marketpublishers.com/r/G026D4D020B2EN.html

Price: US\$ 3,660.00 (Single User License / Electronic Delivery)

If you want to order Corporate License or Hard Copy, please, contact our Customer

Service:

info@marketpublishers.com

Payment

To pay by Credit Card (Visa, MasterCard, American Express, PayPal), please, click button on product page https://marketpublishers.com/r/G026D4D020B2EN.html