

# Global Eyelash Brush Market Growth 2024-2030

https://marketpublishers.com/r/G2B516A6F6EEEN.html

Date: June 2024

Pages: 99

Price: US\$ 3,660.00 (Single User License)

ID: G2B516A6F6EEEN

# **Abstracts**

The report requires updating with new data and is sent in 48 hours after order is placed.

According to our LPI (LP Information) latest study, the global Eyelash Brush market size was valued at US\$ million in 2023. With growing demand in downstream market, the Eyelash Brush is forecast to a readjusted size of US\$ million by 2030 with a CAGR of % during review period.

The research report highlights the growth potential of the global Eyelash Brush market. Eyelash Brush are expected to show stable growth in the future market. However, product differentiation, reducing costs, and supply chain optimization remain crucial for the widespread adoption of Eyelash Brush. Market players need to invest in research and development, forge strategic partnerships, and align their offerings with evolving consumer preferences to capitalize on the immense opportunities presented by the Eyelash Brush market.

The eyelash brush is an eye makeup tool used for finishing and separating before and after applying mascara, or used in conjunction with mascara.

## **Key Features:**

The report on Eyelash Brush market reflects various aspects and provide valuable insights into the industry.

Market Size and Growth: The research report provide an overview of the current size and growth of the Eyelash Brush market. It may include historical data, market segmentation by Type (e.g., Comb Shape, Spiral Shape), and regional breakdowns.

Market Drivers and Challenges: The report can identify and analyse the factors driving



the growth of the Eyelash Brush market, such as government regulations, environmental concerns, technological advancements, and changing consumer preferences. It can also highlight the challenges faced by the industry, including infrastructure limitations, range anxiety, and high upfront costs.

Competitive Landscape: The research report provides analysis of the competitive landscape within the Eyelash Brush market. It includes profiles of key players, their market share, strategies, and product offerings. The report can also highlight emerging players and their potential impact on the market.

Technological Developments: The research report can delve into the latest technological developments in the Eyelash Brush industry. This include advancements in Eyelash Brush technology, Eyelash Brush new entrants, Eyelash Brush new investment, and other innovations that are shaping the future of Eyelash Brush.

Downstream Procumbent Preference: The report can shed light on customer procumbent behaviour and adoption trends in the Eyelash Brush market. It includes factors influencing customer 'purchasing decisions, preferences for Eyelash Brush product.

Government Policies and Incentives: The research report analyse the impact of government policies and incentives on the Eyelash Brush market. This may include an assessment of regulatory frameworks, subsidies, tax incentives, and other measures aimed at promoting Eyelash Brush market. The report also evaluates the effectiveness of these policies in driving market growth.

Environmental Impact and Sustainability: The research report assess the environmental impact and sustainability aspects of the Eyelash Brush market.

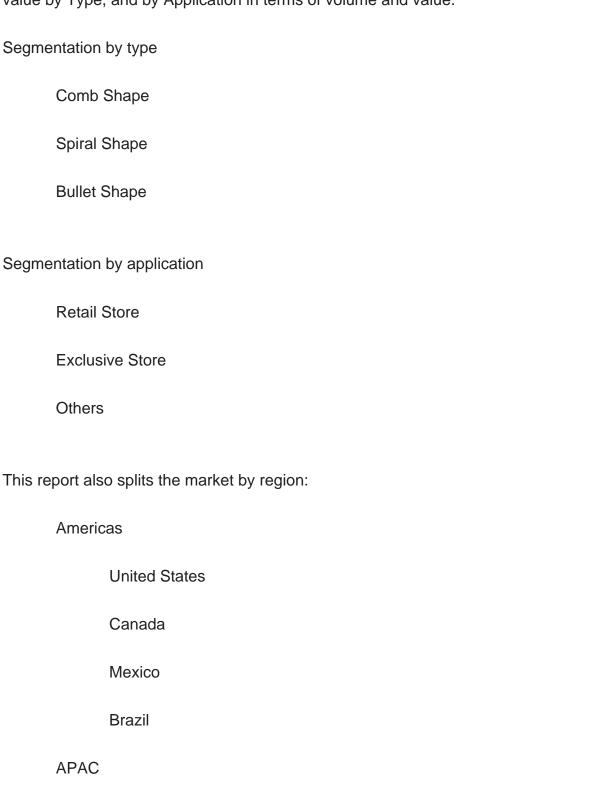
Market Forecasts and Future Outlook: Based on the analysis conducted, the research report provide market forecasts and outlook for the Eyelash Brush industry. This includes projections of market size, growth rates, regional trends, and predictions on technological advancements and policy developments.

Recommendations and Opportunities: The report conclude with recommendations for industry stakeholders, policymakers, and investors. It highlights potential opportunities for market players to capitalize on emerging trends, overcome challenges, and contribute to the growth and development of the Eyelash Brush market.



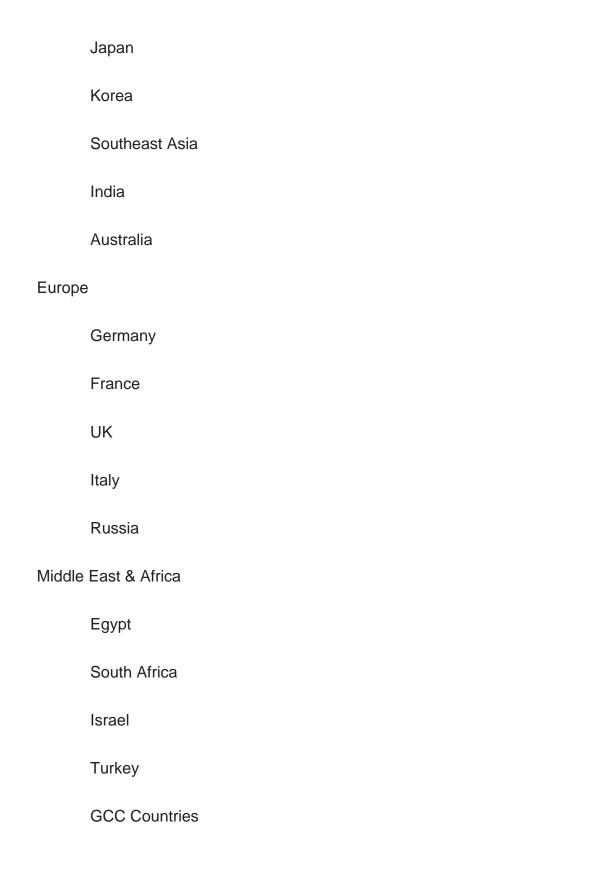
# Market Segmentation:

Eyelash Brush market is split by Type and by Application. For the period 2019-2030, the growth among segments provides accurate calculations and forecasts for consumption value by Type, and by Application in terms of volume and value.



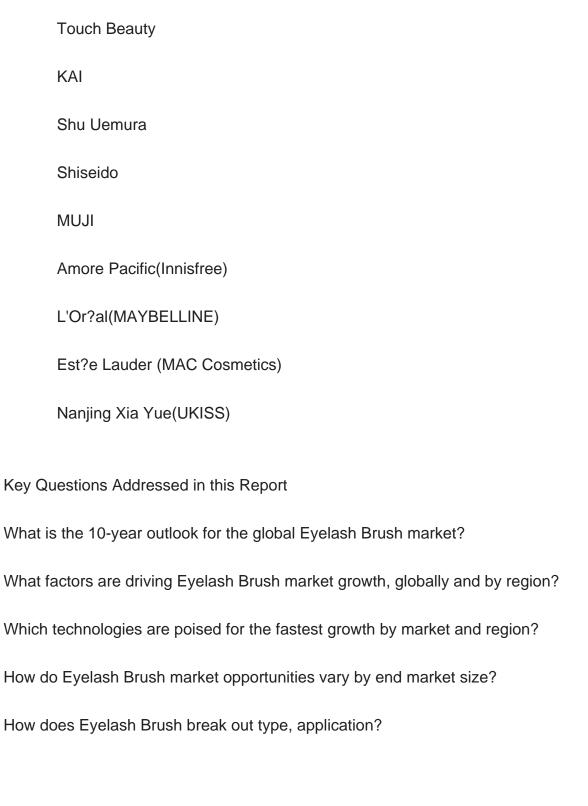
China





The below companies that are profiled have been selected based on inputs gathered from primary experts and analyzing the company's coverage, product portfolio, its market penetration.







# **Contents**

#### 1 SCOPE OF THE REPORT

- 1.1 Market Introduction
- 1.2 Years Considered
- 1.3 Research Objectives
- 1.4 Market Research Methodology
- 1.5 Research Process and Data Source
- 1.6 Economic Indicators
- 1.7 Currency Considered
- 1.8 Market Estimation Caveats

#### **2 EXECUTIVE SUMMARY**

- 2.1 World Market Overview
  - 2.1.1 Global Eyelash Brush Annual Sales 2019-2030
- 2.1.2 World Current & Future Analysis for Eyelash Brush by Geographic Region, 2019, 2023 & 2030
- 2.1.3 World Current & Future Analysis for Eyelash Brush by Country/Region, 2019, 2023 & 2030
- 2.2 Eyelash Brush Segment by Type
  - 2.2.1 Comb Shape
  - 2.2.2 Spiral Shape
  - 2.2.3 Bullet Shape
- 2.3 Eyelash Brush Sales by Type
  - 2.3.1 Global Eyelash Brush Sales Market Share by Type (2019-2024)
  - 2.3.2 Global Eyelash Brush Revenue and Market Share by Type (2019-2024)
  - 2.3.3 Global Eyelash Brush Sale Price by Type (2019-2024)
- 2.4 Eyelash Brush Segment by Application
  - 2.4.1 Retail Store
  - 2.4.2 Exclusive Store
  - 2.4.3 Others
- 2.5 Eyelash Brush Sales by Application
  - 2.5.1 Global Eyelash Brush Sale Market Share by Application (2019-2024)
  - 2.5.2 Global Eyelash Brush Revenue and Market Share by Application (2019-2024)
  - 2.5.3 Global Eyelash Brush Sale Price by Application (2019-2024)

#### 3 GLOBAL EYELASH BRUSH BY COMPANY



- 3.1 Global Eyelash Brush Breakdown Data by Company
  - 3.1.1 Global Eyelash Brush Annual Sales by Company (2019-2024)
  - 3.1.2 Global Eyelash Brush Sales Market Share by Company (2019-2024)
- 3.2 Global Eyelash Brush Annual Revenue by Company (2019-2024)
  - 3.2.1 Global Eyelash Brush Revenue by Company (2019-2024)
- 3.2.2 Global Eyelash Brush Revenue Market Share by Company (2019-2024)
- 3.3 Global Eyelash Brush Sale Price by Company
- 3.4 Key Manufacturers Eyelash Brush Producing Area Distribution, Sales Area, Product Type
  - 3.4.1 Key Manufacturers Eyelash Brush Product Location Distribution
  - 3.4.2 Players Eyelash Brush Products Offered
- 3.5 Market Concentration Rate Analysis
  - 3.5.1 Competition Landscape Analysis
  - 3.5.2 Concentration Ratio (CR3, CR5 and CR10) & (2019-2024)
- 3.6 New Products and Potential Entrants
- 3.7 Mergers & Acquisitions, Expansion

#### 4 WORLD HISTORIC REVIEW FOR EYELASH BRUSH BY GEOGRAPHIC REGION

- 4.1 World Historic Eyelash Brush Market Size by Geographic Region (2019-2024)
  - 4.1.1 Global Eyelash Brush Annual Sales by Geographic Region (2019-2024)
- 4.1.2 Global Eyelash Brush Annual Revenue by Geographic Region (2019-2024)
- 4.2 World Historic Eyelash Brush Market Size by Country/Region (2019-2024)
  - 4.2.1 Global Eyelash Brush Annual Sales by Country/Region (2019-2024)
  - 4.2.2 Global Eyelash Brush Annual Revenue by Country/Region (2019-2024)
- 4.3 Americas Eyelash Brush Sales Growth
- 4.4 APAC Eyelash Brush Sales Growth
- 4.5 Europe Eyelash Brush Sales Growth
- 4.6 Middle East & Africa Eyelash Brush Sales Growth

#### **5 AMERICAS**

- 5.1 Americas Eyelash Brush Sales by Country
- 5.1.1 Americas Eyelash Brush Sales by Country (2019-2024)
- 5.1.2 Americas Eyelash Brush Revenue by Country (2019-2024)
- 5.2 Americas Eyelash Brush Sales by Type
- 5.3 Americas Eyelash Brush Sales by Application
- 5.4 United States



- 5.5 Canada
- 5.6 Mexico
- 5.7 Brazil

#### 6 APAC

- 6.1 APAC Eyelash Brush Sales by Region
  - 6.1.1 APAC Eyelash Brush Sales by Region (2019-2024)
  - 6.1.2 APAC Eyelash Brush Revenue by Region (2019-2024)
- 6.2 APAC Eyelash Brush Sales by Type
- 6.3 APAC Eyelash Brush Sales by Application
- 6.4 China
- 6.5 Japan
- 6.6 South Korea
- 6.7 Southeast Asia
- 6.8 India
- 6.9 Australia
- 6.10 China Taiwan

## **7 EUROPE**

- 7.1 Europe Eyelash Brush by Country
  - 7.1.1 Europe Eyelash Brush Sales by Country (2019-2024)
  - 7.1.2 Europe Eyelash Brush Revenue by Country (2019-2024)
- 7.2 Europe Eyelash Brush Sales by Type
- 7.3 Europe Eyelash Brush Sales by Application
- 7.4 Germany
- 7.5 France
- 7.6 UK
- 7.7 Italy
- 7.8 Russia

# **8 MIDDLE EAST & AFRICA**

- 8.1 Middle East & Africa Eyelash Brush by Country
  - 8.1.1 Middle East & Africa Eyelash Brush Sales by Country (2019-2024)
  - 8.1.2 Middle East & Africa Eyelash Brush Revenue by Country (2019-2024)
- 8.2 Middle East & Africa Eyelash Brush Sales by Type
- 8.3 Middle East & Africa Eyelash Brush Sales by Application



- 8.4 Egypt
- 8.5 South Africa
- 8.6 Israel
- 8.7 Turkey
- 8.8 GCC Countries

# 9 MARKET DRIVERS, CHALLENGES AND TRENDS

- 9.1 Market Drivers & Growth Opportunities
- 9.2 Market Challenges & Risks
- 9.3 Industry Trends

#### 10 MANUFACTURING COST STRUCTURE ANALYSIS

- 10.1 Raw Material and Suppliers
- 10.2 Manufacturing Cost Structure Analysis of Eyelash Brush
- 10.3 Manufacturing Process Analysis of Eyelash Brush
- 10.4 Industry Chain Structure of Eyelash Brush

## 11 MARKETING, DISTRIBUTORS AND CUSTOMER

- 11.1 Sales Channel
  - 11.1.1 Direct Channels
- 11.1.2 Indirect Channels
- 11.2 Eyelash Brush Distributors
- 11.3 Eyelash Brush Customer

# 12 WORLD FORECAST REVIEW FOR EYELASH BRUSH BY GEOGRAPHIC REGION

- 12.1 Global Eyelash Brush Market Size Forecast by Region
- 12.1.1 Global Eyelash Brush Forecast by Region (2025-2030)
- 12.1.2 Global Eyelash Brush Annual Revenue Forecast by Region (2025-2030)
- 12.2 Americas Forecast by Country
- 12.3 APAC Forecast by Region
- 12.4 Europe Forecast by Country
- 12.5 Middle East & Africa Forecast by Country
- 12.6 Global Eyelash Brush Forecast by Type
- 12.7 Global Eyelash Brush Forecast by Application



#### 13 KEY PLAYERS ANALYSIS

1	3.	1	To	uch	Bea	utv
---	----	---	----	-----	-----	-----

- 13.1.1 Touch Beauty Company Information
- 13.1.2 Touch Beauty Eyelash Brush Product Portfolios and Specifications
- 13.1.3 Touch Beauty Eyelash Brush Sales, Revenue, Price and Gross Margin (2019-2024)
  - 13.1.4 Touch Beauty Main Business Overview
  - 13.1.5 Touch Beauty Latest Developments

#### 13.2 KAI

- 13.2.1 KAI Company Information
- 13.2.2 KAI Eyelash Brush Product Portfolios and Specifications
- 13.2.3 KAI Eyelash Brush Sales, Revenue, Price and Gross Margin (2019-2024)
- 13.2.4 KAI Main Business Overview
- 13.2.5 KAI Latest Developments

#### 13.3 Shu Uemura

- 13.3.1 Shu Uemura Company Information
- 13.3.2 Shu Uemura Eyelash Brush Product Portfolios and Specifications
- 13.3.3 Shu Uemura Eyelash Brush Sales, Revenue, Price and Gross Margin (2019-2024)
  - 13.3.4 Shu Uemura Main Business Overview
  - 13.3.5 Shu Uemura Latest Developments

#### 13.4 Shiseido

- 13.4.1 Shiseido Company Information
- 13.4.2 Shiseido Eyelash Brush Product Portfolios and Specifications
- 13.4.3 Shiseido Eyelash Brush Sales, Revenue, Price and Gross Margin (2019-2024)
- 13.4.4 Shiseido Main Business Overview
- 13.4.5 Shiseido Latest Developments

#### 13.5 MUJI

- 13.5.1 MUJI Company Information
- 13.5.2 MUJI Eyelash Brush Product Portfolios and Specifications
- 13.5.3 MUJI Eyelash Brush Sales, Revenue, Price and Gross Margin (2019-2024)
- 13.5.4 MUJI Main Business Overview
- 13.5.5 MUJI Latest Developments

# 13.6 Amore Pacific(Innisfree)

- 13.6.1 Amore Pacific(Innisfree) Company Information
- 13.6.2 Amore Pacific(Innisfree) Eyelash Brush Product Portfolios and Specifications
- 13.6.3 Amore Pacific(Innisfree) Eyelash Brush Sales, Revenue, Price and Gross



# Margin (2019-2024)

- 13.6.4 Amore Pacific(Innisfree) Main Business Overview
- 13.6.5 Amore Pacific(Innisfree) Latest Developments
- 13.7 L'Or?al(MAYBELLINE)
- 13.7.1 L'Or?al(MAYBELLINE) Company Information
- 13.7.2 L'Or?al(MAYBELLINE) Eyelash Brush Product Portfolios and Specifications
- 13.7.3 L'Or?al(MAYBELLINE) Eyelash Brush Sales, Revenue, Price and Gross Margin (2019-2024)
  - 13.7.4 L'Or?al(MAYBELLINE) Main Business Overview
  - 13.7.5 L'Or?al(MAYBELLINE) Latest Developments
- 13.8 Est?e Lauder (MAC Cosmetics)
  - 13.8.1 Est?e Lauder (MAC Cosmetics) Company Information
- 13.8.2 Est?e Lauder (MAC Cosmetics) Eyelash Brush Product Portfolios and Specifications
- 13.8.3 Est?e Lauder (MAC Cosmetics) Eyelash Brush Sales, Revenue, Price and Gross Margin (2019-2024)
  - 13.8.4 Est?e Lauder (MAC Cosmetics) Main Business Overview
  - 13.8.5 Est?e Lauder (MAC Cosmetics) Latest Developments
- 13.9 Nanjing Xia Yue(UKISS)
  - 13.9.1 Nanjing Xia Yue(UKISS) Company Information
  - 13.9.2 Nanjing Xia Yue(UKISS) Eyelash Brush Product Portfolios and Specifications
- 13.9.3 Nanjing Xia Yue(UKISS) Eyelash Brush Sales, Revenue, Price and Gross Margin (2019-2024)
  - 13.9.4 Nanjing Xia Yue(UKISS) Main Business Overview
  - 13.9.5 Nanjing Xia Yue(UKISS) Latest Developments

#### 14 RESEARCH FINDINGS AND CONCLUSION



# **List Of Tables**

#### LIST OF TABLES

- Table 1. Eyelash Brush Annual Sales CAGR by Geographic Region (2019, 2023 &
- 2030) & (\$ millions)
- Table 2. Eyelash Brush Annual Sales CAGR by Country/Region (2019, 2023 & 2030) & (\$ millions)
- Table 3. Major Players of Comb Shape
- Table 4. Major Players of Spiral Shape
- Table 5. Major Players of Bullet Shape
- Table 6. Global Eyelash Brush Sales by Type (2019-2024) & (K Units)
- Table 7. Global Eyelash Brush Sales Market Share by Type (2019-2024)
- Table 8. Global Eyelash Brush Revenue by Type (2019-2024) & (\$ million)
- Table 9. Global Eyelash Brush Revenue Market Share by Type (2019-2024)
- Table 10. Global Eyelash Brush Sale Price by Type (2019-2024) & (US\$/Unit)
- Table 11. Global Eyelash Brush Sales by Application (2019-2024) & (K Units)
- Table 12. Global Eyelash Brush Sales Market Share by Application (2019-2024)
- Table 13. Global Eyelash Brush Revenue by Application (2019-2024)
- Table 14. Global Eyelash Brush Revenue Market Share by Application (2019-2024)
- Table 15. Global Eyelash Brush Sale Price by Application (2019-2024) & (US\$/Unit)
- Table 16. Global Eyelash Brush Sales by Company (2019-2024) & (K Units)
- Table 17. Global Eyelash Brush Sales Market Share by Company (2019-2024)
- Table 18. Global Eyelash Brush Revenue by Company (2019-2024) (\$ Millions)
- Table 19. Global Eyelash Brush Revenue Market Share by Company (2019-2024)
- Table 20. Global Eyelash Brush Sale Price by Company (2019-2024) & (US\$/Unit)
- Table 21. Key Manufacturers Eyelash Brush Producing Area Distribution and Sales Area
- Table 22. Players Eyelash Brush Products Offered
- Table 23. Eyelash Brush Concentration Ratio (CR3, CR5 and CR10) & (2019-2024)
- Table 24. New Products and Potential Entrants
- Table 25. Mergers & Acquisitions, Expansion
- Table 26. Global Eyelash Brush Sales by Geographic Region (2019-2024) & (K Units)
- Table 27. Global Eyelash Brush Sales Market Share Geographic Region (2019-2024)
- Table 28. Global Eyelash Brush Revenue by Geographic Region (2019-2024) & (\$ millions)
- Table 29. Global Eyelash Brush Revenue Market Share by Geographic Region (2019-2024)
- Table 30. Global Eyelash Brush Sales by Country/Region (2019-2024) & (K Units)



- Table 31. Global Eyelash Brush Sales Market Share by Country/Region (2019-2024)
- Table 32. Global Eyelash Brush Revenue by Country/Region (2019-2024) & (\$ millions)
- Table 33. Global Eyelash Brush Revenue Market Share by Country/Region (2019-2024)
- Table 34. Americas Eyelash Brush Sales by Country (2019-2024) & (K Units)
- Table 35. Americas Eyelash Brush Sales Market Share by Country (2019-2024)
- Table 36. Americas Eyelash Brush Revenue by Country (2019-2024) & (\$ Millions)
- Table 37. Americas Eyelash Brush Revenue Market Share by Country (2019-2024)
- Table 38. Americas Eyelash Brush Sales by Type (2019-2024) & (K Units)
- Table 39. Americas Eyelash Brush Sales by Application (2019-2024) & (K Units)
- Table 40. APAC Eyelash Brush Sales by Region (2019-2024) & (K Units)
- Table 41. APAC Eyelash Brush Sales Market Share by Region (2019-2024)
- Table 42. APAC Eyelash Brush Revenue by Region (2019-2024) & (\$ Millions)
- Table 43. APAC Eyelash Brush Revenue Market Share by Region (2019-2024)
- Table 44. APAC Eyelash Brush Sales by Type (2019-2024) & (K Units)
- Table 45. APAC Eyelash Brush Sales by Application (2019-2024) & (K Units)
- Table 46. Europe Eyelash Brush Sales by Country (2019-2024) & (K Units)
- Table 47. Europe Eyelash Brush Sales Market Share by Country (2019-2024)
- Table 48. Europe Eyelash Brush Revenue by Country (2019-2024) & (\$ Millions)
- Table 49. Europe Eyelash Brush Revenue Market Share by Country (2019-2024)
- Table 50. Europe Eyelash Brush Sales by Type (2019-2024) & (K Units)
- Table 51. Europe Eyelash Brush Sales by Application (2019-2024) & (K Units)
- Table 52. Middle East & Africa Eyelash Brush Sales by Country (2019-2024) & (K Units)
- Table 53. Middle East & Africa Eyelash Brush Sales Market Share by Country (2019-2024)
- Table 54. Middle East & Africa Eyelash Brush Revenue by Country (2019-2024) & (\$ Millions)
- Table 55. Middle East & Africa Eyelash Brush Revenue Market Share by Country (2019-2024)
- Table 56. Middle East & Africa Eyelash Brush Sales by Type (2019-2024) & (K Units)
- Table 57. Middle East & Africa Eyelash Brush Sales by Application (2019-2024) & (K Units)
- Table 58. Key Market Drivers & Growth Opportunities of Eyelash Brush
- Table 59. Key Market Challenges & Risks of Eyelash Brush
- Table 60. Key Industry Trends of Eyelash Brush
- Table 61. Eyelash Brush Raw Material
- Table 62. Key Suppliers of Raw Materials
- Table 63. Eyelash Brush Distributors List
- Table 64. Eyelash Brush Customer List
- Table 65. Global Eyelash Brush Sales Forecast by Region (2025-2030) & (K Units)



- Table 66. Global Eyelash Brush Revenue Forecast by Region (2025-2030) & (\$ millions)
- Table 67. Americas Eyelash Brush Sales Forecast by Country (2025-2030) & (K Units)
- Table 68. Americas Eyelash Brush Revenue Forecast by Country (2025-2030) & (\$ millions)
- Table 69. APAC Eyelash Brush Sales Forecast by Region (2025-2030) & (K Units)
- Table 70. APAC Eyelash Brush Revenue Forecast by Region (2025-2030) & (\$ millions)
- Table 71. Europe Eyelash Brush Sales Forecast by Country (2025-2030) & (K Units)
- Table 72. Europe Eyelash Brush Revenue Forecast by Country (2025-2030) & (\$ millions)
- Table 73. Middle East & Africa Eyelash Brush Sales Forecast by Country (2025-2030) & (K Units)
- Table 74. Middle East & Africa Eyelash Brush Revenue Forecast by Country (2025-2030) & (\$ millions)
- Table 75. Global Eyelash Brush Sales Forecast by Type (2025-2030) & (K Units)
- Table 76. Global Eyelash Brush Revenue Forecast by Type (2025-2030) & (\$ Millions)
- Table 77. Global Eyelash Brush Sales Forecast by Application (2025-2030) & (K Units)
- Table 78. Global Eyelash Brush Revenue Forecast by Application (2025-2030) & (\$ Millions)
- Table 79. Touch Beauty Basic Information, Eyelash Brush Manufacturing Base, Sales Area and Its Competitors
- Table 80. Touch Beauty Eyelash Brush Product Portfolios and Specifications
- Table 81. Touch Beauty Eyelash Brush Sales (K Units), Revenue (\$ Million), Price (US\$/Unit) and Gross Margin (2019-2024)
- Table 82. Touch Beauty Main Business
- Table 83. Touch Beauty Latest Developments
- Table 84. KAI Basic Information, Eyelash Brush Manufacturing Base, Sales Area and Its Competitors
- Table 85. KAI Eyelash Brush Product Portfolios and Specifications
- Table 86. KAI Eyelash Brush Sales (K Units), Revenue (\$ Million), Price (US\$/Unit) and Gross Margin (2019-2024)
- Table 87. KAI Main Business
- Table 88. KAI Latest Developments
- Table 89. Shu Uemura Basic Information, Eyelash Brush Manufacturing Base, Sales Area and Its Competitors
- Table 90. Shu Uemura Eyelash Brush Product Portfolios and Specifications
- Table 91. Shu Uemura Eyelash Brush Sales (K Units), Revenue (\$ Million), Price (US\$/Unit) and Gross Margin (2019-2024)
- Table 92. Shu Uemura Main Business



Table 93. Shu Uemura Latest Developments

Table 94. Shiseido Basic Information, Eyelash Brush Manufacturing Base, Sales Area and Its Competitors

Table 95. Shiseido Eyelash Brush Product Portfolios and Specifications

Table 96. Shiseido Eyelash Brush Sales (K Units), Revenue (\$ Million), Price (US\$/Unit) and Gross Margin (2019-2024)

Table 97. Shiseido Main Business

Table 98. Shiseido Latest Developments

Table 99. MUJI Basic Information, Eyelash Brush Manufacturing Base, Sales Area and Its Competitors

Table 100. MUJI Eyelash Brush Product Portfolios and Specifications

Table 101. MUJI Eyelash Brush Sales (K Units), Revenue (\$ Million), Price (US\$/Unit) and Gross Margin (2019-2024)

Table 102. MUJI Main Business

Table 103. MUJI Latest Developments

Table 104. Amore Pacific(Innisfree) Basic Information, Eyelash Brush Manufacturing

Base, Sales Area and Its Competitors

Table 105. Amore Pacific(Innisfree) Eyelash Brush Product Portfolios and Specifications

Table 106. Amore Pacific(Innisfree) Eyelash Brush Sales (K Units), Revenue (\$ Million),

Price (US\$/Unit) and Gross Margin (2019-2024)

Table 107. Amore Pacific(Innisfree) Main Business

Table 108. Amore Pacific(Innisfree) Latest Developments

Table 109. L'Or?al(MAYBELLINE) Basic Information, Eyelash Brush Manufacturing

Base, Sales Area and Its Competitors

Table 110. L'Or?al(MAYBELLINE) Eyelash Brush Product Portfolios and Specifications

Table 111. L'Or?al(MAYBELLINE) Eyelash Brush Sales (K Units), Revenue (\$ Million),

Price (US\$/Unit) and Gross Margin (2019-2024)

Table 112. L'Or?al(MAYBELLINE) Main Business

Table 113. L'Or?al(MAYBELLINE) Latest Developments

Table 114. Est?e Lauder (MAC Cosmetics) Basic Information, Eyelash Brush

Manufacturing Base, Sales Area and Its Competitors

Table 115. Est?e Lauder (MAC Cosmetics) Eyelash Brush Product Portfolios and Specifications

Table 116. Est?e Lauder (MAC Cosmetics) Eyelash Brush Sales (K Units), Revenue (\$

Million), Price (US\$/Unit) and Gross Margin (2019-2024)

Table 117. Est?e Lauder (MAC Cosmetics) Main Business

Table 118. Est?e Lauder (MAC Cosmetics) Latest Developments

Table 119. Nanjing Xia Yue(UKISS) Basic Information, Eyelash Brush Manufacturing

Base, Sales Area and Its Competitors



Table 120. Nanjing Xia Yue(UKISS) Eyelash Brush Product Portfolios and Specifications

Table 121. Nanjing Xia Yue(UKISS) Eyelash Brush Sales (K Units), Revenue (\$ Million), Price (US\$/Unit) and Gross Margin (2019-2024)

Table 122. Nanjing Xia Yue(UKISS) Main Business

Table 123. Nanjing Xia Yue(UKISS) Latest Developments



# **List Of Figures**

#### LIST OF FIGURES

- Figure 1. Picture of Eyelash Brush
- Figure 2. Eyelash Brush Report Years Considered
- Figure 3. Research Objectives
- Figure 4. Research Methodology
- Figure 5. Research Process and Data Source
- Figure 6. Global Eyelash Brush Sales Growth Rate 2019-2030 (K Units)
- Figure 7. Global Eyelash Brush Revenue Growth Rate 2019-2030 (\$ Millions)
- Figure 8. Eyelash Brush Sales by Region (2019, 2023 & 2030) & (\$ Millions)
- Figure 9. Product Picture of Comb Shape
- Figure 10. Product Picture of Spiral Shape
- Figure 11. Product Picture of Bullet Shape
- Figure 12. Global Eyelash Brush Sales Market Share by Type in 2023
- Figure 13. Global Eyelash Brush Revenue Market Share by Type (2019-2024)
- Figure 14. Eyelash Brush Consumed in Retail Store
- Figure 15. Global Eyelash Brush Market: Retail Store (2019-2024) & (K Units)
- Figure 16. Eyelash Brush Consumed in Exclusive Store
- Figure 17. Global Eyelash Brush Market: Exclusive Store (2019-2024) & (K Units)
- Figure 18. Eyelash Brush Consumed in Others
- Figure 19. Global Eyelash Brush Market: Others (2019-2024) & (K Units)
- Figure 20. Global Eyelash Brush Sales Market Share by Application (2023)
- Figure 21. Global Eyelash Brush Revenue Market Share by Application in 2023
- Figure 22. Eyelash Brush Sales Market by Company in 2023 (K Units)
- Figure 23. Global Eyelash Brush Sales Market Share by Company in 2023
- Figure 24. Eyelash Brush Revenue Market by Company in 2023 (\$ Million)
- Figure 25. Global Eyelash Brush Revenue Market Share by Company in 2023
- Figure 26. Global Eyelash Brush Sales Market Share by Geographic Region (2019-2024)
- Figure 27. Global Eyelash Brush Revenue Market Share by Geographic Region in 2023
- Figure 28. Americas Eyelash Brush Sales 2019-2024 (K Units)
- Figure 29. Americas Eyelash Brush Revenue 2019-2024 (\$ Millions)
- Figure 30. APAC Eyelash Brush Sales 2019-2024 (K Units)
- Figure 31. APAC Eyelash Brush Revenue 2019-2024 (\$ Millions)
- Figure 32. Europe Eyelash Brush Sales 2019-2024 (K Units)
- Figure 33. Europe Eyelash Brush Revenue 2019-2024 (\$ Millions)
- Figure 34. Middle East & Africa Eyelash Brush Sales 2019-2024 (K Units)



- Figure 35. Middle East & Africa Eyelash Brush Revenue 2019-2024 (\$ Millions)
- Figure 36. Americas Eyelash Brush Sales Market Share by Country in 2023
- Figure 37. Americas Eyelash Brush Revenue Market Share by Country in 2023
- Figure 38. Americas Eyelash Brush Sales Market Share by Type (2019-2024)
- Figure 39. Americas Eyelash Brush Sales Market Share by Application (2019-2024)
- Figure 40. United States Eyelash Brush Revenue Growth 2019-2024 (\$ Millions)
- Figure 41. Canada Eyelash Brush Revenue Growth 2019-2024 (\$ Millions)
- Figure 42. Mexico Eyelash Brush Revenue Growth 2019-2024 (\$ Millions)
- Figure 43. Brazil Eyelash Brush Revenue Growth 2019-2024 (\$ Millions)
- Figure 44. APAC Eyelash Brush Sales Market Share by Region in 2023
- Figure 45. APAC Eyelash Brush Revenue Market Share by Regions in 2023
- Figure 46. APAC Eyelash Brush Sales Market Share by Type (2019-2024)
- Figure 47. APAC Eyelash Brush Sales Market Share by Application (2019-2024)
- Figure 48. China Eyelash Brush Revenue Growth 2019-2024 (\$ Millions)
- Figure 49. Japan Eyelash Brush Revenue Growth 2019-2024 (\$ Millions)
- Figure 50. South Korea Eyelash Brush Revenue Growth 2019-2024 (\$ Millions)
- Figure 51. Southeast Asia Eyelash Brush Revenue Growth 2019-2024 (\$ Millions)
- Figure 52. India Eyelash Brush Revenue Growth 2019-2024 (\$ Millions)
- Figure 53. Australia Eyelash Brush Revenue Growth 2019-2024 (\$ Millions)
- Figure 54. China Taiwan Eyelash Brush Revenue Growth 2019-2024 (\$ Millions)
- Figure 55. Europe Eyelash Brush Sales Market Share by Country in 2023
- Figure 56. Europe Eyelash Brush Revenue Market Share by Country in 2023
- Figure 57. Europe Eyelash Brush Sales Market Share by Type (2019-2024)
- Figure 58. Europe Eyelash Brush Sales Market Share by Application (2019-2024)
- Figure 59. Germany Eyelash Brush Revenue Growth 2019-2024 (\$ Millions)
- Figure 60. France Eyelash Brush Revenue Growth 2019-2024 (\$ Millions)
- Figure 61. UK Eyelash Brush Revenue Growth 2019-2024 (\$ Millions)
- Figure 62. Italy Eyelash Brush Revenue Growth 2019-2024 (\$ Millions)
- Figure 63. Russia Eyelash Brush Revenue Growth 2019-2024 (\$ Millions)
- Figure 64. Middle East & Africa Eyelash Brush Sales Market Share by Country in 2023
- Figure 65. Middle East & Africa Eyelash Brush Revenue Market Share by Country in 2023
- Figure 66. Middle East & Africa Eyelash Brush Sales Market Share by Type (2019-2024)
- Figure 67. Middle East & Africa Eyelash Brush Sales Market Share by Application (2019-2024)
- Figure 68. Egypt Eyelash Brush Revenue Growth 2019-2024 (\$ Millions)
- Figure 69. South Africa Eyelash Brush Revenue Growth 2019-2024 (\$ Millions)
- Figure 70. Israel Eyelash Brush Revenue Growth 2019-2024 (\$ Millions)



- Figure 71. Turkey Eyelash Brush Revenue Growth 2019-2024 (\$ Millions)
- Figure 72. GCC Country Eyelash Brush Revenue Growth 2019-2024 (\$ Millions)
- Figure 73. Manufacturing Cost Structure Analysis of Eyelash Brush in 2023
- Figure 74. Manufacturing Process Analysis of Eyelash Brush
- Figure 75. Industry Chain Structure of Eyelash Brush
- Figure 76. Channels of Distribution
- Figure 77. Global Eyelash Brush Sales Market Forecast by Region (2025-2030)
- Figure 78. Global Eyelash Brush Revenue Market Share Forecast by Region (2025-2030)
- Figure 79. Global Eyelash Brush Sales Market Share Forecast by Type (2025-2030)
- Figure 80. Global Eyelash Brush Revenue Market Share Forecast by Type (2025-2030)
- Figure 81. Global Eyelash Brush Sales Market Share Forecast by Application (2025-2030)
- Figure 82. Global Eyelash Brush Revenue Market Share Forecast by Application (2025-2030)



## I would like to order

Product name: Global Eyelash Brush Market Growth 2024-2030

Product link: https://marketpublishers.com/r/G2B516A6F6EEEN.html

Price: US\$ 3,660.00 (Single User License / Electronic Delivery)

If you want to order Corporate License or Hard Copy, please, contact our Customer

Service:

info@marketpublishers.com

# **Payment**

First name:

To pay by Credit Card (Visa, MasterCard, American Express, PayPal), please, click button on product page <a href="https://marketpublishers.com/r/G2B516A6F6EEEN.html">https://marketpublishers.com/r/G2B516A6F6EEEN.html</a>

To pay by Wire Transfer, please, fill in your contact details in the form below:

Last name:	
Email:	
Company:	
Address:	
City:	
Zip code:	
Country:	
Tel:	
Fax:	
Your message:	
	**All fields are required
	Custumer signature

Please, note that by ordering from marketpublishers.com you are agreeing to our Terms & Conditions at <a href="https://marketpublishers.com/docs/terms.html">https://marketpublishers.com/docs/terms.html</a>

To place an order via fax simply print this form, fill in the information below and fax the completed form to +44 20 7900 3970