

Global Expanded Memory Board Market Growth 2024-2030

https://marketpublishers.com/r/G0F5A7EE0FCFEN.html

Date: May 2024

Pages: 117

Price: US\$ 3,660.00 (Single User License)

ID: G0F5A7EE0FCFEN

Abstracts

The report requires updating with new data and is sent in 48 hours after order is placed.

According to our LPI (LP Information) latest study, the global Expanded Memory Board market size was valued at US\$ million in 2023. With growing demand in downstream market, the Expanded Memory Board is forecast to a readjusted size of US\$ million by 2030 with a CAGR of % during review period.

The research report highlights the growth potential of the global Expanded Memory Board market. Expanded Memory Board are expected to show stable growth in the future market. However, product differentiation, reducing costs, and supply chain optimization remain crucial for the widespread adoption of Expanded Memory Board. Market players need to invest in research and development, forge strategic partnerships, and align their offerings with evolving consumer preferences to capitalize on the immense opportunities presented by the Expanded Memory Board market.

Key Features:

The report on Expanded Memory Board market reflects various aspects and provide valuable insights into the industry.

Market Size and Growth: The research report provide an overview of the current size and growth of the Expanded Memory Board market. It may include historical data, market segmentation by Type (e.g., 4 Channels, 6 Channels), and regional breakdowns.

Market Drivers and Challenges: The report can identify and analyse the factors driving



the growth of the Expanded Memory Board market, such as government regulations, environmental concerns, technological advancements, and changing consumer preferences. It can also highlight the challenges faced by the industry, including infrastructure limitations, range anxiety, and high upfront costs.

Competitive Landscape: The research report provides analysis of the competitive landscape within the Expanded Memory Board market. It includes profiles of key players, their market share, strategies, and product offerings. The report can also highlight emerging players and their potential impact on the market.

Technological Developments: The research report can delve into the latest technological developments in the Expanded Memory Board industry. This include advancements in Expanded Memory Board technology, Expanded Memory Board new entrants, Expanded Memory Board new investment, and other innovations that are shaping the future of Expanded Memory Board.

Downstream Procumbent Preference: The report can shed light on customer procumbent behaviour and adoption trends in the Expanded Memory Board market. It includes factors influencing customer 'purchasing decisions, preferences for Expanded Memory Board product.

Government Policies and Incentives: The research report analyse the impact of government policies and incentives on the Expanded Memory Board market. This may include an assessment of regulatory frameworks, subsidies, tax incentives, and other measures aimed at promoting Expanded Memory Board market. The report also evaluates the effectiveness of these policies in driving market growth.

Environmental Impact and Sustainability: The research report assess the environmental impact and sustainability aspects of the Expanded Memory Board market.

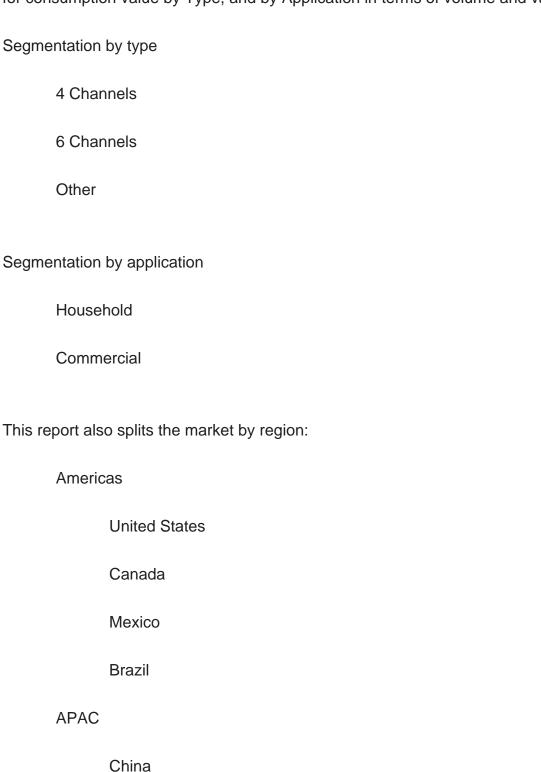
Market Forecasts and Future Outlook: Based on the analysis conducted, the research report provide market forecasts and outlook for the Expanded Memory Board industry. This includes projections of market size, growth rates, regional trends, and predictions on technological advancements and policy developments.

Recommendations and Opportunities: The report conclude with recommendations for industry stakeholders, policymakers, and investors. It highlights potential opportunities for market players to capitalize on emerging trends, overcome challenges, and contribute to the growth and development of the Expanded Memory Board market.

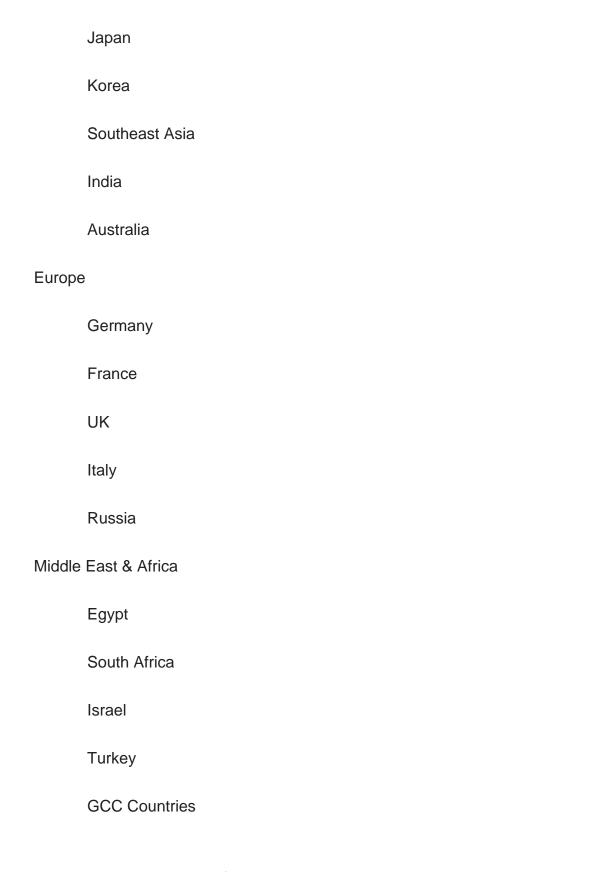


Market Segmentation:

Expanded Memory Board market is split by Type and by Application. For the period 2019-2030, the growth among segments provides accurate calculations and forecasts for consumption value by Type, and by Application in terms of volume and value.

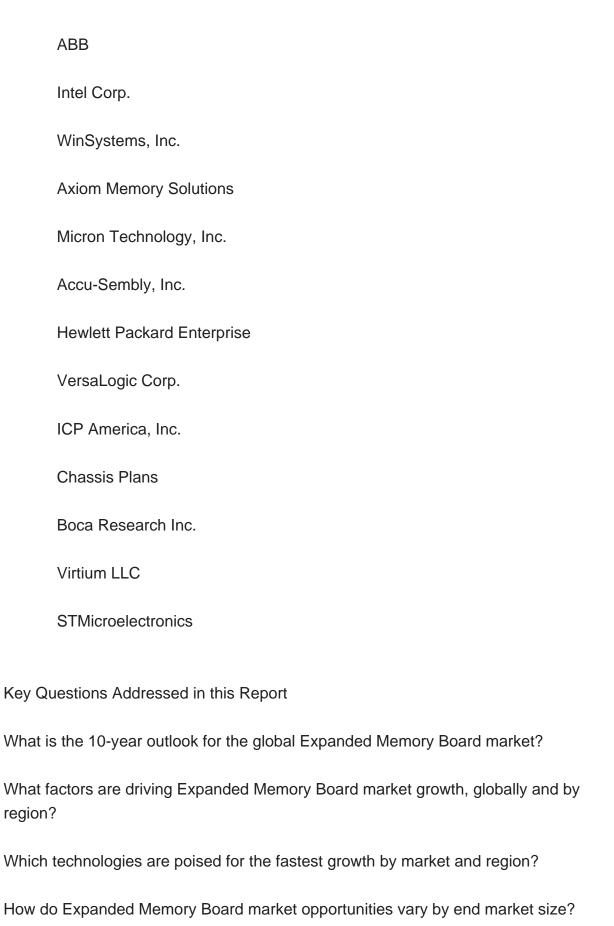






The below companies that are profiled have been selected based on inputs gathered from primary experts and analyzing the company's coverage, product portfolio, its market penetration.





How does Expanded Memory Board break out type, application?



Contents

1 SCOPE OF THE REPORT

- 1.1 Market Introduction
- 1.2 Years Considered
- 1.3 Research Objectives
- 1.4 Market Research Methodology
- 1.5 Research Process and Data Source
- 1.6 Economic Indicators
- 1.7 Currency Considered
- 1.8 Market Estimation Caveats

2 EXECUTIVE SUMMARY

- 2.1 World Market Overview
 - 2.1.1 Global Expanded Memory Board Annual Sales 2019-2030
- 2.1.2 World Current & Future Analysis for Expanded Memory Board by Geographic Region, 2019, 2023 & 2030
- 2.1.3 World Current & Future Analysis for Expanded Memory Board by Country/Region, 2019, 2023 & 2030
- 2.2 Expanded Memory Board Segment by Type
 - 2.2.1 4 Channels
 - 2.2.2 6 Channels
 - 2.2.3 Other
- 2.3 Expanded Memory Board Sales by Type
- 2.3.1 Global Expanded Memory Board Sales Market Share by Type (2019-2024)
- 2.3.2 Global Expanded Memory Board Revenue and Market Share by Type (2019-2024)
 - 2.3.3 Global Expanded Memory Board Sale Price by Type (2019-2024)
- 2.4 Expanded Memory Board Segment by Application
 - 2.4.1 Household
 - 2.4.2 Commercial
- 2.5 Expanded Memory Board Sales by Application
 - 2.5.1 Global Expanded Memory Board Sale Market Share by Application (2019-2024)
- 2.5.2 Global Expanded Memory Board Revenue and Market Share by Application (2019-2024)
 - 2.5.3 Global Expanded Memory Board Sale Price by Application (2019-2024)



3 GLOBAL EXPANDED MEMORY BOARD BY COMPANY

- 3.1 Global Expanded Memory Board Breakdown Data by Company
 - 3.1.1 Global Expanded Memory Board Annual Sales by Company (2019-2024)
 - 3.1.2 Global Expanded Memory Board Sales Market Share by Company (2019-2024)
- 3.2 Global Expanded Memory Board Annual Revenue by Company (2019-2024)
 - 3.2.1 Global Expanded Memory Board Revenue by Company (2019-2024)
- 3.2.2 Global Expanded Memory Board Revenue Market Share by Company (2019-2024)
- 3.3 Global Expanded Memory Board Sale Price by Company
- 3.4 Key Manufacturers Expanded Memory Board Producing Area Distribution, Sales Area, Product Type
 - 3.4.1 Key Manufacturers Expanded Memory Board Product Location Distribution
 - 3.4.2 Players Expanded Memory Board Products Offered
- 3.5 Market Concentration Rate Analysis
 - 3.5.1 Competition Landscape Analysis
 - 3.5.2 Concentration Ratio (CR3, CR5 and CR10) & (2019-2024)
- 3.6 New Products and Potential Entrants
- 3.7 Mergers & Acquisitions, Expansion

4 WORLD HISTORIC REVIEW FOR EXPANDED MEMORY BOARD BY GEOGRAPHIC REGION

- 4.1 World Historic Expanded Memory Board Market Size by Geographic Region (2019-2024)
- 4.1.1 Global Expanded Memory Board Annual Sales by Geographic Region (2019-2024)
- 4.1.2 Global Expanded Memory Board Annual Revenue by Geographic Region (2019-2024)
- 4.2 World Historic Expanded Memory Board Market Size by Country/Region (2019-2024)
 - 4.2.1 Global Expanded Memory Board Annual Sales by Country/Region (2019-2024)
- 4.2.2 Global Expanded Memory Board Annual Revenue by Country/Region (2019-2024)
- 4.3 Americas Expanded Memory Board Sales Growth
- 4.4 APAC Expanded Memory Board Sales Growth
- 4.5 Europe Expanded Memory Board Sales Growth
- 4.6 Middle East & Africa Expanded Memory Board Sales Growth



5 AMERICAS

- 5.1 Americas Expanded Memory Board Sales by Country
 - 5.1.1 Americas Expanded Memory Board Sales by Country (2019-2024)
 - 5.1.2 Americas Expanded Memory Board Revenue by Country (2019-2024)
- 5.2 Americas Expanded Memory Board Sales by Type
- 5.3 Americas Expanded Memory Board Sales by Application
- 5.4 United States
- 5.5 Canada
- 5.6 Mexico
- 5.7 Brazil

6 APAC

- 6.1 APAC Expanded Memory Board Sales by Region
 - 6.1.1 APAC Expanded Memory Board Sales by Region (2019-2024)
 - 6.1.2 APAC Expanded Memory Board Revenue by Region (2019-2024)
- 6.2 APAC Expanded Memory Board Sales by Type
- 6.3 APAC Expanded Memory Board Sales by Application
- 6.4 China
- 6.5 Japan
- 6.6 South Korea
- 6.7 Southeast Asia
- 6.8 India
- 6.9 Australia
- 6.10 China Taiwan

7 EUROPE

- 7.1 Europe Expanded Memory Board by Country
- 7.1.1 Europe Expanded Memory Board Sales by Country (2019-2024)
- 7.1.2 Europe Expanded Memory Board Revenue by Country (2019-2024)
- 7.2 Europe Expanded Memory Board Sales by Type
- 7.3 Europe Expanded Memory Board Sales by Application
- 7.4 Germany
- 7.5 France
- 7.6 UK
- 7.7 Italy
- 7.8 Russia



8 MIDDLE EAST & AFRICA

- 8.1 Middle East & Africa Expanded Memory Board by Country
 - 8.1.1 Middle East & Africa Expanded Memory Board Sales by Country (2019-2024)
- 8.1.2 Middle East & Africa Expanded Memory Board Revenue by Country (2019-2024)
- 8.2 Middle East & Africa Expanded Memory Board Sales by Type
- 8.3 Middle East & Africa Expanded Memory Board Sales by Application
- 8.4 Egypt
- 8.5 South Africa
- 8.6 Israel
- 8.7 Turkey
- 8.8 GCC Countries

9 MARKET DRIVERS, CHALLENGES AND TRENDS

- 9.1 Market Drivers & Growth Opportunities
- 9.2 Market Challenges & Risks
- 9.3 Industry Trends

10 MANUFACTURING COST STRUCTURE ANALYSIS

- 10.1 Raw Material and Suppliers
- 10.2 Manufacturing Cost Structure Analysis of Expanded Memory Board
- 10.3 Manufacturing Process Analysis of Expanded Memory Board
- 10.4 Industry Chain Structure of Expanded Memory Board

11 MARKETING, DISTRIBUTORS AND CUSTOMER

- 11.1 Sales Channel
 - 11.1.1 Direct Channels
 - 11.1.2 Indirect Channels
- 11.2 Expanded Memory Board Distributors
- 11.3 Expanded Memory Board Customer

12 WORLD FORECAST REVIEW FOR EXPANDED MEMORY BOARD BY GEOGRAPHIC REGION

12.1 Global Expanded Memory Board Market Size Forecast by Region



- 12.1.1 Global Expanded Memory Board Forecast by Region (2025-2030)
- 12.1.2 Global Expanded Memory Board Annual Revenue Forecast by Region (2025-2030)
- 12.2 Americas Forecast by Country
- 12.3 APAC Forecast by Region
- 12.4 Europe Forecast by Country
- 12.5 Middle East & Africa Forecast by Country
- 12.6 Global Expanded Memory Board Forecast by Type
- 12.7 Global Expanded Memory Board Forecast by Application

13 KEY PLAYERS ANALYSIS

- 13.1 ABB
 - 13.1.1 ABB Company Information
 - 13.1.2 ABB Expanded Memory Board Product Portfolios and Specifications
- 13.1.3 ABB Expanded Memory Board Sales, Revenue, Price and Gross Margin (2019-2024)
 - 13.1.4 ABB Main Business Overview
 - 13.1.5 ABB Latest Developments
- 13.2 Intel Corp.
 - 13.2.1 Intel Corp. Company Information
 - 13.2.2 Intel Corp. Expanded Memory Board Product Portfolios and Specifications
- 13.2.3 Intel Corp. Expanded Memory Board Sales, Revenue, Price and Gross Margin (2019-2024)
 - 13.2.4 Intel Corp. Main Business Overview
 - 13.2.5 Intel Corp. Latest Developments
- 13.3 WinSystems, Inc.
 - 13.3.1 WinSystems, Inc. Company Information
- 13.3.2 WinSystems, Inc. Expanded Memory Board Product Portfolios and Specifications
- 13.3.3 WinSystems, Inc. Expanded Memory Board Sales, Revenue, Price and Gross Margin (2019-2024)
 - 13.3.4 WinSystems, Inc. Main Business Overview
 - 13.3.5 WinSystems, Inc. Latest Developments
- 13.4 Axiom Memory Solutions
 - 13.4.1 Axiom Memory Solutions Company Information
- 13.4.2 Axiom Memory Solutions Expanded Memory Board Product Portfolios and Specifications
- 13.4.3 Axiom Memory Solutions Expanded Memory Board Sales, Revenue, Price and



Gross Margin (2019-2024)

- 13.4.4 Axiom Memory Solutions Main Business Overview
- 13.4.5 Axiom Memory Solutions Latest Developments
- 13.5 Micron Technology, Inc.
 - 13.5.1 Micron Technology, Inc. Company Information
- 13.5.2 Micron Technology, Inc. Expanded Memory Board Product Portfolios and Specifications
- 13.5.3 Micron Technology, Inc. Expanded Memory Board Sales, Revenue, Price and Gross Margin (2019-2024)
 - 13.5.4 Micron Technology, Inc. Main Business Overview
 - 13.5.5 Micron Technology, Inc. Latest Developments
- 13.6 Accu-Sembly, Inc.
 - 13.6.1 Accu-Sembly, Inc. Company Information
- 13.6.2 Accu-Sembly, Inc. Expanded Memory Board Product Portfolios and Specifications
- 13.6.3 Accu-Sembly, Inc. Expanded Memory Board Sales, Revenue, Price and Gross Margin (2019-2024)
 - 13.6.4 Accu-Sembly, Inc. Main Business Overview
 - 13.6.5 Accu-Sembly, Inc. Latest Developments
- 13.7 Hewlett Packard Enterprise
 - 13.7.1 Hewlett Packard Enterprise Company Information
- 13.7.2 Hewlett Packard Enterprise Expanded Memory Board Product Portfolios and Specifications
- 13.7.3 Hewlett Packard Enterprise Expanded Memory Board Sales, Revenue, Price and Gross Margin (2019-2024)
 - 13.7.4 Hewlett Packard Enterprise Main Business Overview
 - 13.7.5 Hewlett Packard Enterprise Latest Developments
- 13.8 VersaLogic Corp.
 - 13.8.1 VersaLogic Corp. Company Information
- 13.8.2 VersaLogic Corp. Expanded Memory Board Product Portfolios and Specifications
- 13.8.3 VersaLogic Corp. Expanded Memory Board Sales, Revenue, Price and Gross Margin (2019-2024)
 - 13.8.4 VersaLogic Corp. Main Business Overview
 - 13.8.5 VersaLogic Corp. Latest Developments
- 13.9 ICP America, Inc.
 - 13.9.1 ICP America, Inc. Company Information
- 13.9.2 ICP America, Inc. Expanded Memory Board Product Portfolios and Specifications



- 13.9.3 ICP America, Inc. Expanded Memory Board Sales, Revenue, Price and Gross Margin (2019-2024)
 - 13.9.4 ICP America, Inc. Main Business Overview
 - 13.9.5 ICP America, Inc. Latest Developments
- 13.10 Chassis Plans
- 13.10.1 Chassis Plans Company Information
- 13.10.2 Chassis Plans Expanded Memory Board Product Portfolios and Specifications
- 13.10.3 Chassis Plans Expanded Memory Board Sales, Revenue, Price and Gross Margin (2019-2024)
 - 13.10.4 Chassis Plans Main Business Overview
 - 13.10.5 Chassis Plans Latest Developments
- 13.11 Boca Research Inc.
 - 13.11.1 Boca Research Inc. Company Information
- 13.11.2 Boca Research Inc. Expanded Memory Board Product Portfolios and Specifications
- 13.11.3 Boca Research Inc. Expanded Memory Board Sales, Revenue, Price and Gross Margin (2019-2024)
 - 13.11.4 Boca Research Inc. Main Business Overview
 - 13.11.5 Boca Research Inc. Latest Developments
- 13.12 Virtium LLC
 - 13.12.1 Virtium LLC Company Information
 - 13.12.2 Virtium LLC Expanded Memory Board Product Portfolios and Specifications
- 13.12.3 Virtium LLC Expanded Memory Board Sales, Revenue, Price and Gross Margin (2019-2024)
 - 13.12.4 Virtium LLC Main Business Overview
 - 13.12.5 Virtium LLC Latest Developments
- 13.13 STMicroelectronics
- 13.13.1 STMicroelectronics Company Information
- 13.13.2 STMicroelectronics Expanded Memory Board Product Portfolios and Specifications
- 13.13.3 STMicroelectronics Expanded Memory Board Sales, Revenue, Price and Gross Margin (2019-2024)
 - 13.13.4 STMicroelectronics Main Business Overview
 - 13.13.5 STMicroelectronics Latest Developments

14 RESEARCH FINDINGS AND CONCLUSION



List Of Tables

LIST OF TABLES

- Table 1. Expanded Memory Board Annual Sales CAGR by Geographic Region (2019, 2023 & 2030) & (\$ millions)
- Table 2. Expanded Memory Board Annual Sales CAGR by Country/Region (2019, 2023 & 2030) & (\$ millions)
- Table 3. Major Players of 4 Channels
- Table 4. Major Players of 6 Channels
- Table 5. Major Players of Other
- Table 6. Global Expanded Memory Board Sales by Type (2019-2024) & (Units)
- Table 7. Global Expanded Memory Board Sales Market Share by Type (2019-2024)
- Table 8. Global Expanded Memory Board Revenue by Type (2019-2024) & (\$ million)
- Table 9. Global Expanded Memory Board Revenue Market Share by Type (2019-2024)
- Table 10. Global Expanded Memory Board Sale Price by Type (2019-2024) & (US\$/Unit)
- Table 11. Global Expanded Memory Board Sales by Application (2019-2024) & (Units)
- Table 12. Global Expanded Memory Board Sales Market Share by Application (2019-2024)
- Table 13. Global Expanded Memory Board Revenue by Application (2019-2024)
- Table 14. Global Expanded Memory Board Revenue Market Share by Application (2019-2024)
- Table 15. Global Expanded Memory Board Sale Price by Application (2019-2024) & (US\$/Unit)
- Table 16. Global Expanded Memory Board Sales by Company (2019-2024) & (Units)
- Table 17. Global Expanded Memory Board Sales Market Share by Company (2019-2024)
- Table 18. Global Expanded Memory Board Revenue by Company (2019-2024) (\$ Millions)
- Table 19. Global Expanded Memory Board Revenue Market Share by Company (2019-2024)
- Table 20. Global Expanded Memory Board Sale Price by Company (2019-2024) & (US\$/Unit)
- Table 21. Key Manufacturers Expanded Memory Board Producing Area Distribution and Sales Area
- Table 22. Players Expanded Memory Board Products Offered
- Table 23. Expanded Memory Board Concentration Ratio (CR3, CR5 and CR10) & (2019-2024)



- Table 24. New Products and Potential Entrants
- Table 25. Mergers & Acquisitions, Expansion
- Table 26. Global Expanded Memory Board Sales by Geographic Region (2019-2024) & (Units)
- Table 27. Global Expanded Memory Board Sales Market Share Geographic Region (2019-2024)
- Table 28. Global Expanded Memory Board Revenue by Geographic Region (2019-2024) & (\$ millions)
- Table 29. Global Expanded Memory Board Revenue Market Share by Geographic Region (2019-2024)
- Table 30. Global Expanded Memory Board Sales by Country/Region (2019-2024) & (Units)
- Table 31. Global Expanded Memory Board Sales Market Share by Country/Region (2019-2024)
- Table 32. Global Expanded Memory Board Revenue by Country/Region (2019-2024) & (\$ millions)
- Table 33. Global Expanded Memory Board Revenue Market Share by Country/Region (2019-2024)
- Table 34. Americas Expanded Memory Board Sales by Country (2019-2024) & (Units)
- Table 35. Americas Expanded Memory Board Sales Market Share by Country (2019-2024)
- Table 36. Americas Expanded Memory Board Revenue by Country (2019-2024) & (\$ Millions)
- Table 37. Americas Expanded Memory Board Revenue Market Share by Country (2019-2024)
- Table 38. Americas Expanded Memory Board Sales by Type (2019-2024) & (Units)
- Table 39. Americas Expanded Memory Board Sales by Application (2019-2024) & (Units)
- Table 40. APAC Expanded Memory Board Sales by Region (2019-2024) & (Units)
- Table 41. APAC Expanded Memory Board Sales Market Share by Region (2019-2024)
- Table 42. APAC Expanded Memory Board Revenue by Region (2019-2024) & (\$ Millions)
- Table 43. APAC Expanded Memory Board Revenue Market Share by Region (2019-2024)
- Table 44. APAC Expanded Memory Board Sales by Type (2019-2024) & (Units)
- Table 45. APAC Expanded Memory Board Sales by Application (2019-2024) & (Units)
- Table 46. Europe Expanded Memory Board Sales by Country (2019-2024) & (Units)
- Table 47. Europe Expanded Memory Board Sales Market Share by Country (2019-2024)



- Table 48. Europe Expanded Memory Board Revenue by Country (2019-2024) & (\$ Millions)
- Table 49. Europe Expanded Memory Board Revenue Market Share by Country (2019-2024)
- Table 50. Europe Expanded Memory Board Sales by Type (2019-2024) & (Units)
- Table 51. Europe Expanded Memory Board Sales by Application (2019-2024) & (Units)
- Table 52. Middle East & Africa Expanded Memory Board Sales by Country (2019-2024) & (Units)
- Table 53. Middle East & Africa Expanded Memory Board Sales Market Share by Country (2019-2024)
- Table 54. Middle East & Africa Expanded Memory Board Revenue by Country (2019-2024) & (\$ Millions)
- Table 55. Middle East & Africa Expanded Memory Board Revenue Market Share by Country (2019-2024)
- Table 56. Middle East & Africa Expanded Memory Board Sales by Type (2019-2024) & (Units)
- Table 57. Middle East & Africa Expanded Memory Board Sales by Application (2019-2024) & (Units)
- Table 58. Key Market Drivers & Growth Opportunities of Expanded Memory Board
- Table 59. Key Market Challenges & Risks of Expanded Memory Board
- Table 60. Key Industry Trends of Expanded Memory Board
- Table 61. Expanded Memory Board Raw Material
- Table 62. Key Suppliers of Raw Materials
- Table 63. Expanded Memory Board Distributors List
- Table 64. Expanded Memory Board Customer List
- Table 65. Global Expanded Memory Board Sales Forecast by Region (2025-2030) & (Units)
- Table 66. Global Expanded Memory Board Revenue Forecast by Region (2025-2030) & (\$ millions)
- Table 67. Americas Expanded Memory Board Sales Forecast by Country (2025-2030) & (Units)
- Table 68. Americas Expanded Memory Board Revenue Forecast by Country (2025-2030) & (\$ millions)
- Table 69. APAC Expanded Memory Board Sales Forecast by Region (2025-2030) & (Units)
- Table 70. APAC Expanded Memory Board Revenue Forecast by Region (2025-2030) & (\$ millions)
- Table 71. Europe Expanded Memory Board Sales Forecast by Country (2025-2030) & (Units)



Table 72. Europe Expanded Memory Board Revenue Forecast by Country (2025-2030) & (\$ millions)

Table 73. Middle East & Africa Expanded Memory Board Sales Forecast by Country (2025-2030) & (Units)

Table 74. Middle East & Africa Expanded Memory Board Revenue Forecast by Country (2025-2030) & (\$ millions)

Table 75. Global Expanded Memory Board Sales Forecast by Type (2025-2030) & (Units)

Table 76. Global Expanded Memory Board Revenue Forecast by Type (2025-2030) & (\$ Millions)

Table 77. Global Expanded Memory Board Sales Forecast by Application (2025-2030) & (Units)

Table 78. Global Expanded Memory Board Revenue Forecast by Application (2025-2030) & (\$ Millions)

Table 79. ABB Basic Information, Expanded Memory Board Manufacturing Base, Sales Area and Its Competitors

Table 80. ABB Expanded Memory Board Product Portfolios and Specifications

Table 81. ABB Expanded Memory Board Sales (Units), Revenue (\$ Million), Price (US\$/Unit) and Gross Margin (2019-2024)

Table 82. ABB Main Business

Table 83. ABB Latest Developments

Table 84. Intel Corp. Basic Information, Expanded Memory Board Manufacturing Base, Sales Area and Its Competitors

Table 85. Intel Corp. Expanded Memory Board Product Portfolios and Specifications

Table 86. Intel Corp. Expanded Memory Board Sales (Units), Revenue (\$ Million), Price (US\$/Unit) and Gross Margin (2019-2024)

Table 87. Intel Corp. Main Business

Table 88. Intel Corp. Latest Developments

Table 89. WinSystems, Inc. Basic Information, Expanded Memory Board Manufacturing Base, Sales Area and Its Competitors

Table 90. WinSystems, Inc. Expanded Memory Board Product Portfolios and Specifications

Table 91. WinSystems, Inc. Expanded Memory Board Sales (Units), Revenue (\$ Million), Price (US\$/Unit) and Gross Margin (2019-2024)

Table 92. WinSystems, Inc. Main Business

Table 93. WinSystems, Inc. Latest Developments

Table 94. Axiom Memory Solutions Basic Information, Expanded Memory Board Manufacturing Base, Sales Area and Its Competitors

Table 95. Axiom Memory Solutions Expanded Memory Board Product Portfolios and



Specifications

Table 96. Axiom Memory Solutions Expanded Memory Board Sales (Units), Revenue (\$ Million), Price (US\$/Unit) and Gross Margin (2019-2024)

Table 97. Axiom Memory Solutions Main Business

Table 98. Axiom Memory Solutions Latest Developments

Table 99. Micron Technology, Inc. Basic Information, Expanded Memory Board

Manufacturing Base, Sales Area and Its Competitors

Table 100. Micron Technology, Inc. Expanded Memory Board Product Portfolios and Specifications

Table 101. Micron Technology, Inc. Expanded Memory Board Sales (Units), Revenue (\$ Million), Price (US\$/Unit) and Gross Margin (2019-2024)

Table 102. Micron Technology, Inc. Main Business

Table 103. Micron Technology, Inc. Latest Developments

Table 104. Accu-Sembly, Inc. Basic Information, Expanded Memory Board

Manufacturing Base, Sales Area and Its Competitors

Table 105. Accu-Sembly, Inc. Expanded Memory Board Product Portfolios and Specifications

Table 106. Accu-Sembly, Inc. Expanded Memory Board Sales (Units), Revenue (\$

Million), Price (US\$/Unit) and Gross Margin (2019-2024)

Table 107. Accu-Sembly, Inc. Main Business

Table 108. Accu-Sembly, Inc. Latest Developments

Table 109. Hewlett Packard Enterprise Basic Information, Expanded Memory Board Manufacturing Base, Sales Area and Its Competitors

Table 110. Hewlett Packard Enterprise Expanded Memory Board Product Portfolios and Specifications

Table 111. Hewlett Packard Enterprise Expanded Memory Board Sales (Units),

Revenue (\$ Million), Price (US\$/Unit) and Gross Margin (2019-2024)

Table 112. Hewlett Packard Enterprise Main Business

Table 113. Hewlett Packard Enterprise Latest Developments

Table 114. VersaLogic Corp. Basic Information, Expanded Memory Board

Manufacturing Base, Sales Area and Its Competitors

Table 115. VersaLogic Corp. Expanded Memory Board Product Portfolios and Specifications

Table 116. VersaLogic Corp. Expanded Memory Board Sales (Units), Revenue (\$

Million), Price (US\$/Unit) and Gross Margin (2019-2024)

Table 117. VersaLogic Corp. Main Business

Table 118. VersaLogic Corp. Latest Developments

Table 119. ICP America, Inc. Basic Information, Expanded Memory Board

Manufacturing Base, Sales Area and Its Competitors



Table 120. ICP America, Inc. Expanded Memory Board Product Portfolios and Specifications

Table 121. ICP America, Inc. Expanded Memory Board Sales (Units), Revenue (\$

Million), Price (US\$/Unit) and Gross Margin (2019-2024)

Table 122. ICP America, Inc. Main Business

Table 123. ICP America, Inc. Latest Developments

Table 124. Chassis Plans Basic Information, Expanded Memory Board Manufacturing

Base, Sales Area and Its Competitors

Table 125. Chassis Plans Expanded Memory Board Product Portfolios and Specifications

Table 126. Chassis Plans Expanded Memory Board Sales (Units), Revenue (\$ Million),

Price (US\$/Unit) and Gross Margin (2019-2024)

Table 127. Chassis Plans Main Business

Table 128. Chassis Plans Latest Developments

Table 129. Boca Research Inc. Basic Information, Expanded Memory Board

Manufacturing Base, Sales Area and Its Competitors

Table 130. Boca Research Inc. Expanded Memory Board Product Portfolios and Specifications

Table 131. Boca Research Inc. Expanded Memory Board Sales (Units), Revenue (\$

Million), Price (US\$/Unit) and Gross Margin (2019-2024)

Table 132. Boca Research Inc. Main Business

Table 133. Boca Research Inc. Latest Developments

Table 134. Virtium LLC Basic Information, Expanded Memory Board Manufacturing

Base, Sales Area and Its Competitors

Table 135. Virtium LLC Expanded Memory Board Product Portfolios and Specifications

Table 136. Virtium LLC Expanded Memory Board Sales (Units), Revenue (\$ Million),

Price (US\$/Unit) and Gross Margin (2019-2024)

Table 137. Virtium LLC Main Business

Table 138. Virtium LLC Latest Developments

Table 139. STMicroelectronics Basic Information, Expanded Memory Board

Manufacturing Base, Sales Area and Its Competitors

Table 140. STMicroelectronics Expanded Memory Board Product Portfolios and Specifications

Table 141. STMicroelectronics Expanded Memory Board Sales (Units), Revenue (\$

Million), Price (US\$/Unit) and Gross Margin (2019-2024)

Table 142. STMicroelectronics Main Business

Table 143. STMicroelectronics Latest Developments



List Of Figures

LIST OF FIGURES

- Figure 1. Picture of Expanded Memory Board
- Figure 2. Expanded Memory Board Report Years Considered
- Figure 3. Research Objectives
- Figure 4. Research Methodology
- Figure 5. Research Process and Data Source
- Figure 6. Global Expanded Memory Board Sales Growth Rate 2019-2030 (Units)
- Figure 7. Global Expanded Memory Board Revenue Growth Rate 2019-2030 (\$

Millions)

- Figure 8. Expanded Memory Board Sales by Region (2019, 2023 & 2030) & (\$ Millions)
- Figure 9. Product Picture of 4 Channels
- Figure 10. Product Picture of 6 Channels
- Figure 11. Product Picture of Other
- Figure 12. Global Expanded Memory Board Sales Market Share by Type in 2023
- Figure 13. Global Expanded Memory Board Revenue Market Share by Type (2019-2024)
- Figure 14. Expanded Memory Board Consumed in Household
- Figure 15. Global Expanded Memory Board Market: Household (2019-2024) & (Units)
- Figure 16. Expanded Memory Board Consumed in Commercial
- Figure 17. Global Expanded Memory Board Market: Commercial (2019-2024) & (Units)
- Figure 18. Global Expanded Memory Board Sales Market Share by Application (2023)
- Figure 19. Global Expanded Memory Board Revenue Market Share by Application in 2023
- Figure 20. Expanded Memory Board Sales Market by Company in 2023 (Units)
- Figure 21. Global Expanded Memory Board Sales Market Share by Company in 2023
- Figure 22. Expanded Memory Board Revenue Market by Company in 2023 (\$ Million)
- Figure 23. Global Expanded Memory Board Revenue Market Share by Company in 2023
- Figure 24. Global Expanded Memory Board Sales Market Share by Geographic Region (2019-2024)
- Figure 25. Global Expanded Memory Board Revenue Market Share by Geographic Region in 2023
- Figure 26. Americas Expanded Memory Board Sales 2019-2024 (Units)
- Figure 27. Americas Expanded Memory Board Revenue 2019-2024 (\$ Millions)
- Figure 28. APAC Expanded Memory Board Sales 2019-2024 (Units)
- Figure 29. APAC Expanded Memory Board Revenue 2019-2024 (\$ Millions)



- Figure 30. Europe Expanded Memory Board Sales 2019-2024 (Units)
- Figure 31. Europe Expanded Memory Board Revenue 2019-2024 (\$ Millions)
- Figure 32. Middle East & Africa Expanded Memory Board Sales 2019-2024 (Units)
- Figure 33. Middle East & Africa Expanded Memory Board Revenue 2019-2024 (\$ Millions)
- Figure 34. Americas Expanded Memory Board Sales Market Share by Country in 2023
- Figure 35. Americas Expanded Memory Board Revenue Market Share by Country in 2023
- Figure 36. Americas Expanded Memory Board Sales Market Share by Type (2019-2024)
- Figure 37. Americas Expanded Memory Board Sales Market Share by Application (2019-2024)
- Figure 38. United States Expanded Memory Board Revenue Growth 2019-2024 (\$ Millions)
- Figure 39. Canada Expanded Memory Board Revenue Growth 2019-2024 (\$ Millions)
- Figure 40. Mexico Expanded Memory Board Revenue Growth 2019-2024 (\$ Millions)
- Figure 41. Brazil Expanded Memory Board Revenue Growth 2019-2024 (\$ Millions)
- Figure 42. APAC Expanded Memory Board Sales Market Share by Region in 2023
- Figure 43. APAC Expanded Memory Board Revenue Market Share by Regions in 2023
- Figure 44. APAC Expanded Memory Board Sales Market Share by Type (2019-2024)
- Figure 45. APAC Expanded Memory Board Sales Market Share by Application (2019-2024)
- Figure 46. China Expanded Memory Board Revenue Growth 2019-2024 (\$ Millions)
- Figure 47. Japan Expanded Memory Board Revenue Growth 2019-2024 (\$ Millions)
- Figure 48. South Korea Expanded Memory Board Revenue Growth 2019-2024 (\$ Millions)
- Figure 49. Southeast Asia Expanded Memory Board Revenue Growth 2019-2024 (\$ Millions)
- Figure 50. India Expanded Memory Board Revenue Growth 2019-2024 (\$ Millions)
- Figure 51. Australia Expanded Memory Board Revenue Growth 2019-2024 (\$ Millions)
- Figure 52. China Taiwan Expanded Memory Board Revenue Growth 2019-2024 (\$ Millions)
- Figure 53. Europe Expanded Memory Board Sales Market Share by Country in 2023
- Figure 54. Europe Expanded Memory Board Revenue Market Share by Country in 2023
- Figure 55. Europe Expanded Memory Board Sales Market Share by Type (2019-2024)
- Figure 56. Europe Expanded Memory Board Sales Market Share by Application (2019-2024)
- Figure 57. Germany Expanded Memory Board Revenue Growth 2019-2024 (\$ Millions)
- Figure 58. France Expanded Memory Board Revenue Growth 2019-2024 (\$ Millions)



- Figure 59. UK Expanded Memory Board Revenue Growth 2019-2024 (\$ Millions)
- Figure 60. Italy Expanded Memory Board Revenue Growth 2019-2024 (\$ Millions)
- Figure 61. Russia Expanded Memory Board Revenue Growth 2019-2024 (\$ Millions)
- Figure 62. Middle East & Africa Expanded Memory Board Sales Market Share by Country in 2023
- Figure 63. Middle East & Africa Expanded Memory Board Revenue Market Share by Country in 2023
- Figure 64. Middle East & Africa Expanded Memory Board Sales Market Share by Type (2019-2024)
- Figure 65. Middle East & Africa Expanded Memory Board Sales Market Share by Application (2019-2024)
- Figure 66. Egypt Expanded Memory Board Revenue Growth 2019-2024 (\$ Millions)
- Figure 67. South Africa Expanded Memory Board Revenue Growth 2019-2024 (\$ Millions)
- Figure 68. Israel Expanded Memory Board Revenue Growth 2019-2024 (\$ Millions)
- Figure 69. Turkey Expanded Memory Board Revenue Growth 2019-2024 (\$ Millions)
- Figure 70. GCC Country Expanded Memory Board Revenue Growth 2019-2024 (\$ Millions)
- Figure 71. Manufacturing Cost Structure Analysis of Expanded Memory Board in 2023
- Figure 72. Manufacturing Process Analysis of Expanded Memory Board
- Figure 73. Industry Chain Structure of Expanded Memory Board
- Figure 74. Channels of Distribution
- Figure 75. Global Expanded Memory Board Sales Market Forecast by Region (2025-2030)
- Figure 76. Global Expanded Memory Board Revenue Market Share Forecast by Region (2025-2030)
- Figure 77. Global Expanded Memory Board Sales Market Share Forecast by Type (2025-2030)
- Figure 78. Global Expanded Memory Board Revenue Market Share Forecast by Type (2025-2030)
- Figure 79. Global Expanded Memory Board Sales Market Share Forecast by Application (2025-2030)
- Figure 80. Global Expanded Memory Board Revenue Market Share Forecast by Application (2025-2030)



I would like to order

Product name: Global Expanded Memory Board Market Growth 2024-2030

Product link: https://marketpublishers.com/r/G0F5A7EE0FCFEN.html

Price: US\$ 3,660.00 (Single User License / Electronic Delivery)

If you want to order Corporate License or Hard Copy, please, contact our Customer

Service:

info@marketpublishers.com

Payment

First name:

To pay by Credit Card (Visa, MasterCard, American Express, PayPal), please, click button on product page https://marketpublishers.com/r/G0F5A7EE0FCFEN.html

To pay by Wire Transfer, please, fill in your contact details in the form below:

Last name:	
Email:	
Company:	
Address:	
City:	
Zip code:	
Country:	
Tel:	
Fax:	
Your message:	
	**All fields are required
	Custumer signature

Please, note that by ordering from marketpublishers.com you are agreeing to our Terms & Conditions at https://marketpublishers.com/docs/terms.html

To place an order via fax simply print this form, fill in the information below and fax the completed form to +44 20 7900 3970