

## Global Exhausting Fan Market Growth 2024-2030

https://marketpublishers.com/r/G04F89F887E4EN.html

Date: March 2024

Pages: 108

Price: US\$ 3,660.00 (Single User License)

ID: G04F89F887E4EN

#### **Abstracts**

The report requires updating with new data and is sent in 48 hours after order is placed.

According to our LPI (LP Information) latest study, the global Exhausting Fan market size was valued at US\$ million in 2023. With growing demand in downstream market, the Exhausting Fan is forecast to a readjusted size of US\$ million by 2030 with a CAGR of % during review period.

The research report highlights the growth potential of the global Exhausting Fan market. Exhausting Fan are expected to show stable growth in the future market. However, product differentiation, reducing costs, and supply chain optimization remain crucial for the widespread adoption of Exhausting Fan. Market players need to invest in research and development, forge strategic partnerships, and align their offerings with evolving consumer preferences to capitalize on the immense opportunities presented by the Exhausting Fan market.

Exhausting fans are a type of air-conditioning appliances that are driven by electric motors to rotate the air blades to drive airflow to exchange indoor and outdoor air.

#### Key Features:

The report on Exhausting Fan market reflects various aspects and provide valuable insights into the industry.

Market Size and Growth: The research report provide an overview of the current size and growth of the Exhausting Fan market. It may include historical data, market segmentation by Type (e.g., Discharge Type, Suction Type), and regional breakdowns.

Market Drivers and Challenges: The report can identify and analyse the factors driving



the growth of the Exhausting Fan market, such as government regulations, environmental concerns, technological advancements, and changing consumer preferences. It can also highlight the challenges faced by the industry, including infrastructure limitations, range anxiety, and high upfront costs.

Competitive Landscape: The research report provides analysis of the competitive landscape within the Exhausting Fan market. It includes profiles of key players, their market share, strategies, and product offerings. The report can also highlight emerging players and their potential impact on the market.

Technological Developments: The research report can delve into the latest technological developments in the Exhausting Fan industry. This include advancements in Exhausting Fan technology, Exhausting Fan new entrants, Exhausting Fan new investment, and other innovations that are shaping the future of Exhausting Fan.

Downstream Procumbent Preference: The report can shed light on customer procumbent behaviour and adoption trends in the Exhausting Fan market. It includes factors influencing customer 'purchasing decisions, preferences for Exhausting Fan product.

Government Policies and Incentives: The research report analyse the impact of government policies and incentives on the Exhausting Fan market. This may include an assessment of regulatory frameworks, subsidies, tax incentives, and other measures aimed at promoting Exhausting Fan market. The report also evaluates the effectiveness of these policies in driving market growth.

Environmental Impact and Sustainability: The research report assess the environmental impact and sustainability aspects of the Exhausting Fan market.

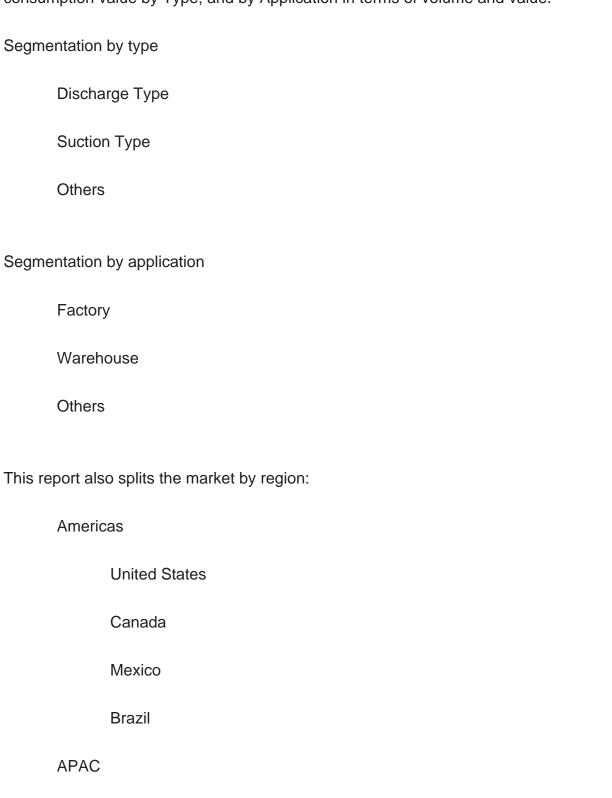
Market Forecasts and Future Outlook: Based on the analysis conducted, the research report provide market forecasts and outlook for the Exhausting Fan industry. This includes projections of market size, growth rates, regional trends, and predictions on technological advancements and policy developments.

Recommendations and Opportunities: The report conclude with recommendations for industry stakeholders, policymakers, and investors. It highlights potential opportunities for market players to capitalize on emerging trends, overcome challenges, and contribute to the growth and development of the Exhausting Fan market.



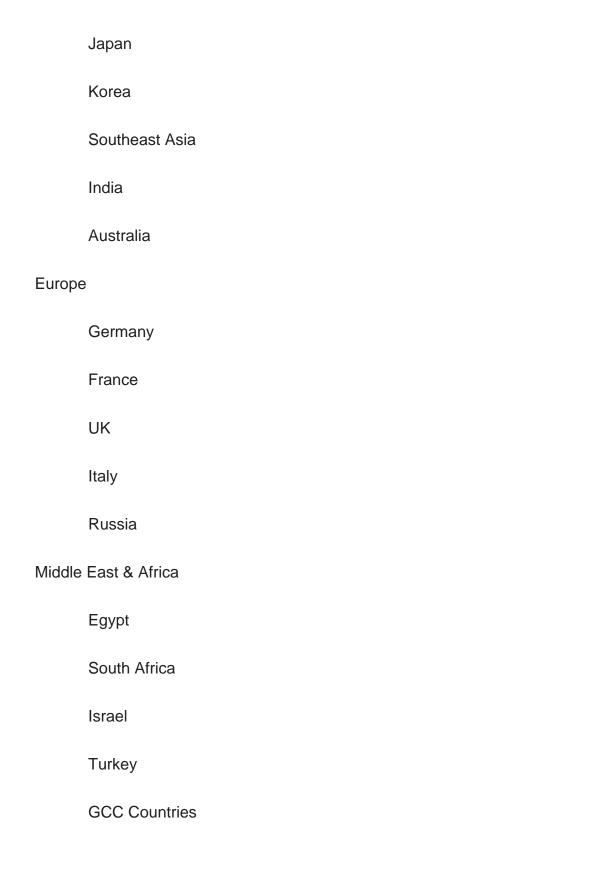
## Market Segmentation:

Exhausting Fan market is split by Type and by Application. For the period 2019-2030, the growth among segments provides accurate calculations and forecasts for consumption value by Type, and by Application in terms of volume and value.



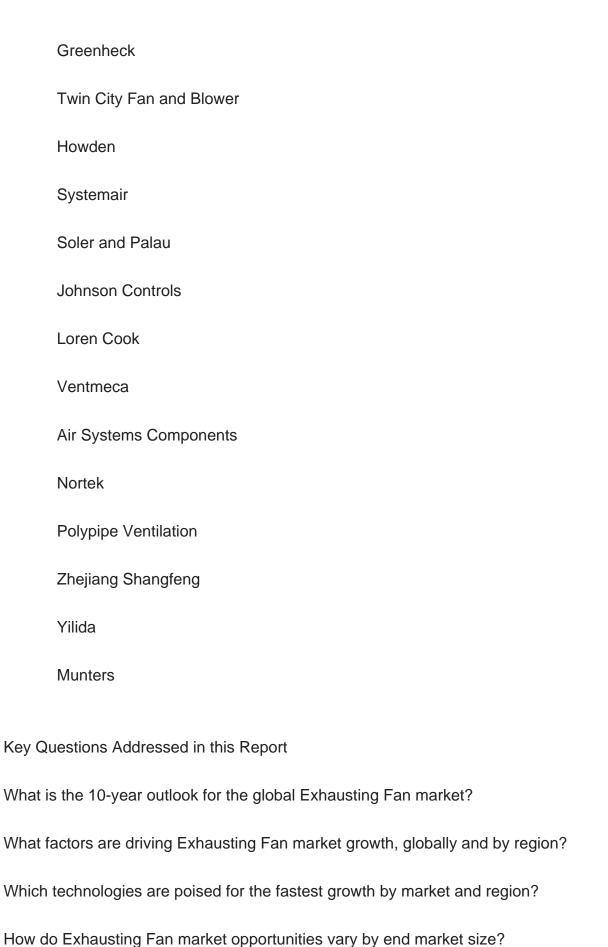
China





The below companies that are profiled have been selected based on inputs gathered from primary experts and analyzing the company's coverage, product portfolio, its market penetration.







How does Exhausting Fan break out type, application?



#### **Contents**

#### 1 SCOPE OF THE REPORT

- 1.1 Market Introduction
- 1.2 Years Considered
- 1.3 Research Objectives
- 1.4 Market Research Methodology
- 1.5 Research Process and Data Source
- 1.6 Economic Indicators
- 1.7 Currency Considered
- 1.8 Market Estimation Caveats

#### **2 EXECUTIVE SUMMARY**

- 2.1 World Market Overview
  - 2.1.1 Global Exhausting Fan Annual Sales 2019-2030
- 2.1.2 World Current & Future Analysis for Exhausting Fan by Geographic Region, 2019, 2023 & 2030
- 2.1.3 World Current & Future Analysis for Exhausting Fan by Country/Region, 2019, 2023 & 2030
- 2.2 Exhausting Fan Segment by Type
  - 2.2.1 Discharge Type
  - 2.2.2 Suction Type
  - 2.2.3 Others
- 2.3 Exhausting Fan Sales by Type
  - 2.3.1 Global Exhausting Fan Sales Market Share by Type (2019-2024)
  - 2.3.2 Global Exhausting Fan Revenue and Market Share by Type (2019-2024)
  - 2.3.3 Global Exhausting Fan Sale Price by Type (2019-2024)
- 2.4 Exhausting Fan Segment by Application
  - 2.4.1 Factory
  - 2.4.2 Warehouse
  - 2.4.3 Others
- 2.5 Exhausting Fan Sales by Application
  - 2.5.1 Global Exhausting Fan Sale Market Share by Application (2019-2024)
  - 2.5.2 Global Exhausting Fan Revenue and Market Share by Application (2019-2024)
  - 2.5.3 Global Exhausting Fan Sale Price by Application (2019-2024)

#### **3 GLOBAL EXHAUSTING FAN BY COMPANY**



- 3.1 Global Exhausting Fan Breakdown Data by Company
  - 3.1.1 Global Exhausting Fan Annual Sales by Company (2019-2024)
  - 3.1.2 Global Exhausting Fan Sales Market Share by Company (2019-2024)
- 3.2 Global Exhausting Fan Annual Revenue by Company (2019-2024)
  - 3.2.1 Global Exhausting Fan Revenue by Company (2019-2024)
- 3.2.2 Global Exhausting Fan Revenue Market Share by Company (2019-2024)
- 3.3 Global Exhausting Fan Sale Price by Company
- 3.4 Key Manufacturers Exhausting Fan Producing Area Distribution, Sales Area, Product Type
  - 3.4.1 Key Manufacturers Exhausting Fan Product Location Distribution
  - 3.4.2 Players Exhausting Fan Products Offered
- 3.5 Market Concentration Rate Analysis
  - 3.5.1 Competition Landscape Analysis
  - 3.5.2 Concentration Ratio (CR3, CR5 and CR10) & (2019-2024)
- 3.6 New Products and Potential Entrants
- 3.7 Mergers & Acquisitions, Expansion

#### 4 WORLD HISTORIC REVIEW FOR EXHAUSTING FAN BY GEOGRAPHIC REGION

- 4.1 World Historic Exhausting Fan Market Size by Geographic Region (2019-2024)
- 4.1.1 Global Exhausting Fan Annual Sales by Geographic Region (2019-2024)
- 4.1.2 Global Exhausting Fan Annual Revenue by Geographic Region (2019-2024)
- 4.2 World Historic Exhausting Fan Market Size by Country/Region (2019-2024)
  - 4.2.1 Global Exhausting Fan Annual Sales by Country/Region (2019-2024)
  - 4.2.2 Global Exhausting Fan Annual Revenue by Country/Region (2019-2024)
- 4.3 Americas Exhausting Fan Sales Growth
- 4.4 APAC Exhausting Fan Sales Growth
- 4.5 Europe Exhausting Fan Sales Growth
- 4.6 Middle East & Africa Exhausting Fan Sales Growth

#### **5 AMERICAS**

- 5.1 Americas Exhausting Fan Sales by Country
  - 5.1.1 Americas Exhausting Fan Sales by Country (2019-2024)
  - 5.1.2 Americas Exhausting Fan Revenue by Country (2019-2024)
- 5.2 Americas Exhausting Fan Sales by Type
- 5.3 Americas Exhausting Fan Sales by Application
- 5.4 United States



- 5.5 Canada
- 5.6 Mexico
- 5.7 Brazil

#### 6 APAC

- 6.1 APAC Exhausting Fan Sales by Region
  - 6.1.1 APAC Exhausting Fan Sales by Region (2019-2024)
  - 6.1.2 APAC Exhausting Fan Revenue by Region (2019-2024)
- 6.2 APAC Exhausting Fan Sales by Type
- 6.3 APAC Exhausting Fan Sales by Application
- 6.4 China
- 6.5 Japan
- 6.6 South Korea
- 6.7 Southeast Asia
- 6.8 India
- 6.9 Australia
- 6.10 China Taiwan

#### **7 EUROPE**

- 7.1 Europe Exhausting Fan by Country
  - 7.1.1 Europe Exhausting Fan Sales by Country (2019-2024)
  - 7.1.2 Europe Exhausting Fan Revenue by Country (2019-2024)
- 7.2 Europe Exhausting Fan Sales by Type
- 7.3 Europe Exhausting Fan Sales by Application
- 7.4 Germany
- 7.5 France
- 7.6 UK
- 7.7 Italy
- 7.8 Russia

#### **8 MIDDLE EAST & AFRICA**

- 8.1 Middle East & Africa Exhausting Fan by Country
  - 8.1.1 Middle East & Africa Exhausting Fan Sales by Country (2019-2024)
  - 8.1.2 Middle East & Africa Exhausting Fan Revenue by Country (2019-2024)
- 8.2 Middle East & Africa Exhausting Fan Sales by Type
- 8.3 Middle East & Africa Exhausting Fan Sales by Application



- 8.4 Egypt
- 8.5 South Africa
- 8.6 Israel
- 8.7 Turkey
- 8.8 GCC Countries

#### 9 MARKET DRIVERS, CHALLENGES AND TRENDS

- 9.1 Market Drivers & Growth Opportunities
- 9.2 Market Challenges & Risks
- 9.3 Industry Trends

#### 10 MANUFACTURING COST STRUCTURE ANALYSIS

- 10.1 Raw Material and Suppliers
- 10.2 Manufacturing Cost Structure Analysis of Exhausting Fan
- 10.3 Manufacturing Process Analysis of Exhausting Fan
- 10.4 Industry Chain Structure of Exhausting Fan

#### 11 MARKETING, DISTRIBUTORS AND CUSTOMER

- 11.1 Sales Channel
  - 11.1.1 Direct Channels
- 11.1.2 Indirect Channels
- 11.2 Exhausting Fan Distributors
- 11.3 Exhausting Fan Customer

# 12 WORLD FORECAST REVIEW FOR EXHAUSTING FAN BY GEOGRAPHIC REGION

- 12.1 Global Exhausting Fan Market Size Forecast by Region
  - 12.1.1 Global Exhausting Fan Forecast by Region (2025-2030)
- 12.1.2 Global Exhausting Fan Annual Revenue Forecast by Region (2025-2030)
- 12.2 Americas Forecast by Country
- 12.3 APAC Forecast by Region
- 12.4 Europe Forecast by Country
- 12.5 Middle East & Africa Forecast by Country
- 12.6 Global Exhausting Fan Forecast by Type
- 12.7 Global Exhausting Fan Forecast by Application



#### 13 KEY PLAYERS ANALYSIS

1	3	1 G	ree	nh	മറി	k
- 1	J.	ı	166		ᄄᄓ	n

- 13.1.1 Greenheck Company Information
- 13.1.2 Greenheck Exhausting Fan Product Portfolios and Specifications
- 13.1.3 Greenheck Exhausting Fan Sales, Revenue, Price and Gross Margin (2019-2024)
  - 13.1.4 Greenheck Main Business Overview
  - 13.1.5 Greenheck Latest Developments
- 13.2 Twin City Fan and Blower
- 13.2.1 Twin City Fan and Blower Company Information
- 13.2.2 Twin City Fan and Blower Exhausting Fan Product Portfolios and Specifications
- 13.2.3 Twin City Fan and Blower Exhausting Fan Sales, Revenue, Price and Gross Margin (2019-2024)
  - 13.2.4 Twin City Fan and Blower Main Business Overview
  - 13.2.5 Twin City Fan and Blower Latest Developments
- 13.3 Howden
  - 13.3.1 Howden Company Information
  - 13.3.2 Howden Exhausting Fan Product Portfolios and Specifications
  - 13.3.3 Howden Exhausting Fan Sales, Revenue, Price and Gross Margin (2019-2024)
  - 13.3.4 Howden Main Business Overview
  - 13.3.5 Howden Latest Developments
- 13.4 Systemair
  - 13.4.1 Systemair Company Information
  - 13.4.2 Systemair Exhausting Fan Product Portfolios and Specifications
- 13.4.3 Systemair Exhausting Fan Sales, Revenue, Price and Gross Margin (2019-2024)
  - 13.4.4 Systemair Main Business Overview
  - 13.4.5 Systemair Latest Developments
- 13.5 Soler and Palau
  - 13.5.1 Soler and Palau Company Information
  - 13.5.2 Soler and Palau Exhausting Fan Product Portfolios and Specifications
- 13.5.3 Soler and Palau Exhausting Fan Sales, Revenue, Price and Gross Margin (2019-2024)
  - 13.5.4 Soler and Palau Main Business Overview
  - 13.5.5 Soler and Palau Latest Developments
- 13.6 Johnson Controls
- 13.6.1 Johnson Controls Company Information



- 13.6.2 Johnson Controls Exhausting Fan Product Portfolios and Specifications
- 13.6.3 Johnson Controls Exhausting Fan Sales, Revenue, Price and Gross Margin (2019-2024)
  - 13.6.4 Johnson Controls Main Business Overview
  - 13.6.5 Johnson Controls Latest Developments
- 13.7 Loren Cook
  - 13.7.1 Loren Cook Company Information
  - 13.7.2 Loren Cook Exhausting Fan Product Portfolios and Specifications
- 13.7.3 Loren Cook Exhausting Fan Sales, Revenue, Price and Gross Margin (2019-2024)
  - 13.7.4 Loren Cook Main Business Overview
  - 13.7.5 Loren Cook Latest Developments
- 13.8 Ventmeca
  - 13.8.1 Ventmeca Company Information
  - 13.8.2 Ventmeca Exhausting Fan Product Portfolios and Specifications
- 13.8.3 Ventmeca Exhausting Fan Sales, Revenue, Price and Gross Margin (2019-2024)
  - 13.8.4 Ventmeca Main Business Overview
- 13.8.5 Ventmeca Latest Developments
- 13.9 Air Systems Components
  - 13.9.1 Air Systems Components Company Information
  - 13.9.2 Air Systems Components Exhausting Fan Product Portfolios and Specifications
- 13.9.3 Air Systems Components Exhausting Fan Sales, Revenue, Price and Gross Margin (2019-2024)
  - 13.9.4 Air Systems Components Main Business Overview
  - 13.9.5 Air Systems Components Latest Developments
- 13.10 Nortek
  - 13.10.1 Nortek Company Information
  - 13.10.2 Nortek Exhausting Fan Product Portfolios and Specifications
  - 13.10.3 Nortek Exhausting Fan Sales, Revenue, Price and Gross Margin (2019-2024)
  - 13.10.4 Nortek Main Business Overview
  - 13.10.5 Nortek Latest Developments
- 13.11 Polypipe Ventilation
  - 13.11.1 Polypipe Ventilation Company Information
  - 13.11.2 Polypipe Ventilation Exhausting Fan Product Portfolios and Specifications
- 13.11.3 Polypipe Ventilation Exhausting Fan Sales, Revenue, Price and Gross Margin (2019-2024)
  - 13.11.4 Polypipe Ventilation Main Business Overview
  - 13.11.5 Polypipe Ventilation Latest Developments



- 13.12 Zhejiang Shangfeng
  - 13.12.1 Zhejiang Shangfeng Company Information
  - 13.12.2 Zhejiang Shangfeng Exhausting Fan Product Portfolios and Specifications
- 13.12.3 Zhejiang Shangfeng Exhausting Fan Sales, Revenue, Price and Gross Margin (2019-2024)
  - 13.12.4 Zhejiang Shangfeng Main Business Overview
- 13.12.5 Zhejiang Shangfeng Latest Developments
- 13.13 Yilida
  - 13.13.1 Yilida Company Information
  - 13.13.2 Yilida Exhausting Fan Product Portfolios and Specifications
  - 13.13.3 Yilida Exhausting Fan Sales, Revenue, Price and Gross Margin (2019-2024)
  - 13.13.4 Yilida Main Business Overview
  - 13.13.5 Yilida Latest Developments
- 13.14 Munters
  - 13.14.1 Munters Company Information
  - 13.14.2 Munters Exhausting Fan Product Portfolios and Specifications
- 13.14.3 Munters Exhausting Fan Sales, Revenue, Price and Gross Margin (2019-2024)
  - 13.14.4 Munters Main Business Overview
  - 13.14.5 Munters Latest Developments

#### 14 RESEARCH FINDINGS AND CONCLUSION



## **List Of Tables**

#### LIST OF TABLES

- Table 1. Exhausting Fan Annual Sales CAGR by Geographic Region (2019, 2023 &
- 2030) & (\$ millions)
- Table 2. Exhausting Fan Annual Sales CAGR by Country/Region (2019, 2023 & 2030)
- & (\$ millions)
- Table 3. Major Players of Discharge Type
- Table 4. Major Players of Suction Type
- Table 5. Major Players of Others
- Table 6. Global Exhausting Fan Sales by Type (2019-2024) & (K Units)
- Table 7. Global Exhausting Fan Sales Market Share by Type (2019-2024)
- Table 8. Global Exhausting Fan Revenue by Type (2019-2024) & (\$ million)
- Table 9. Global Exhausting Fan Revenue Market Share by Type (2019-2024)
- Table 10. Global Exhausting Fan Sale Price by Type (2019-2024) & (US\$/Unit)
- Table 11. Global Exhausting Fan Sales by Application (2019-2024) & (K Units)
- Table 12. Global Exhausting Fan Sales Market Share by Application (2019-2024)
- Table 13. Global Exhausting Fan Revenue by Application (2019-2024)
- Table 14. Global Exhausting Fan Revenue Market Share by Application (2019-2024)
- Table 15. Global Exhausting Fan Sale Price by Application (2019-2024) & (US\$/Unit)
- Table 16. Global Exhausting Fan Sales by Company (2019-2024) & (K Units)
- Table 17. Global Exhausting Fan Sales Market Share by Company (2019-2024)
- Table 18. Global Exhausting Fan Revenue by Company (2019-2024) (\$ Millions)
- Table 19. Global Exhausting Fan Revenue Market Share by Company (2019-2024)
- Table 20. Global Exhausting Fan Sale Price by Company (2019-2024) & (US\$/Unit)
- Table 21. Key Manufacturers Exhausting Fan Producing Area Distribution and Sales Area
- Table 22. Players Exhausting Fan Products Offered
- Table 23. Exhausting Fan Concentration Ratio (CR3, CR5 and CR10) & (2019-2024)
- Table 24. New Products and Potential Entrants
- Table 25. Mergers & Acquisitions, Expansion
- Table 26. Global Exhausting Fan Sales by Geographic Region (2019-2024) & (K Units)
- Table 27. Global Exhausting Fan Sales Market Share Geographic Region (2019-2024)
- Table 28. Global Exhausting Fan Revenue by Geographic Region (2019-2024) & (\$ millions)
- Table 29. Global Exhausting Fan Revenue Market Share by Geographic Region (2019-2024)
- Table 30. Global Exhausting Fan Sales by Country/Region (2019-2024) & (K Units)



- Table 31. Global Exhausting Fan Sales Market Share by Country/Region (2019-2024)
- Table 32. Global Exhausting Fan Revenue by Country/Region (2019-2024) & (\$ millions)
- Table 33. Global Exhausting Fan Revenue Market Share by Country/Region (2019-2024)
- Table 34. Americas Exhausting Fan Sales by Country (2019-2024) & (K Units)
- Table 35. Americas Exhausting Fan Sales Market Share by Country (2019-2024)
- Table 36. Americas Exhausting Fan Revenue by Country (2019-2024) & (\$ Millions)
- Table 37. Americas Exhausting Fan Revenue Market Share by Country (2019-2024)
- Table 38. Americas Exhausting Fan Sales by Type (2019-2024) & (K Units)
- Table 39. Americas Exhausting Fan Sales by Application (2019-2024) & (K Units)
- Table 40. APAC Exhausting Fan Sales by Region (2019-2024) & (K Units)
- Table 41. APAC Exhausting Fan Sales Market Share by Region (2019-2024)
- Table 42. APAC Exhausting Fan Revenue by Region (2019-2024) & (\$ Millions)
- Table 43. APAC Exhausting Fan Revenue Market Share by Region (2019-2024)
- Table 44. APAC Exhausting Fan Sales by Type (2019-2024) & (K Units)
- Table 45. APAC Exhausting Fan Sales by Application (2019-2024) & (K Units)
- Table 46. Europe Exhausting Fan Sales by Country (2019-2024) & (K Units)
- Table 47. Europe Exhausting Fan Sales Market Share by Country (2019-2024)
- Table 48. Europe Exhausting Fan Revenue by Country (2019-2024) & (\$ Millions)
- Table 49. Europe Exhausting Fan Revenue Market Share by Country (2019-2024)
- Table 50. Europe Exhausting Fan Sales by Type (2019-2024) & (K Units)
- Table 51. Europe Exhausting Fan Sales by Application (2019-2024) & (K Units)
- Table 52. Middle East & Africa Exhausting Fan Sales by Country (2019-2024) & (K Units)
- Table 53. Middle East & Africa Exhausting Fan Sales Market Share by Country (2019-2024)
- Table 54. Middle East & Africa Exhausting Fan Revenue by Country (2019-2024) & (\$ Millions)
- Table 55. Middle East & Africa Exhausting Fan Revenue Market Share by Country (2019-2024)
- Table 56. Middle East & Africa Exhausting Fan Sales by Type (2019-2024) & (K Units)
- Table 57. Middle East & Africa Exhausting Fan Sales by Application (2019-2024) & (K Units)
- Table 58. Key Market Drivers & Growth Opportunities of Exhausting Fan
- Table 59. Key Market Challenges & Risks of Exhausting Fan
- Table 60. Key Industry Trends of Exhausting Fan
- Table 61. Exhausting Fan Raw Material
- Table 62. Key Suppliers of Raw Materials



- Table 63. Exhausting Fan Distributors List
- Table 64. Exhausting Fan Customer List
- Table 65. Global Exhausting Fan Sales Forecast by Region (2025-2030) & (K Units)
- Table 66. Global Exhausting Fan Revenue Forecast by Region (2025-2030) & (\$ millions)
- Table 67. Americas Exhausting Fan Sales Forecast by Country (2025-2030) & (K Units)
- Table 68. Americas Exhausting Fan Revenue Forecast by Country (2025-2030) & (\$ millions)
- Table 69. APAC Exhausting Fan Sales Forecast by Region (2025-2030) & (K Units)
- Table 70. APAC Exhausting Fan Revenue Forecast by Region (2025-2030) & (\$ millions)
- Table 71. Europe Exhausting Fan Sales Forecast by Country (2025-2030) & (K Units)
- Table 72. Europe Exhausting Fan Revenue Forecast by Country (2025-2030) & (\$ millions)
- Table 73. Middle East & Africa Exhausting Fan Sales Forecast by Country (2025-2030) & (K Units)
- Table 74. Middle East & Africa Exhausting Fan Revenue Forecast by Country (2025-2030) & (\$ millions)
- Table 75. Global Exhausting Fan Sales Forecast by Type (2025-2030) & (K Units)
- Table 76. Global Exhausting Fan Revenue Forecast by Type (2025-2030) & (\$ Millions)
- Table 77. Global Exhausting Fan Sales Forecast by Application (2025-2030) & (K Units)
- Table 78. Global Exhausting Fan Revenue Forecast by Application (2025-2030) & (\$ Millions)
- Table 79. Greenheck Basic Information, Exhausting Fan Manufacturing Base, Sales Area and Its Competitors
- Table 80. Greenheck Exhausting Fan Product Portfolios and Specifications
- Table 81. Greenheck Exhausting Fan Sales (K Units), Revenue (\$ Million), Price (US\$/Unit) and Gross Margin (2019-2024)
- Table 82. Greenheck Main Business
- Table 83. Greenheck Latest Developments
- Table 84. Twin City Fan and Blower Basic Information, Exhausting Fan Manufacturing Base, Sales Area and Its Competitors
- Table 85. Twin City Fan and Blower Exhausting Fan Product Portfolios and Specifications
- Table 86. Twin City Fan and Blower Exhausting Fan Sales (K Units), Revenue (\$
- Million), Price (US\$/Unit) and Gross Margin (2019-2024)
- Table 87. Twin City Fan and Blower Main Business
- Table 88. Twin City Fan and Blower Latest Developments
- Table 89. Howden Basic Information, Exhausting Fan Manufacturing Base, Sales Area



#### and Its Competitors

Table 90. Howden Exhausting Fan Product Portfolios and Specifications

Table 91. Howden Exhausting Fan Sales (K Units), Revenue (\$ Million), Price

(US\$/Unit) and Gross Margin (2019-2024)

Table 92. Howden Main Business

Table 93. Howden Latest Developments

Table 94. Systemair Basic Information, Exhausting Fan Manufacturing Base, Sales

Area and Its Competitors

Table 95. Systemair Exhausting Fan Product Portfolios and Specifications

Table 96. Systemair Exhausting Fan Sales (K Units), Revenue (\$ Million), Price

(US\$/Unit) and Gross Margin (2019-2024)

Table 97. Systemair Main Business

Table 98. Systemair Latest Developments

Table 99. Soler and Palau Basic Information, Exhausting Fan Manufacturing Base,

Sales Area and Its Competitors

Table 100. Soler and Palau Exhausting Fan Product Portfolios and Specifications

Table 101. Soler and Palau Exhausting Fan Sales (K Units), Revenue (\$ Million), Price

(US\$/Unit) and Gross Margin (2019-2024)

Table 102. Soler and Palau Main Business

Table 103. Soler and Palau Latest Developments

Table 104. Johnson Controls Basic Information, Exhausting Fan Manufacturing Base,

Sales Area and Its Competitors

Table 105. Johnson Controls Exhausting Fan Product Portfolios and Specifications

Table 106. Johnson Controls Exhausting Fan Sales (K Units), Revenue (\$ Million), Price

(US\$/Unit) and Gross Margin (2019-2024)

Table 107. Johnson Controls Main Business

Table 108. Johnson Controls Latest Developments

Table 109. Loren Cook Basic Information, Exhausting Fan Manufacturing Base, Sales

Area and Its Competitors

Table 110. Loren Cook Exhausting Fan Product Portfolios and Specifications

Table 111. Loren Cook Exhausting Fan Sales (K Units), Revenue (\$ Million), Price

(US\$/Unit) and Gross Margin (2019-2024)

Table 112. Loren Cook Main Business

Table 113. Loren Cook Latest Developments

Table 114. Ventmeca Basic Information, Exhausting Fan Manufacturing Base, Sales

Area and Its Competitors

Table 115. Ventmeca Exhausting Fan Product Portfolios and Specifications

Table 116. Ventmeca Exhausting Fan Sales (K Units), Revenue (\$ Million), Price

(US\$/Unit) and Gross Margin (2019-2024)



Table 117. Ventmeca Main Business

Table 118. Ventmeca Latest Developments

Table 119. Air Systems Components Basic Information, Exhausting Fan Manufacturing

Base, Sales Area and Its Competitors

Table 120. Air Systems Components Exhausting Fan Product Portfolios and Specifications

Table 121. Air Systems Components Exhausting Fan Sales (K Units), Revenue (\$

Million), Price (US\$/Unit) and Gross Margin (2019-2024)

Table 122. Air Systems Components Main Business

Table 123. Air Systems Components Latest Developments

Table 124. Nortek Basic Information, Exhausting Fan Manufacturing Base, Sales Area and Its Competitors

Table 125. Nortek Exhausting Fan Product Portfolios and Specifications

Table 126. Nortek Exhausting Fan Sales (K Units), Revenue (\$ Million), Price

(US\$/Unit) and Gross Margin (2019-2024)

Table 127. Nortek Main Business

Table 128. Nortek Latest Developments

Table 129. Polypipe Ventilation Basic Information, Exhausting Fan Manufacturing Base,

Sales Area and Its Competitors

Table 130. Polypipe Ventilation Exhausting Fan Product Portfolios and Specifications

Table 131. Polypipe Ventilation Exhausting Fan Sales (K Units), Revenue (\$ Million),

Price (US\$/Unit) and Gross Margin (2019-2024)

Table 132. Polypipe Ventilation Main Business

Table 133. Polypipe Ventilation Latest Developments

Table 134. Zhejiang Shangfeng Basic Information, Exhausting Fan Manufacturing Base,

Sales Area and Its Competitors

Table 135. Zhejiang Shangfeng Exhausting Fan Product Portfolios and Specifications

Table 136. Zhejiang Shangfeng Exhausting Fan Sales (K Units), Revenue (\$ Million),

Price (US\$/Unit) and Gross Margin (2019-2024)

Table 137. Zhejiang Shangfeng Main Business

Table 138. Zhejiang Shangfeng Latest Developments

Table 139. Yilida Basic Information, Exhausting Fan Manufacturing Base, Sales Area and Its Competitors

Table 140. Yilida Exhausting Fan Product Portfolios and Specifications

Table 141. Yilida Exhausting Fan Sales (K Units), Revenue (\$ Million), Price (US\$/Unit)

and Gross Margin (2019-2024)

Table 142. Yilida Main Business

Table 143. Yilida Latest Developments

Table 144. Munters Basic Information, Exhausting Fan Manufacturing Base, Sales Area



## and Its Competitors

Table 145. Munters Exhausting Fan Product Portfolios and Specifications

Table 146. Munters Exhausting Fan Sales (K Units), Revenue (\$ Million), Price

(US\$/Unit) and Gross Margin (2019-2024)

Table 147. Munters Main Business

Table 148. Munters Latest Developments



## **List Of Figures**

#### LIST OF FIGURES

- Figure 1. Picture of Exhausting Fan
- Figure 2. Exhausting Fan Report Years Considered
- Figure 3. Research Objectives
- Figure 4. Research Methodology
- Figure 5. Research Process and Data Source
- Figure 6. Global Exhausting Fan Sales Growth Rate 2019-2030 (K Units)
- Figure 7. Global Exhausting Fan Revenue Growth Rate 2019-2030 (\$ Millions)
- Figure 8. Exhausting Fan Sales by Region (2019, 2023 & 2030) & (\$ Millions)
- Figure 9. Product Picture of Discharge Type
- Figure 10. Product Picture of Suction Type
- Figure 11. Product Picture of Others
- Figure 12. Global Exhausting Fan Sales Market Share by Type in 2023
- Figure 13. Global Exhausting Fan Revenue Market Share by Type (2019-2024)
- Figure 14. Exhausting Fan Consumed in Factory
- Figure 15. Global Exhausting Fan Market: Factory (2019-2024) & (K Units)
- Figure 16. Exhausting Fan Consumed in Warehouse
- Figure 17. Global Exhausting Fan Market: Warehouse (2019-2024) & (K Units)
- Figure 18. Exhausting Fan Consumed in Others
- Figure 19. Global Exhausting Fan Market: Others (2019-2024) & (K Units)
- Figure 20. Global Exhausting Fan Sales Market Share by Application (2023)
- Figure 21. Global Exhausting Fan Revenue Market Share by Application in 2023
- Figure 22. Exhausting Fan Sales Market by Company in 2023 (K Units)
- Figure 23. Global Exhausting Fan Sales Market Share by Company in 2023
- Figure 24. Exhausting Fan Revenue Market by Company in 2023 (\$ Million)
- Figure 25. Global Exhausting Fan Revenue Market Share by Company in 2023
- Figure 26. Global Exhausting Fan Sales Market Share by Geographic Region (2019-2024)
- Figure 27. Global Exhausting Fan Revenue Market Share by Geographic Region in 2023
- Figure 28. Americas Exhausting Fan Sales 2019-2024 (K Units)
- Figure 29. Americas Exhausting Fan Revenue 2019-2024 (\$ Millions)
- Figure 30. APAC Exhausting Fan Sales 2019-2024 (K Units)
- Figure 31. APAC Exhausting Fan Revenue 2019-2024 (\$ Millions)
- Figure 32. Europe Exhausting Fan Sales 2019-2024 (K Units)
- Figure 33. Europe Exhausting Fan Revenue 2019-2024 (\$ Millions)



- Figure 34. Middle East & Africa Exhausting Fan Sales 2019-2024 (K Units)
- Figure 35. Middle East & Africa Exhausting Fan Revenue 2019-2024 (\$ Millions)
- Figure 36. Americas Exhausting Fan Sales Market Share by Country in 2023
- Figure 37. Americas Exhausting Fan Revenue Market Share by Country in 2023
- Figure 38. Americas Exhausting Fan Sales Market Share by Type (2019-2024)
- Figure 39. Americas Exhausting Fan Sales Market Share by Application (2019-2024)
- Figure 40. United States Exhausting Fan Revenue Growth 2019-2024 (\$ Millions)
- Figure 41. Canada Exhausting Fan Revenue Growth 2019-2024 (\$ Millions)
- Figure 42. Mexico Exhausting Fan Revenue Growth 2019-2024 (\$ Millions)
- Figure 43. Brazil Exhausting Fan Revenue Growth 2019-2024 (\$ Millions)
- Figure 44. APAC Exhausting Fan Sales Market Share by Region in 2023
- Figure 45. APAC Exhausting Fan Revenue Market Share by Regions in 2023
- Figure 46. APAC Exhausting Fan Sales Market Share by Type (2019-2024)
- Figure 47. APAC Exhausting Fan Sales Market Share by Application (2019-2024)
- Figure 48. China Exhausting Fan Revenue Growth 2019-2024 (\$ Millions)
- Figure 49. Japan Exhausting Fan Revenue Growth 2019-2024 (\$ Millions)
- Figure 50. South Korea Exhausting Fan Revenue Growth 2019-2024 (\$ Millions)
- Figure 51. Southeast Asia Exhausting Fan Revenue Growth 2019-2024 (\$ Millions)
- Figure 52. India Exhausting Fan Revenue Growth 2019-2024 (\$ Millions)
- Figure 53. Australia Exhausting Fan Revenue Growth 2019-2024 (\$ Millions)
- Figure 54. China Taiwan Exhausting Fan Revenue Growth 2019-2024 (\$ Millions)
- Figure 55. Europe Exhausting Fan Sales Market Share by Country in 2023
- Figure 56. Europe Exhausting Fan Revenue Market Share by Country in 2023
- Figure 57. Europe Exhausting Fan Sales Market Share by Type (2019-2024)
- Figure 58. Europe Exhausting Fan Sales Market Share by Application (2019-2024)
- Figure 59. Germany Exhausting Fan Revenue Growth 2019-2024 (\$ Millions)
- Figure 60. France Exhausting Fan Revenue Growth 2019-2024 (\$ Millions)
- Figure 61. UK Exhausting Fan Revenue Growth 2019-2024 (\$ Millions)
- Figure 62. Italy Exhausting Fan Revenue Growth 2019-2024 (\$ Millions)
- Figure 63. Russia Exhausting Fan Revenue Growth 2019-2024 (\$ Millions)
- Figure 64. Middle East & Africa Exhausting Fan Sales Market Share by Country in 2023
- Figure 65. Middle East & Africa Exhausting Fan Revenue Market Share by Country in 2023
- Figure 66. Middle East & Africa Exhausting Fan Sales Market Share by Type (2019-2024)
- Figure 67. Middle East & Africa Exhausting Fan Sales Market Share by Application (2019-2024)
- Figure 68. Egypt Exhausting Fan Revenue Growth 2019-2024 (\$ Millions)
- Figure 69. South Africa Exhausting Fan Revenue Growth 2019-2024 (\$ Millions)



- Figure 70. Israel Exhausting Fan Revenue Growth 2019-2024 (\$ Millions)
- Figure 71. Turkey Exhausting Fan Revenue Growth 2019-2024 (\$ Millions)
- Figure 72. GCC Country Exhausting Fan Revenue Growth 2019-2024 (\$ Millions)
- Figure 73. Manufacturing Cost Structure Analysis of Exhausting Fan in 2023
- Figure 74. Manufacturing Process Analysis of Exhausting Fan
- Figure 75. Industry Chain Structure of Exhausting Fan
- Figure 76. Channels of Distribution
- Figure 77. Global Exhausting Fan Sales Market Forecast by Region (2025-2030)
- Figure 78. Global Exhausting Fan Revenue Market Share Forecast by Region (2025-2030)
- Figure 79. Global Exhausting Fan Sales Market Share Forecast by Type (2025-2030)
- Figure 80. Global Exhausting Fan Revenue Market Share Forecast by Type (2025-2030)
- Figure 81. Global Exhausting Fan Sales Market Share Forecast by Application (2025-2030)
- Figure 82. Global Exhausting Fan Revenue Market Share Forecast by Application (2025-2030)



#### I would like to order

Product name: Global Exhausting Fan Market Growth 2024-2030

Product link: <a href="https://marketpublishers.com/r/G04F89F887E4EN.html">https://marketpublishers.com/r/G04F89F887E4EN.html</a>

Price: US\$ 3,660.00 (Single User License / Electronic Delivery)

If you want to order Corporate License or Hard Copy, please, contact our Customer

Service:

info@marketpublishers.com

## **Payment**

To pay by Credit Card (Visa, MasterCard, American Express, PayPal), please, click button on product page <a href="https://marketpublishers.com/r/G04F89F887E4EN.html">https://marketpublishers.com/r/G04F89F887E4EN.html</a>

To pay by Wire Transfer, please, fill in your contact details in the form below:

First name:	
Last name:	
Email:	
Company:	
Address:	
City:	
Zip code:	
Country:	
Tel:	
Fax:	
Your message:	
	**All fields are required
	Custumer signature

Please, note that by ordering from marketpublishers.com you are agreeing to our Terms & Conditions at <a href="https://marketpublishers.com/docs/terms.html">https://marketpublishers.com/docs/terms.html</a>

To place an order via fax simply print this form, fill in the information below and fax the completed form to +44 20 7900 3970