

Global Epoxy-based Liquid Shim Market Growth 2023-2029

https://marketpublishers.com/r/GCA15F40E3E6EN.html

Date: December 2023

Pages: 132

Price: US\$ 3,660.00 (Single User License)

ID: GCA15F40E3E6EN

Abstracts

The report requires updating with new data and is sent in 48 hours after order is placed.

According to our LPI (LP Information) latest study, the global Epoxy-based Liquid Shim market size was valued at US\$ 224 million in 2022. With growing demand in downstream market, the Epoxy-based Liquid Shim is forecast to a readjusted size of US\$ 332.6 million by 2029 with a CAGR of 5.8% during review period.

The research report highlights the growth potential of the global Epoxy-based Liquid Shim market. Epoxy-based Liquid Shim are expected to show stable growth in the future market. However, product differentiation, reducing costs, and supply chain optimization remain crucial for the widespread adoption of Epoxy-based Liquid Shim. Market players need to invest in research and development, forge strategic partnerships, and align their offerings with evolving consumer preferences to capitalize on the immense opportunities presented by the Epoxy-based Liquid Shim market.

Key Features:

The report on Epoxy-based Liquid Shim market reflects various aspects and provide valuable insights into the industry.

Market Size and Growth: The research report provide an overview of the current size and growth of the Epoxy-based Liquid Shim market. It may include historical data, market segmentation by Type (e.g., Cold Cure, Heat Cure), and regional breakdowns.

Market Drivers and Challenges: The report can identify and analyse the factors driving the growth of the Epoxy-based Liquid Shim market, such as government regulations,



environmental concerns, technological advancements, and changing consumer preferences. It can also highlight the challenges faced by the industry, including infrastructure limitations, range anxiety, and high upfront costs.

Competitive Landscape: The research report provides analysis of the competitive landscape within the Epoxy-based Liquid Shim market. It includes profiles of key players, their market share, strategies, and product offerings. The report can also highlight emerging players and their potential impact on the market.

Technological Developments: The research report can delve into the latest technological developments in the Epoxy-based Liquid Shim industry. This include advancements in Epoxy-based Liquid Shim technology, Epoxy-based Liquid Shim new entrants, Epoxy-based Liquid Shim new investment, and other innovations that are shaping the future of Epoxy-based Liquid Shim.

Downstream Procumbent Preference: The report can shed light on customer procumbent behaviour and adoption trends in the Epoxy-based Liquid Shim market. It includes factors influencing customer 'purchasing decisions, preferences for Epoxy-based Liquid Shim product.

Government Policies and Incentives: The research report analyse the impact of government policies and incentives on the Epoxy-based Liquid Shim market. This may include an assessment of regulatory frameworks, subsidies, tax incentives, and other measures aimed at promoting Epoxy-based Liquid Shim market. The report also evaluates the effectiveness of these policies in driving market growth.

Environmental Impact and Sustainability: The research report assess the environmental impact and sustainability aspects of the Epoxy-based Liquid Shim market.

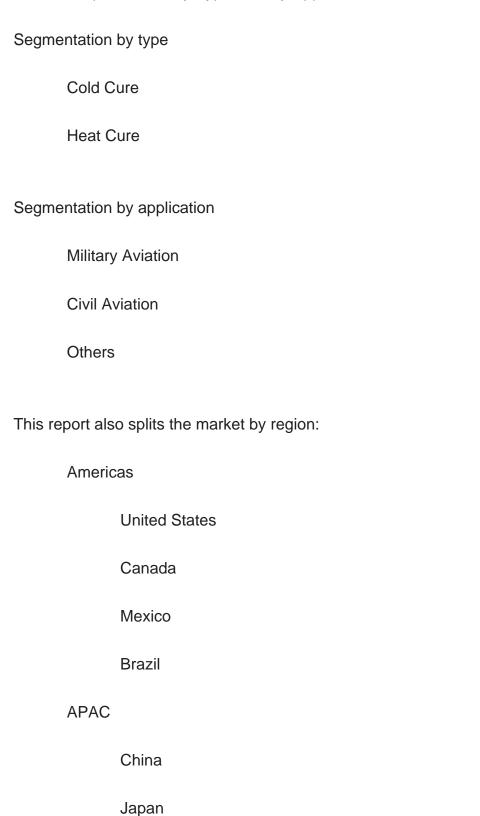
Market Forecasts and Future Outlook: Based on the analysis conducted, the research report provide market forecasts and outlook for the Epoxy-based Liquid Shim industry. This includes projections of market size, growth rates, regional trends, and predictions on technological advancements and policy developments.

Recommendations and Opportunities: The report conclude with recommendations for industry stakeholders, policymakers, and investors. It highlights potential opportunities for market players to capitalize on emerging trends, overcome challenges, and contribute to the growth and development of the Epoxy-based Liquid Shim market.

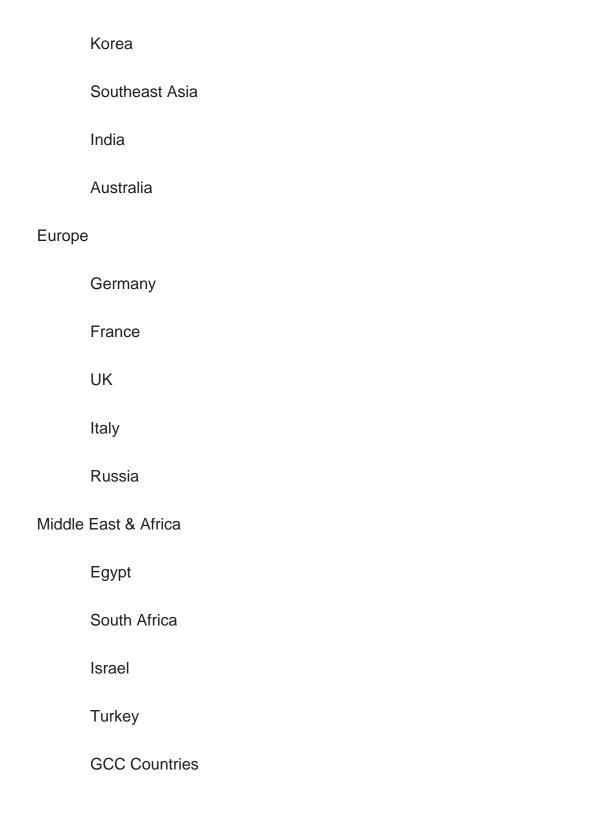


Market Segmentation:

Epoxy-based Liquid Shim market is split by Type and by Application. For the period 2018-2029, the growth among segments provides accurate calculations and forecasts for consumption value by Type, and by Application in terms of volume and value.

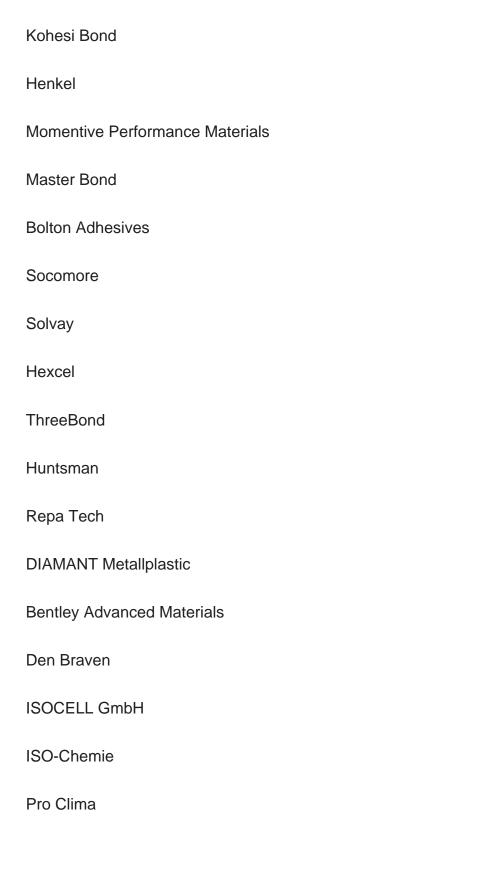






The below companies that are profiled have been selected based on inputs gathered from primary experts and analyzing the company's coverage, product portfolio, its market penetration.





Key Questions Addressed in this Report

What is the 10-year outlook for the global Epoxy-based Liquid Shim market?



What factors are driving Epoxy-based Liquid Shim market growth, globally and by region?

Which technologies are poised for the fastest growth by market and region?

How do Epoxy-based Liquid Shim market opportunities vary by end market size?

How does Epoxy-based Liquid Shim break out type, application?



Contents

1 SCOPE OF THE REPORT

- 1.1 Market Introduction
- 1.2 Years Considered
- 1.3 Research Objectives
- 1.4 Market Research Methodology
- 1.5 Research Process and Data Source
- 1.6 Economic Indicators
- 1.7 Currency Considered
- 1.8 Market Estimation Caveats

2 EXECUTIVE SUMMARY

- 2.1 World Market Overview
 - 2.1.1 Global Epoxy-based Liquid Shim Annual Sales 2018-2029
- 2.1.2 World Current & Future Analysis for Epoxy-based Liquid Shim by Geographic Region, 2018, 2022 & 2029
- 2.1.3 World Current & Future Analysis for Epoxy-based Liquid Shim by Country/Region, 2018, 2022 & 2029
- 2.2 Epoxy-based Liquid Shim Segment by Type
 - 2.2.1 Cold Cure
 - 2.2.2 Heat Cure
- 2.3 Epoxy-based Liquid Shim Sales by Type
 - 2.3.1 Global Epoxy-based Liquid Shim Sales Market Share by Type (2018-2023)
- 2.3.2 Global Epoxy-based Liquid Shim Revenue and Market Share by Type (2018-2023)
- 2.3.3 Global Epoxy-based Liquid Shim Sale Price by Type (2018-2023)
- 2.4 Epoxy-based Liquid Shim Segment by Application
 - 2.4.1 Military Aviation
 - 2.4.2 Civil Aviation
 - 2.4.3 Others
- 2.5 Epoxy-based Liquid Shim Sales by Application
 - 2.5.1 Global Epoxy-based Liquid Shim Sale Market Share by Application (2018-2023)
- 2.5.2 Global Epoxy-based Liquid Shim Revenue and Market Share by Application (2018-2023)
 - 2.5.3 Global Epoxy-based Liquid Shim Sale Price by Application (2018-2023)



3 GLOBAL EPOXY-BASED LIQUID SHIM BY COMPANY

- 3.1 Global Epoxy-based Liquid Shim Breakdown Data by Company
 - 3.1.1 Global Epoxy-based Liquid Shim Annual Sales by Company (2018-2023)
 - 3.1.2 Global Epoxy-based Liquid Shim Sales Market Share by Company (2018-2023)
- 3.2 Global Epoxy-based Liquid Shim Annual Revenue by Company (2018-2023)
 - 3.2.1 Global Epoxy-based Liquid Shim Revenue by Company (2018-2023)
- 3.2.2 Global Epoxy-based Liquid Shim Revenue Market Share by Company (2018-2023)
- 3.3 Global Epoxy-based Liquid Shim Sale Price by Company
- 3.4 Key Manufacturers Epoxy-based Liquid Shim Producing Area Distribution, Sales Area, Product Type
 - 3.4.1 Key Manufacturers Epoxy-based Liquid Shim Product Location Distribution
 - 3.4.2 Players Epoxy-based Liquid Shim Products Offered
- 3.5 Market Concentration Rate Analysis
 - 3.5.1 Competition Landscape Analysis
 - 3.5.2 Concentration Ratio (CR3, CR5 and CR10) & (2018-2023)
- 3.6 New Products and Potential Entrants
- 3.7 Mergers & Acquisitions, Expansion

4 WORLD HISTORIC REVIEW FOR EPOXY-BASED LIQUID SHIM BY GEOGRAPHIC REGION

- 4.1 World Historic Epoxy-based Liquid Shim Market Size by Geographic Region (2018-2023)
- 4.1.1 Global Epoxy-based Liquid Shim Annual Sales by Geographic Region (2018-2023)
- 4.1.2 Global Epoxy-based Liquid Shim Annual Revenue by Geographic Region (2018-2023)
- 4.2 World Historic Epoxy-based Liquid Shim Market Size by Country/Region (2018-2023)
 - 4.2.1 Global Epoxy-based Liquid Shim Annual Sales by Country/Region (2018-2023)
- 4.2.2 Global Epoxy-based Liquid Shim Annual Revenue by Country/Region (2018-2023)
- 4.3 Americas Epoxy-based Liquid Shim Sales Growth
- 4.4 APAC Epoxy-based Liquid Shim Sales Growth
- 4.5 Europe Epoxy-based Liquid Shim Sales Growth
- 4.6 Middle East & Africa Epoxy-based Liquid Shim Sales Growth



5 AMERICAS

- 5.1 Americas Epoxy-based Liquid Shim Sales by Country
 - 5.1.1 Americas Epoxy-based Liquid Shim Sales by Country (2018-2023)
 - 5.1.2 Americas Epoxy-based Liquid Shim Revenue by Country (2018-2023)
- 5.2 Americas Epoxy-based Liquid Shim Sales by Type
- 5.3 Americas Epoxy-based Liquid Shim Sales by Application
- 5.4 United States
- 5.5 Canada
- 5.6 Mexico
- 5.7 Brazil

6 APAC

- 6.1 APAC Epoxy-based Liquid Shim Sales by Region
 - 6.1.1 APAC Epoxy-based Liquid Shim Sales by Region (2018-2023)
 - 6.1.2 APAC Epoxy-based Liquid Shim Revenue by Region (2018-2023)
- 6.2 APAC Epoxy-based Liquid Shim Sales by Type
- 6.3 APAC Epoxy-based Liquid Shim Sales by Application
- 6.4 China
- 6.5 Japan
- 6.6 South Korea
- 6.7 Southeast Asia
- 6.8 India
- 6.9 Australia
- 6.10 China Taiwan

7 EUROPE

- 7.1 Europe Epoxy-based Liquid Shim by Country
- 7.1.1 Europe Epoxy-based Liquid Shim Sales by Country (2018-2023)
- 7.1.2 Europe Epoxy-based Liquid Shim Revenue by Country (2018-2023)
- 7.2 Europe Epoxy-based Liquid Shim Sales by Type
- 7.3 Europe Epoxy-based Liquid Shim Sales by Application
- 7.4 Germany
- 7.5 France
- 7.6 UK
- 7.7 Italy
- 7.8 Russia



8 MIDDLE EAST & AFRICA

- 8.1 Middle East & Africa Epoxy-based Liquid Shim by Country
 - 8.1.1 Middle East & Africa Epoxy-based Liquid Shim Sales by Country (2018-2023)
 - 8.1.2 Middle East & Africa Epoxy-based Liquid Shim Revenue by Country (2018-2023)
- 8.2 Middle East & Africa Epoxy-based Liquid Shim Sales by Type
- 8.3 Middle East & Africa Epoxy-based Liquid Shim Sales by Application
- 8.4 Egypt
- 8.5 South Africa
- 8.6 Israel
- 8.7 Turkey
- 8.8 GCC Countries

9 MARKET DRIVERS, CHALLENGES AND TRENDS

- 9.1 Market Drivers & Growth Opportunities
- 9.2 Market Challenges & Risks
- 9.3 Industry Trends

10 MANUFACTURING COST STRUCTURE ANALYSIS

- 10.1 Raw Material and Suppliers
- 10.2 Manufacturing Cost Structure Analysis of Epoxy-based Liquid Shim
- 10.3 Manufacturing Process Analysis of Epoxy-based Liquid Shim
- 10.4 Industry Chain Structure of Epoxy-based Liquid Shim

11 MARKETING, DISTRIBUTORS AND CUSTOMER

- 11.1 Sales Channel
 - 11.1.1 Direct Channels
 - 11.1.2 Indirect Channels
- 11.2 Epoxy-based Liquid Shim Distributors
- 11.3 Epoxy-based Liquid Shim Customer

12 WORLD FORECAST REVIEW FOR EPOXY-BASED LIQUID SHIM BY GEOGRAPHIC REGION

12.1 Global Epoxy-based Liquid Shim Market Size Forecast by Region



- 12.1.1 Global Epoxy-based Liquid Shim Forecast by Region (2024-2029)
- 12.1.2 Global Epoxy-based Liquid Shim Annual Revenue Forecast by Region (2024-2029)
- 12.2 Americas Forecast by Country
- 12.3 APAC Forecast by Region
- 12.4 Europe Forecast by Country
- 12.5 Middle East & Africa Forecast by Country
- 12.6 Global Epoxy-based Liquid Shim Forecast by Type
- 12.7 Global Epoxy-based Liquid Shim Forecast by Application

13 KEY PLAYERS ANALYSIS

- 13.1 3M
 - 13.1.1 3M Company Information
 - 13.1.2 3M Epoxy-based Liquid Shim Product Portfolios and Specifications
- 13.1.3 3M Epoxy-based Liquid Shim Sales, Revenue, Price and Gross Margin (2018-2023)
 - 13.1.4 3M Main Business Overview
 - 13.1.5 3M Latest Developments
- 13.2 Kohesi Bond
 - 13.2.1 Kohesi Bond Company Information
 - 13.2.2 Kohesi Bond Epoxy-based Liquid Shim Product Portfolios and Specifications
- 13.2.3 Kohesi Bond Epoxy-based Liquid Shim Sales, Revenue, Price and Gross Margin (2018-2023)
 - 13.2.4 Kohesi Bond Main Business Overview
 - 13.2.5 Kohesi Bond Latest Developments
- 13.3 Henkel
 - 13.3.1 Henkel Company Information
 - 13.3.2 Henkel Epoxy-based Liquid Shim Product Portfolios and Specifications
- 13.3.3 Henkel Epoxy-based Liquid Shim Sales, Revenue, Price and Gross Margin (2018-2023)
 - 13.3.4 Henkel Main Business Overview
 - 13.3.5 Henkel Latest Developments
- 13.4 Momentive Performance Materials
 - 13.4.1 Momentive Performance Materials Company Information
- 13.4.2 Momentive Performance Materials Epoxy-based Liquid Shim Product Portfolios and Specifications
- 13.4.3 Momentive Performance Materials Epoxy-based Liquid Shim Sales, Revenue, Price and Gross Margin (2018-2023)



- 13.4.4 Momentive Performance Materials Main Business Overview
- 13.4.5 Momentive Performance Materials Latest Developments
- 13.5 Master Bond
 - 13.5.1 Master Bond Company Information
 - 13.5.2 Master Bond Epoxy-based Liquid Shim Product Portfolios and Specifications
- 13.5.3 Master Bond Epoxy-based Liquid Shim Sales, Revenue, Price and Gross Margin (2018-2023)
 - 13.5.4 Master Bond Main Business Overview
 - 13.5.5 Master Bond Latest Developments
- 13.6 Bolton Adhesives
- 13.6.1 Bolton Adhesives Company Information
- 13.6.2 Bolton Adhesives Epoxy-based Liquid Shim Product Portfolios and Specifications
- 13.6.3 Bolton Adhesives Epoxy-based Liquid Shim Sales, Revenue, Price and Gross Margin (2018-2023)
 - 13.6.4 Bolton Adhesives Main Business Overview
 - 13.6.5 Bolton Adhesives Latest Developments
- 13.7 Socomore
 - 13.7.1 Socomore Company Information
 - 13.7.2 Socomore Epoxy-based Liquid Shim Product Portfolios and Specifications
- 13.7.3 Socomore Epoxy-based Liquid Shim Sales, Revenue, Price and Gross Margin (2018-2023)
 - 13.7.4 Socomore Main Business Overview
 - 13.7.5 Socomore Latest Developments
- 13.8 Solvay
 - 13.8.1 Solvay Company Information
 - 13.8.2 Solvay Epoxy-based Liquid Shim Product Portfolios and Specifications
- 13.8.3 Solvay Epoxy-based Liquid Shim Sales, Revenue, Price and Gross Margin (2018-2023)
 - 13.8.4 Solvay Main Business Overview
 - 13.8.5 Solvay Latest Developments
- 13.9 Hexcel
 - 13.9.1 Hexcel Company Information
 - 13.9.2 Hexcel Epoxy-based Liquid Shim Product Portfolios and Specifications
- 13.9.3 Hexcel Epoxy-based Liquid Shim Sales, Revenue, Price and Gross Margin (2018-2023)
 - 13.9.4 Hexcel Main Business Overview
 - 13.9.5 Hexcel Latest Developments
- 13.10 ThreeBond



- 13.10.1 ThreeBond Company Information
- 13.10.2 ThreeBond Epoxy-based Liquid Shim Product Portfolios and Specifications
- 13.10.3 ThreeBond Epoxy-based Liquid Shim Sales, Revenue, Price and Gross Margin (2018-2023)
 - 13.10.4 ThreeBond Main Business Overview
 - 13.10.5 ThreeBond Latest Developments
- 13.11 Huntsman
 - 13.11.1 Huntsman Company Information
 - 13.11.2 Huntsman Epoxy-based Liquid Shim Product Portfolios and Specifications
- 13.11.3 Huntsman Epoxy-based Liquid Shim Sales, Revenue, Price and Gross Margin (2018-2023)
 - 13.11.4 Huntsman Main Business Overview
 - 13.11.5 Huntsman Latest Developments
- 13.12 Repa Tech
 - 13.12.1 Repa Tech Company Information
 - 13.12.2 Repa Tech Epoxy-based Liquid Shim Product Portfolios and Specifications
- 13.12.3 Repa Tech Epoxy-based Liquid Shim Sales, Revenue, Price and Gross Margin (2018-2023)
 - 13.12.4 Repa Tech Main Business Overview
 - 13.12.5 Repa Tech Latest Developments
- 13.13 DIAMANT Metallplastic
 - 13.13.1 DIAMANT Metallplastic Company Information
- 13.13.2 DIAMANT Metallplastic Epoxy-based Liquid Shim Product Portfolios and Specifications
- 13.13.3 DIAMANT Metallplastic Epoxy-based Liquid Shim Sales, Revenue, Price and Gross Margin (2018-2023)
 - 13.13.4 DIAMANT Metallplastic Main Business Overview
 - 13.13.5 DIAMANT Metallplastic Latest Developments
- 13.14 Bentley Advanced Materials
 - 13.14.1 Bentley Advanced Materials Company Information
- 13.14.2 Bentley Advanced Materials Epoxy-based Liquid Shim Product Portfolios and Specifications
- 13.14.3 Bentley Advanced Materials Epoxy-based Liquid Shim Sales, Revenue, Price and Gross Margin (2018-2023)
 - 13.14.4 Bentley Advanced Materials Main Business Overview
 - 13.14.5 Bentley Advanced Materials Latest Developments
- 13.15 Den Braven
 - 13.15.1 Den Braven Company Information
- 13.15.2 Den Braven Epoxy-based Liquid Shim Product Portfolios and Specifications



- 13.15.3 Den Braven Epoxy-based Liquid Shim Sales, Revenue, Price and Gross Margin (2018-2023)
 - 13.15.4 Den Braven Main Business Overview
 - 13.15.5 Den Braven Latest Developments
- 13.16 ISOCELL GmbH
 - 13.16.1 ISOCELL GmbH Company Information
- 13.16.2 ISOCELL GmbH Epoxy-based Liquid Shim Product Portfolios and Specifications
- 13.16.3 ISOCELL GmbH Epoxy-based Liquid Shim Sales, Revenue, Price and Gross Margin (2018-2023)
 - 13.16.4 ISOCELL GmbH Main Business Overview
 - 13.16.5 ISOCELL GmbH Latest Developments
- 13.17 ISO-Chemie
 - 13.17.1 ISO-Chemie Company Information
- 13.17.2 ISO-Chemie Epoxy-based Liquid Shim Product Portfolios and Specifications
- 13.17.3 ISO-Chemie Epoxy-based Liquid Shim Sales, Revenue, Price and Gross Margin (2018-2023)
 - 13.17.4 ISO-Chemie Main Business Overview
 - 13.17.5 ISO-Chemie Latest Developments
- 13.18 Pro Clima
 - 13.18.1 Pro Clima Company Information
 - 13.18.2 Pro Clima Epoxy-based Liquid Shim Product Portfolios and Specifications
- 13.18.3 Pro Clima Epoxy-based Liquid Shim Sales, Revenue, Price and Gross Margin (2018-2023)
 - 13.18.4 Pro Clima Main Business Overview
 - 13.18.5 Pro Clima Latest Developments

14 RESEARCH FINDINGS AND CONCLUSION



List Of Tables

LIST OF TABLES

- Table 1. Epoxy-based Liquid Shim Annual Sales CAGR by Geographic Region (2018, 2022 & 2029) & (\$ millions)
- Table 2. Epoxy-based Liquid Shim Annual Sales CAGR by Country/Region (2018, 2022 & 2029) & (\$ millions)
- Table 3. Major Players of Cold Cure
- Table 4. Major Players of Heat Cure
- Table 5. Global Epoxy-based Liquid Shim Sales by Type (2018-2023) & (Tons)
- Table 6. Global Epoxy-based Liquid Shim Sales Market Share by Type (2018-2023)
- Table 7. Global Epoxy-based Liquid Shim Revenue by Type (2018-2023) & (\$ million)
- Table 8. Global Epoxy-based Liquid Shim Revenue Market Share by Type (2018-2023)
- Table 9. Global Epoxy-based Liquid Shim Sale Price by Type (2018-2023) & (US\$/Ton)
- Table 10. Global Epoxy-based Liquid Shim Sales by Application (2018-2023) & (Tons)
- Table 11. Global Epoxy-based Liquid Shim Sales Market Share by Application (2018-2023)
- Table 12. Global Epoxy-based Liquid Shim Revenue by Application (2018-2023)
- Table 13. Global Epoxy-based Liquid Shim Revenue Market Share by Application (2018-2023)
- Table 14. Global Epoxy-based Liquid Shim Sale Price by Application (2018-2023) & (US\$/Ton)
- Table 15. Global Epoxy-based Liquid Shim Sales by Company (2018-2023) & (Tons)
- Table 16. Global Epoxy-based Liquid Shim Sales Market Share by Company (2018-2023)
- Table 17. Global Epoxy-based Liquid Shim Revenue by Company (2018-2023) (\$ Millions)
- Table 18. Global Epoxy-based Liquid Shim Revenue Market Share by Company (2018-2023)
- Table 19. Global Epoxy-based Liquid Shim Sale Price by Company (2018-2023) & (US\$/Ton)
- Table 20. Key Manufacturers Epoxy-based Liquid Shim Producing Area Distribution and Sales Area
- Table 21. Players Epoxy-based Liquid Shim Products Offered
- Table 22. Epoxy-based Liquid Shim Concentration Ratio (CR3, CR5 and CR10) & (2018-2023)
- Table 23. New Products and Potential Entrants
- Table 24. Mergers & Acquisitions, Expansion



- Table 25. Global Epoxy-based Liquid Shim Sales by Geographic Region (2018-2023) & (Tons)
- Table 26. Global Epoxy-based Liquid Shim Sales Market Share Geographic Region (2018-2023)
- Table 27. Global Epoxy-based Liquid Shim Revenue by Geographic Region (2018-2023) & (\$ millions)
- Table 28. Global Epoxy-based Liquid Shim Revenue Market Share by Geographic Region (2018-2023)
- Table 29. Global Epoxy-based Liquid Shim Sales by Country/Region (2018-2023) & (Tons)
- Table 30. Global Epoxy-based Liquid Shim Sales Market Share by Country/Region (2018-2023)
- Table 31. Global Epoxy-based Liquid Shim Revenue by Country/Region (2018-2023) & (\$ millions)
- Table 32. Global Epoxy-based Liquid Shim Revenue Market Share by Country/Region (2018-2023)
- Table 33. Americas Epoxy-based Liquid Shim Sales by Country (2018-2023) & (Tons)
- Table 34. Americas Epoxy-based Liquid Shim Sales Market Share by Country (2018-2023)
- Table 35. Americas Epoxy-based Liquid Shim Revenue by Country (2018-2023) & (\$ Millions)
- Table 36. Americas Epoxy-based Liquid Shim Revenue Market Share by Country (2018-2023)
- Table 37. Americas Epoxy-based Liquid Shim Sales by Type (2018-2023) & (Tons)
- Table 38. Americas Epoxy-based Liquid Shim Sales by Application (2018-2023) & (Tons)
- Table 39. APAC Epoxy-based Liquid Shim Sales by Region (2018-2023) & (Tons)
- Table 40. APAC Epoxy-based Liquid Shim Sales Market Share by Region (2018-2023)
- Table 41. APAC Epoxy-based Liquid Shim Revenue by Region (2018-2023) & (\$ Millions)
- Table 42. APAC Epoxy-based Liquid Shim Revenue Market Share by Region (2018-2023)
- Table 43. APAC Epoxy-based Liquid Shim Sales by Type (2018-2023) & (Tons)
- Table 44. APAC Epoxy-based Liquid Shim Sales by Application (2018-2023) & (Tons)
- Table 45. Europe Epoxy-based Liquid Shim Sales by Country (2018-2023) & (Tons)
- Table 46. Europe Epoxy-based Liquid Shim Sales Market Share by Country (2018-2023)
- Table 47. Europe Epoxy-based Liquid Shim Revenue by Country (2018-2023) & (\$ Millions)



- Table 48. Europe Epoxy-based Liquid Shim Revenue Market Share by Country (2018-2023)
- Table 49. Europe Epoxy-based Liquid Shim Sales by Type (2018-2023) & (Tons)
- Table 50. Europe Epoxy-based Liquid Shim Sales by Application (2018-2023) & (Tons)
- Table 51. Middle East & Africa Epoxy-based Liquid Shim Sales by Country (2018-2023) & (Tons)
- Table 52. Middle East & Africa Epoxy-based Liquid Shim Sales Market Share by Country (2018-2023)
- Table 53. Middle East & Africa Epoxy-based Liquid Shim Revenue by Country (2018-2023) & (\$ Millions)
- Table 54. Middle East & Africa Epoxy-based Liquid Shim Revenue Market Share by Country (2018-2023)
- Table 55. Middle East & Africa Epoxy-based Liquid Shim Sales by Type (2018-2023) & (Tons)
- Table 56. Middle East & Africa Epoxy-based Liquid Shim Sales by Application (2018-2023) & (Tons)
- Table 57. Key Market Drivers & Growth Opportunities of Epoxy-based Liquid Shim
- Table 58. Key Market Challenges & Risks of Epoxy-based Liquid Shim
- Table 59. Key Industry Trends of Epoxy-based Liquid Shim
- Table 60. Epoxy-based Liquid Shim Raw Material
- Table 61. Key Suppliers of Raw Materials
- Table 62. Epoxy-based Liquid Shim Distributors List
- Table 63. Epoxy-based Liquid Shim Customer List
- Table 64. Global Epoxy-based Liquid Shim Sales Forecast by Region (2024-2029) & (Tons)
- Table 65. Global Epoxy-based Liquid Shim Revenue Forecast by Region (2024-2029) & (\$ millions)
- Table 66. Americas Epoxy-based Liquid Shim Sales Forecast by Country (2024-2029) & (Tons)
- Table 67. Americas Epoxy-based Liquid Shim Revenue Forecast by Country (2024-2029) & (\$ millions)
- Table 68. APAC Epoxy-based Liquid Shim Sales Forecast by Region (2024-2029) & (Tons)
- Table 69. APAC Epoxy-based Liquid Shim Revenue Forecast by Region (2024-2029) & (\$ millions)
- Table 70. Europe Epoxy-based Liquid Shim Sales Forecast by Country (2024-2029) & (Tons)
- Table 71. Europe Epoxy-based Liquid Shim Revenue Forecast by Country (2024-2029) & (\$ millions)



Table 72. Middle East & Africa Epoxy-based Liquid Shim Sales Forecast by Country (2024-2029) & (Tons)

Table 73. Middle East & Africa Epoxy-based Liquid Shim Revenue Forecast by Country (2024-2029) & (\$ millions)

Table 74. Global Epoxy-based Liquid Shim Sales Forecast by Type (2024-2029) & (Tons)

Table 75. Global Epoxy-based Liquid Shim Revenue Forecast by Type (2024-2029) & (\$ Millions)

Table 76. Global Epoxy-based Liquid Shim Sales Forecast by Application (2024-2029) & (Tons)

Table 77. Global Epoxy-based Liquid Shim Revenue Forecast by Application (2024-2029) & (\$ Millions)

Table 78. 3M Basic Information, Epoxy-based Liquid Shim Manufacturing Base, Sales Area and Its Competitors

Table 79. 3M Epoxy-based Liquid Shim Product Portfolios and Specifications

Table 80. 3M Epoxy-based Liquid Shim Sales (Tons), Revenue (\$ Million), Price (US\$/Ton) and Gross Margin (2018-2023)

Table 81. 3M Main Business

Table 82. 3M Latest Developments

Table 83. Kohesi Bond Basic Information, Epoxy-based Liquid Shim Manufacturing Base, Sales Area and Its Competitors

Table 84. Kohesi Bond Epoxy-based Liquid Shim Product Portfolios and Specifications

Table 85. Kohesi Bond Epoxy-based Liquid Shim Sales (Tons), Revenue (\$ Million),

Price (US\$/Ton) and Gross Margin (2018-2023)

Table 86. Kohesi Bond Main Business

Table 87. Kohesi Bond Latest Developments

Table 88. Henkel Basic Information, Epoxy-based Liquid Shim Manufacturing Base,

Sales Area and Its Competitors

Table 89. Henkel Epoxy-based Liquid Shim Product Portfolios and Specifications

Table 90. Henkel Epoxy-based Liquid Shim Sales (Tons), Revenue (\$ Million), Price (US\$/Ton) and Gross Margin (2018-2023)

Table 91. Henkel Main Business

Table 92. Henkel Latest Developments

Table 93. Momentive Performance Materials Basic Information, Epoxy-based Liquid Shim Manufacturing Base, Sales Area and Its Competitors

Table 94. Momentive Performance Materials Epoxy-based Liquid Shim Product Portfolios and Specifications

Table 95. Momentive Performance Materials Epoxy-based Liquid Shim Sales (Tons), Revenue (\$ Million), Price (US\$/Ton) and Gross Margin (2018-2023)



Table 96. Momentive Performance Materials Main Business

Table 97. Momentive Performance Materials Latest Developments

Table 98. Master Bond Basic Information, Epoxy-based Liquid Shim Manufacturing

Base, Sales Area and Its Competitors

Table 99. Master Bond Epoxy-based Liquid Shim Product Portfolios and Specifications

Table 100. Master Bond Epoxy-based Liquid Shim Sales (Tons), Revenue (\$ Million),

Price (US\$/Ton) and Gross Margin (2018-2023)

Table 101. Master Bond Main Business

Table 102. Master Bond Latest Developments

Table 103. Bolton Adhesives Basic Information, Epoxy-based Liquid Shim

Manufacturing Base, Sales Area and Its Competitors

Table 104. Bolton Adhesives Epoxy-based Liquid Shim Product Portfolios and Specifications

Table 105. Bolton Adhesives Epoxy-based Liquid Shim Sales (Tons), Revenue (\$

Million), Price (US\$/Ton) and Gross Margin (2018-2023)

Table 106. Bolton Adhesives Main Business

Table 107. Bolton Adhesives Latest Developments

Table 108. Socomore Basic Information, Epoxy-based Liquid Shim Manufacturing Base,

Sales Area and Its Competitors

Table 109. Socomore Epoxy-based Liquid Shim Product Portfolios and Specifications

Table 110. Socomore Epoxy-based Liquid Shim Sales (Tons), Revenue (\$ Million),

Price (US\$/Ton) and Gross Margin (2018-2023)

Table 111. Socomore Main Business

Table 112. Socomore Latest Developments

Table 113. Solvay Basic Information, Epoxy-based Liquid Shim Manufacturing Base,

Sales Area and Its Competitors

Table 114. Solvay Epoxy-based Liquid Shim Product Portfolios and Specifications

Table 115. Solvay Epoxy-based Liquid Shim Sales (Tons), Revenue (\$ Million), Price

(US\$/Ton) and Gross Margin (2018-2023)

Table 116. Solvay Main Business

Table 117. Solvay Latest Developments

Table 118. Hexcel Basic Information, Epoxy-based Liquid Shim Manufacturing Base,

Sales Area and Its Competitors

Table 119. Hexcel Epoxy-based Liquid Shim Product Portfolios and Specifications

Table 120. Hexcel Epoxy-based Liquid Shim Sales (Tons), Revenue (\$ Million), Price

(US\$/Ton) and Gross Margin (2018-2023)

Table 121. Hexcel Main Business

Table 122. Hexcel Latest Developments

Table 123. ThreeBond Basic Information, Epoxy-based Liquid Shim Manufacturing



Base, Sales Area and Its Competitors

Table 124. ThreeBond Epoxy-based Liquid Shim Product Portfolios and Specifications

Table 125. ThreeBond Epoxy-based Liquid Shim Sales (Tons), Revenue (\$ Million),

Price (US\$/Ton) and Gross Margin (2018-2023)

Table 126. ThreeBond Main Business

Table 127. ThreeBond Latest Developments

Table 128. Huntsman Basic Information, Epoxy-based Liquid Shim Manufacturing Base,

Sales Area and Its Competitors

Table 129. Huntsman Epoxy-based Liquid Shim Product Portfolios and Specifications

Table 130. Huntsman Epoxy-based Liquid Shim Sales (Tons), Revenue (\$ Million),

Price (US\$/Ton) and Gross Margin (2018-2023)

Table 131. Huntsman Main Business

Table 132. Huntsman Latest Developments

Table 133. Repa Tech Basic Information, Epoxy-based Liquid Shim Manufacturing

Base, Sales Area and Its Competitors

Table 134. Repa Tech Epoxy-based Liquid Shim Product Portfolios and Specifications

Table 135. Repa Tech Epoxy-based Liquid Shim Sales (Tons), Revenue (\$ Million),

Price (US\$/Ton) and Gross Margin (2018-2023)

Table 136. Repa Tech Main Business

Table 137. Repa Tech Latest Developments

Table 138. DIAMANT Metallplastic Basic Information, Epoxy-based Liquid Shim

Manufacturing Base, Sales Area and Its Competitors

Table 139. DIAMANT Metallplastic Epoxy-based Liquid Shim Product Portfolios and Specifications

Table 140. DIAMANT Metallplastic Epoxy-based Liquid Shim Sales (Tons), Revenue (\$

Million), Price (US\$/Ton) and Gross Margin (2018-2023)

Table 141. DIAMANT Metallplastic Main Business

Table 142. DIAMANT Metallplastic Latest Developments

Table 143. Bentley Advanced Materials Basic Information, Epoxy-based Liquid Shim

Manufacturing Base, Sales Area and Its Competitors

Table 144. Bentley Advanced Materials Epoxy-based Liquid Shim Product Portfolios

and Specifications

Table 145. Bentley Advanced Materials Epoxy-based Liquid Shim Sales (Tons),

Revenue (\$ Million), Price (US\$/Ton) and Gross Margin (2018-2023)

Table 146. Bentley Advanced Materials Main Business

Table 147. Bentley Advanced Materials Latest Developments

Table 148. Den Braven Basic Information, Epoxy-based Liquid Shim Manufacturing

Base, Sales Area and Its Competitors

Table 149. Den Braven Epoxy-based Liquid Shim Product Portfolios and Specifications



Table 150. Den Braven Epoxy-based Liquid Shim Sales (Tons), Revenue (\$ Million),

Price (US\$/Ton) and Gross Margin (2018-2023)

Table 151. Den Braven Main Business

Table 152. Den Braven Latest Developments

Table 153. ISOCELL GmbH Basic Information, Epoxy-based Liquid Shim Manufacturing

Base, Sales Area and Its Competitors

Table 154. ISOCELL GmbH Epoxy-based Liquid Shim Product Portfolios and

Specifications

Table 155. ISOCELL GmbH Epoxy-based Liquid Shim Sales (Tons), Revenue (\$

Million), Price (US\$/Ton) and Gross Margin (2018-2023)

Table 156. ISOCELL GmbH Main Business

Table 157. ISOCELL GmbH Latest Developments

Table 158. ISO-Chemie Basic Information, Epoxy-based Liquid Shim Manufacturing

Base, Sales Area and Its Competitors

Table 159. ISO-Chemie Epoxy-based Liquid Shim Product Portfolios and Specifications

Table 160. ISO-Chemie Epoxy-based Liquid Shim Sales (Tons), Revenue (\$ Million),

Price (US\$/Ton) and Gross Margin (2018-2023)

Table 161. ISO-Chemie Main Business

Table 162. ISO-Chemie Latest Developments

Table 163. Pro Clima Basic Information, Epoxy-based Liquid Shim Manufacturing Base,

Sales Area and Its Competitors

Table 164. Pro Clima Epoxy-based Liquid Shim Product Portfolios and Specifications

Table 165. Pro Clima Epoxy-based Liquid Shim Sales (Tons), Revenue (\$ Million), Price

(US\$/Ton) and Gross Margin (2018-2023)

Table 166. Pro Clima Main Business

Table 167. Pro Clima Latest Developments



List Of Figures

LIST OF FIGURES

- Figure 1. Picture of Epoxy-based Liquid Shim
- Figure 2. Epoxy-based Liquid Shim Report Years Considered
- Figure 3. Research Objectives
- Figure 4. Research Methodology
- Figure 5. Research Process and Data Source
- Figure 6. Global Epoxy-based Liquid Shim Sales Growth Rate 2018-2029 (Tons)
- Figure 7. Global Epoxy-based Liquid Shim Revenue Growth Rate 2018-2029 (\$ Millions)
- Figure 8. Epoxy-based Liquid Shim Sales by Region (2018, 2022 & 2029) & (\$ Millions)
- Figure 9. Product Picture of Cold Cure
- Figure 10. Product Picture of Heat Cure
- Figure 11. Global Epoxy-based Liquid Shim Sales Market Share by Type in 2022
- Figure 12. Global Epoxy-based Liquid Shim Revenue Market Share by Type (2018-2023)
- Figure 13. Epoxy-based Liquid Shim Consumed in Military Aviation
- Figure 14. Global Epoxy-based Liquid Shim Market: Military Aviation (2018-2023) & (Tons)
- Figure 15. Epoxy-based Liquid Shim Consumed in Civil Aviation
- Figure 16. Global Epoxy-based Liquid Shim Market: Civil Aviation (2018-2023) & (Tons)
- Figure 17. Epoxy-based Liquid Shim Consumed in Others
- Figure 18. Global Epoxy-based Liquid Shim Market: Others (2018-2023) & (Tons)
- Figure 19. Global Epoxy-based Liquid Shim Sales Market Share by Application (2022)
- Figure 20. Global Epoxy-based Liquid Shim Revenue Market Share by Application in 2022
- Figure 21. Epoxy-based Liquid Shim Sales Market by Company in 2022 (Tons)
- Figure 22. Global Epoxy-based Liquid Shim Sales Market Share by Company in 2022
- Figure 23. Epoxy-based Liquid Shim Revenue Market by Company in 2022 (\$ Million)
- Figure 24. Global Epoxy-based Liquid Shim Revenue Market Share by Company in 2022
- Figure 25. Global Epoxy-based Liquid Shim Sales Market Share by Geographic Region (2018-2023)
- Figure 26. Global Epoxy-based Liquid Shim Revenue Market Share by Geographic Region in 2022
- Figure 27. Americas Epoxy-based Liquid Shim Sales 2018-2023 (Tons)
- Figure 28. Americas Epoxy-based Liquid Shim Revenue 2018-2023 (\$ Millions)



- Figure 29. APAC Epoxy-based Liquid Shim Sales 2018-2023 (Tons)
- Figure 30. APAC Epoxy-based Liquid Shim Revenue 2018-2023 (\$ Millions)
- Figure 31. Europe Epoxy-based Liquid Shim Sales 2018-2023 (Tons)
- Figure 32. Europe Epoxy-based Liquid Shim Revenue 2018-2023 (\$ Millions)
- Figure 33. Middle East & Africa Epoxy-based Liquid Shim Sales 2018-2023 (Tons)
- Figure 34. Middle East & Africa Epoxy-based Liquid Shim Revenue 2018-2023 (\$ Millions)
- Figure 35. Americas Epoxy-based Liquid Shim Sales Market Share by Country in 2022
- Figure 36. Americas Epoxy-based Liquid Shim Revenue Market Share by Country in 2022
- Figure 37. Americas Epoxy-based Liquid Shim Sales Market Share by Type (2018-2023)
- Figure 38. Americas Epoxy-based Liquid Shim Sales Market Share by Application (2018-2023)
- Figure 39. United States Epoxy-based Liquid Shim Revenue Growth 2018-2023 (\$ Millions)
- Figure 40. Canada Epoxy-based Liquid Shim Revenue Growth 2018-2023 (\$ Millions)
- Figure 41. Mexico Epoxy-based Liquid Shim Revenue Growth 2018-2023 (\$ Millions)
- Figure 42. Brazil Epoxy-based Liquid Shim Revenue Growth 2018-2023 (\$ Millions)
- Figure 43. APAC Epoxy-based Liquid Shim Sales Market Share by Region in 2022
- Figure 44. APAC Epoxy-based Liquid Shim Revenue Market Share by Regions in 2022.
- Figure 45. APAC Epoxy-based Liquid Shim Sales Market Share by Type (2018-2023)
- Figure 46. APAC Epoxy-based Liquid Shim Sales Market Share by Application (2018-2023)
- Figure 47. China Epoxy-based Liquid Shim Revenue Growth 2018-2023 (\$ Millions)
- Figure 48. Japan Epoxy-based Liquid Shim Revenue Growth 2018-2023 (\$ Millions)
- Figure 49. South Korea Epoxy-based Liquid Shim Revenue Growth 2018-2023 (\$ Millions)
- Figure 50. Southeast Asia Epoxy-based Liquid Shim Revenue Growth 2018-2023 (\$ Millions)
- Figure 51. India Epoxy-based Liquid Shim Revenue Growth 2018-2023 (\$ Millions)
- Figure 52. Australia Epoxy-based Liquid Shim Revenue Growth 2018-2023 (\$ Millions)
- Figure 53. China Taiwan Epoxy-based Liquid Shim Revenue Growth 2018-2023 (\$ Millions)
- Figure 54. Europe Epoxy-based Liquid Shim Sales Market Share by Country in 2022
- Figure 55. Europe Epoxy-based Liquid Shim Revenue Market Share by Country in 2022
- Figure 56. Europe Epoxy-based Liquid Shim Sales Market Share by Type (2018-2023)
- Figure 57. Europe Epoxy-based Liquid Shim Sales Market Share by Application (2018-2023)



- Figure 58. Germany Epoxy-based Liquid Shim Revenue Growth 2018-2023 (\$ Millions)
- Figure 59. France Epoxy-based Liquid Shim Revenue Growth 2018-2023 (\$ Millions)
- Figure 60. UK Epoxy-based Liquid Shim Revenue Growth 2018-2023 (\$ Millions)
- Figure 61. Italy Epoxy-based Liquid Shim Revenue Growth 2018-2023 (\$ Millions)
- Figure 62. Russia Epoxy-based Liquid Shim Revenue Growth 2018-2023 (\$ Millions)
- Figure 63. Middle East & Africa Epoxy-based Liquid Shim Sales Market Share by Country in 2022
- Figure 64. Middle East & Africa Epoxy-based Liquid Shim Revenue Market Share by Country in 2022
- Figure 65. Middle East & Africa Epoxy-based Liquid Shim Sales Market Share by Type (2018-2023)
- Figure 66. Middle East & Africa Epoxy-based Liquid Shim Sales Market Share by Application (2018-2023)
- Figure 67. Egypt Epoxy-based Liquid Shim Revenue Growth 2018-2023 (\$ Millions)
- Figure 68. South Africa Epoxy-based Liquid Shim Revenue Growth 2018-2023 (\$ Millions)
- Figure 69. Israel Epoxy-based Liquid Shim Revenue Growth 2018-2023 (\$ Millions)
- Figure 70. Turkey Epoxy-based Liquid Shim Revenue Growth 2018-2023 (\$ Millions)
- Figure 71. GCC Country Epoxy-based Liquid Shim Revenue Growth 2018-2023 (\$ Millions)
- Figure 72. Manufacturing Cost Structure Analysis of Epoxy-based Liquid Shim in 2022
- Figure 73. Manufacturing Process Analysis of Epoxy-based Liquid Shim
- Figure 74. Industry Chain Structure of Epoxy-based Liquid Shim
- Figure 75. Channels of Distribution
- Figure 76. Global Epoxy-based Liquid Shim Sales Market Forecast by Region (2024-2029)
- Figure 77. Global Epoxy-based Liquid Shim Revenue Market Share Forecast by Region (2024-2029)
- Figure 78. Global Epoxy-based Liquid Shim Sales Market Share Forecast by Type (2024-2029)
- Figure 79. Global Epoxy-based Liquid Shim Revenue Market Share Forecast by Type (2024-2029)
- Figure 80. Global Epoxy-based Liquid Shim Sales Market Share Forecast by Application (2024-2029)
- Figure 81. Global Epoxy-based Liquid Shim Revenue Market Share Forecast by Application (2024-2029)



I would like to order

Product name: Global Epoxy-based Liquid Shim Market Growth 2023-2029

Product link: https://marketpublishers.com/r/GCA15F40E3E6EN.html

Price: US\$ 3,660.00 (Single User License / Electronic Delivery)

If you want to order Corporate License or Hard Copy, please, contact our Customer

Service:

info@marketpublishers.com

Payment

To pay by Credit Card (Visa, MasterCard, American Express, PayPal), please, click button on product page https://marketpublishers.com/r/GCA15F40E3E6EN.html

To pay by Wire Transfer, please, fill in your contact details in the form below:

First name:	
Last name:	
Email:	
Company:	
Address:	
City:	
Zip code:	
Country:	
Tel:	
Fax:	
Your message:	
	**All fields are required
	Custumer signature

Please, note that by ordering from marketpublishers.com you are agreeing to our Terms & Conditions at https://marketpublishers.com/docs/terms.html

To place an order via fax simply print this form, fill in the information below and fax the completed form to +44 20 7900 3970