

# Global Epidural Anesthesia Needles Market Growth 2024-2030

https://marketpublishers.com/r/G462BAE04D3BEN.html

Date: September 2024

Pages: 100

Price: US\$ 3,660.00 (Single User License)

ID: G462BAE04D3BEN

#### **Abstracts**

The report requires updating with new data and is sent in 48 hours after order is placed.

According to our LPI (LP Information) latest study, the global Epidural Anesthesia Needles market size was valued at US\$ million in 2023. With growing demand in downstream market, the Epidural Anesthesia Needles is forecast to a readjusted size of US\$ million by 2030 with a CAGR of % during review period.

The research report highlights the growth potential of the global Epidural Anesthesia Needles market. Epidural Anesthesia Needles are expected to show stable growth in the future market. However, product differentiation, reducing costs, and supply chain optimization remain crucial for the widespread adoption of Epidural Anesthesia Needles. Market players need to invest in research and development, forge strategic partnerships, and align their offerings with evolving consumer preferences to capitalize on the immense opportunities presented by the Epidural Anesthesia Needles market.

A needle that injects a local anaesthetic into the epidural cavity to block the spinal nerve root and temporarily paralyze the area it innervates.

#### Key Features:

The report on Epidural Anesthesia Needles market reflects various aspects and provide valuable insights into the industry.

Market Size and Growth: The research report provide an overview of the current size and growth of the Epidural Anesthesia Needles market. It may include historical data, market segmentation by Type (e.g., Huber Point Needle, Wave Point Needle), and



regional breakdowns.

Market Drivers and Challenges: The report can identify and analyse the factors driving the growth of the Epidural Anesthesia Needles market, such as government regulations, environmental concerns, technological advancements, and changing consumer preferences. It can also highlight the challenges faced by the industry, including infrastructure limitations, range anxiety, and high upfront costs.

Competitive Landscape: The research report provides analysis of the competitive landscape within the Epidural Anesthesia Needles market. It includes profiles of key players, their market share, strategies, and product offerings. The report can also highlight emerging players and their potential impact on the market.

Technological Developments: The research report can delve into the latest technological developments in the Epidural Anesthesia Needles industry. This include advancements in Epidural Anesthesia Needles technology, Epidural Anesthesia Needles new entrants, Epidural Anesthesia Needles new investment, and other innovations that are shaping the future of Epidural Anesthesia Needles.

Downstream Procumbent Preference: The report can shed light on customer procumbent behaviour and adoption trends in the Epidural Anesthesia Needles market. It includes factors influencing customer 'purchasing decisions, preferences for Epidural Anesthesia Needles product.

Government Policies and Incentives: The research report analyse the impact of government policies and incentives on the Epidural Anesthesia Needles market. This may include an assessment of regulatory frameworks, subsidies, tax incentives, and other measures aimed at promoting Epidural Anesthesia Needles market. The report also evaluates the effectiveness of these policies in driving market growth.

Environmental Impact and Sustainability: The research report assess the environmental impact and sustainability aspects of the Epidural Anesthesia Needles market.

Market Forecasts and Future Outlook: Based on the analysis conducted, the research report provide market forecasts and outlook for the Epidural Anesthesia Needles industry. This includes projections of market size, growth rates, regional trends, and predictions on technological advancements and policy developments.

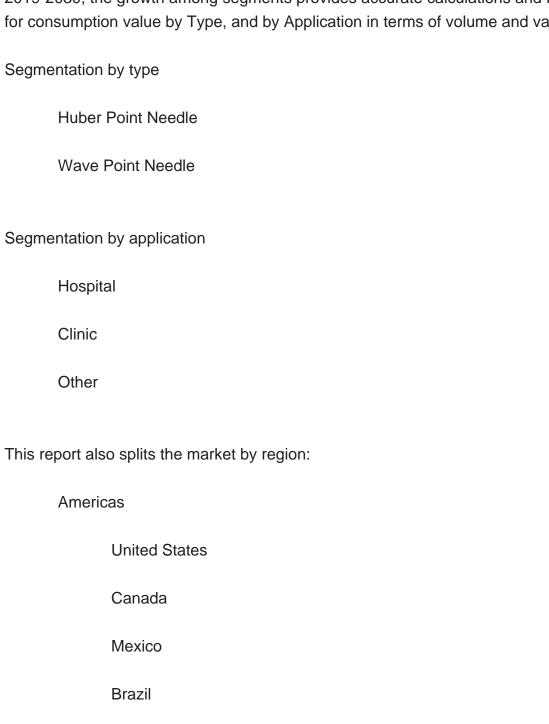
Recommendations and Opportunities: The report conclude with recommendations for



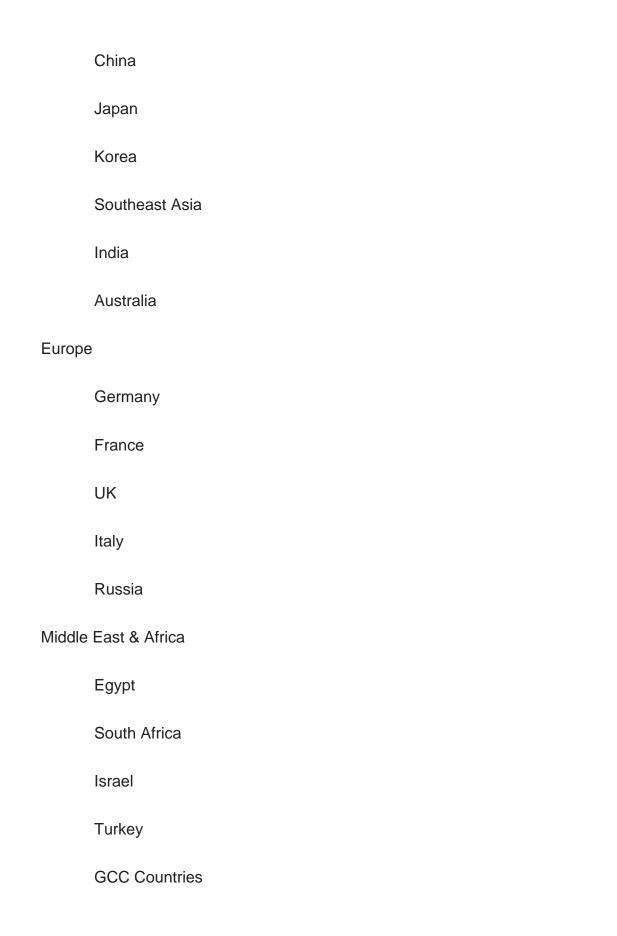
industry stakeholders, policymakers, and investors. It highlights potential opportunities for market players to capitalize on emerging trends, overcome challenges, and contribute to the growth and development of the Epidural Anesthesia Needles market.

#### Market Segmentation:

Epidural Anesthesia Needles market is split by Type and by Application. For the period 2019-2030, the growth among segments provides accurate calculations and forecasts for consumption value by Type, and by Application in terms of volume and value.



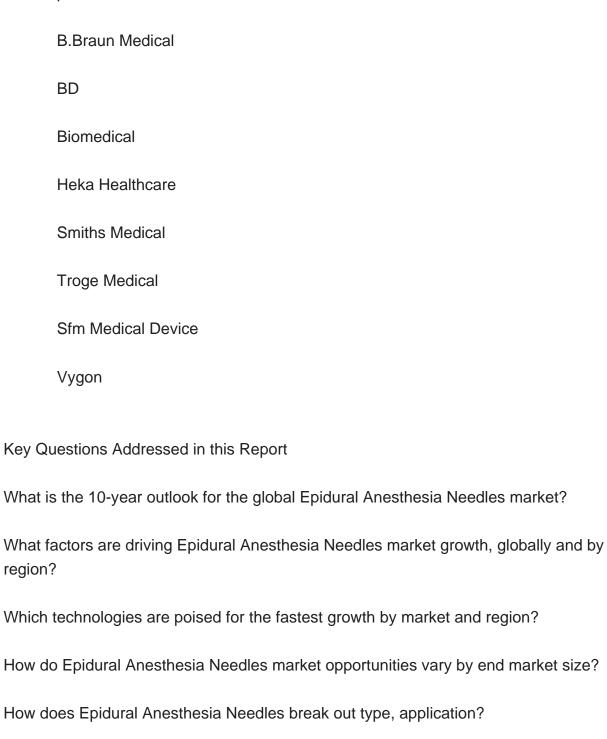




The below companies that are profiled have been selected based on inputs gathered



from primary experts and analyzing the company's coverage, product portfolio, its market penetration.





#### **Contents**

#### 1 SCOPE OF THE REPORT

- 1.1 Market Introduction
- 1.2 Years Considered
- 1.3 Research Objectives
- 1.4 Market Research Methodology
- 1.5 Research Process and Data Source
- 1.6 Economic Indicators
- 1.7 Currency Considered
- 1.8 Market Estimation Caveats

#### 2 EXECUTIVE SUMMARY

- 2.1 World Market Overview
  - 2.1.1 Global Epidural Anesthesia Needles Annual Sales 2019-2030
- 2.1.2 World Current & Future Analysis for Epidural Anesthesia Needles by Geographic Region, 2019, 2023 & 2030
- 2.1.3 World Current & Future Analysis for Epidural Anesthesia Needles by Country/Region, 2019, 2023 & 2030
- 2.2 Epidural Anesthesia Needles Segment by Type
  - 2.2.1 Huber Point Needle
  - 2.2.2 Wave Point Needle
- 2.3 Epidural Anesthesia Needles Sales by Type
  - 2.3.1 Global Epidural Anesthesia Needles Sales Market Share by Type (2019-2024)
- 2.3.2 Global Epidural Anesthesia Needles Revenue and Market Share by Type (2019-2024)
- 2.3.3 Global Epidural Anesthesia Needles Sale Price by Type (2019-2024)
- 2.4 Epidural Anesthesia Needles Segment by Application
  - 2.4.1 Hospital
  - 2.4.2 Clinic
  - 2.4.3 Other
- 2.5 Epidural Anesthesia Needles Sales by Application
- 2.5.1 Global Epidural Anesthesia Needles Sale Market Share by Application (2019-2024)
- 2.5.2 Global Epidural Anesthesia Needles Revenue and Market Share by Application (2019-2024)
- 2.5.3 Global Epidural Anesthesia Needles Sale Price by Application (2019-2024)



#### 3 GLOBAL EPIDURAL ANESTHESIA NEEDLES BY COMPANY

- 3.1 Global Epidural Anesthesia Needles Breakdown Data by Company
  - 3.1.1 Global Epidural Anesthesia Needles Annual Sales by Company (2019-2024)
- 3.1.2 Global Epidural Anesthesia Needles Sales Market Share by Company (2019-2024)
- 3.2 Global Epidural Anesthesia Needles Annual Revenue by Company (2019-2024)
  - 3.2.1 Global Epidural Anesthesia Needles Revenue by Company (2019-2024)
- 3.2.2 Global Epidural Anesthesia Needles Revenue Market Share by Company (2019-2024)
- 3.3 Global Epidural Anesthesia Needles Sale Price by Company
- 3.4 Key Manufacturers Epidural Anesthesia Needles Producing Area Distribution, Sales Area, Product Type
  - 3.4.1 Key Manufacturers Epidural Anesthesia Needles Product Location Distribution
  - 3.4.2 Players Epidural Anesthesia Needles Products Offered
- 3.5 Market Concentration Rate Analysis
  - 3.5.1 Competition Landscape Analysis
  - 3.5.2 Concentration Ratio (CR3, CR5 and CR10) & (2019-2024)
- 3.6 New Products and Potential Entrants
- 3.7 Mergers & Acquisitions, Expansion

# 4 WORLD HISTORIC REVIEW FOR EPIDURAL ANESTHESIA NEEDLES BY GEOGRAPHIC REGION

- 4.1 World Historic Epidural Anesthesia Needles Market Size by Geographic Region (2019-2024)
- 4.1.1 Global Epidural Anesthesia Needles Annual Sales by Geographic Region (2019-2024)
- 4.1.2 Global Epidural Anesthesia Needles Annual Revenue by Geographic Region (2019-2024)
- 4.2 World Historic Epidural Anesthesia Needles Market Size by Country/Region (2019-2024)
- 4.2.1 Global Epidural Anesthesia Needles Annual Sales by Country/Region (2019-2024)
- 4.2.2 Global Epidural Anesthesia Needles Annual Revenue by Country/Region (2019-2024)
- 4.3 Americas Epidural Anesthesia Needles Sales Growth
- 4.4 APAC Epidural Anesthesia Needles Sales Growth



- 4.5 Europe Epidural Anesthesia Needles Sales Growth
- 4.6 Middle East & Africa Epidural Anesthesia Needles Sales Growth

#### **5 AMERICAS**

- 5.1 Americas Epidural Anesthesia Needles Sales by Country
  - 5.1.1 Americas Epidural Anesthesia Needles Sales by Country (2019-2024)
- 5.1.2 Americas Epidural Anesthesia Needles Revenue by Country (2019-2024)
- 5.2 Americas Epidural Anesthesia Needles Sales by Type
- 5.3 Americas Epidural Anesthesia Needles Sales by Application
- 5.4 United States
- 5.5 Canada
- 5.6 Mexico
- 5.7 Brazil

#### 6 APAC

- 6.1 APAC Epidural Anesthesia Needles Sales by Region
  - 6.1.1 APAC Epidural Anesthesia Needles Sales by Region (2019-2024)
  - 6.1.2 APAC Epidural Anesthesia Needles Revenue by Region (2019-2024)
- 6.2 APAC Epidural Anesthesia Needles Sales by Type
- 6.3 APAC Epidural Anesthesia Needles Sales by Application
- 6.4 China
- 6.5 Japan
- 6.6 South Korea
- 6.7 Southeast Asia
- 6.8 India
- 6.9 Australia
- 6.10 China Taiwan

#### **7 EUROPE**

- 7.1 Europe Epidural Anesthesia Needles by Country
  - 7.1.1 Europe Epidural Anesthesia Needles Sales by Country (2019-2024)
  - 7.1.2 Europe Epidural Anesthesia Needles Revenue by Country (2019-2024)
- 7.2 Europe Epidural Anesthesia Needles Sales by Type
- 7.3 Europe Epidural Anesthesia Needles Sales by Application
- 7.4 Germany
- 7.5 France



- 7.6 UK
- 7.7 Italy
- 7.8 Russia

#### **8 MIDDLE EAST & AFRICA**

- 8.1 Middle East & Africa Epidural Anesthesia Needles by Country
  - 8.1.1 Middle East & Africa Epidural Anesthesia Needles Sales by Country (2019-2024)
- 8.1.2 Middle East & Africa Epidural Anesthesia Needles Revenue by Country (2019-2024)
- 8.2 Middle East & Africa Epidural Anesthesia Needles Sales by Type
- 8.3 Middle East & Africa Epidural Anesthesia Needles Sales by Application
- 8.4 Egypt
- 8.5 South Africa
- 8.6 Israel
- 8.7 Turkey
- 8.8 GCC Countries

#### 9 MARKET DRIVERS, CHALLENGES AND TRENDS

- 9.1 Market Drivers & Growth Opportunities
- 9.2 Market Challenges & Risks
- 9.3 Industry Trends

#### 10 MANUFACTURING COST STRUCTURE ANALYSIS

- 10.1 Raw Material and Suppliers
- 10.2 Manufacturing Cost Structure Analysis of Epidural Anesthesia Needles
- 10.3 Manufacturing Process Analysis of Epidural Anesthesia Needles
- 10.4 Industry Chain Structure of Epidural Anesthesia Needles

#### 11 MARKETING, DISTRIBUTORS AND CUSTOMER

- 11.1 Sales Channel
  - 11.1.1 Direct Channels
  - 11.1.2 Indirect Channels
- 11.2 Epidural Anesthesia Needles Distributors
- 11.3 Epidural Anesthesia Needles Customer



# 12 WORLD FORECAST REVIEW FOR EPIDURAL ANESTHESIA NEEDLES BY GEOGRAPHIC REGION

- 12.1 Global Epidural Anesthesia Needles Market Size Forecast by Region
- 12.1.1 Global Epidural Anesthesia Needles Forecast by Region (2025-2030)
- 12.1.2 Global Epidural Anesthesia Needles Annual Revenue Forecast by Region (2025-2030)
- 12.2 Americas Forecast by Country
- 12.3 APAC Forecast by Region
- 12.4 Europe Forecast by Country
- 12.5 Middle East & Africa Forecast by Country
- 12.6 Global Epidural Anesthesia Needles Forecast by Type
- 12.7 Global Epidural Anesthesia Needles Forecast by Application

#### 13 KEY PLAYERS ANALYSIS

- 13.1 B.Braun Medical
  - 13.1.1 B.Braun Medical Company Information
- 13.1.2 B.Braun Medical Epidural Anesthesia Needles Product Portfolios and Specifications
- 13.1.3 B.Braun Medical Epidural Anesthesia Needles Sales, Revenue, Price and Gross Margin (2019-2024)
  - 13.1.4 B.Braun Medical Main Business Overview
  - 13.1.5 B.Braun Medical Latest Developments
- 13.2 BD
  - 13.2.1 BD Company Information
  - 13.2.2 BD Epidural Anesthesia Needles Product Portfolios and Specifications
- 13.2.3 BD Epidural Anesthesia Needles Sales, Revenue, Price and Gross Margin (2019-2024)
  - 13.2.4 BD Main Business Overview
  - 13.2.5 BD Latest Developments
- 13.3 Biomedical
  - 13.3.1 Biomedical Company Information
  - 13.3.2 Biomedical Epidural Anesthesia Needles Product Portfolios and Specifications
- 13.3.3 Biomedical Epidural Anesthesia Needles Sales, Revenue, Price and Gross
- Margin (2019-2024)
  - 13.3.4 Biomedical Main Business Overview
  - 13.3.5 Biomedical Latest Developments
- 13.4 Heka Healthcare



- 13.4.1 Heka Healthcare Company Information
- 13.4.2 Heka Healthcare Epidural Anesthesia Needles Product Portfolios and Specifications
- 13.4.3 Heka Healthcare Epidural Anesthesia Needles Sales, Revenue, Price and Gross Margin (2019-2024)
  - 13.4.4 Heka Healthcare Main Business Overview
  - 13.4.5 Heka Healthcare Latest Developments
- 13.5 Smiths Medical
  - 13.5.1 Smiths Medical Company Information
- 13.5.2 Smiths Medical Epidural Anesthesia Needles Product Portfolios and Specifications
- 13.5.3 Smiths Medical Epidural Anesthesia Needles Sales, Revenue, Price and Gross Margin (2019-2024)
  - 13.5.4 Smiths Medical Main Business Overview
  - 13.5.5 Smiths Medical Latest Developments
- 13.6 Troge Medical
  - 13.6.1 Troge Medical Company Information
- 13.6.2 Troge Medical Epidural Anesthesia Needles Product Portfolios and Specifications
- 13.6.3 Troge Medical Epidural Anesthesia Needles Sales, Revenue, Price and Gross Margin (2019-2024)
  - 13.6.4 Troge Medical Main Business Overview
  - 13.6.5 Troge Medical Latest Developments
- 13.7 Sfm Medical Device
  - 13.7.1 Sfm Medical Device Company Information
- 13.7.2 Sfm Medical Device Epidural Anesthesia Needles Product Portfolios and Specifications
- 13.7.3 Sfm Medical Device Epidural Anesthesia Needles Sales, Revenue, Price and Gross Margin (2019-2024)
  - 13.7.4 Sfm Medical Device Main Business Overview
  - 13.7.5 Sfm Medical Device Latest Developments
- 13.8 Vygon
  - 13.8.1 Vygon Company Information
  - 13.8.2 Vygon Epidural Anesthesia Needles Product Portfolios and Specifications
- 13.8.3 Vygon Epidural Anesthesia Needles Sales, Revenue, Price and Gross Margin (2019-2024)
  - 13.8.4 Vygon Main Business Overview
  - 13.8.5 Vygon Latest Developments



#### 14 RESEARCH FINDINGS AND CONCLUSION



#### **List Of Tables**

#### LIST OF TABLES

- Table 1. Epidural Anesthesia Needles Annual Sales CAGR by Geographic Region (2019, 2023 & 2030) & (\$ millions)
- Table 2. Epidural Anesthesia Needles Annual Sales CAGR by Country/Region (2019, 2023 & 2030) & (\$ millions)
- Table 3. Major Players of Huber Point Needle
- Table 4. Major Players of Wave Point Needle
- Table 5. Global Epidural Anesthesia Needles Sales by Type (2019-2024) & (K Units)
- Table 6. Global Epidural Anesthesia Needles Sales Market Share by Type (2019-2024)
- Table 7. Global Epidural Anesthesia Needles Revenue by Type (2019-2024) & (\$ million)
- Table 8. Global Epidural Anesthesia Needles Revenue Market Share by Type (2019-2024)
- Table 9. Global Epidural Anesthesia Needles Sale Price by Type (2019-2024) & (USD/Unit)
- Table 10. Global Epidural Anesthesia Needles Sales by Application (2019-2024) & (K Units)
- Table 11. Global Epidural Anesthesia Needles Sales Market Share by Application (2019-2024)
- Table 12. Global Epidural Anesthesia Needles Revenue by Application (2019-2024)
- Table 13. Global Epidural Anesthesia Needles Revenue Market Share by Application (2019-2024)
- Table 14. Global Epidural Anesthesia Needles Sale Price by Application (2019-2024) & (USD/Unit)
- Table 15. Global Epidural Anesthesia Needles Sales by Company (2019-2024) & (K Units)
- Table 16. Global Epidural Anesthesia Needles Sales Market Share by Company (2019-2024)
- Table 17. Global Epidural Anesthesia Needles Revenue by Company (2019-2024) (\$ Millions)
- Table 18. Global Epidural Anesthesia Needles Revenue Market Share by Company (2019-2024)
- Table 19. Global Epidural Anesthesia Needles Sale Price by Company (2019-2024) & (USD/Unit)
- Table 20. Key Manufacturers Epidural Anesthesia Needles Producing Area Distribution and Sales Area



- Table 21. Players Epidural Anesthesia Needles Products Offered
- Table 22. Epidural Anesthesia Needles Concentration Ratio (CR3, CR5 and CR10) & (2019-2024)
- Table 23. New Products and Potential Entrants
- Table 24. Mergers & Acquisitions, Expansion
- Table 25. Global Epidural Anesthesia Needles Sales by Geographic Region (2019-2024) & (K Units)
- Table 26. Global Epidural Anesthesia Needles Sales Market Share Geographic Region (2019-2024)
- Table 27. Global Epidural Anesthesia Needles Revenue by Geographic Region (2019-2024) & (\$ millions)
- Table 28. Global Epidural Anesthesia Needles Revenue Market Share by Geographic Region (2019-2024)
- Table 29. Global Epidural Anesthesia Needles Sales by Country/Region (2019-2024) & (K Units)
- Table 30. Global Epidural Anesthesia Needles Sales Market Share by Country/Region (2019-2024)
- Table 31. Global Epidural Anesthesia Needles Revenue by Country/Region (2019-2024) & (\$ millions)
- Table 32. Global Epidural Anesthesia Needles Revenue Market Share by Country/Region (2019-2024)
- Table 33. Americas Epidural Anesthesia Needles Sales by Country (2019-2024) & (K Units)
- Table 34. Americas Epidural Anesthesia Needles Sales Market Share by Country (2019-2024)
- Table 35. Americas Epidural Anesthesia Needles Revenue by Country (2019-2024) & (\$ Millions)
- Table 36. Americas Epidural Anesthesia Needles Revenue Market Share by Country (2019-2024)
- Table 37. Americas Epidural Anesthesia Needles Sales by Type (2019-2024) & (K Units)
- Table 38. Americas Epidural Anesthesia Needles Sales by Application (2019-2024) & (K Units)
- Table 39. APAC Epidural Anesthesia Needles Sales by Region (2019-2024) & (K Units)
- Table 40. APAC Epidural Anesthesia Needles Sales Market Share by Region (2019-2024)
- Table 41. APAC Epidural Anesthesia Needles Revenue by Region (2019-2024) & (\$ Millions)
- Table 42. APAC Epidural Anesthesia Needles Revenue Market Share by Region



(2019-2024)

Table 43. APAC Epidural Anesthesia Needles Sales by Type (2019-2024) & (K Units)

Table 44. APAC Epidural Anesthesia Needles Sales by Application (2019-2024) & (K Units)

Table 45. Europe Epidural Anesthesia Needles Sales by Country (2019-2024) & (K Units)

Table 46. Europe Epidural Anesthesia Needles Sales Market Share by Country (2019-2024)

Table 47. Europe Epidural Anesthesia Needles Revenue by Country (2019-2024) & (\$ Millions)

Table 48. Europe Epidural Anesthesia Needles Revenue Market Share by Country (2019-2024)

Table 49. Europe Epidural Anesthesia Needles Sales by Type (2019-2024) & (K Units)

Table 50. Europe Epidural Anesthesia Needles Sales by Application (2019-2024) & (K Units)

Table 51. Middle East & Africa Epidural Anesthesia Needles Sales by Country (2019-2024) & (K Units)

Table 52. Middle East & Africa Epidural Anesthesia Needles Sales Market Share by Country (2019-2024)

Table 53. Middle East & Africa Epidural Anesthesia Needles Revenue by Country (2019-2024) & (\$ Millions)

Table 54. Middle East & Africa Epidural Anesthesia Needles Revenue Market Share by Country (2019-2024)

Table 55. Middle East & Africa Epidural Anesthesia Needles Sales by Type (2019-2024) & (K Units)

Table 56. Middle East & Africa Epidural Anesthesia Needles Sales by Application (2019-2024) & (K Units)

Table 57. Key Market Drivers & Growth Opportunities of Epidural Anesthesia Needles

Table 58. Key Market Challenges & Risks of Epidural Anesthesia Needles

Table 59. Key Industry Trends of Epidural Anesthesia Needles

Table 60. Epidural Anesthesia Needles Raw Material

Table 61. Key Suppliers of Raw Materials

Table 62. Epidural Anesthesia Needles Distributors List

Table 63. Epidural Anesthesia Needles Customer List

Table 64. Global Epidural Anesthesia Needles Sales Forecast by Region (2025-2030) & (K Units)

Table 65. Global Epidural Anesthesia Needles Revenue Forecast by Region (2025-2030) & (\$ millions)

Table 66. Americas Epidural Anesthesia Needles Sales Forecast by Country



(2025-2030) & (K Units)

Table 67. Americas Epidural Anesthesia Needles Revenue Forecast by Country (2025-2030) & (\$ millions)

Table 68. APAC Epidural Anesthesia Needles Sales Forecast by Region (2025-2030) & (K Units)

Table 69. APAC Epidural Anesthesia Needles Revenue Forecast by Region (2025-2030) & (\$ millions)

Table 70. Europe Epidural Anesthesia Needles Sales Forecast by Country (2025-2030) & (K Units)

Table 71. Europe Epidural Anesthesia Needles Revenue Forecast by Country (2025-2030) & (\$ millions)

Table 72. Middle East & Africa Epidural Anesthesia Needles Sales Forecast by Country (2025-2030) & (K Units)

Table 73. Middle East & Africa Epidural Anesthesia Needles Revenue Forecast by Country (2025-2030) & (\$ millions)

Table 74. Global Epidural Anesthesia Needles Sales Forecast by Type (2025-2030) & (K Units)

Table 75. Global Epidural Anesthesia Needles Revenue Forecast by Type (2025-2030) & (\$ Millions)

Table 76. Global Epidural Anesthesia Needles Sales Forecast by Application (2025-2030) & (K Units)

Table 77. Global Epidural Anesthesia Needles Revenue Forecast by Application (2025-2030) & (\$ Millions)

Table 78. B.Braun Medical Basic Information, Epidural Anesthesia Needles Manufacturing Base, Sales Area and Its Competitors

Table 79. B.Braun Medical Epidural Anesthesia Needles Product Portfolios and Specifications

Table 80. B.Braun Medical Epidural Anesthesia Needles Sales (K Units), Revenue (\$ Million), Price (USD/Unit) and Gross Margin (2019-2024)

Table 81. B.Braun Medical Main Business

Table 82. B.Braun Medical Latest Developments

Table 83. BD Basic Information, Epidural Anesthesia Needles Manufacturing Base, Sales Area and Its Competitors

Table 84. BD Epidural Anesthesia Needles Product Portfolios and Specifications

Table 85. BD Epidural Anesthesia Needles Sales (K Units), Revenue (\$ Million), Price (USD/Unit) and Gross Margin (2019-2024)

Table 86. BD Main Business

Table 87. BD Latest Developments

Table 88. Biomedical Basic Information, Epidural Anesthesia Needles Manufacturing



Base, Sales Area and Its Competitors

Table 89. Biomedical Epidural Anesthesia Needles Product Portfolios and Specifications

Table 90. Biomedical Epidural Anesthesia Needles Sales (K Units), Revenue (\$ Million),

Price (USD/Unit) and Gross Margin (2019-2024)

Table 91. Biomedical Main Business

Table 92. Biomedical Latest Developments

Table 93. Heka Healthcare Basic Information, Epidural Anesthesia Needles

Manufacturing Base, Sales Area and Its Competitors

Table 94. Heka Healthcare Epidural Anesthesia Needles Product Portfolios and Specifications

Table 95. Heka Healthcare Epidural Anesthesia Needles Sales (K Units), Revenue (\$

Million), Price (USD/Unit) and Gross Margin (2019-2024)

Table 96. Heka Healthcare Main Business

Table 97. Heka Healthcare Latest Developments

Table 98. Smiths Medical Basic Information, Epidural Anesthesia Needles

Manufacturing Base, Sales Area and Its Competitors

Table 99. Smiths Medical Epidural Anesthesia Needles Product Portfolios and Specifications

Table 100. Smiths Medical Epidural Anesthesia Needles Sales (K Units), Revenue (\$ Million), Price (USD/Unit) and Gross Margin (2019-2024)

Table 101. Smiths Medical Main Business

Table 102. Smiths Medical Latest Developments

Table 103. Troge Medical Basic Information, Epidural Anesthesia Needles

Manufacturing Base, Sales Area and Its Competitors

Table 104. Troge Medical Epidural Anesthesia Needles Product Portfolios and Specifications

Table 105. Troge Medical Epidural Anesthesia Needles Sales (K Units), Revenue (\$

Million), Price (USD/Unit) and Gross Margin (2019-2024)

Table 106. Troge Medical Main Business

Table 107. Troge Medical Latest Developments

Table 108. Sfm Medical Device Basic Information, Epidural Anesthesia Needles

Manufacturing Base, Sales Area and Its Competitors

Table 109. Sfm Medical Device Epidural Anesthesia Needles Product Portfolios and Specifications

Table 110. Sfm Medical Device Epidural Anesthesia Needles Sales (K Units), Revenue

(\$ Million), Price (USD/Unit) and Gross Margin (2019-2024)

Table 111. Sfm Medical Device Main Business

Table 112. Sfm Medical Device Latest Developments



Table 113. Vygon Basic Information, Epidural Anesthesia Needles Manufacturing Base, Sales Area and Its Competitors

Table 114. Vygon Epidural Anesthesia Needles Product Portfolios and Specifications

Table 115. Vygon Epidural Anesthesia Needles Sales (K Units), Revenue (\$ Million),

Price (USD/Unit) and Gross Margin (2019-2024)

Table 116. Vygon Main Business

Table 117. Vygon Latest Developments



### **List Of Figures**

#### LIST OF FIGURES

- Figure 1. Picture of Epidural Anesthesia Needles
- Figure 2. Epidural Anesthesia Needles Report Years Considered
- Figure 3. Research Objectives
- Figure 4. Research Methodology
- Figure 5. Research Process and Data Source
- Figure 6. Global Epidural Anesthesia Needles Sales Growth Rate 2019-2030 (K Units)
- Figure 7. Global Epidural Anesthesia Needles Revenue Growth Rate 2019-2030 (\$ Millions)
- Figure 8. Epidural Anesthesia Needles Sales by Region (2019, 2023 & 2030) & (\$ Millions)
- Figure 9. Product Picture of Huber Point Needle
- Figure 10. Product Picture of Wave Point Needle
- Figure 11. Global Epidural Anesthesia Needles Sales Market Share by Type in 2023
- Figure 12. Global Epidural Anesthesia Needles Revenue Market Share by Type (2019-2024)
- Figure 13. Epidural Anesthesia Needles Consumed in Hospital
- Figure 14. Global Epidural Anesthesia Needles Market: Hospital (2019-2024) & (K Units)
- Figure 15. Epidural Anesthesia Needles Consumed in Clinic
- Figure 16. Global Epidural Anesthesia Needles Market: Clinic (2019-2024) & (K Units)
- Figure 17. Epidural Anesthesia Needles Consumed in Other
- Figure 18. Global Epidural Anesthesia Needles Market: Other (2019-2024) & (K Units)
- Figure 19. Global Epidural Anesthesia Needles Sales Market Share by Application (2023)
- Figure 20. Global Epidural Anesthesia Needles Revenue Market Share by Application in 2023
- Figure 21. Epidural Anesthesia Needles Sales Market by Company in 2023 (K Units)
- Figure 22. Global Epidural Anesthesia Needles Sales Market Share by Company in 2023
- Figure 23. Epidural Anesthesia Needles Revenue Market by Company in 2023 (\$ Million)
- Figure 24. Global Epidural Anesthesia Needles Revenue Market Share by Company in 2023
- Figure 25. Global Epidural Anesthesia Needles Sales Market Share by Geographic Region (2019-2024)



- Figure 26. Global Epidural Anesthesia Needles Revenue Market Share by Geographic Region in 2023
- Figure 27. Americas Epidural Anesthesia Needles Sales 2019-2024 (K Units)
- Figure 28. Americas Epidural Anesthesia Needles Revenue 2019-2024 (\$ Millions)
- Figure 29. APAC Epidural Anesthesia Needles Sales 2019-2024 (K Units)
- Figure 30. APAC Epidural Anesthesia Needles Revenue 2019-2024 (\$ Millions)
- Figure 31. Europe Epidural Anesthesia Needles Sales 2019-2024 (K Units)
- Figure 32. Europe Epidural Anesthesia Needles Revenue 2019-2024 (\$ Millions)
- Figure 33. Middle East & Africa Epidural Anesthesia Needles Sales 2019-2024 (K Units)
- Figure 34. Middle East & Africa Epidural Anesthesia Needles Revenue 2019-2024 (\$ Millions)
- Figure 35. Americas Epidural Anesthesia Needles Sales Market Share by Country in 2023
- Figure 36. Americas Epidural Anesthesia Needles Revenue Market Share by Country in 2023
- Figure 37. Americas Epidural Anesthesia Needles Sales Market Share by Type (2019-2024)
- Figure 38. Americas Epidural Anesthesia Needles Sales Market Share by Application (2019-2024)
- Figure 39. United States Epidural Anesthesia Needles Revenue Growth 2019-2024 (\$ Millions)
- Figure 40. Canada Epidural Anesthesia Needles Revenue Growth 2019-2024 (\$ Millions)
- Figure 41. Mexico Epidural Anesthesia Needles Revenue Growth 2019-2024 (\$ Millions)
- Figure 42. Brazil Epidural Anesthesia Needles Revenue Growth 2019-2024 (\$ Millions)
- Figure 43. APAC Epidural Anesthesia Needles Sales Market Share by Region in 2023
- Figure 44. APAC Epidural Anesthesia Needles Revenue Market Share by Regions in 2023
- Figure 45. APAC Epidural Anesthesia Needles Sales Market Share by Type (2019-2024)
- Figure 46. APAC Epidural Anesthesia Needles Sales Market Share by Application (2019-2024)
- Figure 47. China Epidural Anesthesia Needles Revenue Growth 2019-2024 (\$ Millions)
- Figure 48. Japan Epidural Anesthesia Needles Revenue Growth 2019-2024 (\$ Millions)
- Figure 49. South Korea Epidural Anesthesia Needles Revenue Growth 2019-2024 (\$ Millions)
- Figure 50. Southeast Asia Epidural Anesthesia Needles Revenue Growth 2019-2024 (\$ Millions)



- Figure 51. India Epidural Anesthesia Needles Revenue Growth 2019-2024 (\$ Millions)
- Figure 52. Australia Epidural Anesthesia Needles Revenue Growth 2019-2024 (\$ Millions)
- Figure 53. China Taiwan Epidural Anesthesia Needles Revenue Growth 2019-2024 (\$ Millions)
- Figure 54. Europe Epidural Anesthesia Needles Sales Market Share by Country in 2023
- Figure 55. Europe Epidural Anesthesia Needles Revenue Market Share by Country in 2023
- Figure 56. Europe Epidural Anesthesia Needles Sales Market Share by Type (2019-2024)
- Figure 57. Europe Epidural Anesthesia Needles Sales Market Share by Application (2019-2024)
- Figure 58. Germany Epidural Anesthesia Needles Revenue Growth 2019-2024 (\$ Millions)
- Figure 59. France Epidural Anesthesia Needles Revenue Growth 2019-2024 (\$ Millions)
- Figure 60. UK Epidural Anesthesia Needles Revenue Growth 2019-2024 (\$ Millions)
- Figure 61. Italy Epidural Anesthesia Needles Revenue Growth 2019-2024 (\$ Millions)
- Figure 62. Russia Epidural Anesthesia Needles Revenue Growth 2019-2024 (\$ Millions)
- Figure 63. Middle East & Africa Epidural Anesthesia Needles Sales Market Share by Country in 2023
- Figure 64. Middle East & Africa Epidural Anesthesia Needles Revenue Market Share by Country in 2023
- Figure 65. Middle East & Africa Epidural Anesthesia Needles Sales Market Share by Type (2019-2024)
- Figure 66. Middle East & Africa Epidural Anesthesia Needles Sales Market Share by Application (2019-2024)
- Figure 67. Egypt Epidural Anesthesia Needles Revenue Growth 2019-2024 (\$ Millions)
- Figure 68. South Africa Epidural Anesthesia Needles Revenue Growth 2019-2024 (\$ Millions)
- Figure 69. Israel Epidural Anesthesia Needles Revenue Growth 2019-2024 (\$ Millions)
- Figure 70. Turkey Epidural Anesthesia Needles Revenue Growth 2019-2024 (\$ Millions)
- Figure 71. GCC Country Epidural Anesthesia Needles Revenue Growth 2019-2024 (\$ Millions)
- Figure 72. Manufacturing Cost Structure Analysis of Epidural Anesthesia Needles in 2023
- Figure 73. Manufacturing Process Analysis of Epidural Anesthesia Needles
- Figure 74. Industry Chain Structure of Epidural Anesthesia Needles
- Figure 75. Channels of Distribution
- Figure 76. Global Epidural Anesthesia Needles Sales Market Forecast by Region



(2025-2030)

Figure 77. Global Epidural Anesthesia Needles Revenue Market Share Forecast by Region (2025-2030)

Figure 78. Global Epidural Anesthesia Needles Sales Market Share Forecast by Type (2025-2030)

Figure 79. Global Epidural Anesthesia Needles Revenue Market Share Forecast by Type (2025-2030)

Figure 80. Global Epidural Anesthesia Needles Sales Market Share Forecast by Application (2025-2030)

Figure 81. Global Epidural Anesthesia Needles Revenue Market Share Forecast by Application (2025-2030)



### I would like to order

Product name: Global Epidural Anesthesia Needles Market Growth 2024-2030

Product link: <a href="https://marketpublishers.com/r/G462BAE04D3BEN.html">https://marketpublishers.com/r/G462BAE04D3BEN.html</a>

Price: US\$ 3,660.00 (Single User License / Electronic Delivery)

If you want to order Corporate License or Hard Copy, please, contact our Customer

Service:

info@marketpublishers.com

## **Payment**

To pay by Credit Card (Visa, MasterCard, American Express, PayPal), please, click button on product page <a href="https://marketpublishers.com/r/G462BAE04D3BEN.html">https://marketpublishers.com/r/G462BAE04D3BEN.html</a>