

# **Global EPB Motor Market Growth 2024-2030**

https://marketpublishers.com/r/G479FBC06094EN.html

Date: May 2024

Pages: 87

Price: US\$ 3,660.00 (Single User License)

ID: G479FBC06094EN

# **Abstracts**

The report requires updating with new data and is sent in 48 hours after order is placed.

The global EPB Motor market size is projected to grow from US\$ 767 million in 2024 to US\$ 1015 million in 2030; it is expected to grow at a CAGR of 4.8% from 2024 to 2030.

LP Information, Inc. (LPI) 'newest research report, the "EPB Motor Industry Forecast" looks at past sales and reviews total world EPB Motor sales in 2023, providing a comprehensive analysis by region and market sector of projected EPB Motor sales for 2024 through 2030. With EPB Motor sales broken down by region, market sector and sub-sector, this report provides a detailed analysis in US\$ millions of the world EPB Motor industry.

This Insight Report provides a comprehensive analysis of the global EPB Motor landscape and highlights key trends related to product segmentation, company formation, revenue, and market share, latest development, and M&A activity. This report also analyzes the strategies of leading global companies with a focus on EPB Motor portfolios and capabilities, market entry strategies, market positions, and geographic footprints, to better understand these firms' unique position in an accelerating global EPB Motor market.

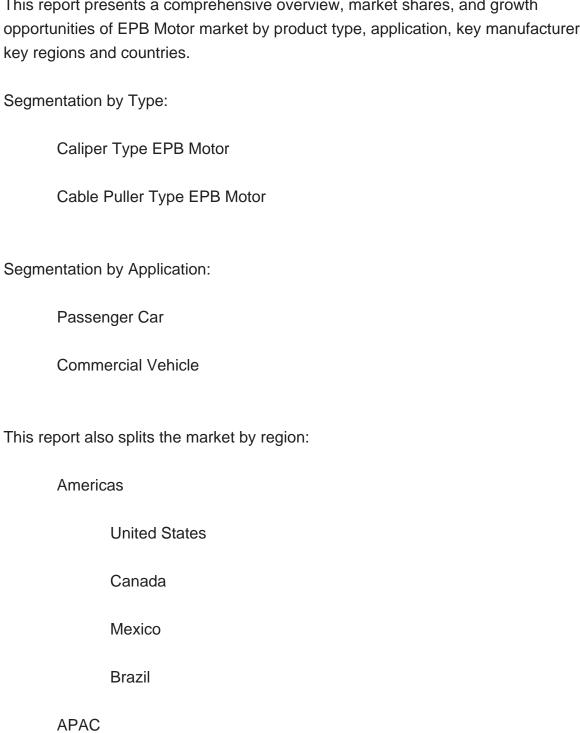
This Insight Report evaluates the key market trends, drivers, and affecting factors shaping the global outlook for EPB Motor and breaks down the forecast by Type, by Application, geography, and market size to highlight emerging pockets of opportunity. With a transparent methodology based on hundreds of bottom-up qualitative and quantitative market inputs, this study forecast offers a highly nuanced view of the current state and future trajectory in the global EPB Motor.

The core manufacturers in global EPB Motor market are ZF, Continental and Mabuchi



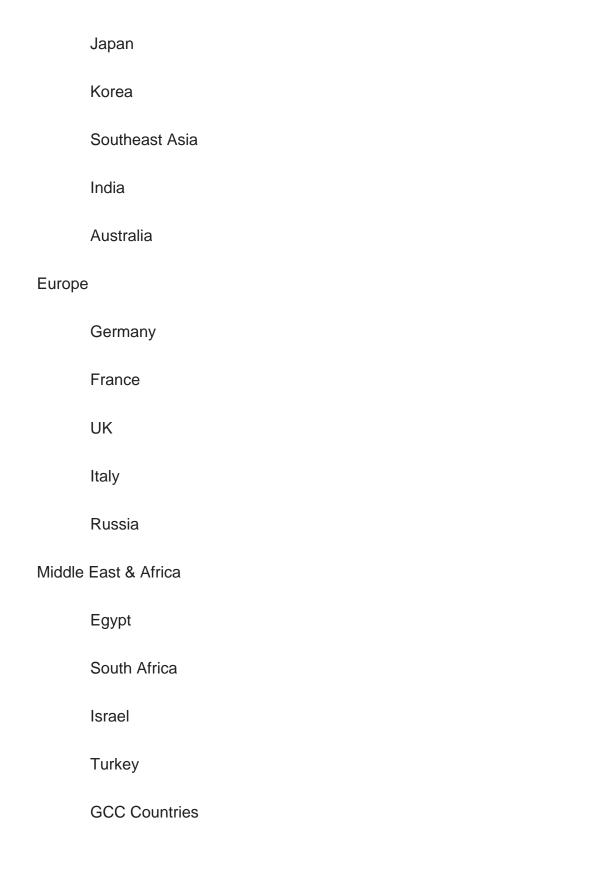
Motor, etc, accounting for 56% market share. ZF is the world's largest EPB Motor manufacturer, occupying approximately 26% of the market share. From the perspective of product type, Caliper Type EPB Motor accounted for a share of 90% in the global EPB Motor market. In terms of application, Passenger Car holds the largest share, accounting for 90% share.

This report presents a comprehensive overview, market shares, and growth opportunities of EPB Motor market by product type, application, key manufacturers and key regions and countries.



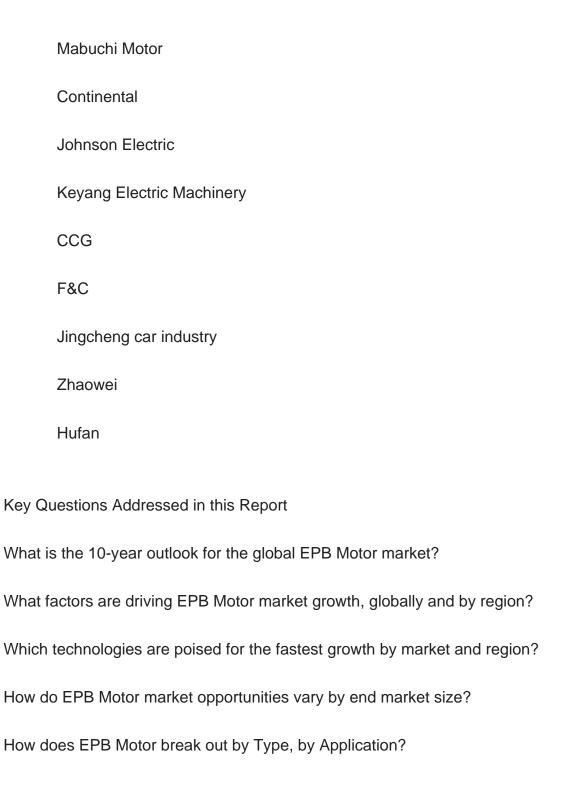
China





The below companies that are profiled have been selected based on inputs gathered from primary experts and analysing the company's coverage, product portfolio, its market penetration.







# **Contents**

#### 1 SCOPE OF THE REPORT

- 1.1 Market Introduction
- 1.2 Years Considered
- 1.3 Research Objectives
- 1.4 Market Research Methodology
- 1.5 Research Process and Data Source
- 1.6 Economic Indicators
- 1.7 Currency Considered
- 1.8 Market Estimation Caveats

### **2 EXECUTIVE SUMMARY**

- 2.1 World Market Overview
  - 2.1.1 Global EPB Motor Annual Sales 2019-2030
- 2.1.2 World Current & Future Analysis for EPB Motor by Geographic Region, 2019, 2023 & 2030
- 2.1.3 World Current & Future Analysis for EPB Motor by Country/Region, 2019, 2023 & 2030
- 2.2 EPB Motor Segment by Type
  - 2.2.1 Caliper Type EPB Motor
  - 2.2.2 Cable Puller Type EPB Motor
- 2.3 EPB Motor Sales by Type
  - 2.3.1 Global EPB Motor Sales Market Share by Type (2019-2024)
  - 2.3.2 Global EPB Motor Revenue and Market Share by Type (2019-2024)
  - 2.3.3 Global EPB Motor Sale Price by Type (2019-2024)
- 2.4 EPB Motor Segment by Application
  - 2.4.1 Passenger Car
  - 2.4.2 Commercial Vehicle
- 2.5 EPB Motor Sales by Application
  - 2.5.1 Global EPB Motor Sale Market Share by Application (2019-2024)
  - 2.5.2 Global EPB Motor Revenue and Market Share by Application (2019-2024)
  - 2.5.3 Global EPB Motor Sale Price by Application (2019-2024)

## **3 GLOBAL BY COMPANY**

3.1 Global EPB Motor Breakdown Data by Company



- 3.1.1 Global EPB Motor Annual Sales by Company (2019-2024)
- 3.1.2 Global EPB Motor Sales Market Share by Company (2019-2024)
- 3.2 Global EPB Motor Annual Revenue by Company (2019-2024)
  - 3.2.1 Global EPB Motor Revenue by Company (2019-2024)
  - 3.2.2 Global EPB Motor Revenue Market Share by Company (2019-2024)
- 3.3 Global EPB Motor Sale Price by Company
- 3.4 Key Manufacturers EPB Motor Producing Area Distribution, Sales Area, Product Type
  - 3.4.1 Key Manufacturers EPB Motor Product Location Distribution
  - 3.4.2 Players EPB Motor Products Offered
- 3.5 Market Concentration Rate Analysis
  - 3.5.1 Competition Landscape Analysis
  - 3.5.2 Concentration Ratio (CR3, CR5 and CR10) & (2019-2024)
- 3.6 New Products and Potential Entrants
- 3.7 Market M&A Activity & Strategy

### 4 WORLD HISTORIC REVIEW FOR EPB MOTOR BY GEOGRAPHIC REGION

- 4.1 World Historic EPB Motor Market Size by Geographic Region (2019-2024)
- 4.1.1 Global EPB Motor Annual Sales by Geographic Region (2019-2024)
- 4.1.2 Global EPB Motor Annual Revenue by Geographic Region (2019-2024)
- 4.2 World Historic EPB Motor Market Size by Country/Region (2019-2024)
  - 4.2.1 Global EPB Motor Annual Sales by Country/Region (2019-2024)
- 4.2.2 Global EPB Motor Annual Revenue by Country/Region (2019-2024)
- 4.3 Americas EPB Motor Sales Growth
- 4.4 APAC EPB Motor Sales Growth
- 4.5 Europe EPB Motor Sales Growth
- 4.6 Middle East & Africa EPB Motor Sales Growth

#### **5 AMERICAS**

- 5.1 Americas EPB Motor Sales by Country
  - 5.1.1 Americas EPB Motor Sales by Country (2019-2024)
  - 5.1.2 Americas EPB Motor Revenue by Country (2019-2024)
- 5.2 Americas EPB Motor Sales by Type (2019-2024)
- 5.3 Americas EPB Motor Sales by Application (2019-2024)
- 5.4 United States
- 5.5 Canada
- 5.6 Mexico



### 5.7 Brazil

#### 6 APAC

- 6.1 APAC EPB Motor Sales by Region
  - 6.1.1 APAC EPB Motor Sales by Region (2019-2024)
  - 6.1.2 APAC EPB Motor Revenue by Region (2019-2024)
- 6.2 APAC EPB Motor Sales by Type (2019-2024)
- 6.3 APAC EPB Motor Sales by Application (2019-2024)
- 6.4 China
- 6.5 Japan
- 6.6 South Korea
- 6.7 Southeast Asia
- 6.8 India
- 6.9 Australia
- 6.10 China Taiwan

#### **7 EUROPE**

- 7.1 Europe EPB Motor by Country
  - 7.1.1 Europe EPB Motor Sales by Country (2019-2024)
  - 7.1.2 Europe EPB Motor Revenue by Country (2019-2024)
- 7.2 Europe EPB Motor Sales by Type (2019-2024)
- 7.3 Europe EPB Motor Sales by Application (2019-2024)
- 7.4 Germany
- 7.5 France
- 7.6 UK
- 7.7 Italy
- 7.8 Russia

### **8 MIDDLE EAST & AFRICA**

- 8.1 Middle East & Africa EPB Motor by Country
- 8.1.1 Middle East & Africa EPB Motor Sales by Country (2019-2024)
- 8.1.2 Middle East & Africa EPB Motor Revenue by Country (2019-2024)
- 8.2 Middle East & Africa EPB Motor Sales by Type (2019-2024)
- 8.3 Middle East & Africa EPB Motor Sales by Application (2019-2024)
- 8.4 Egypt
- 8.5 South Africa



- 8.6 Israel
- 8.7 Turkey
- 8.8 GCC Countries

## 9 MARKET DRIVERS, CHALLENGES AND TRENDS

- 9.1 Market Drivers & Growth Opportunities
- 9.2 Market Challenges & Risks
- 9.3 Industry Trends

### 10 MANUFACTURING COST STRUCTURE ANALYSIS

- 10.1 Raw Material and Suppliers
- 10.2 Manufacturing Cost Structure Analysis of EPB Motor
- 10.3 Manufacturing Process Analysis of EPB Motor
- 10.4 Industry Chain Structure of EPB Motor

## 11 MARKETING, DISTRIBUTORS AND CUSTOMER

- 11.1 Sales Channel
  - 11.1.1 Direct Channels
  - 11.1.2 Indirect Channels
- 11.2 EPB Motor Distributors
- 11.3 EPB Motor Customer

#### 12 WORLD FORECAST REVIEW FOR EPB MOTOR BY GEOGRAPHIC REGION

- 12.1 Global EPB Motor Market Size Forecast by Region
  - 12.1.1 Global EPB Motor Forecast by Region (2025-2030)
- 12.1.2 Global EPB Motor Annual Revenue Forecast by Region (2025-2030)
- 12.2 Americas Forecast by Country (2025-2030)
- 12.3 APAC Forecast by Region (2025-2030)
- 12.4 Europe Forecast by Country (2025-2030)
- 12.5 Middle East & Africa Forecast by Country (2025-2030)
- 12.6 Global EPB Motor Forecast by Type (2025-2030)
- 12.7 Global EPB Motor Forecast by Application (2025-2030)

#### 13 KEY PLAYERS ANALYSIS



- 13.1 Mabuchi Motor
  - 13.1.1 Mabuchi Motor Company Information
  - 13.1.2 Mabuchi Motor EPB Motor Product Portfolios and Specifications
- 13.1.3 Mabuchi Motor EPB Motor Sales, Revenue, Price and Gross Margin (2019-2024)
  - 13.1.4 Mabuchi Motor Main Business Overview
  - 13.1.5 Mabuchi Motor Latest Developments
- 13.2 Continental
  - 13.2.1 Continental Company Information
  - 13.2.2 Continental EPB Motor Product Portfolios and Specifications
  - 13.2.3 Continental EPB Motor Sales, Revenue, Price and Gross Margin (2019-2024)
  - 13.2.4 Continental Main Business Overview
- 13.2.5 Continental Latest Developments
- 13.3 Johnson Electric
- 13.3.1 Johnson Electric Company Information
- 13.3.2 Johnson Electric EPB Motor Product Portfolios and Specifications
- 13.3.3 Johnson Electric EPB Motor Sales, Revenue, Price and Gross Margin (2019-2024)
  - 13.3.4 Johnson Electric Main Business Overview
  - 13.3.5 Johnson Electric Latest Developments
- 13.4 Keyang Electric Machinery
  - 13.4.1 Keyang Electric Machinery Company Information
  - 13.4.2 Keyang Electric Machinery EPB Motor Product Portfolios and Specifications
- 13.4.3 Keyang Electric Machinery EPB Motor Sales, Revenue, Price and Gross Margin (2019-2024)
- 13.4.4 Keyang Electric Machinery Main Business Overview
- 13.4.5 Keyang Electric Machinery Latest Developments
- 13.5 CCG
  - 13.5.1 CCG Company Information
  - 13.5.2 CCG EPB Motor Product Portfolios and Specifications
  - 13.5.3 CCG EPB Motor Sales, Revenue, Price and Gross Margin (2019-2024)
  - 13.5.4 CCG Main Business Overview
  - 13.5.5 CCG Latest Developments
- 13.6 F&C
  - 13.6.1 F&C Company Information
  - 13.6.2 F&C EPB Motor Product Portfolios and Specifications
  - 13.6.3 F&C EPB Motor Sales, Revenue, Price and Gross Margin (2019-2024)
  - 13.6.4 F&C Main Business Overview
  - 13.6.5 F&C Latest Developments



- 13.7 Jingcheng car industry
  - 13.7.1 Jingcheng car industry Company Information
  - 13.7.2 Jingcheng car industry EPB Motor Product Portfolios and Specifications
- 13.7.3 Jingcheng car industry EPB Motor Sales, Revenue, Price and Gross Margin (2019-2024)
  - 13.7.4 Jingcheng car industry Main Business Overview
  - 13.7.5 Jingcheng car industry Latest Developments
- 13.8 Zhaowei
  - 13.8.1 Zhaowei Company Information
  - 13.8.2 Zhaowei EPB Motor Product Portfolios and Specifications
  - 13.8.3 Zhaowei EPB Motor Sales, Revenue, Price and Gross Margin (2019-2024)
  - 13.8.4 Zhaowei Main Business Overview
  - 13.8.5 Zhaowei Latest Developments
- 13.9 Hufan
  - 13.9.1 Hufan Company Information
  - 13.9.2 Hufan EPB Motor Product Portfolios and Specifications
  - 13.9.3 Hufan EPB Motor Sales, Revenue, Price and Gross Margin (2019-2024)
  - 13.9.4 Hufan Main Business Overview
  - 13.9.5 Hufan Latest Developments

## 14 RESEARCH FINDINGS AND CONCLUSION



# **List Of Tables**

#### LIST OF TABLES

- Table 1. EPB Motor Annual Sales CAGR by Geographic Region (2019, 2023 & 2030) & (\$ millions)
- Table 2. EPB Motor Annual Sales CAGR by Country/Region (2019, 2023 & 2030) & (\$ millions)
- Table 3. Major Players of Caliper Type EPB Motor
- Table 4. Major Players of Cable Puller Type EPB Motor
- Table 5. Global EPB Motor Sales by Type (2019-2024) & (K Units)
- Table 6. Global EPB Motor Sales Market Share by Type (2019-2024)
- Table 7. Global EPB Motor Revenue by Type (2019-2024) & (\$ million)
- Table 8. Global EPB Motor Revenue Market Share by Type (2019-2024)
- Table 9. Global EPB Motor Sale Price by Type (2019-2024) & (US\$/Unit)
- Table 10. Global EPB Motor Sale by Application (2019-2024) & (K Units)
- Table 11. Global EPB Motor Sale Market Share by Application (2019-2024)
- Table 12. Global EPB Motor Revenue by Application (2019-2024) & (\$ million)
- Table 13. Global EPB Motor Revenue Market Share by Application (2019-2024)
- Table 14. Global EPB Motor Sale Price by Application (2019-2024) & (US\$/Unit)
- Table 15. Global EPB Motor Sales by Company (2019-2024) & (K Units)
- Table 16. Global EPB Motor Sales Market Share by Company (2019-2024)
- Table 17. Global EPB Motor Revenue by Company (2019-2024) & (\$ millions)
- Table 18. Global EPB Motor Revenue Market Share by Company (2019-2024)
- Table 19. Global EPB Motor Sale Price by Company (2019-2024) & (US\$/Unit)
- Table 20. Key Manufacturers EPB Motor Producing Area Distribution and Sales Area
- Table 21. Players EPB Motor Products Offered
- Table 22. EPB Motor Concentration Ratio (CR3, CR5 and CR10) & (2019-2024)
- Table 23. New Products and Potential Entrants
- Table 24. Market M&A Activity & Strategy
- Table 25. Global EPB Motor Sales by Geographic Region (2019-2024) & (K Units)
- Table 26. Global EPB Motor Sales Market Share Geographic Region (2019-2024)
- Table 27. Global EPB Motor Revenue by Geographic Region (2019-2024) & (\$ millions)
- Table 28. Global EPB Motor Revenue Market Share by Geographic Region (2019-2024)
- Table 29. Global EPB Motor Sales by Country/Region (2019-2024) & (K Units)
- Table 30. Global EPB Motor Sales Market Share by Country/Region (2019-2024)
- Table 31. Global EPB Motor Revenue by Country/Region (2019-2024) & (\$ millions)
- Table 32. Global EPB Motor Revenue Market Share by Country/Region (2019-2024)
- Table 33. Americas EPB Motor Sales by Country (2019-2024) & (K Units)



- Table 34. Americas EPB Motor Sales Market Share by Country (2019-2024)
- Table 35. Americas EPB Motor Revenue by Country (2019-2024) & (\$ millions)
- Table 36. Americas EPB Motor Sales by Type (2019-2024) & (K Units)
- Table 37. Americas EPB Motor Sales by Application (2019-2024) & (K Units)
- Table 38. APAC EPB Motor Sales by Region (2019-2024) & (K Units)
- Table 39. APAC EPB Motor Sales Market Share by Region (2019-2024)
- Table 40. APAC EPB Motor Revenue by Region (2019-2024) & (\$ millions)
- Table 41. APAC EPB Motor Sales by Type (2019-2024) & (K Units)
- Table 42. APAC EPB Motor Sales by Application (2019-2024) & (K Units)
- Table 43. Europe EPB Motor Sales by Country (2019-2024) & (K Units)
- Table 44. Europe EPB Motor Revenue by Country (2019-2024) & (\$ millions)
- Table 45. Europe EPB Motor Sales by Type (2019-2024) & (K Units)
- Table 46. Europe EPB Motor Sales by Application (2019-2024) & (K Units)
- Table 47. Middle East & Africa EPB Motor Sales by Country (2019-2024) & (K Units)
- Table 48. Middle East & Africa EPB Motor Revenue Market Share by Country (2019-2024)
- Table 49. Middle East & Africa EPB Motor Sales by Type (2019-2024) & (K Units)
- Table 50. Middle East & Africa EPB Motor Sales by Application (2019-2024) & (K Units)
- Table 51. Key Market Drivers & Growth Opportunities of EPB Motor
- Table 52. Key Market Challenges & Risks of EPB Motor
- Table 53. Key Industry Trends of EPB Motor
- Table 54. EPB Motor Raw Material
- Table 55. Key Suppliers of Raw Materials
- Table 56. EPB Motor Distributors List
- Table 57. EPB Motor Customer List
- Table 58. Global EPB Motor Sales Forecast by Region (2025-2030) & (K Units)
- Table 59. Global EPB Motor Revenue Forecast by Region (2025-2030) & (\$ millions)
- Table 60. Americas EPB Motor Sales Forecast by Country (2025-2030) & (K Units)
- Table 61. Americas EPB Motor Annual Revenue Forecast by Country (2025-2030) & (\$ millions)
- Table 62. APAC EPB Motor Sales Forecast by Region (2025-2030) & (K Units)
- Table 63. APAC EPB Motor Annual Revenue Forecast by Region (2025-2030) & (\$ millions)
- Table 64. Europe EPB Motor Sales Forecast by Country (2025-2030) & (K Units)
- Table 65. Europe EPB Motor Revenue Forecast by Country (2025-2030) & (\$ millions)
- Table 66. Middle East & Africa EPB Motor Sales Forecast by Country (2025-2030) & (K Units)
- Table 67. Middle East & Africa EPB Motor Revenue Forecast by Country (2025-2030) & (\$ millions)



- Table 68. Global EPB Motor Sales Forecast by Type (2025-2030) & (K Units)
- Table 69. Global EPB Motor Revenue Forecast by Type (2025-2030) & (\$ millions)
- Table 70. Global EPB Motor Sales Forecast by Application (2025-2030) & (K Units)
- Table 71. Global EPB Motor Revenue Forecast by Application (2025-2030) & (\$ millions)
- Table 72. Mabuchi Motor Basic Information, EPB Motor Manufacturing Base, Sales Area and Its Competitors
- Table 73. Mabuchi Motor EPB Motor Product Portfolios and Specifications
- Table 74. Mabuchi Motor EPB Motor Sales (K Units), Revenue (\$ Million), Price (US\$/Unit) and Gross Margin (2019-2024)
- Table 75. Mabuchi Motor Main Business
- Table 76. Mabuchi Motor Latest Developments
- Table 77. Continental Basic Information, EPB Motor Manufacturing Base, Sales Area and Its Competitors
- Table 78. Continental EPB Motor Product Portfolios and Specifications
- Table 79. Continental EPB Motor Sales (K Units), Revenue (\$ Million), Price (US\$/Unit) and Gross Margin (2019-2024)
- Table 80. Continental Main Business
- Table 81. Continental Latest Developments
- Table 82. Johnson Electric Basic Information, EPB Motor Manufacturing Base, Sales Area and Its Competitors
- Table 83. Johnson Electric EPB Motor Product Portfolios and Specifications
- Table 84. Johnson Electric EPB Motor Sales (K Units), Revenue (\$ Million), Price (US\$/Unit) and Gross Margin (2019-2024)
- Table 85. Johnson Electric Main Business
- Table 86. Johnson Electric Latest Developments
- Table 87. Keyang Electric Machinery Basic Information, EPB Motor Manufacturing
- Base, Sales Area and Its Competitors
- Table 88. Keyang Electric Machinery EPB Motor Product Portfolios and Specifications
- Table 89. Keyang Electric Machinery EPB Motor Sales (K Units), Revenue (\$ Million),
- Price (US\$/Unit) and Gross Margin (2019-2024)
- Table 90. Keyang Electric Machinery Main Business
- Table 91. Keyang Electric Machinery Latest Developments
- Table 92. CCG Basic Information, EPB Motor Manufacturing Base, Sales Area and Its Competitors
- Table 93. CCG EPB Motor Product Portfolios and Specifications
- Table 94. CCG EPB Motor Sales (K Units), Revenue (\$ Million), Price (US\$/Unit) and Gross Margin (2019-2024)
- Table 95. CCG Main Business



Table 96. CCG Latest Developments

Table 97. F&C Basic Information, EPB Motor Manufacturing Base, Sales Area and Its Competitors

Table 98. F&C EPB Motor Product Portfolios and Specifications

Table 99. F&C EPB Motor Sales (K Units), Revenue (\$ Million), Price (US\$/Unit) and Gross Margin (2019-2024)

Table 100. F&C Main Business

Table 101. F&C Latest Developments

Table 102. Jingcheng car industry Basic Information, EPB Motor Manufacturing Base,

Sales Area and Its Competitors

Table 103. Jingcheng car industry EPB Motor Product Portfolios and Specifications

Table 104. Jingcheng car industry EPB Motor Sales (K Units), Revenue (\$ Million),

Price (US\$/Unit) and Gross Margin (2019-2024)

Table 105. Jingcheng car industry Main Business

Table 106. Jingcheng car industry Latest Developments

Table 107. Zhaowei Basic Information, EPB Motor Manufacturing Base, Sales Area and Its Competitors

Table 108. Zhaowei EPB Motor Product Portfolios and Specifications

Table 109. Zhaowei EPB Motor Sales (K Units), Revenue (\$ Million), Price (US\$/Unit) and Gross Margin (2019-2024)

Table 110. Zhaowei Main Business

Table 111. Zhaowei Latest Developments

Table 112. Hufan Basic Information, EPB Motor Manufacturing Base, Sales Area and Its Competitors

Table 113. Hufan EPB Motor Product Portfolios and Specifications

Table 114. Hufan EPB Motor Sales (K Units), Revenue (\$ Million), Price (US\$/Unit) and Gross Margin (2019-2024)

Table 115. Hufan Main Business

Table 116. Hufan Latest Developments



# **List Of Figures**

#### LIST OF FIGURES

- Figure 1. Picture of EPB Motor
- Figure 2. EPB Motor Report Years Considered
- Figure 3. Research Objectives
- Figure 4. Research Methodology
- Figure 5. Research Process and Data Source
- Figure 6. Global EPB Motor Sales Growth Rate 2019-2030 (K Units)
- Figure 7. Global EPB Motor Revenue Growth Rate 2019-2030 (\$ millions)
- Figure 8. EPB Motor Sales by Geographic Region (2019, 2023 & 2030) & (\$ millions)
- Figure 9. EPB Motor Sales Market Share by Country/Region (2023)
- Figure 10. EPB Motor Sales Market Share by Country/Region (2019, 2023 & 2030)
- Figure 11. Product Picture of Caliper Type EPB Motor
- Figure 12. Product Picture of Cable Puller Type EPB Motor
- Figure 13. Global EPB Motor Sales Market Share by Type in 2023
- Figure 14. Global EPB Motor Revenue Market Share by Type (2019-2024)
- Figure 15. EPB Motor Consumed in Passenger Car
- Figure 16. Global EPB Motor Market: Passenger Car (2019-2024) & (K Units)
- Figure 17. EPB Motor Consumed in Commercial Vehicle
- Figure 18. Global EPB Motor Market: Commercial Vehicle (2019-2024) & (K Units)
- Figure 19. Global EPB Motor Sale Market Share by Application (2023)
- Figure 20. Global EPB Motor Revenue Market Share by Application in 2023
- Figure 21. EPB Motor Sales by Company in 2023 (K Units)
- Figure 22. Global EPB Motor Sales Market Share by Company in 2023
- Figure 23. EPB Motor Revenue by Company in 2023 (\$ millions)
- Figure 24. Global EPB Motor Revenue Market Share by Company in 2023
- Figure 25. Global EPB Motor Sales Market Share by Geographic Region (2019-2024)
- Figure 26. Global EPB Motor Revenue Market Share by Geographic Region in 2023
- Figure 27. Americas EPB Motor Sales 2019-2024 (K Units)
- Figure 28. Americas EPB Motor Revenue 2019-2024 (\$ millions)
- Figure 29. APAC EPB Motor Sales 2019-2024 (K Units)
- Figure 30. APAC EPB Motor Revenue 2019-2024 (\$ millions)
- Figure 31. Europe EPB Motor Sales 2019-2024 (K Units)
- Figure 32. Europe EPB Motor Revenue 2019-2024 (\$ millions)
- Figure 33. Middle East & Africa EPB Motor Sales 2019-2024 (K Units)
- Figure 34. Middle East & Africa EPB Motor Revenue 2019-2024 (\$ millions)
- Figure 35. Americas EPB Motor Sales Market Share by Country in 2023



- Figure 36. Americas EPB Motor Revenue Market Share by Country (2019-2024)
- Figure 37. Americas EPB Motor Sales Market Share by Type (2019-2024)
- Figure 38. Americas EPB Motor Sales Market Share by Application (2019-2024)
- Figure 39. United States EPB Motor Revenue Growth 2019-2024 (\$ millions)
- Figure 40. Canada EPB Motor Revenue Growth 2019-2024 (\$ millions)
- Figure 41. Mexico EPB Motor Revenue Growth 2019-2024 (\$ millions)
- Figure 42. Brazil EPB Motor Revenue Growth 2019-2024 (\$ millions)
- Figure 43. APAC EPB Motor Sales Market Share by Region in 2023
- Figure 44. APAC EPB Motor Revenue Market Share by Region (2019-2024)
- Figure 45. APAC EPB Motor Sales Market Share by Type (2019-2024)
- Figure 46. APAC EPB Motor Sales Market Share by Application (2019-2024)
- Figure 47. China EPB Motor Revenue Growth 2019-2024 (\$ millions)
- Figure 48. Japan EPB Motor Revenue Growth 2019-2024 (\$ millions)
- Figure 49. South Korea EPB Motor Revenue Growth 2019-2024 (\$ millions)
- Figure 50. Southeast Asia EPB Motor Revenue Growth 2019-2024 (\$ millions)
- Figure 51. India EPB Motor Revenue Growth 2019-2024 (\$ millions)
- Figure 52. Australia EPB Motor Revenue Growth 2019-2024 (\$ millions)
- Figure 53. China Taiwan EPB Motor Revenue Growth 2019-2024 (\$ millions)
- Figure 54. Europe EPB Motor Sales Market Share by Country in 2023
- Figure 55. Europe EPB Motor Revenue Market Share by Country (2019-2024)
- Figure 56. Europe EPB Motor Sales Market Share by Type (2019-2024)
- Figure 57. Europe EPB Motor Sales Market Share by Application (2019-2024)
- Figure 58. Germany EPB Motor Revenue Growth 2019-2024 (\$ millions)
- Figure 59. France EPB Motor Revenue Growth 2019-2024 (\$ millions)
- Figure 60. UK EPB Motor Revenue Growth 2019-2024 (\$ millions)
- Figure 61. Italy EPB Motor Revenue Growth 2019-2024 (\$ millions)
- Figure 62. Russia EPB Motor Revenue Growth 2019-2024 (\$ millions)
- Figure 63. Middle East & Africa EPB Motor Sales Market Share by Country (2019-2024)
- Figure 64. Middle East & Africa EPB Motor Sales Market Share by Type (2019-2024)
- Figure 65. Middle East & Africa EPB Motor Sales Market Share by Application (2019-2024)
- Figure 66. Egypt EPB Motor Revenue Growth 2019-2024 (\$ millions)
- Figure 67. South Africa EPB Motor Revenue Growth 2019-2024 (\$ millions)
- Figure 68. Israel EPB Motor Revenue Growth 2019-2024 (\$ millions)
- Figure 69. Turkey EPB Motor Revenue Growth 2019-2024 (\$ millions)
- Figure 70. GCC Countries EPB Motor Revenue Growth 2019-2024 (\$ millions)
- Figure 71. Manufacturing Cost Structure Analysis of EPB Motor in 2023
- Figure 72. Manufacturing Process Analysis of EPB Motor
- Figure 73. Industry Chain Structure of EPB Motor



- Figure 74. Channels of Distribution
- Figure 75. Global EPB Motor Sales Market Forecast by Region (2025-2030)
- Figure 76. Global EPB Motor Revenue Market Share Forecast by Region (2025-2030)
- Figure 77. Global EPB Motor Sales Market Share Forecast by Type (2025-2030)
- Figure 78. Global EPB Motor Revenue Market Share Forecast by Type (2025-2030)
- Figure 79. Global EPB Motor Sales Market Share Forecast by Application (2025-2030)
- Figure 80. Global EPB Motor Revenue Market Share Forecast by Application (2025-2030)



## I would like to order

Product name: Global EPB Motor Market Growth 2024-2030

Product link: <a href="https://marketpublishers.com/r/G479FBC06094EN.html">https://marketpublishers.com/r/G479FBC06094EN.html</a>

Price: US\$ 3,660.00 (Single User License / Electronic Delivery)

If you want to order Corporate License or Hard Copy, please, contact our Customer

Service:

info@marketpublishers.com

# **Payment**

To pay by Credit Card (Visa, MasterCard, American Express, PayPal), please, click button on product page <a href="https://marketpublishers.com/r/G479FBC06094EN.html">https://marketpublishers.com/r/G479FBC06094EN.html</a>

To pay by Wire Transfer, please, fill in your contact details in the form below:

First name:		
Last name:		
Email:		
Company:		
Address:		
City:		
Zip code:		
Country:		
Tel:		
Fax:		
Your message:		
	**All fields are required	
	Custumer signature	

Please, note that by ordering from marketpublishers.com you are agreeing to our Terms & Conditions at <a href="https://marketpublishers.com/docs/terms.html">https://marketpublishers.com/docs/terms.html</a>

To place an order via fax simply print this form, fill in the information below and fax the completed form to +44 20 7900 3970