

Global Enterprise Access Control (NAC) Switches Market Growth 2023-2029

https://marketpublishers.com/r/G6A19EE7FC66EN.html

Date: December 2023

Pages: 129

Price: US\$ 3,660.00 (Single User License)

ID: G6A19EE7FC66EN

Abstracts

The report requires updating with new data and is sent in 48 hours after order is placed.

According to our LPI (LP Information) latest study, the global Enterprise Access Control (NAC) Switches market size was valued at US\$ million in 2022. With growing demand in downstream market, the Enterprise Access Control (NAC) Switches is forecast to a readjusted size of US\$ million by 2029 with a CAGR of % during review period.

The research report highlights the growth potential of the global Enterprise Access Control (NAC) Switches market. Enterprise Access Control (NAC) Switches are expected to show stable growth in the future market. However, product differentiation, reducing costs, and supply chain optimization remain crucial for the widespread adoption of Enterprise Access Control (NAC) Switches. Market players need to invest in research and development, forge strategic partnerships, and align their offerings with evolving consumer preferences to capitalize on the immense opportunities presented by the Enterprise Access Control (NAC) Switches market.

Enterprise Access Control, often referred to as Network Access Control (NAC), involves the implementation of security measures within an organization's network infrastructure to manage and control access to resources, devices, and data. NAC switches, or Network Access Control switches, are a component of this broader security framework, designed to enforce access policies and secure the network at the switch level.

The Global Mobile Economy Development Report 2023 released by GSMA Intelligence pointed out that by the end of 2022, the number of global mobile users would exceed 5.4 billion. The mobile ecosystem supports 16 million jobs directly and 12 million jobs indirectly.



According to our Communications Research Centre, in 2022, the global communication equipment was valued at US\$ 100 billion. The U.S. and China are powerhouses in the manufacture of communications equipment. According to data from the Ministry of Industry and Information Technology of China, the cumulative revenue of telecommunications services in 2022 was ?1.58 trillion, an increase of 8% over the previous year. The total amount of telecommunications business calculated at the price of the previous year reached ?1.75 trillion, a year-on-year increase of 21.3%. In the same year, the fixed Internet broadband access business revenue was ?240.2 billion, an increase of 7.1% over the previous year, and its proportion in the telecommunications business revenue decreased from 15.3% in the previous year to 15.2%, driving the telecommunications business revenue to increase by 1.1 percentage points.

Key Features:

The report on Enterprise Access Control (NAC) Switches market reflects various aspects and provide valuable insights into the industry.

Market Size and Growth: The research report provide an overview of the current size and growth of the Enterprise Access Control (NAC) Switches market. It may include historical data, market segmentation by Type (e.g., Fixed Managed, Fixed Unmanaged), and regional breakdowns.

Market Drivers and Challenges: The report can identify and analyse the factors driving the growth of the Enterprise Access Control (NAC) Switches market, such as government regulations, environmental concerns, technological advancements, and changing consumer preferences. It can also highlight the challenges faced by the industry, including infrastructure limitations, range anxiety, and high upfront costs.

Competitive Landscape: The research report provides analysis of the competitive landscape within the Enterprise Access Control (NAC) Switches market. It includes profiles of key players, their market share, strategies, and product offerings. The report can also highlight emerging players and their potential impact on the market.

Technological Developments: The research report can delve into the latest technological developments in the Enterprise Access Control (NAC) Switches industry. This include advancements in Enterprise Access Control (NAC) Switches technology, Enterprise Access Control (NAC) Switches new entrants, Enterprise Access Control



(NAC) Switches new investment, and other innovations that are shaping the future of Enterprise Access Control (NAC) Switches.

Downstream Procumbent Preference: The report can shed light on customer procumbent behaviour and adoption trends in the Enterprise Access Control (NAC) Switches market. It includes factors influencing customer ' purchasing decisions, preferences for Enterprise Access Control (NAC) Switches product.

Government Policies and Incentives: The research report analyse the impact of government policies and incentives on the Enterprise Access Control (NAC) Switches market. This may include an assessment of regulatory frameworks, subsidies, tax incentives, and other measures aimed at promoting Enterprise Access Control (NAC) Switches market. The report also evaluates the effectiveness of these policies in driving market growth.

Environmental Impact and Sustainability: The research report assess the environmental impact and sustainability aspects of the Enterprise Access Control (NAC) Switches market.

Market Forecasts and Future Outlook: Based on the analysis conducted, the research report provide market forecasts and outlook for the Enterprise Access Control (NAC) Switches industry. This includes projections of market size, growth rates, regional trends, and predictions on technological advancements and policy developments.

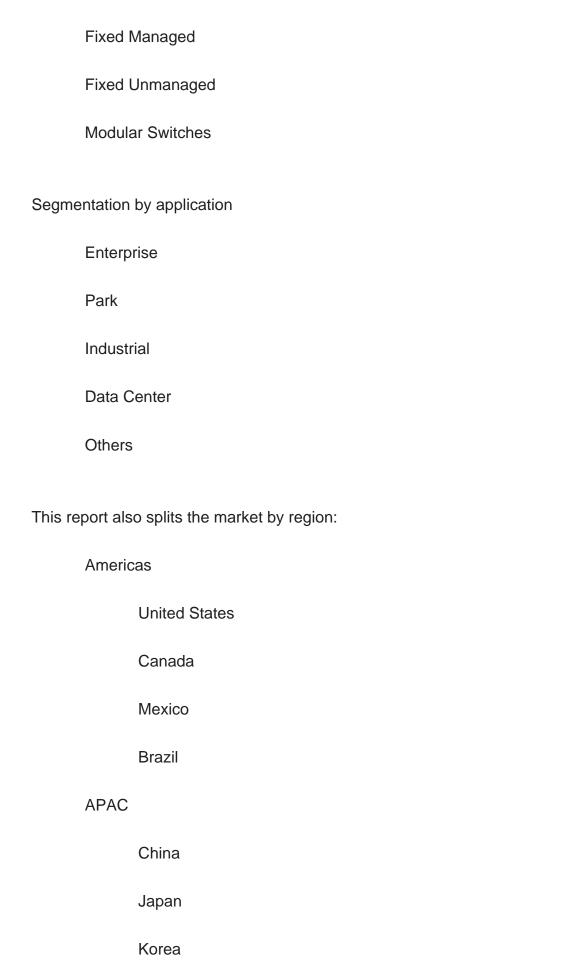
Recommendations and Opportunities: The report conclude with recommendations for industry stakeholders, policymakers, and investors. It highlights potential opportunities for market players to capitalize on emerging trends, overcome challenges, and contribute to the growth and development of the Enterprise Access Control (NAC) Switches market.

Market Segmentation:


Enterprise Access Control (NAC) Switches market is split by Type and by Application. For the period 2018-2029, the growth among segments provides accurate calculations and forecasts for consumption value by Type, and by Application in terms of volume and value.

Segmentation by type







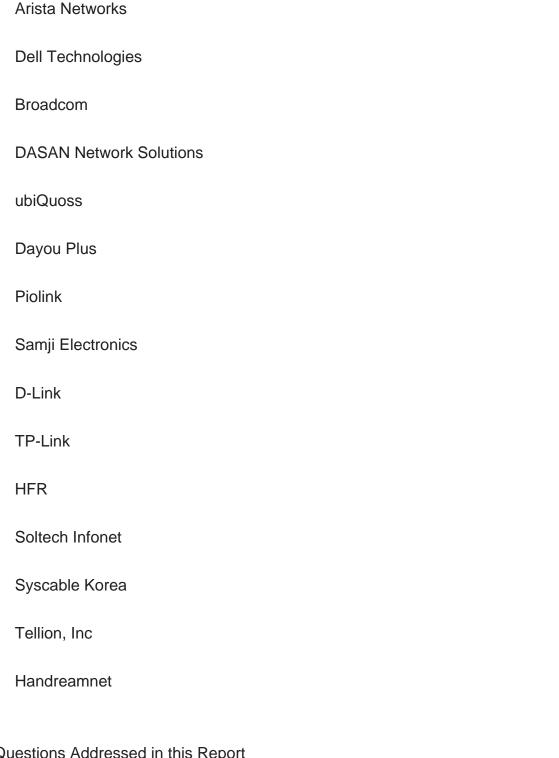


The below companies that are profiled have been selected based on inputs gathered from primary experts and analyzing the company's coverage, product portfolio, its market penetration.

Cisco

Huawei





Key Questions Addressed in this Report

What is the 10-year outlook for the global Enterprise Access Control (NAC) Switches market?

What factors are driving Enterprise Access Control (NAC) Switches market growth, globally and by region?



Which technologies are poised for the fastest growth by market and region?

How do Enterprise Access Control (NAC) Switches market opportunities vary by end market size?

How does Enterprise Access Control (NAC) Switches break out type, application?



Contents

1 SCOPE OF THE REPORT

- 1.1 Market Introduction
- 1.2 Years Considered
- 1.3 Research Objectives
- 1.4 Market Research Methodology
- 1.5 Research Process and Data Source
- 1.6 Economic Indicators
- 1.7 Currency Considered
- 1.8 Market Estimation Caveats

2 EXECUTIVE SUMMARY

- 2.1 World Market Overview
 - 2.1.1 Global Enterprise Access Control (NAC) Switches Annual Sales 2018-2029
- 2.1.2 World Current & Future Analysis for Enterprise Access Control (NAC) Switches by Geographic Region, 2018, 2022 & 2029
- 2.1.3 World Current & Future Analysis for Enterprise Access Control (NAC) Switches by Country/Region, 2018, 2022 & 2029
- 2.2 Enterprise Access Control (NAC) Switches Segment by Type
 - 2.2.1 Fixed Managed
 - 2.2.2 Fixed Unmanaged
 - 2.2.3 Modular Switches
- 2.3 Enterprise Access Control (NAC) Switches Sales by Type
- 2.3.1 Global Enterprise Access Control (NAC) Switches Sales Market Share by Type (2018-2023)
- 2.3.2 Global Enterprise Access Control (NAC) Switches Revenue and Market Share by Type (2018-2023)
- 2.3.3 Global Enterprise Access Control (NAC) Switches Sale Price by Type (2018-2023)
- 2.4 Enterprise Access Control (NAC) Switches Segment by Application
 - 2.4.1 Enterprise
 - 2.4.2 Park
 - 2.4.3 Industrial
 - 2.4.4 Data Center
 - 2.4.5 Others
- 2.5 Enterprise Access Control (NAC) Switches Sales by Application



- 2.5.1 Global Enterprise Access Control (NAC) Switches Sale Market Share by Application (2018-2023)
- 2.5.2 Global Enterprise Access Control (NAC) Switches Revenue and Market Share by Application (2018-2023)
- 2.5.3 Global Enterprise Access Control (NAC) Switches Sale Price by Application (2018-2023)

3 GLOBAL ENTERPRISE ACCESS CONTROL (NAC) SWITCHES BY COMPANY

- 3.1 Global Enterprise Access Control (NAC) Switches Breakdown Data by Company
- 3.1.1 Global Enterprise Access Control (NAC) Switches Annual Sales by Company (2018-2023)
- 3.1.2 Global Enterprise Access Control (NAC) Switches Sales Market Share by Company (2018-2023)
- 3.2 Global Enterprise Access Control (NAC) Switches Annual Revenue by Company (2018-2023)
- 3.2.1 Global Enterprise Access Control (NAC) Switches Revenue by Company (2018-2023)
- 3.2.2 Global Enterprise Access Control (NAC) Switches Revenue Market Share by Company (2018-2023)
- 3.3 Global Enterprise Access Control (NAC) Switches Sale Price by Company
- 3.4 Key Manufacturers Enterprise Access Control (NAC) Switches Producing Area Distribution, Sales Area, Product Type
- 3.4.1 Key Manufacturers Enterprise Access Control (NAC) Switches Product Location Distribution
- 3.4.2 Players Enterprise Access Control (NAC) Switches Products Offered
- 3.5 Market Concentration Rate Analysis
 - 3.5.1 Competition Landscape Analysis
 - 3.5.2 Concentration Ratio (CR3, CR5 and CR10) & (2018-2023)
- 3.6 New Products and Potential Entrants
- 3.7 Mergers & Acquisitions, Expansion

4 WORLD HISTORIC REVIEW FOR ENTERPRISE ACCESS CONTROL (NAC) SWITCHES BY GEOGRAPHIC REGION

- 4.1 World Historic Enterprise Access Control (NAC) Switches Market Size by Geographic Region (2018-2023)
- 4.1.1 Global Enterprise Access Control (NAC) Switches Annual Sales by Geographic Region (2018-2023)



- 4.1.2 Global Enterprise Access Control (NAC) Switches Annual Revenue by Geographic Region (2018-2023)
- 4.2 World Historic Enterprise Access Control (NAC) Switches Market Size by Country/Region (2018-2023)
- 4.2.1 Global Enterprise Access Control (NAC) Switches Annual Sales by Country/Region (2018-2023)
- 4.2.2 Global Enterprise Access Control (NAC) Switches Annual Revenue by Country/Region (2018-2023)
- 4.3 Americas Enterprise Access Control (NAC) Switches Sales Growth
- 4.4 APAC Enterprise Access Control (NAC) Switches Sales Growth
- 4.5 Europe Enterprise Access Control (NAC) Switches Sales Growth
- 4.6 Middle East & Africa Enterprise Access Control (NAC) Switches Sales Growth

5 AMERICAS

- 5.1 Americas Enterprise Access Control (NAC) Switches Sales by Country
- 5.1.1 Americas Enterprise Access Control (NAC) Switches Sales by Country (2018-2023)
- 5.1.2 Americas Enterprise Access Control (NAC) Switches Revenue by Country (2018-2023)
- 5.2 Americas Enterprise Access Control (NAC) Switches Sales by Type
- 5.3 Americas Enterprise Access Control (NAC) Switches Sales by Application
- 5.4 United States
- 5.5 Canada
- 5.6 Mexico
- 5.7 Brazil

6 APAC

- 6.1 APAC Enterprise Access Control (NAC) Switches Sales by Region
 - 6.1.1 APAC Enterprise Access Control (NAC) Switches Sales by Region (2018-2023)
- 6.1.2 APAC Enterprise Access Control (NAC) Switches Revenue by Region (2018-2023)
- 6.2 APAC Enterprise Access Control (NAC) Switches Sales by Type
- 6.3 APAC Enterprise Access Control (NAC) Switches Sales by Application
- 6.4 China
- 6.5 Japan
- 6.6 South Korea
- 6.7 Southeast Asia



- 6.8 India
- 6.9 Australia
- 6.10 China Taiwan

7 EUROPE

- 7.1 Europe Enterprise Access Control (NAC) Switches by Country
- 7.1.1 Europe Enterprise Access Control (NAC) Switches Sales by Country (2018-2023)
- 7.1.2 Europe Enterprise Access Control (NAC) Switches Revenue by Country (2018-2023)
- 7.2 Europe Enterprise Access Control (NAC) Switches Sales by Type
- 7.3 Europe Enterprise Access Control (NAC) Switches Sales by Application
- 7.4 Germany
- 7.5 France
- 7.6 UK
- 7.7 Italy
- 7.8 Russia

8 MIDDLE EAST & AFRICA

- 8.1 Middle East & Africa Enterprise Access Control (NAC) Switches by Country
- 8.1.1 Middle East & Africa Enterprise Access Control (NAC) Switches Sales by Country (2018-2023)
- 8.1.2 Middle East & Africa Enterprise Access Control (NAC) Switches Revenue by Country (2018-2023)
- 8.2 Middle East & Africa Enterprise Access Control (NAC) Switches Sales by Type
- 8.3 Middle East & Africa Enterprise Access Control (NAC) Switches Sales by Application
- 8.4 Egypt
- 8.5 South Africa
- 8.6 Israel
- 8.7 Turkey
- 8.8 GCC Countries

9 MARKET DRIVERS, CHALLENGES AND TRENDS

- 9.1 Market Drivers & Growth Opportunities
- 9.2 Market Challenges & Risks



9.3 Industry Trends

10 MANUFACTURING COST STRUCTURE ANALYSIS

- 10.1 Raw Material and Suppliers
- 10.2 Manufacturing Cost Structure Analysis of Enterprise Access Control (NAC) Switches
- 10.3 Manufacturing Process Analysis of Enterprise Access Control (NAC) Switches
- 10.4 Industry Chain Structure of Enterprise Access Control (NAC) Switches

11 MARKETING, DISTRIBUTORS AND CUSTOMER

- 11.1 Sales Channel
 - 11.1.1 Direct Channels
 - 11.1.2 Indirect Channels
- 11.2 Enterprise Access Control (NAC) Switches Distributors
- 11.3 Enterprise Access Control (NAC) Switches Customer

12 WORLD FORECAST REVIEW FOR ENTERPRISE ACCESS CONTROL (NAC) SWITCHES BY GEOGRAPHIC REGION

- 12.1 Global Enterprise Access Control (NAC) Switches Market Size Forecast by Region 12.1.1 Global Enterprise Access Control (NAC) Switches Forecast by Region (2024-2029)
- 12.1.2 Global Enterprise Access Control (NAC) Switches Annual Revenue Forecast by Region (2024-2029)
- 12.2 Americas Forecast by Country
- 12.3 APAC Forecast by Region
- 12.4 Europe Forecast by Country
- 12.5 Middle East & Africa Forecast by Country
- 12.6 Global Enterprise Access Control (NAC) Switches Forecast by Type
- 12.7 Global Enterprise Access Control (NAC) Switches Forecast by Application

13 KEY PLAYERS ANALYSIS

- 13.1 Cisco
 - 13.1.1 Cisco Company Information
- 13.1.2 Cisco Enterprise Access Control (NAC) Switches Product Portfolios and Specifications



- 13.1.3 Cisco Enterprise Access Control (NAC) Switches Sales, Revenue, Price and Gross Margin (2018-2023)
 - 13.1.4 Cisco Main Business Overview
 - 13.1.5 Cisco Latest Developments
- 13.2 Huawei
 - 13.2.1 Huawei Company Information
- 13.2.2 Huawei Enterprise Access Control (NAC) Switches Product Portfolios and Specifications
- 13.2.3 Huawei Enterprise Access Control (NAC) Switches Sales, Revenue, Price and Gross Margin (2018-2023)
 - 13.2.4 Huawei Main Business Overview
 - 13.2.5 Huawei Latest Developments
- 13.3 Arista Networks
- 13.3.1 Arista Networks Company Information
- 13.3.2 Arista Networks Enterprise Access Control (NAC) Switches Product Portfolios and Specifications
- 13.3.3 Arista Networks Enterprise Access Control (NAC) Switches Sales, Revenue, Price and Gross Margin (2018-2023)
 - 13.3.4 Arista Networks Main Business Overview
 - 13.3.5 Arista Networks Latest Developments
- 13.4 Dell Technologies
 - 13.4.1 Dell Technologies Company Information
- 13.4.2 Dell Technologies Enterprise Access Control (NAC) Switches Product Portfolios and Specifications
- 13.4.3 Dell Technologies Enterprise Access Control (NAC) Switches Sales, Revenue, Price and Gross Margin (2018-2023)
 - 13.4.4 Dell Technologies Main Business Overview
 - 13.4.5 Dell Technologies Latest Developments
- 13.5 Broadcom
 - 13.5.1 Broadcom Company Information
- 13.5.2 Broadcom Enterprise Access Control (NAC) Switches Product Portfolios and Specifications
- 13.5.3 Broadcom Enterprise Access Control (NAC) Switches Sales, Revenue, Price and Gross Margin (2018-2023)
 - 13.5.4 Broadcom Main Business Overview
 - 13.5.5 Broadcom Latest Developments
- 13.6 DASAN Network Solutions
 - 13.6.1 DASAN Network Solutions Company Information
- 13.6.2 DASAN Network Solutions Enterprise Access Control (NAC) Switches Product



Portfolios and Specifications

- 13.6.3 DASAN Network Solutions Enterprise Access Control (NAC) Switches Sales, Revenue, Price and Gross Margin (2018-2023)
 - 13.6.4 DASAN Network Solutions Main Business Overview
 - 13.6.5 DASAN Network Solutions Latest Developments
- 13.7 ubiQuoss
 - 13.7.1 ubiQuoss Company Information
- 13.7.2 ubiQuoss Enterprise Access Control (NAC) Switches Product Portfolios and Specifications
- 13.7.3 ubiQuoss Enterprise Access Control (NAC) Switches Sales, Revenue, Price and Gross Margin (2018-2023)
 - 13.7.4 ubiQuoss Main Business Overview
 - 13.7.5 ubiQuoss Latest Developments
- 13.8 Dayou Plus
 - 13.8.1 Dayou Plus Company Information
- 13.8.2 Dayou Plus Enterprise Access Control (NAC) Switches Product Portfolios and Specifications
- 13.8.3 Dayou Plus Enterprise Access Control (NAC) Switches Sales, Revenue, Price and Gross Margin (2018-2023)
 - 13.8.4 Dayou Plus Main Business Overview
 - 13.8.5 Dayou Plus Latest Developments
- 13.9 Piolink
 - 13.9.1 Piolink Company Information
- 13.9.2 Piolink Enterprise Access Control (NAC) Switches Product Portfolios and Specifications
- 13.9.3 Piolink Enterprise Access Control (NAC) Switches Sales, Revenue, Price and Gross Margin (2018-2023)
 - 13.9.4 Piolink Main Business Overview
 - 13.9.5 Piolink Latest Developments
- 13.10 Samji Electronics
 - 13.10.1 Samji Electronics Company Information
- 13.10.2 Samji Electronics Enterprise Access Control (NAC) Switches Product Portfolios and Specifications
- 13.10.3 Samji Electronics Enterprise Access Control (NAC) Switches Sales, Revenue, Price and Gross Margin (2018-2023)
 - 13.10.4 Samji Electronics Main Business Overview
 - 13.10.5 Samji Electronics Latest Developments
- 13.11 D-Link
- 13.11.1 D-Link Company Information



- 13.11.2 D-Link Enterprise Access Control (NAC) Switches Product Portfolios and Specifications
- 13.11.3 D-Link Enterprise Access Control (NAC) Switches Sales, Revenue, Price and Gross Margin (2018-2023)
 - 13.11.4 D-Link Main Business Overview
 - 13.11.5 D-Link Latest Developments
- 13.12 TP-Link
 - 13.12.1 TP-Link Company Information
- 13.12.2 TP-Link Enterprise Access Control (NAC) Switches Product Portfolios and Specifications
- 13.12.3 TP-Link Enterprise Access Control (NAC) Switches Sales, Revenue, Price and Gross Margin (2018-2023)
 - 13.12.4 TP-Link Main Business Overview
 - 13.12.5 TP-Link Latest Developments
- 13.13 HFR
- 13.13.1 HFR Company Information
- 13.13.2 HFR Enterprise Access Control (NAC) Switches Product Portfolios and Specifications
- 13.13.3 HFR Enterprise Access Control (NAC) Switches Sales, Revenue, Price and Gross Margin (2018-2023)
 - 13.13.4 HFR Main Business Overview
 - 13.13.5 HFR Latest Developments
- 13.14 Soltech Infonet
 - 13.14.1 Soltech Infonet Company Information
- 13.14.2 Soltech Infonet Enterprise Access Control (NAC) Switches Product Portfolios and Specifications
- 13.14.3 Soltech Infonet Enterprise Access Control (NAC) Switches Sales, Revenue, Price and Gross Margin (2018-2023)
 - 13.14.4 Soltech Infonet Main Business Overview
 - 13.14.5 Soltech Infonet Latest Developments
- 13.15 Syscable Korea
 - 13.15.1 Syscable Korea Company Information
- 13.15.2 Syscable Korea Enterprise Access Control (NAC) Switches Product Portfolios and Specifications
- 13.15.3 Syscable Korea Enterprise Access Control (NAC) Switches Sales, Revenue, Price and Gross Margin (2018-2023)
 - 13.15.4 Syscable Korea Main Business Overview
 - 13.15.5 Syscable Korea Latest Developments
- 13.16 Tellion, Inc



- 13.16.1 Tellion, Inc Company Information
- 13.16.2 Tellion, Inc Enterprise Access Control (NAC) Switches Product Portfolios and Specifications
- 13.16.3 Tellion, Inc Enterprise Access Control (NAC) Switches Sales, Revenue, Price and Gross Margin (2018-2023)
 - 13.16.4 Tellion, Inc Main Business Overview
 - 13.16.5 Tellion, Inc Latest Developments
- 13.17 Handreamnet
 - 13.17.1 Handreamnet Company Information
- 13.17.2 Handreamnet Enterprise Access Control (NAC) Switches Product Portfolios and Specifications
- 13.17.3 Handreamnet Enterprise Access Control (NAC) Switches Sales, Revenue, Price and Gross Margin (2018-2023)
 - 13.17.4 Handreamnet Main Business Overview
 - 13.17.5 Handreamnet Latest Developments

14 RESEARCH FINDINGS AND CONCLUSION



List Of Tables

LIST OF TABLES

Table 1. Enterprise Access Control (NAC) Switches Annual Sales CAGR by Geographic Region (2018, 2022 & 2029) & (\$ millions)

Table 2. Enterprise Access Control (NAC) Switches Annual Sales CAGR by Country/Region (2018, 2022 & 2029) & (\$ millions)

Table 3. Major Players of Fixed Managed

Table 4. Major Players of Fixed Unmanaged

Table 5. Major Players of Modular Switches

Table 6. Global Enterprise Access Control (NAC) Switches Sales by Type (2018-2023) & (K Units)

Table 7. Global Enterprise Access Control (NAC) Switches Sales Market Share by Type (2018-2023)

Table 8. Global Enterprise Access Control (NAC) Switches Revenue by Type (2018-2023) & (\$ million)

Table 9. Global Enterprise Access Control (NAC) Switches Revenue Market Share by Type (2018-2023)

Table 10. Global Enterprise Access Control (NAC) Switches Sale Price by Type (2018-2023) & (US\$/Unit)

Table 11. Global Enterprise Access Control (NAC) Switches Sales by Application (2018-2023) & (K Units)

Table 12. Global Enterprise Access Control (NAC) Switches Sales Market Share by Application (2018-2023)

Table 13. Global Enterprise Access Control (NAC) Switches Revenue by Application (2018-2023)

Table 14. Global Enterprise Access Control (NAC) Switches Revenue Market Share by Application (2018-2023)

Table 15. Global Enterprise Access Control (NAC) Switches Sale Price by Application (2018-2023) & (US\$/Unit)

Table 16. Global Enterprise Access Control (NAC) Switches Sales by Company (2018-2023) & (K Units)

Table 17. Global Enterprise Access Control (NAC) Switches Sales Market Share by Company (2018-2023)

Table 18. Global Enterprise Access Control (NAC) Switches Revenue by Company (2018-2023) (\$ Millions)

Table 19. Global Enterprise Access Control (NAC) Switches Revenue Market Share by Company (2018-2023)



- Table 20. Global Enterprise Access Control (NAC) Switches Sale Price by Company (2018-2023) & (US\$/Unit)
- Table 21. Key Manufacturers Enterprise Access Control (NAC) Switches Producing Area Distribution and Sales Area
- Table 22. Players Enterprise Access Control (NAC) Switches Products Offered
- Table 23. Enterprise Access Control (NAC) Switches Concentration Ratio (CR3, CR5 and CR10) & (2018-2023)
- Table 24. New Products and Potential Entrants
- Table 25. Mergers & Acquisitions, Expansion
- Table 26. Global Enterprise Access Control (NAC) Switches Sales by Geographic Region (2018-2023) & (K Units)
- Table 27. Global Enterprise Access Control (NAC) Switches Sales Market Share Geographic Region (2018-2023)
- Table 28. Global Enterprise Access Control (NAC) Switches Revenue by Geographic Region (2018-2023) & (\$ millions)
- Table 29. Global Enterprise Access Control (NAC) Switches Revenue Market Share by Geographic Region (2018-2023)
- Table 30. Global Enterprise Access Control (NAC) Switches Sales by Country/Region (2018-2023) & (K Units)
- Table 31. Global Enterprise Access Control (NAC) Switches Sales Market Share by Country/Region (2018-2023)
- Table 32. Global Enterprise Access Control (NAC) Switches Revenue by Country/Region (2018-2023) & (\$ millions)
- Table 33. Global Enterprise Access Control (NAC) Switches Revenue Market Share by Country/Region (2018-2023)
- Table 34. Americas Enterprise Access Control (NAC) Switches Sales by Country (2018-2023) & (K Units)
- Table 35. Americas Enterprise Access Control (NAC) Switches Sales Market Share by Country (2018-2023)
- Table 36. Americas Enterprise Access Control (NAC) Switches Revenue by Country (2018-2023) & (\$ Millions)
- Table 37. Americas Enterprise Access Control (NAC) Switches Revenue Market Share by Country (2018-2023)
- Table 38. Americas Enterprise Access Control (NAC) Switches Sales by Type (2018-2023) & (K Units)
- Table 39. Americas Enterprise Access Control (NAC) Switches Sales by Application (2018-2023) & (K Units)
- Table 40. APAC Enterprise Access Control (NAC) Switches Sales by Region (2018-2023) & (K Units)



Table 41. APAC Enterprise Access Control (NAC) Switches Sales Market Share by Region (2018-2023)

Table 42. APAC Enterprise Access Control (NAC) Switches Revenue by Region (2018-2023) & (\$ Millions)

Table 43. APAC Enterprise Access Control (NAC) Switches Revenue Market Share by Region (2018-2023)

Table 44. APAC Enterprise Access Control (NAC) Switches Sales by Type (2018-2023) & (K Units)

Table 45. APAC Enterprise Access Control (NAC) Switches Sales by Application (2018-2023) & (K Units)

Table 46. Europe Enterprise Access Control (NAC) Switches Sales by Country (2018-2023) & (K Units)

Table 47. Europe Enterprise Access Control (NAC) Switches Sales Market Share by Country (2018-2023)

Table 48. Europe Enterprise Access Control (NAC) Switches Revenue by Country (2018-2023) & (\$ Millions)

Table 49. Europe Enterprise Access Control (NAC) Switches Revenue Market Share by Country (2018-2023)

Table 50. Europe Enterprise Access Control (NAC) Switches Sales by Type (2018-2023) & (K Units)

Table 51. Europe Enterprise Access Control (NAC) Switches Sales by Application (2018-2023) & (K Units)

Table 52. Middle East & Africa Enterprise Access Control (NAC) Switches Sales by Country (2018-2023) & (K Units)

Table 53. Middle East & Africa Enterprise Access Control (NAC) Switches Sales Market Share by Country (2018-2023)

Table 54. Middle East & Africa Enterprise Access Control (NAC) Switches Revenue by Country (2018-2023) & (\$ Millions)

Table 55. Middle East & Africa Enterprise Access Control (NAC) Switches Revenue Market Share by Country (2018-2023)

Table 56. Middle East & Africa Enterprise Access Control (NAC) Switches Sales by Type (2018-2023) & (K Units)

Table 57. Middle East & Africa Enterprise Access Control (NAC) Switches Sales by Application (2018-2023) & (K Units)

Table 58. Key Market Drivers & Growth Opportunities of Enterprise Access Control (NAC) Switches

Table 59. Key Market Challenges & Risks of Enterprise Access Control (NAC) Switches

Table 60. Key Industry Trends of Enterprise Access Control (NAC) Switches

Table 61. Enterprise Access Control (NAC) Switches Raw Material



- Table 62. Key Suppliers of Raw Materials
- Table 63. Enterprise Access Control (NAC) Switches Distributors List
- Table 64. Enterprise Access Control (NAC) Switches Customer List
- Table 65. Global Enterprise Access Control (NAC) Switches Sales Forecast by Region (2024-2029) & (K Units)
- Table 66. Global Enterprise Access Control (NAC) Switches Revenue Forecast by Region (2024-2029) & (\$ millions)
- Table 67. Americas Enterprise Access Control (NAC) Switches Sales Forecast by Country (2024-2029) & (K Units)
- Table 68. Americas Enterprise Access Control (NAC) Switches Revenue Forecast by Country (2024-2029) & (\$ millions)
- Table 69. APAC Enterprise Access Control (NAC) Switches Sales Forecast by Region (2024-2029) & (K Units)
- Table 70. APAC Enterprise Access Control (NAC) Switches Revenue Forecast by Region (2024-2029) & (\$ millions)
- Table 71. Europe Enterprise Access Control (NAC) Switches Sales Forecast by Country (2024-2029) & (K Units)
- Table 72. Europe Enterprise Access Control (NAC) Switches Revenue Forecast by Country (2024-2029) & (\$ millions)
- Table 73. Middle East & Africa Enterprise Access Control (NAC) Switches Sales Forecast by Country (2024-2029) & (K Units)
- Table 74. Middle East & Africa Enterprise Access Control (NAC) Switches Revenue Forecast by Country (2024-2029) & (\$ millions)
- Table 75. Global Enterprise Access Control (NAC) Switches Sales Forecast by Type (2024-2029) & (K Units)
- Table 76. Global Enterprise Access Control (NAC) Switches Revenue Forecast by Type (2024-2029) & (\$ Millions)
- Table 77. Global Enterprise Access Control (NAC) Switches Sales Forecast by Application (2024-2029) & (K Units)
- Table 78. Global Enterprise Access Control (NAC) Switches Revenue Forecast by Application (2024-2029) & (\$ Millions)
- Table 79. Cisco Basic Information, Enterprise Access Control (NAC) Switches Manufacturing Base, Sales Area and Its Competitors
- Table 80. Cisco Enterprise Access Control (NAC) Switches Product Portfolios and Specifications
- Table 81. Cisco Enterprise Access Control (NAC) Switches Sales (K Units), Revenue (\$ Million), Price (US\$/Unit) and Gross Margin (2018-2023)
- Table 82. Cisco Main Business
- Table 83. Cisco Latest Developments



Table 84. Huawei Basic Information, Enterprise Access Control (NAC) Switches Manufacturing Base, Sales Area and Its Competitors

Table 85. Huawei Enterprise Access Control (NAC) Switches Product Portfolios and Specifications

Table 86. Huawei Enterprise Access Control (NAC) Switches Sales (K Units), Revenue (\$ Million), Price (US\$/Unit) and Gross Margin (2018-2023)

Table 87. Huawei Main Business

Table 88. Huawei Latest Developments

Table 89. Arista Networks Basic Information, Enterprise Access Control (NAC) Switches Manufacturing Base, Sales Area and Its Competitors

Table 90. Arista Networks Enterprise Access Control (NAC) Switches Product Portfolios and Specifications

Table 91. Arista Networks Enterprise Access Control (NAC) Switches Sales (K Units),

Revenue (\$ Million), Price (US\$/Unit) and Gross Margin (2018-2023)

Table 92. Arista Networks Main Business

Table 93. Arista Networks Latest Developments

Table 94. Dell Technologies Basic Information, Enterprise Access Control (NAC)

Switches Manufacturing Base, Sales Area and Its Competitors

Table 95. Dell Technologies Enterprise Access Control (NAC) Switches Product Portfolios and Specifications

Table 96. Dell Technologies Enterprise Access Control (NAC) Switches Sales (K Units),

Revenue (\$ Million), Price (US\$/Unit) and Gross Margin (2018-2023)

Table 97. Dell Technologies Main Business

Table 98. Dell Technologies Latest Developments

Table 99. Broadcom Basic Information, Enterprise Access Control (NAC) Switches Manufacturing Base, Sales Area and Its Competitors

Table 100. Broadcom Enterprise Access Control (NAC) Switches Product Portfolios and Specifications

Table 101. Broadcom Enterprise Access Control (NAC) Switches Sales (K Units),

Revenue (\$ Million), Price (US\$/Unit) and Gross Margin (2018-2023)

Table 102. Broadcom Main Business

Table 103. Broadcom Latest Developments

Table 104. DASAN Network Solutions Basic Information, Enterprise Access Control

(NAC) Switches Manufacturing Base, Sales Area and Its Competitors

Table 105. DASAN Network Solutions Enterprise Access Control (NAC) Switches Product Portfolios and Specifications

Table 106. DASAN Network Solutions Enterprise Access Control (NAC) Switches Sales (K Units), Revenue (\$ Million), Price (US\$/Unit) and Gross Margin (2018-2023)

Table 107. DASAN Network Solutions Main Business



Table 108. DASAN Network Solutions Latest Developments

Table 109. ubiQuoss Basic Information, Enterprise Access Control (NAC) Switches Manufacturing Base, Sales Area and Its Competitors

Table 110. ubiQuoss Enterprise Access Control (NAC) Switches Product Portfolios and Specifications

Table 111. ubiQuoss Enterprise Access Control (NAC) Switches Sales (K Units),

Revenue (\$ Million), Price (US\$/Unit) and Gross Margin (2018-2023)

Table 112. ubiQuoss Main Business

Table 113. ubiQuoss Latest Developments

Table 114. Dayou Plus Basic Information, Enterprise Access Control (NAC) Switches Manufacturing Base, Sales Area and Its Competitors

Table 115. Dayou Plus Enterprise Access Control (NAC) Switches Product Portfolios and Specifications

Table 116. Dayou Plus Enterprise Access Control (NAC) Switches Sales (K Units),

Revenue (\$ Million), Price (US\$/Unit) and Gross Margin (2018-2023)

Table 117. Dayou Plus Main Business

Table 118. Dayou Plus Latest Developments

Table 119. Piolink Basic Information, Enterprise Access Control (NAC) Switches Manufacturing Base, Sales Area and Its Competitors

Table 120. Piolink Enterprise Access Control (NAC) Switches Product Portfolios and Specifications

Table 121. Piolink Enterprise Access Control (NAC) Switches Sales (K Units), Revenue (\$ Million), Price (US\$/Unit) and Gross Margin (2018-2023)

Table 122. Piolink Main Business

Table 123. Piolink Latest Developments

Table 124. Samji Electronics Basic Information, Enterprise Access Control (NAC)

Switches Manufacturing Base, Sales Area and Its Competitors

Table 125. Samji Electronics Enterprise Access Control (NAC) Switches Product Portfolios and Specifications

Table 126. Samji Electronics Enterprise Access Control (NAC) Switches Sales (K

Units), Revenue (\$ Million), Price (US\$/Unit) and Gross Margin (2018-2023)

Table 127. Samji Electronics Main Business

Table 128. Samji Electronics Latest Developments

Table 129. D-Link Basic Information, Enterprise Access Control (NAC) Switches Manufacturing Base, Sales Area and Its Competitors

Table 130. D-Link Enterprise Access Control (NAC) Switches Product Portfolios and Specifications

Table 131. D-Link Enterprise Access Control (NAC) Switches Sales (K Units), Revenue (\$ Million), Price (US\$/Unit) and Gross Margin (2018-2023)



Table 132. D-Link Main Business

Table 133. D-Link Latest Developments

Table 134. TP-Link Basic Information, Enterprise Access Control (NAC) Switches

Manufacturing Base, Sales Area and Its Competitors

Table 135. TP-Link Enterprise Access Control (NAC) Switches Product Portfolios and Specifications

Table 136. TP-Link Enterprise Access Control (NAC) Switches Sales (K Units),

Revenue (\$ Million), Price (US\$/Unit) and Gross Margin (2018-2023)

Table 137. TP-Link Main Business

Table 138. TP-Link Latest Developments

Table 139. HFR Basic Information, Enterprise Access Control (NAC) Switches

Manufacturing Base, Sales Area and Its Competitors

Table 140. HFR Enterprise Access Control (NAC) Switches Product Portfolios and Specifications

Table 141. HFR Enterprise Access Control (NAC) Switches Sales (K Units), Revenue (\$ Million), Price (US\$/Unit) and Gross Margin (2018-2023)

Table 142. HFR Main Business

Table 143. HFR Latest Developments

Table 144. Soltech Infonet Basic Information, Enterprise Access Control (NAC)

Switches Manufacturing Base, Sales Area and Its Competitors

Table 145. Soltech Infonet Enterprise Access Control (NAC) Switches Product Portfolios and Specifications

Table 146. Soltech Infonet Enterprise Access Control (NAC) Switches Sales (K Units),

Revenue (\$ Million), Price (US\$/Unit) and Gross Margin (2018-2023)

Table 147. Soltech Infonet Main Business

Table 148. Soltech Infonet Latest Developments

Table 149. Syscable Korea Basic Information, Enterprise Access Control (NAC)

Switches Manufacturing Base, Sales Area and Its Competitors

Table 150. Syscable Korea Enterprise Access Control (NAC) Switches Product Portfolios and Specifications

Table 151. Syscable Korea Enterprise Access Control (NAC) Switches Sales (K Units),

Revenue (\$ Million), Price (US\$/Unit) and Gross Margin (2018-2023)

Table 152. Syscable Korea Main Business

Table 153. Syscable Korea Latest Developments

Table 154. Tellion, Inc Basic Information, Enterprise Access Control (NAC) Switches Manufacturing Base, Sales Area and Its Competitors

Table 155. Tellion, Inc Enterprise Access Control (NAC) Switches Product Portfolios and Specifications

Table 156. Tellion, Inc Enterprise Access Control (NAC) Switches Sales (K Units),



Revenue (\$ Million), Price (US\$/Unit) and Gross Margin (2018-2023)

Table 157. Tellion, Inc Main Business

Table 158. Tellion, Inc Latest Developments

Table 159. Handreamnet Basic Information, Enterprise Access Control (NAC) Switches Manufacturing Base, Sales Area and Its Competitors

Table 160. Handreamnet Enterprise Access Control (NAC) Switches Product Portfolios and Specifications

Table 161. Handreamnet Enterprise Access Control (NAC) Switches Sales (K Units),

Revenue (\$ Million), Price (US\$/Unit) and Gross Margin (2018-2023)

Table 162. Handreamnet Main Business

Table 163. Handreamnet Latest Developments



List Of Figures

LIST OF FIGURES

- Figure 1. Picture of Enterprise Access Control (NAC) Switches
- Figure 2. Enterprise Access Control (NAC) Switches Report Years Considered
- Figure 3. Research Objectives
- Figure 4. Research Methodology
- Figure 5. Research Process and Data Source
- Figure 6. Global Enterprise Access Control (NAC) Switches Sales Growth Rate 2018-2029 (K Units)
- Figure 7. Global Enterprise Access Control (NAC) Switches Revenue Growth Rate 2018-2029 (\$ Millions)
- Figure 8. Enterprise Access Control (NAC) Switches Sales by Region (2018, 2022 & 2029) & (\$ Millions)
- Figure 9. Product Picture of Fixed Managed
- Figure 10. Product Picture of Fixed Unmanaged
- Figure 11. Product Picture of Modular Switches
- Figure 12. Global Enterprise Access Control (NAC) Switches Sales Market Share by Type in 2022
- Figure 13. Global Enterprise Access Control (NAC) Switches Revenue Market Share by Type (2018-2023)
- Figure 14. Enterprise Access Control (NAC) Switches Consumed in Enterprise
- Figure 15. Global Enterprise Access Control (NAC) Switches Market: Enterprise (2018-2023) & (K Units)
- Figure 16. Enterprise Access Control (NAC) Switches Consumed in Park
- Figure 17. Global Enterprise Access Control (NAC) Switches Market: Park (2018-2023) & (K Units)
- Figure 18. Enterprise Access Control (NAC) Switches Consumed in Industrial
- Figure 19. Global Enterprise Access Control (NAC) Switches Market: Industrial (2018-2023) & (K Units)
- Figure 20. Enterprise Access Control (NAC) Switches Consumed in Data Center
- Figure 21. Global Enterprise Access Control (NAC) Switches Market: Data Center (2018-2023) & (K Units)
- Figure 22. Enterprise Access Control (NAC) Switches Consumed in Others
- Figure 23. Global Enterprise Access Control (NAC) Switches Market: Others (2018-2023) & (K Units)
- Figure 24. Global Enterprise Access Control (NAC) Switches Sales Market Share by Application (2022)



- Figure 25. Global Enterprise Access Control (NAC) Switches Revenue Market Share by Application in 2022
- Figure 26. Enterprise Access Control (NAC) Switches Sales Market by Company in 2022 (K Units)
- Figure 27. Global Enterprise Access Control (NAC) Switches Sales Market Share by Company in 2022
- Figure 28. Enterprise Access Control (NAC) Switches Revenue Market by Company in 2022 (\$ Million)
- Figure 29. Global Enterprise Access Control (NAC) Switches Revenue Market Share by Company in 2022
- Figure 30. Global Enterprise Access Control (NAC) Switches Sales Market Share by Geographic Region (2018-2023)
- Figure 31. Global Enterprise Access Control (NAC) Switches Revenue Market Share by Geographic Region in 2022
- Figure 32. Americas Enterprise Access Control (NAC) Switches Sales 2018-2023 (K Units)
- Figure 33. Americas Enterprise Access Control (NAC) Switches Revenue 2018-2023 (\$ Millions)
- Figure 34. APAC Enterprise Access Control (NAC) Switches Sales 2018-2023 (K Units)
- Figure 35. APAC Enterprise Access Control (NAC) Switches Revenue 2018-2023 (\$ Millions)
- Figure 36. Europe Enterprise Access Control (NAC) Switches Sales 2018-2023 (K Units)
- Figure 37. Europe Enterprise Access Control (NAC) Switches Revenue 2018-2023 (\$ Millions)
- Figure 38. Middle East & Africa Enterprise Access Control (NAC) Switches Sales 2018-2023 (K Units)
- Figure 39. Middle East & Africa Enterprise Access Control (NAC) Switches Revenue 2018-2023 (\$ Millions)
- Figure 40. Americas Enterprise Access Control (NAC) Switches Sales Market Share by Country in 2022
- Figure 41. Americas Enterprise Access Control (NAC) Switches Revenue Market Share by Country in 2022
- Figure 42. Americas Enterprise Access Control (NAC) Switches Sales Market Share by Type (2018-2023)
- Figure 43. Americas Enterprise Access Control (NAC) Switches Sales Market Share by Application (2018-2023)
- Figure 44. United States Enterprise Access Control (NAC) Switches Revenue Growth 2018-2023 (\$ Millions)



Figure 45. Canada Enterprise Access Control (NAC) Switches Revenue Growth 2018-2023 (\$ Millions)

Figure 46. Mexico Enterprise Access Control (NAC) Switches Revenue Growth 2018-2023 (\$ Millions)

Figure 47. Brazil Enterprise Access Control (NAC) Switches Revenue Growth 2018-2023 (\$ Millions)

Figure 48. APAC Enterprise Access Control (NAC) Switches Sales Market Share by Region in 2022

Figure 49. APAC Enterprise Access Control (NAC) Switches Revenue Market Share by Regions in 2022

Figure 50. APAC Enterprise Access Control (NAC) Switches Sales Market Share by Type (2018-2023)

Figure 51. APAC Enterprise Access Control (NAC) Switches Sales Market Share by Application (2018-2023)

Figure 52. China Enterprise Access Control (NAC) Switches Revenue Growth 2018-2023 (\$ Millions)

Figure 53. Japan Enterprise Access Control (NAC) Switches Revenue Growth 2018-2023 (\$ Millions)

Figure 54. South Korea Enterprise Access Control (NAC) Switches Revenue Growth 2018-2023 (\$ Millions)

Figure 55. Southeast Asia Enterprise Access Control (NAC) Switches Revenue Growth 2018-2023 (\$ Millions)

Figure 56. India Enterprise Access Control (NAC) Switches Revenue Growth 2018-2023 (\$ Millions)

Figure 57. Australia Enterprise Access Control (NAC) Switches Revenue Growth 2018-2023 (\$ Millions)

Figure 58. China Taiwan Enterprise Access Control (NAC) Switches Revenue Growth 2018-2023 (\$ Millions)

Figure 59. Europe Enterprise Access Control (NAC) Switches Sales Market Share by Country in 2022

Figure 60. Europe Enterprise Access Control (NAC) Switches Revenue Market Share by Country in 2022

Figure 61. Europe Enterprise Access Control (NAC) Switches Sales Market Share by Type (2018-2023)

Figure 62. Europe Enterprise Access Control (NAC) Switches Sales Market Share by Application (2018-2023)

Figure 63. Germany Enterprise Access Control (NAC) Switches Revenue Growth 2018-2023 (\$ Millions)

Figure 64. France Enterprise Access Control (NAC) Switches Revenue Growth



2018-2023 (\$ Millions)

Figure 65. UK Enterprise Access Control (NAC) Switches Revenue Growth 2018-2023 (\$ Millions)

Figure 66. Italy Enterprise Access Control (NAC) Switches Revenue Growth 2018-2023 (\$ Millions)

Figure 67. Russia Enterprise Access Control (NAC) Switches Revenue Growth 2018-2023 (\$ Millions)

Figure 68. Middle East & Africa Enterprise Access Control (NAC) Switches Sales Market Share by Country in 2022

Figure 69. Middle East & Africa Enterprise Access Control (NAC) Switches Revenue Market Share by Country in 2022

Figure 70. Middle East & Africa Enterprise Access Control (NAC) Switches Sales Market Share by Type (2018-2023)

Figure 71. Middle East & Africa Enterprise Access Control (NAC) Switches Sales Market Share by Application (2018-2023)

Figure 72. Egypt Enterprise Access Control (NAC) Switches Revenue Growth 2018-2023 (\$ Millions)

Figure 73. South Africa Enterprise Access Control (NAC) Switches Revenue Growth 2018-2023 (\$ Millions)

Figure 74. Israel Enterprise Access Control (NAC) Switches Revenue Growth 2018-2023 (\$ Millions)

Figure 75. Turkey Enterprise Access Control (NAC) Switches Revenue Growth 2018-2023 (\$ Millions)

Figure 76. GCC Country Enterprise Access Control (NAC) Switches Revenue Growth 2018-2023 (\$ Millions)

Figure 77. Manufacturing Cost Structure Analysis of Enterprise Access Control (NAC) Switches in 2022

Figure 78. Manufacturing Process Analysis of Enterprise Access Control (NAC) Switches

Figure 79. Industry Chain Structure of Enterprise Access Control (NAC) Switches

Figure 80. Channels of Distribution

Figure 81. Global Enterprise Access Control (NAC) Switches Sales Market Forecast by Region (2024-2029)

Figure 82. Global Enterprise Access Control (NAC) Switches Revenue Market Share Forecast by Region (2024-2029)

Figure 83. Global Enterprise Access Control (NAC) Switches Sales Market Share Forecast by Type (2024-2029)

Figure 84. Global Enterprise Access Control (NAC) Switches Revenue Market Share Forecast by Type (2024-2029)



Figure 85. Global Enterprise Access Control (NAC) Switches Sales Market Share Forecast by Application (2024-2029)

Figure 86. Global Enterprise Access Control (NAC) Switches Revenue Market Share Forecast by Application (2024-2029)



I would like to order

Product name: Global Enterprise Access Control (NAC) Switches Market Growth 2023-2029

Product link: https://marketpublishers.com/r/G6A19EE7FC66EN.html

Price: US\$ 3,660.00 (Single User License / Electronic Delivery)

If you want to order Corporate License or Hard Copy, please, contact our Customer

Service:

info@marketpublishers.com

Payment

To pay by Credit Card (Visa, MasterCard, American Express, PayPal), please, click button on product page https://marketpublishers.com/r/G6A19EE7FC66EN.html

To pay by Wire Transfer, please, fill in your contact details in the form below:

First name:	
Last name:	
Email:	
Company:	
Address:	
City:	
Zip code:	
Country:	
Tel:	
Fax:	
Your message:	
	**All fields are required
	Custumer signature

Please, note that by ordering from marketpublishers.com you are agreeing to our Terms & Conditions at https://marketpublishers.com/docs/terms.html

To place an order via fax simply print this form, fill in the information below and fax the completed form to +44 20 7900 3970