

Global Enclosed Generator Set Market Growth 2024-2030

https://marketpublishers.com/r/G79EDA844899EN.html

Date: August 2024

Pages: 155

Price: US\$ 3,660.00 (Single User License)

ID: G79EDA844899EN

Abstracts

The report requires updating with new data and is sent in 48 hours after order is placed.

Enclosed generator set is a power generation equipment with a special windproof or noise-reducing shell added to the open generator set, which encloses the key components such as the generator, engine, and control system in a special shell to form an independent power generation unit. The enclosed generator set has good noise reduction effect, good protection performance, simple operation, and low maintenance cost. It is widely used in engineering construction, mining, communications, and national defense engineering.

The global Enclosed Generator Set market size is projected to grow from US\$ million in 2024 to US\$ million in 2030; it is expected to grow at a CAGR of %from 2024 to 2030.

LP Information, Inc. (LPI) 'newest research report, the "Enclosed Generator Set Industry Forecast" looks at past sales and reviews total world Enclosed Generator Set sales in 2023, providing a comprehensive analysis by region and market sector of projected Enclosed Generator Set sales for 2024 through 2030. With Enclosed Generator Set sales broken down by region, market sector and sub-sector, this report provides a detailed analysis in US\$ millions of the world Enclosed Generator Set industry.

This Insight Report provides a comprehensive analysis of the global Enclosed Generator Set landscape and highlights key trends related to product segmentation, company formation, revenue, and market share, latest development, and M&A activity. This report also analyzes the strategies of leading global companies with a focus on Enclosed Generator Set portfolios and capabilities, market entry strategies, market



positions, and geographic footprints, to better understand these firms' unique position in an accelerating global Enclosed Generator Set market.

This Insight Report evaluates the key market trends, drivers, and affecting factors shaping the global outlook for Enclosed Generator Set and breaks down the forecast by Type, by Application, geography, and market size to highlight emerging pockets of opportunity. With a transparent methodology based on hundreds of bottom-up qualitative and quantitative market inputs, this study forecast offers a highly nuanced view of the current state and future trajectory in the global Enclosed Generator Set.

United States market for Enclosed Generator Set is estimated to increase from US\$ million in 2023 to US\$ million by 2030, at a CAGR of % from 2024 through 2030.

China market for Enclosed Generator Set is estimated to increase from US\$ million in 2023 to US\$ million by 2030, at a CAGR of % from 2024 through 2030.

Europe market for Enclosed Generator Set is estimated to increase from US\$ million in 2023 to US\$ million by 2030, at a CAGR of % from 2024 through 2030.

Global key Enclosed Generator Set players cover Grupel, PaT-Tech, Electra Molins, ITCPower, CAT, etc. In terms of revenue, the global two largest companies occupied for a share nearly

% in 2023.

This report presents a comprehensive overview, market shares, and growth opportunities of Enclosed Generator Set market by product type, application, key manufacturers and key regions and countries.

Segmentation by Type:


High-Speed Generator Set (Rotating Speed > 1200r/min)

Medium-Speed Generator Set (Rotating Speed 720-1200r/min)

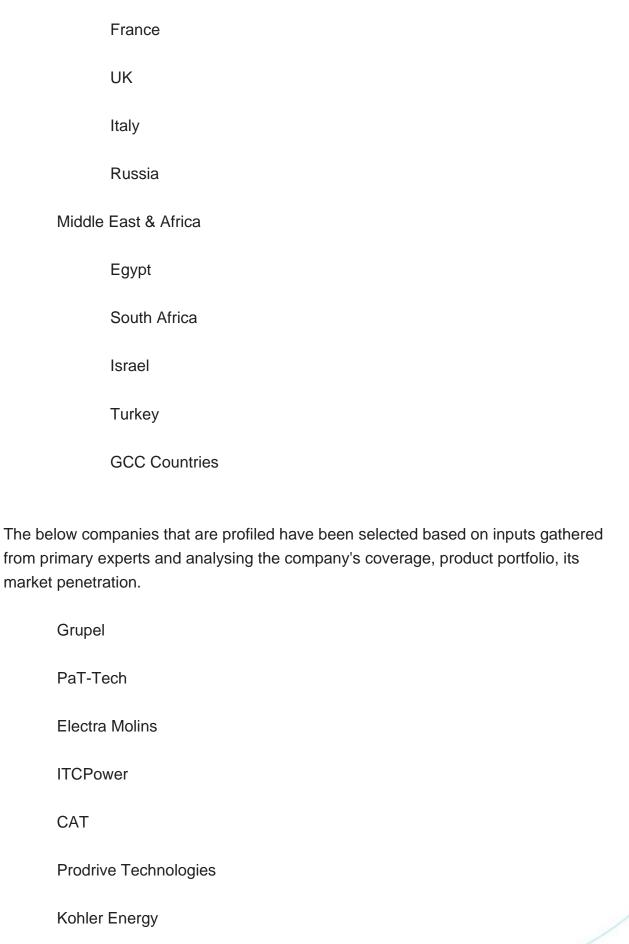
Segmentation by Application:

Engineering Construction

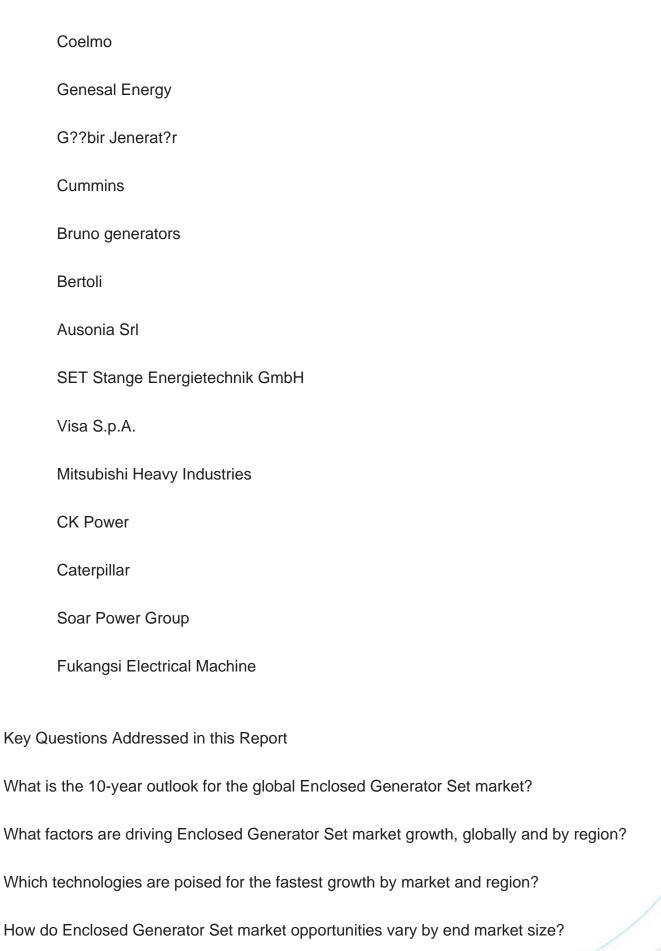














How does Enclosed Generator Set break out by Type, by Application?



Contents

1 SCOPE OF THE REPORT

- 1.1 Market Introduction
- 1.2 Years Considered
- 1.3 Research Objectives
- 1.4 Market Research Methodology
- 1.5 Research Process and Data Source
- 1.6 Economic Indicators
- 1.7 Currency Considered
- 1.8 Market Estimation Caveats

2 EXECUTIVE SUMMARY

- 2.1 World Market Overview
- 2.1.1 Global Enclosed Generator Set Annual Sales 2019-2030
- 2.1.2 World Current & Future Analysis for Enclosed Generator Set by Geographic Region, 2019, 2023 & 2030
- 2.1.3 World Current & Future Analysis for Enclosed Generator Set by Country/Region, 2019, 2023 & 2030
- 2.2 Enclosed Generator Set Segment by Type
 - 2.2.1 High-Speed Generator Set (Rotating Speed > 1200r/min)
 - 2.2.2 Medium-Speed Generator Set (Rotating Speed 720-1200r/min)
- 2.3 Enclosed Generator Set Sales by Type
 - 2.3.1 Global Enclosed Generator Set Sales Market Share by Type (2019-2024)
 - 2.3.2 Global Enclosed Generator Set Revenue and Market Share by Type (2019-2024)
 - 2.3.3 Global Enclosed Generator Set Sale Price by Type (2019-2024)
- 2.4 Enclosed Generator Set Segment by Application
 - 2.4.1 Engineering Construction
 - 2.4.2 Mine Mining
 - 2.4.3 Communication
 - 2.4.4 Defense
 - 2.4.5 Others
- 2.5 Enclosed Generator Set Sales by Application
 - 2.5.1 Global Enclosed Generator Set Sale Market Share by Application (2019-2024)
- 2.5.2 Global Enclosed Generator Set Revenue and Market Share by Application (2019-2024)
 - 2.5.3 Global Enclosed Generator Set Sale Price by Application (2019-2024)



3 GLOBAL BY COMPANY

- 3.1 Global Enclosed Generator Set Breakdown Data by Company
 - 3.1.1 Global Enclosed Generator Set Annual Sales by Company (2019-2024)
- 3.1.2 Global Enclosed Generator Set Sales Market Share by Company (2019-2024)
- 3.2 Global Enclosed Generator Set Annual Revenue by Company (2019-2024)
 - 3.2.1 Global Enclosed Generator Set Revenue by Company (2019-2024)
- 3.2.2 Global Enclosed Generator Set Revenue Market Share by Company (2019-2024)
- 3.3 Global Enclosed Generator Set Sale Price by Company
- 3.4 Key Manufacturers Enclosed Generator Set Producing Area Distribution, Sales Area, Product Type
- 3.4.1 Key Manufacturers Enclosed Generator Set Product Location Distribution
- 3.4.2 Players Enclosed Generator Set Products Offered
- 3.5 Market Concentration Rate Analysis
 - 3.5.1 Competition Landscape Analysis
 - 3.5.2 Concentration Ratio (CR3, CR5 and CR10) & (2019-2024)
- 3.6 New Products and Potential Entrants
- 3.7 Market M&A Activity & Strategy

4 WORLD HISTORIC REVIEW FOR ENCLOSED GENERATOR SET BY GEOGRAPHIC REGION

- 4.1 World Historic Enclosed Generator Set Market Size by Geographic Region (2019-2024)
- 4.1.1 Global Enclosed Generator Set Annual Sales by Geographic Region (2019-2024)
- 4.1.2 Global Enclosed Generator Set Annual Revenue by Geographic Region (2019-2024)
- 4.2 World Historic Enclosed Generator Set Market Size by Country/Region (2019-2024)
- 4.2.1 Global Enclosed Generator Set Annual Sales by Country/Region (2019-2024)
- 4.2.2 Global Enclosed Generator Set Annual Revenue by Country/Region (2019-2024)
- 4.3 Americas Enclosed Generator Set Sales Growth
- 4.4 APAC Enclosed Generator Set Sales Growth
- 4.5 Europe Enclosed Generator Set Sales Growth
- 4.6 Middle East & Africa Enclosed Generator Set Sales Growth

5 AMERICAS



- 5.1 Americas Enclosed Generator Set Sales by Country
 - 5.1.1 Americas Enclosed Generator Set Sales by Country (2019-2024)
 - 5.1.2 Americas Enclosed Generator Set Revenue by Country (2019-2024)
- 5.2 Americas Enclosed Generator Set Sales by Type (2019-2024)
- 5.3 Americas Enclosed Generator Set Sales by Application (2019-2024)
- 5.4 United States
- 5.5 Canada
- 5.6 Mexico
- 5.7 Brazil

6 APAC

- 6.1 APAC Enclosed Generator Set Sales by Region
 - 6.1.1 APAC Enclosed Generator Set Sales by Region (2019-2024)
- 6.1.2 APAC Enclosed Generator Set Revenue by Region (2019-2024)
- 6.2 APAC Enclosed Generator Set Sales by Type (2019-2024)
- 6.3 APAC Enclosed Generator Set Sales by Application (2019-2024)
- 6.4 China
- 6.5 Japan
- 6.6 South Korea
- 6.7 Southeast Asia
- 6.8 India
- 6.9 Australia
- 6.10 China Taiwan

7 EUROPE

- 7.1 Europe Enclosed Generator Set by Country
- 7.1.1 Europe Enclosed Generator Set Sales by Country (2019-2024)
- 7.1.2 Europe Enclosed Generator Set Revenue by Country (2019-2024)
- 7.2 Europe Enclosed Generator Set Sales by Type (2019-2024)
- 7.3 Europe Enclosed Generator Set Sales by Application (2019-2024)
- 7.4 Germany
- 7.5 France
- 7.6 UK
- 7.7 Italy
- 7.8 Russia



8 MIDDLE EAST & AFRICA

- 8.1 Middle East & Africa Enclosed Generator Set by Country
 - 8.1.1 Middle East & Africa Enclosed Generator Set Sales by Country (2019-2024)
 - 8.1.2 Middle East & Africa Enclosed Generator Set Revenue by Country (2019-2024)
- 8.2 Middle East & Africa Enclosed Generator Set Sales by Type (2019-2024)
- 8.3 Middle East & Africa Enclosed Generator Set Sales by Application (2019-2024)
- 8.4 Egypt
- 8.5 South Africa
- 8.6 Israel
- 8.7 Turkey
- 8.8 GCC Countries

9 MARKET DRIVERS, CHALLENGES AND TRENDS

- 9.1 Market Drivers & Growth Opportunities
- 9.2 Market Challenges & Risks
- 9.3 Industry Trends

10 MANUFACTURING COST STRUCTURE ANALYSIS

- 10.1 Raw Material and Suppliers
- 10.2 Manufacturing Cost Structure Analysis of Enclosed Generator Set
- 10.3 Manufacturing Process Analysis of Enclosed Generator Set
- 10.4 Industry Chain Structure of Enclosed Generator Set

11 MARKETING, DISTRIBUTORS AND CUSTOMER

- 11.1 Sales Channel
 - 11.1.1 Direct Channels
 - 11.1.2 Indirect Channels
- 11.2 Enclosed Generator Set Distributors
- 11.3 Enclosed Generator Set Customer

12 WORLD FORECAST REVIEW FOR ENCLOSED GENERATOR SET BY GEOGRAPHIC REGION

- 12.1 Global Enclosed Generator Set Market Size Forecast by Region
- 12.1.1 Global Enclosed Generator Set Forecast by Region (2025-2030)



- 12.1.2 Global Enclosed Generator Set Annual Revenue Forecast by Region (2025-2030)
- 12.2 Americas Forecast by Country (2025-2030)
- 12.3 APAC Forecast by Region (2025-2030)
- 12.4 Europe Forecast by Country (2025-2030)
- 12.5 Middle East & Africa Forecast by Country (2025-2030)
- 12.6 Global Enclosed Generator Set Forecast by Type (2025-2030)
- 12.7 Global Enclosed Generator Set Forecast by Application (2025-2030)

13 KEY PLAYERS ANALYSIS

- 13.1 Grupel
 - 13.1.1 Grupel Company Information
 - 13.1.2 Grupel Enclosed Generator Set Product Portfolios and Specifications
- 13.1.3 Grupel Enclosed Generator Set Sales, Revenue, Price and Gross Margin (2019-2024)
 - 13.1.4 Grupel Main Business Overview
 - 13.1.5 Grupel Latest Developments
- 13.2 PaT-Tech
- 13.2.1 PaT-Tech Company Information
- 13.2.2 PaT-Tech Enclosed Generator Set Product Portfolios and Specifications
- 13.2.3 PaT-Tech Enclosed Generator Set Sales, Revenue, Price and Gross Margin (2019-2024)
 - 13.2.4 PaT-Tech Main Business Overview
 - 13.2.5 PaT-Tech Latest Developments
- 13.3 Electra Molins
 - 13.3.1 Electra Molins Company Information
 - 13.3.2 Electra Molins Enclosed Generator Set Product Portfolios and Specifications
- 13.3.3 Electra Molins Enclosed Generator Set Sales, Revenue, Price and Gross Margin (2019-2024)
 - 13.3.4 Electra Molins Main Business Overview
 - 13.3.5 Electra Molins Latest Developments
- 13.4 ITCPower
 - 13.4.1 ITCPower Company Information
 - 13.4.2 ITCPower Enclosed Generator Set Product Portfolios and Specifications
- 13.4.3 ITCPower Enclosed Generator Set Sales, Revenue, Price and Gross Margin (2019-2024)
 - 13.4.4 ITCPower Main Business Overview
 - 13.4.5 ITCPower Latest Developments



- 13.5 CAT
 - 13.5.1 CAT Company Information
 - 13.5.2 CAT Enclosed Generator Set Product Portfolios and Specifications
- 13.5.3 CAT Enclosed Generator Set Sales, Revenue, Price and Gross Margin (2019-2024)
 - 13.5.4 CAT Main Business Overview
 - 13.5.5 CAT Latest Developments
- 13.6 Prodrive Technologies
 - 13.6.1 Prodrive Technologies Company Information
- 13.6.2 Prodrive Technologies Enclosed Generator Set Product Portfolios and Specifications
- 13.6.3 Prodrive Technologies Enclosed Generator Set Sales, Revenue, Price and Gross Margin (2019-2024)
 - 13.6.4 Prodrive Technologies Main Business Overview
 - 13.6.5 Prodrive Technologies Latest Developments
- 13.7 Kohler Energy
 - 13.7.1 Kohler Energy Company Information
 - 13.7.2 Kohler Energy Enclosed Generator Set Product Portfolios and Specifications
- 13.7.3 Kohler Energy Enclosed Generator Set Sales, Revenue, Price and Gross Margin (2019-2024)
 - 13.7.4 Kohler Energy Main Business Overview
 - 13.7.5 Kohler Energy Latest Developments
- 13.8 Coelmo
 - 13.8.1 Coelmo Company Information
 - 13.8.2 Coelmo Enclosed Generator Set Product Portfolios and Specifications
- 13.8.3 Coelmo Enclosed Generator Set Sales, Revenue, Price and Gross Margin (2019-2024)
 - 13.8.4 Coelmo Main Business Overview
 - 13.8.5 Coelmo Latest Developments
- 13.9 Genesal Energy
 - 13.9.1 Genesal Energy Company Information
 - 13.9.2 Genesal Energy Enclosed Generator Set Product Portfolios and Specifications
- 13.9.3 Genesal Energy Enclosed Generator Set Sales, Revenue, Price and Gross Margin (2019-2024)
 - 13.9.4 Genesal Energy Main Business Overview
 - 13.9.5 Genesal Energy Latest Developments
- 13.10 G??bir Jenerat?r
- 13.10.1 G??bir Jenerat?r Company Information
- 13.10.2 G??bir Jenerat?r Enclosed Generator Set Product Portfolios and



Specifications

- 13.10.3 G??bir Jenerat?r Enclosed Generator Set Sales, Revenue, Price and Gross Margin (2019-2024)
 - 13.10.4 G??bir Jenerat?r Main Business Overview
 - 13.10.5 G??bir Jenerat?r Latest Developments
- 13.11 Cummins
 - 13.11.1 Cummins Company Information
 - 13.11.2 Cummins Enclosed Generator Set Product Portfolios and Specifications
- 13.11.3 Cummins Enclosed Generator Set Sales, Revenue, Price and Gross Margin (2019-2024)
 - 13.11.4 Cummins Main Business Overview
 - 13.11.5 Cummins Latest Developments
- 13.12 Bruno generators
 - 13.12.1 Bruno generators Company Information
- 13.12.2 Bruno generators Enclosed Generator Set Product Portfolios and Specifications
- 13.12.3 Bruno generators Enclosed Generator Set Sales, Revenue, Price and Gross Margin (2019-2024)
 - 13.12.4 Bruno generators Main Business Overview
 - 13.12.5 Bruno generators Latest Developments
- 13.13 Bertoli
 - 13.13.1 Bertoli Company Information
 - 13.13.2 Bertoli Enclosed Generator Set Product Portfolios and Specifications
- 13.13.3 Bertoli Enclosed Generator Set Sales, Revenue, Price and Gross Margin (2019-2024)
 - 13.13.4 Bertoli Main Business Overview
 - 13.13.5 Bertoli Latest Developments
- 13.14 Ausonia Srl
 - 13.14.1 Ausonia Srl Company Information
 - 13.14.2 Ausonia Srl Enclosed Generator Set Product Portfolios and Specifications
- 13.14.3 Ausonia Srl Enclosed Generator Set Sales, Revenue, Price and Gross Margin (2019-2024)
 - 13.14.4 Ausonia Srl Main Business Overview
 - 13.14.5 Ausonia Srl Latest Developments
- 13.15 SET Stange Energietechnik GmbH
- 13.15.1 SET Stange Energietechnik GmbH Company Information
- 13.15.2 SET Stange Energietechnik GmbH Enclosed Generator Set Product Portfolios and Specifications
 - 13.15.3 SET Stange Energietechnik GmbH Enclosed Generator Set Sales, Revenue,



- Price and Gross Margin (2019-2024)
- 13.15.4 SET Stange Energietechnik GmbH Main Business Overview
- 13.15.5 SET Stange Energietechnik GmbH Latest Developments
- 13.16 Visa S.p.A.
- 13.16.1 Visa S.p.A. Company Information
- 13.16.2 Visa S.p.A. Enclosed Generator Set Product Portfolios and Specifications
- 13.16.3 Visa S.p.A. Enclosed Generator Set Sales, Revenue, Price and Gross Margin (2019-2024)
 - 13.16.4 Visa S.p.A. Main Business Overview
 - 13.16.5 Visa S.p.A. Latest Developments
- 13.17 Mitsubishi Heavy Industries
 - 13.17.1 Mitsubishi Heavy Industries Company Information
- 13.17.2 Mitsubishi Heavy Industries Enclosed Generator Set Product Portfolios and Specifications
- 13.17.3 Mitsubishi Heavy Industries Enclosed Generator Set Sales, Revenue, Price and Gross Margin (2019-2024)
 - 13.17.4 Mitsubishi Heavy Industries Main Business Overview
 - 13.17.5 Mitsubishi Heavy Industries Latest Developments
- 13.18 CK Power
 - 13.18.1 CK Power Company Information
 - 13.18.2 CK Power Enclosed Generator Set Product Portfolios and Specifications
- 13.18.3 CK Power Enclosed Generator Set Sales, Revenue, Price and Gross Margin (2019-2024)
 - 13.18.4 CK Power Main Business Overview
 - 13.18.5 CK Power Latest Developments
- 13.19 Caterpillar
 - 13.19.1 Caterpillar Company Information
 - 13.19.2 Caterpillar Enclosed Generator Set Product Portfolios and Specifications
- 13.19.3 Caterpillar Enclosed Generator Set Sales, Revenue, Price and Gross Margin (2019-2024)
 - 13.19.4 Caterpillar Main Business Overview
 - 13.19.5 Caterpillar Latest Developments
- 13.20 Soar Power Group
 - 13.20.1 Soar Power Group Company Information
- 13.20.2 Soar Power Group Enclosed Generator Set Product Portfolios and Specifications
- 13.20.3 Soar Power Group Enclosed Generator Set Sales, Revenue, Price and Gross Margin (2019-2024)
 - 13.20.4 Soar Power Group Main Business Overview



- 13.20.5 Soar Power Group Latest Developments
- 13.21 Fukangsi Electrical Machine
 - 13.21.1 Fukangsi Electrical Machine Company Information
- 13.21.2 Fukangsi Electrical Machine Enclosed Generator Set Product Portfolios and Specifications
- 13.21.3 Fukangsi Electrical Machine Enclosed Generator Set Sales, Revenue, Price and Gross Margin (2019-2024)
 - 13.21.4 Fukangsi Electrical Machine Main Business Overview
 - 13.21.5 Fukangsi Electrical Machine Latest Developments

14 RESEARCH FINDINGS AND CONCLUSION



List Of Tables

LIST OF TABLES

- Table 1. Enclosed Generator Set Annual Sales CAGR by Geographic Region (2019, 2023 & 2030) & (\$ millions)
- Table 2. Enclosed Generator Set Annual Sales CAGR by Country/Region (2019, 2023 & 2030) & (\$ millions)
- Table 3. Major Players of High-Speed Generator Set (Rotating Speed > 1200r/min)
- Table 4. Major Players of Medium-Speed Generator Set (Rotating Speed 720-1200r/min)
- Table 5. Global Enclosed Generator Set Sales by Type (2019-2024) & (Units)
- Table 6. Global Enclosed Generator Set Sales Market Share by Type (2019-2024)
- Table 7. Global Enclosed Generator Set Revenue by Type (2019-2024) & (\$ million)
- Table 8. Global Enclosed Generator Set Revenue Market Share by Type (2019-2024)
- Table 9. Global Enclosed Generator Set Sale Price by Type (2019-2024) & (US\$/Unit)
- Table 10. Global Enclosed Generator Set Sale by Application (2019-2024) & (Units)
- Table 11. Global Enclosed Generator Set Sale Market Share by Application (2019-2024)
- Table 12. Global Enclosed Generator Set Revenue by Application (2019-2024) & (\$ million)
- Table 13. Global Enclosed Generator Set Revenue Market Share by Application (2019-2024)
- Table 14. Global Enclosed Generator Set Sale Price by Application (2019-2024) & (US\$/Unit)
- Table 15. Global Enclosed Generator Set Sales by Company (2019-2024) & (Units)
- Table 16. Global Enclosed Generator Set Sales Market Share by Company (2019-2024)
- Table 17. Global Enclosed Generator Set Revenue by Company (2019-2024) & (\$ millions)
- Table 18. Global Enclosed Generator Set Revenue Market Share by Company (2019-2024)
- Table 19. Global Enclosed Generator Set Sale Price by Company (2019-2024) & (US\$/Unit)
- Table 20. Key Manufacturers Enclosed Generator Set Producing Area Distribution and Sales Area
- Table 21. Players Enclosed Generator Set Products Offered
- Table 22. Enclosed Generator Set Concentration Ratio (CR3, CR5 and CR10) & (2019-2024)
- Table 23. New Products and Potential Entrants



- Table 24. Market M&A Activity & Strategy
- Table 25. Global Enclosed Generator Set Sales by Geographic Region (2019-2024) & (Units)
- Table 26. Global Enclosed Generator Set Sales Market Share Geographic Region (2019-2024)
- Table 27. Global Enclosed Generator Set Revenue by Geographic Region (2019-2024) & (\$ millions)
- Table 28. Global Enclosed Generator Set Revenue Market Share by Geographic Region (2019-2024)
- Table 29. Global Enclosed Generator Set Sales by Country/Region (2019-2024) & (Units)
- Table 30. Global Enclosed Generator Set Sales Market Share by Country/Region (2019-2024)
- Table 31. Global Enclosed Generator Set Revenue by Country/Region (2019-2024) & (\$ millions)
- Table 32. Global Enclosed Generator Set Revenue Market Share by Country/Region (2019-2024)
- Table 33. Americas Enclosed Generator Set Sales by Country (2019-2024) & (Units)
- Table 34. Americas Enclosed Generator Set Sales Market Share by Country (2019-2024)
- Table 35. Americas Enclosed Generator Set Revenue by Country (2019-2024) & (\$ millions)
- Table 36. Americas Enclosed Generator Set Sales by Type (2019-2024) & (Units)
- Table 37. Americas Enclosed Generator Set Sales by Application (2019-2024) & (Units)
- Table 38. APAC Enclosed Generator Set Sales by Region (2019-2024) & (Units)
- Table 39. APAC Enclosed Generator Set Sales Market Share by Region (2019-2024)
- Table 40. APAC Enclosed Generator Set Revenue by Region (2019-2024) & (\$ millions)
- Table 41. APAC Enclosed Generator Set Sales by Type (2019-2024) & (Units)
- Table 42. APAC Enclosed Generator Set Sales by Application (2019-2024) & (Units)
- Table 43. Europe Enclosed Generator Set Sales by Country (2019-2024) & (Units)
- Table 44. Europe Enclosed Generator Set Revenue by Country (2019-2024) & (\$ millions)
- Table 45. Europe Enclosed Generator Set Sales by Type (2019-2024) & (Units)
- Table 46. Europe Enclosed Generator Set Sales by Application (2019-2024) & (Units)
- Table 47. Middle East & Africa Enclosed Generator Set Sales by Country (2019-2024) & (Units)
- Table 48. Middle East & Africa Enclosed Generator Set Revenue Market Share by Country (2019-2024)
- Table 49. Middle East & Africa Enclosed Generator Set Sales by Type (2019-2024) &



(Units)

- Table 50. Middle East & Africa Enclosed Generator Set Sales by Application (2019-2024) & (Units)
- Table 51. Key Market Drivers & Growth Opportunities of Enclosed Generator Set
- Table 52. Key Market Challenges & Risks of Enclosed Generator Set
- Table 53. Key Industry Trends of Enclosed Generator Set
- Table 54. Enclosed Generator Set Raw Material
- Table 55. Key Suppliers of Raw Materials
- Table 56. Enclosed Generator Set Distributors List
- Table 57. Enclosed Generator Set Customer List
- Table 58. Global Enclosed Generator Set Sales Forecast by Region (2025-2030) & (Units)
- Table 59. Global Enclosed Generator Set Revenue Forecast by Region (2025-2030) & (\$ millions)
- Table 60. Americas Enclosed Generator Set Sales Forecast by Country (2025-2030) & (Units)
- Table 61. Americas Enclosed Generator Set Annual Revenue Forecast by Country (2025-2030) & (\$ millions)
- Table 62. APAC Enclosed Generator Set Sales Forecast by Region (2025-2030) & (Units)
- Table 63. APAC Enclosed Generator Set Annual Revenue Forecast by Region (2025-2030) & (\$ millions)
- Table 64. Europe Enclosed Generator Set Sales Forecast by Country (2025-2030) & (Units)
- Table 65. Europe Enclosed Generator Set Revenue Forecast by Country (2025-2030) & (\$ millions)
- Table 66. Middle East & Africa Enclosed Generator Set Sales Forecast by Country (2025-2030) & (Units)
- Table 67. Middle East & Africa Enclosed Generator Set Revenue Forecast by Country (2025-2030) & (\$ millions)
- Table 68. Global Enclosed Generator Set Sales Forecast by Type (2025-2030) & (Units)
- Table 69. Global Enclosed Generator Set Revenue Forecast by Type (2025-2030) & (\$ millions)
- Table 70. Global Enclosed Generator Set Sales Forecast by Application (2025-2030) & (Units)
- Table 71. Global Enclosed Generator Set Revenue Forecast by Application (2025-2030) & (\$ millions)
- Table 72. Grupel Basic Information, Enclosed Generator Set Manufacturing Base, Sales Area and Its Competitors



Table 73. Grupel Enclosed Generator Set Product Portfolios and Specifications

Table 74. Grupel Enclosed Generator Set Sales (Units), Revenue (\$ Million), Price (US\$/Unit) and Gross Margin (2019-2024)

Table 75. Grupel Main Business

Table 76. Grupel Latest Developments

Table 77. PaT-Tech Basic Information, Enclosed Generator Set Manufacturing Base, Sales Area and Its Competitors

Table 78. PaT-Tech Enclosed Generator Set Product Portfolios and Specifications

Table 79. PaT-Tech Enclosed Generator Set Sales (Units), Revenue (\$ Million), Price (US\$/Unit) and Gross Margin (2019-2024)

Table 80. PaT-Tech Main Business

Table 81. PaT-Tech Latest Developments

Table 82. Electra Molins Basic Information, Enclosed Generator Set Manufacturing

Base, Sales Area and Its Competitors

Table 83. Electra Molins Enclosed Generator Set Product Portfolios and Specifications

Table 84. Electra Molins Enclosed Generator Set Sales (Units), Revenue (\$ Million),

Price (US\$/Unit) and Gross Margin (2019-2024)

Table 85. Electra Molins Main Business

Table 86. Electra Molins Latest Developments

Table 87. ITCPower Basic Information, Enclosed Generator Set Manufacturing Base,

Sales Area and Its Competitors

Table 88. ITCPower Enclosed Generator Set Product Portfolios and Specifications

Table 89. ITCPower Enclosed Generator Set Sales (Units), Revenue (\$ Million), Price (US\$/Unit) and Gross Margin (2019-2024)

Table 90. ITCPower Main Business

Table 91. ITCPower Latest Developments

Table 92. CAT Basic Information, Enclosed Generator Set Manufacturing Base, Sales Area and Its Competitors

Table 93. CAT Enclosed Generator Set Product Portfolios and Specifications

Table 94. CAT Enclosed Generator Set Sales (Units), Revenue (\$ Million), Price (US\$/Unit) and Gross Margin (2019-2024)

Table 95. CAT Main Business

Table 96. CAT Latest Developments

Table 97. Prodrive Technologies Basic Information, Enclosed Generator Set

Manufacturing Base, Sales Area and Its Competitors

Table 98. Prodrive Technologies Enclosed Generator Set Product Portfolios and Specifications

Table 99. Prodrive Technologies Enclosed Generator Set Sales (Units), Revenue (\$ Million), Price (US\$/Unit) and Gross Margin (2019-2024)



Table 100. Prodrive Technologies Main Business

Table 101. Prodrive Technologies Latest Developments

Table 102. Kohler Energy Basic Information, Enclosed Generator Set Manufacturing

Base, Sales Area and Its Competitors

Table 103. Kohler Energy Enclosed Generator Set Product Portfolios and Specifications

Table 104. Kohler Energy Enclosed Generator Set Sales (Units), Revenue (\$ Million),

Price (US\$/Unit) and Gross Margin (2019-2024)

Table 105. Kohler Energy Main Business

Table 106. Kohler Energy Latest Developments

Table 107. Coelmo Basic Information, Enclosed Generator Set Manufacturing Base,

Sales Area and Its Competitors

Table 108. Coelmo Enclosed Generator Set Product Portfolios and Specifications

Table 109. Coelmo Enclosed Generator Set Sales (Units), Revenue (\$ Million), Price

(US\$/Unit) and Gross Margin (2019-2024)

Table 110. Coelmo Main Business

Table 111. Coelmo Latest Developments

Table 112. Genesal Energy Basic Information, Enclosed Generator Set Manufacturing

Base, Sales Area and Its Competitors

Table 113. Genesal Energy Enclosed Generator Set Product Portfolios and

Specifications

Table 114. Genesal Energy Enclosed Generator Set Sales (Units), Revenue (\$ Million),

Price (US\$/Unit) and Gross Margin (2019-2024)

Table 115. Genesal Energy Main Business

Table 116. Genesal Energy Latest Developments

Table 117. G??bir Jenerat?r Basic Information, Enclosed Generator Set Manufacturing

Base, Sales Area and Its Competitors

Table 118. G??bir Jenerat?r Enclosed Generator Set Product Portfolios and

Specifications

Table 119. G??bir Jenerat?r Enclosed Generator Set Sales (Units), Revenue (\$ Million),

Price (US\$/Unit) and Gross Margin (2019-2024)

Table 120. G??bir Jenerat?r Main Business

Table 121. G??bir Jenerat?r Latest Developments

Table 122. Cummins Basic Information, Enclosed Generator Set Manufacturing Base,

Sales Area and Its Competitors

Table 123. Cummins Enclosed Generator Set Product Portfolios and Specifications

Table 124. Cummins Enclosed Generator Set Sales (Units), Revenue (\$ Million), Price

(US\$/Unit) and Gross Margin (2019-2024)

Table 125. Cummins Main Business

Table 126. Cummins Latest Developments



Table 127. Bruno generators Basic Information, Enclosed Generator Set Manufacturing Base, Sales Area and Its Competitors

Table 128. Bruno generators Enclosed Generator Set Product Portfolios and Specifications

Table 129. Bruno generators Enclosed Generator Set Sales (Units), Revenue (\$ Million), Price (US\$/Unit) and Gross Margin (2019-2024)

Table 130. Bruno generators Main Business

Table 131. Bruno generators Latest Developments

Table 132. Bertoli Basic Information, Enclosed Generator Set Manufacturing Base,

Sales Area and Its Competitors

Table 133. Bertoli Enclosed Generator Set Product Portfolios and Specifications

Table 134. Bertoli Enclosed Generator Set Sales (Units), Revenue (\$ Million), Price

(US\$/Unit) and Gross Margin (2019-2024)

Table 135. Bertoli Main Business

Table 136. Bertoli Latest Developments

Table 137. Ausonia Srl Basic Information, Enclosed Generator Set Manufacturing Base,

Sales Area and Its Competitors

Table 138. Ausonia Srl Enclosed Generator Set Product Portfolios and Specifications

Table 139. Ausonia Srl Enclosed Generator Set Sales (Units), Revenue (\$ Million),

Price (US\$/Unit) and Gross Margin (2019-2024)

Table 140. Ausonia Srl Main Business

Table 141. Ausonia Srl Latest Developments

Table 142. SET Stange Energietechnik GmbH Basic Information, Enclosed Generator

Set Manufacturing Base, Sales Area and Its Competitors

Table 143. SET Stange Energietechnik GmbH Enclosed Generator Set Product

Portfolios and Specifications

Table 144. SET Stange Energietechnik GmbH Enclosed Generator Set Sales (Units),

Revenue (\$ Million), Price (US\$/Unit) and Gross Margin (2019-2024)

Table 145. SET Stange Energietechnik GmbH Main Business

Table 146. SET Stange Energietechnik GmbH Latest Developments

Table 147. Visa S.p.A. Basic Information, Enclosed Generator Set Manufacturing Base,

Sales Area and Its Competitors

Table 148. Visa S.p.A. Enclosed Generator Set Product Portfolios and Specifications

Table 149. Visa S.p.A. Enclosed Generator Set Sales (Units), Revenue (\$ Million), Price

(US\$/Unit) and Gross Margin (2019-2024)

Table 150. Visa S.p.A. Main Business

Table 151. Visa S.p.A. Latest Developments

Table 152. Mitsubishi Heavy Industries Basic Information, Enclosed Generator Set

Manufacturing Base, Sales Area and Its Competitors



Table 153. Mitsubishi Heavy Industries Enclosed Generator Set Product Portfolios and Specifications

Table 154. Mitsubishi Heavy Industries Enclosed Generator Set Sales (Units), Revenue (\$ Million), Price (US\$/Unit) and Gross Margin (2019-2024)

Table 155. Mitsubishi Heavy Industries Main Business

Table 156. Mitsubishi Heavy Industries Latest Developments

Table 157. CK Power Basic Information, Enclosed Generator Set Manufacturing Base,

Sales Area and Its Competitors

Table 158. CK Power Enclosed Generator Set Product Portfolios and Specifications

Table 159. CK Power Enclosed Generator Set Sales (Units), Revenue (\$ Million), Price (US\$/Unit) and Gross Margin (2019-2024)

Table 160. CK Power Main Business

Table 161. CK Power Latest Developments

Table 162. Caterpillar Basic Information, Enclosed Generator Set Manufacturing Base, Sales Area and Its Competitors

Table 163. Caterpillar Enclosed Generator Set Product Portfolios and Specifications

Table 164. Caterpillar Enclosed Generator Set Sales (Units), Revenue (\$ Million), Price (US\$/Unit) and Gross Margin (2019-2024)

Table 165. Caterpillar Main Business

Table 166. Caterpillar Latest Developments

Table 167. Soar Power Group Basic Information, Enclosed Generator Set

Manufacturing Base, Sales Area and Its Competitors

Table 168. Soar Power Group Enclosed Generator Set Product Portfolios and Specifications

Table 169. Soar Power Group Enclosed Generator Set Sales (Units), Revenue (\$

Million), Price (US\$/Unit) and Gross Margin (2019-2024)

Table 170. Soar Power Group Main Business

Table 171. Soar Power Group Latest Developments

Table 172. Fukangsi Electrical Machine Basic Information, Enclosed Generator Set Manufacturing Base, Sales Area and Its Competitors

Table 173. Fukangsi Electrical Machine Enclosed Generator Set Product Portfolios and Specifications

Table 174. Fukangsi Electrical Machine Enclosed Generator Set Sales (Units), Revenue (\$ Million), Price (US\$/Unit) and Gross Margin (2019-2024)

Table 175. Fukangsi Electrical Machine Main Business

Table 176. Fukangsi Electrical Machine Latest Developments



List Of Figures

LIST OF FIGURES

- Figure 1. Picture of Enclosed Generator Set
- Figure 2. Enclosed Generator Set Report Years Considered
- Figure 3. Research Objectives
- Figure 4. Research Methodology
- Figure 5. Research Process and Data Source
- Figure 6. Global Enclosed Generator Set Sales Growth Rate 2019-2030 (Units)
- Figure 7. Global Enclosed Generator Set Revenue Growth Rate 2019-2030 (\$ millions)
- Figure 8. Enclosed Generator Set Sales by Geographic Region (2019, 2023 & 2030) & (\$ millions)
- Figure 9. Enclosed Generator Set Sales Market Share by Country/Region (2023)
- Figure 10. Enclosed Generator Set Sales Market Share by Country/Region (2019, 2023 & 2030)
- Figure 11. Product Picture of High-Speed Generator Set (Rotating Speed > 1200r/min)
- Figure 12. Product Picture of Medium-Speed Generator Set (Rotating Speed 720-1200r/min)
- Figure 13. Global Enclosed Generator Set Sales Market Share by Type in 2023
- Figure 14. Global Enclosed Generator Set Revenue Market Share by Type (2019-2024)
- Figure 15. Enclosed Generator Set Consumed in Engineering Construction
- Figure 16. Global Enclosed Generator Set Market: Engineering Construction (2019-2024) & (Units)
- Figure 17. Enclosed Generator Set Consumed in Mine Mining
- Figure 18. Global Enclosed Generator Set Market: Mine Mining (2019-2024) & (Units)
- Figure 19. Enclosed Generator Set Consumed in Communication
- Figure 20. Global Enclosed Generator Set Market: Communication (2019-2024) & (Units)
- Figure 21. Enclosed Generator Set Consumed in Defense
- Figure 22. Global Enclosed Generator Set Market: Defense (2019-2024) & (Units)
- Figure 23. Enclosed Generator Set Consumed in Others
- Figure 24. Global Enclosed Generator Set Market: Others (2019-2024) & (Units)
- Figure 25. Global Enclosed Generator Set Sale Market Share by Application (2023)
- Figure 26. Global Enclosed Generator Set Revenue Market Share by Application in 2023
- Figure 27. Enclosed Generator Set Sales by Company in 2023 (Units)
- Figure 28. Global Enclosed Generator Set Sales Market Share by Company in 2023
- Figure 29. Enclosed Generator Set Revenue by Company in 2023 (\$ millions)



- Figure 30. Global Enclosed Generator Set Revenue Market Share by Company in 2023
- Figure 31. Global Enclosed Generator Set Sales Market Share by Geographic Region (2019-2024)
- Figure 32. Global Enclosed Generator Set Revenue Market Share by Geographic Region in 2023
- Figure 33. Americas Enclosed Generator Set Sales 2019-2024 (Units)
- Figure 34. Americas Enclosed Generator Set Revenue 2019-2024 (\$ millions)
- Figure 35. APAC Enclosed Generator Set Sales 2019-2024 (Units)
- Figure 36. APAC Enclosed Generator Set Revenue 2019-2024 (\$ millions)
- Figure 37. Europe Enclosed Generator Set Sales 2019-2024 (Units)
- Figure 38. Europe Enclosed Generator Set Revenue 2019-2024 (\$ millions)
- Figure 39. Middle East & Africa Enclosed Generator Set Sales 2019-2024 (Units)
- Figure 40. Middle East & Africa Enclosed Generator Set Revenue 2019-2024 (\$ millions)
- Figure 41. Americas Enclosed Generator Set Sales Market Share by Country in 2023
- Figure 42. Americas Enclosed Generator Set Revenue Market Share by Country (2019-2024)
- Figure 43. Americas Enclosed Generator Set Sales Market Share by Type (2019-2024)
- Figure 44. Americas Enclosed Generator Set Sales Market Share by Application (2019-2024)
- Figure 45. United States Enclosed Generator Set Revenue Growth 2019-2024 (\$ millions)
- Figure 46. Canada Enclosed Generator Set Revenue Growth 2019-2024 (\$ millions)
- Figure 47. Mexico Enclosed Generator Set Revenue Growth 2019-2024 (\$ millions)
- Figure 48. Brazil Enclosed Generator Set Revenue Growth 2019-2024 (\$ millions)
- Figure 49. APAC Enclosed Generator Set Sales Market Share by Region in 2023
- Figure 50. APAC Enclosed Generator Set Revenue Market Share by Region (2019-2024)
- Figure 51. APAC Enclosed Generator Set Sales Market Share by Type (2019-2024)
- Figure 52. APAC Enclosed Generator Set Sales Market Share by Application (2019-2024)
- Figure 53. China Enclosed Generator Set Revenue Growth 2019-2024 (\$ millions)
- Figure 54. Japan Enclosed Generator Set Revenue Growth 2019-2024 (\$ millions)
- Figure 55. South Korea Enclosed Generator Set Revenue Growth 2019-2024 (\$ millions)
- Figure 56. Southeast Asia Enclosed Generator Set Revenue Growth 2019-2024 (\$ millions)
- Figure 57. India Enclosed Generator Set Revenue Growth 2019-2024 (\$ millions)
- Figure 58. Australia Enclosed Generator Set Revenue Growth 2019-2024 (\$ millions)



- Figure 59. China Taiwan Enclosed Generator Set Revenue Growth 2019-2024 (\$ millions)
- Figure 60. Europe Enclosed Generator Set Sales Market Share by Country in 2023
- Figure 61. Europe Enclosed Generator Set Revenue Market Share by Country (2019-2024)
- Figure 62. Europe Enclosed Generator Set Sales Market Share by Type (2019-2024)
- Figure 63. Europe Enclosed Generator Set Sales Market Share by Application (2019-2024)
- Figure 64. Germany Enclosed Generator Set Revenue Growth 2019-2024 (\$ millions)
- Figure 65. France Enclosed Generator Set Revenue Growth 2019-2024 (\$ millions)
- Figure 66. UK Enclosed Generator Set Revenue Growth 2019-2024 (\$ millions)
- Figure 67. Italy Enclosed Generator Set Revenue Growth 2019-2024 (\$ millions)
- Figure 68. Russia Enclosed Generator Set Revenue Growth 2019-2024 (\$ millions)
- Figure 69. Middle East & Africa Enclosed Generator Set Sales Market Share by Country (2019-2024)
- Figure 70. Middle East & Africa Enclosed Generator Set Sales Market Share by Type (2019-2024)
- Figure 71. Middle East & Africa Enclosed Generator Set Sales Market Share by Application (2019-2024)
- Figure 72. Egypt Enclosed Generator Set Revenue Growth 2019-2024 (\$ millions)
- Figure 73. South Africa Enclosed Generator Set Revenue Growth 2019-2024 (\$ millions)
- Figure 74. Israel Enclosed Generator Set Revenue Growth 2019-2024 (\$ millions)
- Figure 75. Turkey Enclosed Generator Set Revenue Growth 2019-2024 (\$ millions)
- Figure 76. GCC Countries Enclosed Generator Set Revenue Growth 2019-2024 (\$ millions)
- Figure 77. Manufacturing Cost Structure Analysis of Enclosed Generator Set in 2023
- Figure 78. Manufacturing Process Analysis of Enclosed Generator Set
- Figure 79. Industry Chain Structure of Enclosed Generator Set
- Figure 80. Channels of Distribution
- Figure 81. Global Enclosed Generator Set Sales Market Forecast by Region (2025-2030)
- Figure 82. Global Enclosed Generator Set Revenue Market Share Forecast by Region (2025-2030)
- Figure 83. Global Enclosed Generator Set Sales Market Share Forecast by Type (2025-2030)
- Figure 84. Global Enclosed Generator Set Revenue Market Share Forecast by Type (2025-2030)
- Figure 85. Global Enclosed Generator Set Sales Market Share Forecast by Application



(2025-2030)

Figure 86. Global Enclosed Generator Set Revenue Market Share Forecast by Application (2025-2030)



I would like to order

Product name: Global Enclosed Generator Set Market Growth 2024-2030
Product link: https://marketpublishers.com/r/G79EDA844899EN.html

Price: US\$ 3,660.00 (Single User License / Electronic Delivery)

If you want to order Corporate License or Hard Copy, please, contact our Customer

Service:

info@marketpublishers.com

Payment

To pay by Credit Card (Visa, MasterCard, American Express, PayPal), please, click button on product page https://marketpublishers.com/r/G79EDA844899EN.html

To pay by Wire Transfer, please, fill in your contact details in the form below:

First name:	
Last name:	
Email:	
Company:	
Address:	
City:	
Zip code:	
Country:	
Tel:	
Fax:	
Your message:	
	**All fields are required
	Custumer signature

To place an order via fax simply print this form, fill in the information below and fax the completed form to +44 20 7900 3970

& Conditions at https://marketpublishers.com/docs/terms.html

Please, note that by ordering from marketpublishers.com you are agreeing to our Terms