

Global Emergency Trauma Dressing Market Growth 2024-2030

https://marketpublishers.com/r/G5CD2A073EA0EN.html

Date: June 2024

Pages: 116

Price: US\$ 3,660.00 (Single User License)

ID: G5CD2A073EA0EN

Abstracts

The report requires updating with new data and is sent in 48 hours after order is placed.

According to our LPI (LP Information) latest study, the global Emergency Trauma Dressing market size was valued at US\$ million in 2023. With growing demand in downstream market, the Emergency Trauma Dressing is forecast to a readjusted size of US\$ million by 2030 with a CAGR of % during review period.

The research report highlights the growth potential of the global Emergency Trauma Dressing market. Emergency Trauma Dressing are expected to show stable growth in the future market. However, product differentiation, reducing costs, and supply chain optimization remain crucial for the widespread adoption of Emergency Trauma Dressing. Market players need to invest in research and development, forge strategic partnerships, and align their offerings with evolving consumer preferences to capitalize on the immense opportunities presented by the Emergency Trauma Dressing market.

Key Features:

The report on Emergency Trauma Dressing market reflects various aspects and provide valuable insights into the industry.

Market Size and Growth: The research report provide an overview of the current size and growth of the Emergency Trauma Dressing market. It may include historical data, market segmentation by Type (e.g., 4 Inches, 6 Inches), and regional breakdowns.

Market Drivers and Challenges: The report can identify and analyse the factors driving the growth of the Emergency Trauma Dressing market, such as government



regulations, environmental concerns, technological advancements, and changing consumer preferences. It can also highlight the challenges faced by the industry, including infrastructure limitations, range anxiety, and high upfront costs.

Competitive Landscape: The research report provides analysis of the competitive landscape within the Emergency Trauma Dressing market. It includes profiles of key players, their market share, strategies, and product offerings. The report can also highlight emerging players and their potential impact on the market.

Technological Developments: The research report can delve into the latest technological developments in the Emergency Trauma Dressing industry. This include advancements in Emergency Trauma Dressing technology, Emergency Trauma Dressing new entrants, Emergency Trauma Dressing new investment, and other innovations that are shaping the future of Emergency Trauma Dressing.

Downstream Procumbent Preference: The report can shed light on customer procumbent behaviour and adoption trends in the Emergency Trauma Dressing market. It includes factors influencing customer 'purchasing decisions, preferences for Emergency Trauma Dressing product.

Government Policies and Incentives: The research report analyse the impact of government policies and incentives on the Emergency Trauma Dressing market. This may include an assessment of regulatory frameworks, subsidies, tax incentives, and other measures aimed at promoting Emergency Trauma Dressing market. The report also evaluates the effectiveness of these policies in driving market growth.

Environmental Impact and Sustainability: The research report assess the environmental impact and sustainability aspects of the Emergency Trauma Dressing market.

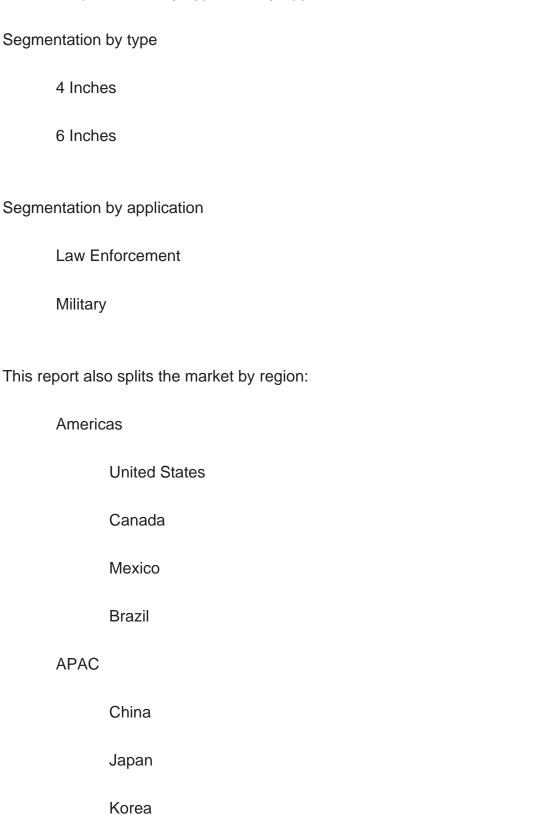
Market Forecasts and Future Outlook: Based on the analysis conducted, the research report provide market forecasts and outlook for the Emergency Trauma Dressing industry. This includes projections of market size, growth rates, regional trends, and predictions on technological advancements and policy developments.

Recommendations and Opportunities: The report conclude with recommendations for industry stakeholders, policymakers, and investors. It highlights potential opportunities for market players to capitalize on emerging trends, overcome challenges, and contribute to the growth and development of the Emergency Trauma Dressing market.

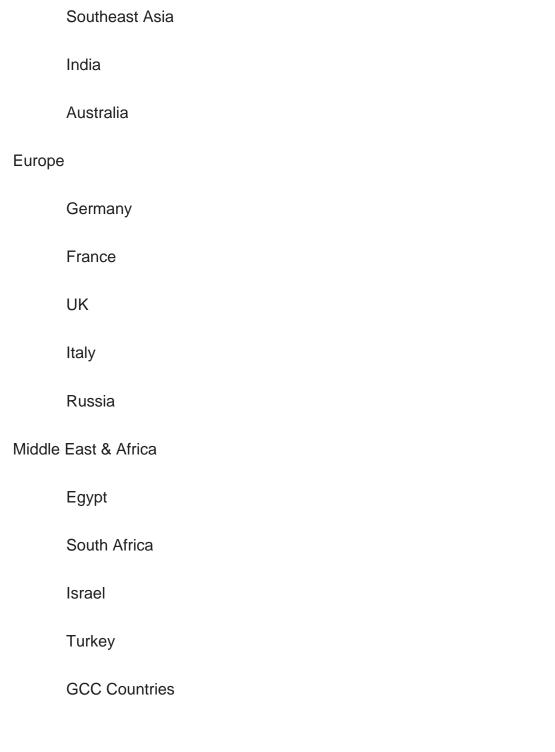


Market Segmentation:

Emergency Trauma Dressing market is split by Type and by Application. For the period 2019-2030, the growth among segments provides accurate calculations and forecasts for consumption value by Type, and by Application in terms of volume and value.





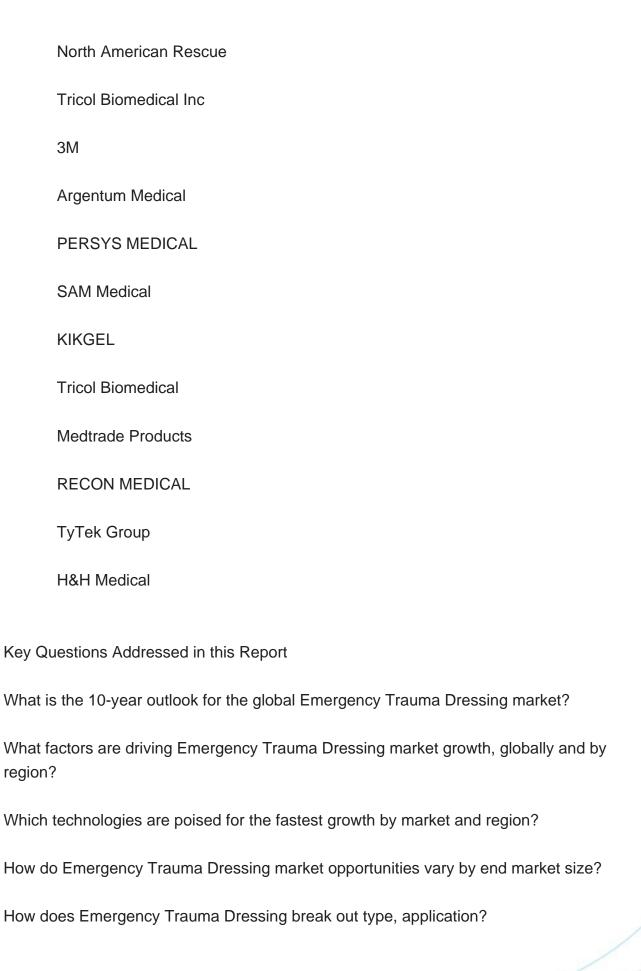


The below companies that are profiled have been selected based on inputs gathered from primary experts and analyzing the company's coverage, product portfolio, its market penetration.

Z-Medica (QuikClot)

Tactical Medical







Contents

1 SCOPE OF THE REPORT

- 1.1 Market Introduction
- 1.2 Years Considered
- 1.3 Research Objectives
- 1.4 Market Research Methodology
- 1.5 Research Process and Data Source
- 1.6 Economic Indicators
- 1.7 Currency Considered
- 1.8 Market Estimation Caveats

2 EXECUTIVE SUMMARY

- 2.1 World Market Overview
 - 2.1.1 Global Emergency Trauma Dressing Annual Sales 2019-2030
- 2.1.2 World Current & Future Analysis for Emergency Trauma Dressing by Geographic Region, 2019, 2023 & 2030
- 2.1.3 World Current & Future Analysis for Emergency Trauma Dressing by Country/Region, 2019, 2023 & 2030
- 2.2 Emergency Trauma Dressing Segment by Type
 - 2.2.1 4 Inches
 - 2.2.2 6 Inches
- 2.3 Emergency Trauma Dressing Sales by Type
 - 2.3.1 Global Emergency Trauma Dressing Sales Market Share by Type (2019-2024)
- 2.3.2 Global Emergency Trauma Dressing Revenue and Market Share by Type (2019-2024)
- 2.3.3 Global Emergency Trauma Dressing Sale Price by Type (2019-2024)
- 2.4 Emergency Trauma Dressing Segment by Application
 - 2.4.1 Law Enforcement
 - 2.4.2 Military
- 2.5 Emergency Trauma Dressing Sales by Application
- 2.5.1 Global Emergency Trauma Dressing Sale Market Share by Application (2019-2024)
- 2.5.2 Global Emergency Trauma Dressing Revenue and Market Share by Application (2019-2024)
- 2.5.3 Global Emergency Trauma Dressing Sale Price by Application (2019-2024)



3 GLOBAL EMERGENCY TRAUMA DRESSING BY COMPANY

- 3.1 Global Emergency Trauma Dressing Breakdown Data by Company
 - 3.1.1 Global Emergency Trauma Dressing Annual Sales by Company (2019-2024)
- 3.1.2 Global Emergency Trauma Dressing Sales Market Share by Company (2019-2024)
- 3.2 Global Emergency Trauma Dressing Annual Revenue by Company (2019-2024)
 - 3.2.1 Global Emergency Trauma Dressing Revenue by Company (2019-2024)
- 3.2.2 Global Emergency Trauma Dressing Revenue Market Share by Company (2019-2024)
- 3.3 Global Emergency Trauma Dressing Sale Price by Company
- 3.4 Key Manufacturers Emergency Trauma Dressing Producing Area Distribution, Sales Area, Product Type
 - 3.4.1 Key Manufacturers Emergency Trauma Dressing Product Location Distribution
 - 3.4.2 Players Emergency Trauma Dressing Products Offered
- 3.5 Market Concentration Rate Analysis
 - 3.5.1 Competition Landscape Analysis
 - 3.5.2 Concentration Ratio (CR3, CR5 and CR10) & (2019-2024)
- 3.6 New Products and Potential Entrants
- 3.7 Mergers & Acquisitions, Expansion

4 WORLD HISTORIC REVIEW FOR EMERGENCY TRAUMA DRESSING BY GEOGRAPHIC REGION

- 4.1 World Historic Emergency Trauma Dressing Market Size by Geographic Region (2019-2024)
- 4.1.1 Global Emergency Trauma Dressing Annual Sales by Geographic Region (2019-2024)
- 4.1.2 Global Emergency Trauma Dressing Annual Revenue by Geographic Region (2019-2024)
- 4.2 World Historic Emergency Trauma Dressing Market Size by Country/Region (2019-2024)
- 4.2.1 Global Emergency Trauma Dressing Annual Sales by Country/Region (2019-2024)
- 4.2.2 Global Emergency Trauma Dressing Annual Revenue by Country/Region (2019-2024)
- 4.3 Americas Emergency Trauma Dressing Sales Growth
- 4.4 APAC Emergency Trauma Dressing Sales Growth
- 4.5 Europe Emergency Trauma Dressing Sales Growth



4.6 Middle East & Africa Emergency Trauma Dressing Sales Growth

5 AMERICAS

- 5.1 Americas Emergency Trauma Dressing Sales by Country
 - 5.1.1 Americas Emergency Trauma Dressing Sales by Country (2019-2024)
- 5.1.2 Americas Emergency Trauma Dressing Revenue by Country (2019-2024)
- 5.2 Americas Emergency Trauma Dressing Sales by Type
- 5.3 Americas Emergency Trauma Dressing Sales by Application
- 5.4 United States
- 5.5 Canada
- 5.6 Mexico
- 5.7 Brazil

6 APAC

- 6.1 APAC Emergency Trauma Dressing Sales by Region
 - 6.1.1 APAC Emergency Trauma Dressing Sales by Region (2019-2024)
 - 6.1.2 APAC Emergency Trauma Dressing Revenue by Region (2019-2024)
- 6.2 APAC Emergency Trauma Dressing Sales by Type
- 6.3 APAC Emergency Trauma Dressing Sales by Application
- 6.4 China
- 6.5 Japan
- 6.6 South Korea
- 6.7 Southeast Asia
- 6.8 India
- 6.9 Australia
- 6.10 China Taiwan

7 EUROPE

- 7.1 Europe Emergency Trauma Dressing by Country
 - 7.1.1 Europe Emergency Trauma Dressing Sales by Country (2019-2024)
 - 7.1.2 Europe Emergency Trauma Dressing Revenue by Country (2019-2024)
- 7.2 Europe Emergency Trauma Dressing Sales by Type
- 7.3 Europe Emergency Trauma Dressing Sales by Application
- 7.4 Germany
- 7.5 France
- 7.6 UK



- 7.7 Italy
- 7.8 Russia

8 MIDDLE EAST & AFRICA

- 8.1 Middle East & Africa Emergency Trauma Dressing by Country
 - 8.1.1 Middle East & Africa Emergency Trauma Dressing Sales by Country (2019-2024)
- 8.1.2 Middle East & Africa Emergency Trauma Dressing Revenue by Country (2019-2024)
- 8.2 Middle East & Africa Emergency Trauma Dressing Sales by Type
- 8.3 Middle East & Africa Emergency Trauma Dressing Sales by Application
- 8.4 Egypt
- 8.5 South Africa
- 8.6 Israel
- 8.7 Turkey
- 8.8 GCC Countries

9 MARKET DRIVERS, CHALLENGES AND TRENDS

- 9.1 Market Drivers & Growth Opportunities
- 9.2 Market Challenges & Risks
- 9.3 Industry Trends

10 MANUFACTURING COST STRUCTURE ANALYSIS

- 10.1 Raw Material and Suppliers
- 10.2 Manufacturing Cost Structure Analysis of Emergency Trauma Dressing
- 10.3 Manufacturing Process Analysis of Emergency Trauma Dressing
- 10.4 Industry Chain Structure of Emergency Trauma Dressing

11 MARKETING, DISTRIBUTORS AND CUSTOMER

- 11.1 Sales Channel
 - 11.1.1 Direct Channels
 - 11.1.2 Indirect Channels
- 11.2 Emergency Trauma Dressing Distributors
- 11.3 Emergency Trauma Dressing Customer

12 WORLD FORECAST REVIEW FOR EMERGENCY TRAUMA DRESSING BY



GEOGRAPHIC REGION

- 12.1 Global Emergency Trauma Dressing Market Size Forecast by Region
 - 12.1.1 Global Emergency Trauma Dressing Forecast by Region (2025-2030)
- 12.1.2 Global Emergency Trauma Dressing Annual Revenue Forecast by Region (2025-2030)
- 12.2 Americas Forecast by Country
- 12.3 APAC Forecast by Region
- 12.4 Europe Forecast by Country
- 12.5 Middle East & Africa Forecast by Country
- 12.6 Global Emergency Trauma Dressing Forecast by Type
- 12.7 Global Emergency Trauma Dressing Forecast by Application

13 KEY PLAYERS ANALYSIS

- 13.1 Z-Medica (QuikClot)
 - 13.1.1 Z-Medica (QuikClot) Company Information
- 13.1.2 Z-Medica (QuikClot) Emergency Trauma Dressing Product Portfolios and Specifications
- 13.1.3 Z-Medica (QuikClot) Emergency Trauma Dressing Sales, Revenue, Price and Gross Margin (2019-2024)
 - 13.1.4 Z-Medica (QuikClot) Main Business Overview
 - 13.1.5 Z-Medica (QuikClot) Latest Developments
- 13.2 Tactical Medical
 - 13.2.1 Tactical Medical Company Information
- 13.2.2 Tactical Medical Emergency Trauma Dressing Product Portfolios and Specifications
- 13.2.3 Tactical Medical Emergency Trauma Dressing Sales, Revenue, Price and Gross Margin (2019-2024)
 - 13.2.4 Tactical Medical Main Business Overview
 - 13.2.5 Tactical Medical Latest Developments
- 13.3 North American Rescue
 - 13.3.1 North American Rescue Company Information
- 13.3.2 North American Rescue Emergency Trauma Dressing Product Portfolios and Specifications
- 13.3.3 North American Rescue Emergency Trauma Dressing Sales, Revenue, Price and Gross Margin (2019-2024)
 - 13.3.4 North American Rescue Main Business Overview
 - 13.3.5 North American Rescue Latest Developments



- 13.4 Tricol Biomedical Inc
 - 13.4.1 Tricol Biomedical Inc Company Information
- 13.4.2 Tricol Biomedical Inc Emergency Trauma Dressing Product Portfolios and Specifications
- 13.4.3 Tricol Biomedical Inc Emergency Trauma Dressing Sales, Revenue, Price and Gross Margin (2019-2024)
 - 13.4.4 Tricol Biomedical Inc Main Business Overview
 - 13.4.5 Tricol Biomedical Inc Latest Developments
- 13.5 3M
 - 13.5.1 3M Company Information
 - 13.5.2 3M Emergency Trauma Dressing Product Portfolios and Specifications
- 13.5.3 3M Emergency Trauma Dressing Sales, Revenue, Price and Gross Margin (2019-2024)
 - 13.5.4 3M Main Business Overview
 - 13.5.5 3M Latest Developments
- 13.6 Argentum Medical
- 13.6.1 Argentum Medical Company Information
- 13.6.2 Argentum Medical Emergency Trauma Dressing Product Portfolios and Specifications
- 13.6.3 Argentum Medical Emergency Trauma Dressing Sales, Revenue, Price and Gross Margin (2019-2024)
 - 13.6.4 Argentum Medical Main Business Overview
 - 13.6.5 Argentum Medical Latest Developments
- 13.7 PERSYS MEDICAL
 - 13.7.1 PERSYS MEDICAL Company Information
- 13.7.2 PERSYS MEDICAL Emergency Trauma Dressing Product Portfolios and Specifications
- 13.7.3 PERSYS MEDICAL Emergency Trauma Dressing Sales, Revenue, Price and Gross Margin (2019-2024)
 - 13.7.4 PERSYS MEDICAL Main Business Overview
 - 13.7.5 PERSYS MEDICAL Latest Developments
- 13.8 SAM Medical
 - 13.8.1 SAM Medical Company Information
- 13.8.2 SAM Medical Emergency Trauma Dressing Product Portfolios and Specifications
- 13.8.3 SAM Medical Emergency Trauma Dressing Sales, Revenue, Price and Gross Margin (2019-2024)
 - 13.8.4 SAM Medical Main Business Overview
 - 13.8.5 SAM Medical Latest Developments



- 13.9 KIKGEL
 - 13.9.1 KIKGEL Company Information
 - 13.9.2 KIKGEL Emergency Trauma Dressing Product Portfolios and Specifications
- 13.9.3 KIKGEL Emergency Trauma Dressing Sales, Revenue, Price and Gross Margin (2019-2024)
 - 13.9.4 KIKGEL Main Business Overview
 - 13.9.5 KIKGEL Latest Developments
- 13.10 Tricol Biomedical
 - 13.10.1 Tricol Biomedical Company Information
- 13.10.2 Tricol Biomedical Emergency Trauma Dressing Product Portfolios and Specifications
- 13.10.3 Tricol Biomedical Emergency Trauma Dressing Sales, Revenue, Price and Gross Margin (2019-2024)
 - 13.10.4 Tricol Biomedical Main Business Overview
 - 13.10.5 Tricol Biomedical Latest Developments
- 13.11 Medtrade Products
 - 13.11.1 Medtrade Products Company Information
- 13.11.2 Medtrade Products Emergency Trauma Dressing Product Portfolios and Specifications
- 13.11.3 Medtrade Products Emergency Trauma Dressing Sales, Revenue, Price and Gross Margin (2019-2024)
 - 13.11.4 Medtrade Products Main Business Overview
 - 13.11.5 Medtrade Products Latest Developments
- 13.12 RECON MEDICAL
 - 13.12.1 RECON MEDICAL Company Information
- 13.12.2 RECON MEDICAL Emergency Trauma Dressing Product Portfolios and Specifications
- 13.12.3 RECON MEDICAL Emergency Trauma Dressing Sales, Revenue, Price and Gross Margin (2019-2024)
 - 13.12.4 RECON MEDICAL Main Business Overview
 - 13.12.5 RECON MEDICAL Latest Developments
- 13.13 TyTek Group
 - 13.13.1 TyTek Group Company Information
- 13.13.2 TyTek Group Emergency Trauma Dressing Product Portfolios and Specifications
- 13.13.3 TyTek Group Emergency Trauma Dressing Sales, Revenue, Price and Gross Margin (2019-2024)
 - 13.13.4 TyTek Group Main Business Overview
 - 13.13.5 TyTek Group Latest Developments



13.14 H&H Medical

13.14.1 H&H Medical Company Information

13.14.2 H&H Medical Emergency Trauma Dressing Product Portfolios and Specifications

13.14.3 H&H Medical Emergency Trauma Dressing Sales, Revenue, Price and Gross Margin (2019-2024)

13.14.4 H&H Medical Main Business Overview

13.14.5 H&H Medical Latest Developments

14 RESEARCH FINDINGS AND CONCLUSION



List Of Tables

LIST OF TABLES

- Table 1. Emergency Trauma Dressing Annual Sales CAGR by Geographic Region (2019, 2023 & 2030) & (\$ millions)
- Table 2. Emergency Trauma Dressing Annual Sales CAGR by Country/Region (2019, 2023 & 2030) & (\$ millions)
- Table 3. Major Players of 4 Inches
- Table 4. Major Players of 6 Inches
- Table 5. Global Emergency Trauma Dressing Sales by Type (2019-2024) & (K Units)
- Table 6. Global Emergency Trauma Dressing Sales Market Share by Type (2019-2024)
- Table 7. Global Emergency Trauma Dressing Revenue by Type (2019-2024) & (\$million)
- Table 8. Global Emergency Trauma Dressing Revenue Market Share by Type (2019-2024)
- Table 9. Global Emergency Trauma Dressing Sale Price by Type (2019-2024) & (US\$/Unit)
- Table 10. Global Emergency Trauma Dressing Sales by Application (2019-2024) & (K Units)
- Table 11. Global Emergency Trauma Dressing Sales Market Share by Application (2019-2024)
- Table 12. Global Emergency Trauma Dressing Revenue by Application (2019-2024)
- Table 13. Global Emergency Trauma Dressing Revenue Market Share by Application (2019-2024)
- Table 14. Global Emergency Trauma Dressing Sale Price by Application (2019-2024) & (US\$/Unit)
- Table 15. Global Emergency Trauma Dressing Sales by Company (2019-2024) & (K Units)
- Table 16. Global Emergency Trauma Dressing Sales Market Share by Company (2019-2024)
- Table 17. Global Emergency Trauma Dressing Revenue by Company (2019-2024) (\$ Millions)
- Table 18. Global Emergency Trauma Dressing Revenue Market Share by Company (2019-2024)
- Table 19. Global Emergency Trauma Dressing Sale Price by Company (2019-2024) & (US\$/Unit)
- Table 20. Key Manufacturers Emergency Trauma Dressing Producing Area Distribution and Sales Area



- Table 21. Players Emergency Trauma Dressing Products Offered
- Table 22. Emergency Trauma Dressing Concentration Ratio (CR3, CR5 and CR10) & (2019-2024)
- Table 23. New Products and Potential Entrants
- Table 24. Mergers & Acquisitions, Expansion
- Table 25. Global Emergency Trauma Dressing Sales by Geographic Region (2019-2024) & (K Units)
- Table 26. Global Emergency Trauma Dressing Sales Market Share Geographic Region (2019-2024)
- Table 27. Global Emergency Trauma Dressing Revenue by Geographic Region (2019-2024) & (\$ millions)
- Table 28. Global Emergency Trauma Dressing Revenue Market Share by Geographic Region (2019-2024)
- Table 29. Global Emergency Trauma Dressing Sales by Country/Region (2019-2024) & (K Units)
- Table 30. Global Emergency Trauma Dressing Sales Market Share by Country/Region (2019-2024)
- Table 31. Global Emergency Trauma Dressing Revenue by Country/Region (2019-2024) & (\$ millions)
- Table 32. Global Emergency Trauma Dressing Revenue Market Share by Country/Region (2019-2024)
- Table 33. Americas Emergency Trauma Dressing Sales by Country (2019-2024) & (K Units)
- Table 34. Americas Emergency Trauma Dressing Sales Market Share by Country (2019-2024)
- Table 35. Americas Emergency Trauma Dressing Revenue by Country (2019-2024) & (\$ Millions)
- Table 36. Americas Emergency Trauma Dressing Revenue Market Share by Country (2019-2024)
- Table 37. Americas Emergency Trauma Dressing Sales by Type (2019-2024) & (K Units)
- Table 38. Americas Emergency Trauma Dressing Sales by Application (2019-2024) & (K Units)
- Table 39. APAC Emergency Trauma Dressing Sales by Region (2019-2024) & (K Units)
- Table 40. APAC Emergency Trauma Dressing Sales Market Share by Region (2019-2024)
- Table 41. APAC Emergency Trauma Dressing Revenue by Region (2019-2024) & (\$ Millions)
- Table 42. APAC Emergency Trauma Dressing Revenue Market Share by Region



(2019-2024)

Table 43. APAC Emergency Trauma Dressing Sales by Type (2019-2024) & (K Units)

Table 44. APAC Emergency Trauma Dressing Sales by Application (2019-2024) & (K Units)

Table 45. Europe Emergency Trauma Dressing Sales by Country (2019-2024) & (K Units)

Table 46. Europe Emergency Trauma Dressing Sales Market Share by Country (2019-2024)

Table 47. Europe Emergency Trauma Dressing Revenue by Country (2019-2024) & (\$ Millions)

Table 48. Europe Emergency Trauma Dressing Revenue Market Share by Country (2019-2024)

Table 49. Europe Emergency Trauma Dressing Sales by Type (2019-2024) & (K Units)

Table 50. Europe Emergency Trauma Dressing Sales by Application (2019-2024) & (K Units)

Table 51. Middle East & Africa Emergency Trauma Dressing Sales by Country (2019-2024) & (K Units)

Table 52. Middle East & Africa Emergency Trauma Dressing Sales Market Share by Country (2019-2024)

Table 53. Middle East & Africa Emergency Trauma Dressing Revenue by Country (2019-2024) & (\$ Millions)

Table 54. Middle East & Africa Emergency Trauma Dressing Revenue Market Share by Country (2019-2024)

Table 55. Middle East & Africa Emergency Trauma Dressing Sales by Type (2019-2024) & (K Units)

Table 56. Middle East & Africa Emergency Trauma Dressing Sales by Application (2019-2024) & (K Units)

Table 57. Key Market Drivers & Growth Opportunities of Emergency Trauma Dressing

Table 58. Key Market Challenges & Risks of Emergency Trauma Dressing

Table 59. Key Industry Trends of Emergency Trauma Dressing

Table 60. Emergency Trauma Dressing Raw Material

Table 61. Key Suppliers of Raw Materials

Table 62. Emergency Trauma Dressing Distributors List

Table 63. Emergency Trauma Dressing Customer List

Table 64. Global Emergency Trauma Dressing Sales Forecast by Region (2025-2030) & (K Units)

Table 65. Global Emergency Trauma Dressing Revenue Forecast by Region (2025-2030) & (\$ millions)

Table 66. Americas Emergency Trauma Dressing Sales Forecast by Country



(2025-2030) & (K Units)

Table 67. Americas Emergency Trauma Dressing Revenue Forecast by Country (2025-2030) & (\$ millions)

Table 68. APAC Emergency Trauma Dressing Sales Forecast by Region (2025-2030) & (K Units)

Table 69. APAC Emergency Trauma Dressing Revenue Forecast by Region (2025-2030) & (\$ millions)

Table 70. Europe Emergency Trauma Dressing Sales Forecast by Country (2025-2030) & (K Units)

Table 71. Europe Emergency Trauma Dressing Revenue Forecast by Country (2025-2030) & (\$ millions)

Table 72. Middle East & Africa Emergency Trauma Dressing Sales Forecast by Country (2025-2030) & (K Units)

Table 73. Middle East & Africa Emergency Trauma Dressing Revenue Forecast by Country (2025-2030) & (\$ millions)

Table 74. Global Emergency Trauma Dressing Sales Forecast by Type (2025-2030) & (K Units)

Table 75. Global Emergency Trauma Dressing Revenue Forecast by Type (2025-2030) & (\$ Millions)

Table 76. Global Emergency Trauma Dressing Sales Forecast by Application (2025-2030) & (K Units)

Table 77. Global Emergency Trauma Dressing Revenue Forecast by Application (2025-2030) & (\$ Millions)

Table 78. Z-Medica (QuikClot) Basic Information, Emergency Trauma Dressing Manufacturing Base, Sales Area and Its Competitors

Table 79. Z-Medica (QuikClot) Emergency Trauma Dressing Product Portfolios and Specifications

Table 80. Z-Medica (QuikClot) Emergency Trauma Dressing Sales (K Units), Revenue (\$ Million), Price (US\$/Unit) and Gross Margin (2019-2024)

Table 81. Z-Medica (QuikClot) Main Business

Table 82. Z-Medica (QuikClot) Latest Developments

Table 83. Tactical Medical Basic Information, Emergency Trauma Dressing Manufacturing Base, Sales Area and Its Competitors

Table 84. Tactical Medical Emergency Trauma Dressing Product Portfolios and Specifications

Table 85. Tactical Medical Emergency Trauma Dressing Sales (K Units), Revenue (\$ Million), Price (US\$/Unit) and Gross Margin (2019-2024)

Table 86. Tactical Medical Main Business

Table 87. Tactical Medical Latest Developments



Table 88. North American Rescue Basic Information, Emergency Trauma Dressing Manufacturing Base, Sales Area and Its Competitors

Table 89. North American Rescue Emergency Trauma Dressing Product Portfolios and Specifications

Table 90. North American Rescue Emergency Trauma Dressing Sales (K Units),

Revenue (\$ Million), Price (US\$/Unit) and Gross Margin (2019-2024)

Table 91. North American Rescue Main Business

Table 92. North American Rescue Latest Developments

Table 93. Tricol Biomedical Inc Basic Information, Emergency Trauma Dressing

Manufacturing Base, Sales Area and Its Competitors

Table 94. Tricol Biomedical Inc Emergency Trauma Dressing Product Portfolios and Specifications

Table 95. Tricol Biomedical Inc Emergency Trauma Dressing Sales (K Units), Revenue (\$ Million), Price (US\$/Unit) and Gross Margin (2019-2024)

Table 96. Tricol Biomedical Inc Main Business

Table 97. Tricol Biomedical Inc Latest Developments

Table 98. 3M Basic Information, Emergency Trauma Dressing Manufacturing Base, Sales Area and Its Competitors

Table 99. 3M Emergency Trauma Dressing Product Portfolios and Specifications

Table 100. 3M Emergency Trauma Dressing Sales (K Units), Revenue (\$ Million), Price (US\$/Unit) and Gross Margin (2019-2024)

Table 101. 3M Main Business

Table 102. 3M Latest Developments

Table 103. Argentum Medical Basic Information, Emergency Trauma Dressing Manufacturing Base, Sales Area and Its Competitors

Table 104. Argentum Medical Emergency Trauma Dressing Product Portfolios and Specifications

Table 105. Argentum Medical Emergency Trauma Dressing Sales (K Units), Revenue (\$ Million), Price (US\$/Unit) and Gross Margin (2019-2024)

Table 106. Argentum Medical Main Business

Table 107. Argentum Medical Latest Developments

Table 108. PERSYS MEDICAL Basic Information, Emergency Trauma Dressing Manufacturing Base, Sales Area and Its Competitors

Table 109. PERSYS MEDICAL Emergency Trauma Dressing Product Portfolios and Specifications

Table 110. PERSYS MEDICAL Emergency Trauma Dressing Sales (K Units), Revenue (\$ Million), Price (US\$/Unit) and Gross Margin (2019-2024)

Table 111. PERSYS MEDICAL Main Business

Table 112. PERSYS MEDICAL Latest Developments



Table 113. SAM Medical Basic Information, Emergency Trauma Dressing

Manufacturing Base, Sales Area and Its Competitors

Table 114. SAM Medical Emergency Trauma Dressing Product Portfolios and Specifications

Table 115. SAM Medical Emergency Trauma Dressing Sales (K Units), Revenue (\$

Million), Price (US\$/Unit) and Gross Margin (2019-2024)

Table 116. SAM Medical Main Business

Table 117. SAM Medical Latest Developments

Table 118. KIKGEL Basic Information, Emergency Trauma Dressing Manufacturing

Base, Sales Area and Its Competitors

Table 119. KIKGEL Emergency Trauma Dressing Product Portfolios and Specifications

Table 120. KIKGEL Emergency Trauma Dressing Sales (K Units), Revenue (\$ Million),

Price (US\$/Unit) and Gross Margin (2019-2024)

Table 121. KIKGEL Main Business

Table 122. KIKGEL Latest Developments

Table 123. Tricol Biomedical Basic Information, Emergency Trauma Dressing

Manufacturing Base, Sales Area and Its Competitors

Table 124. Tricol Biomedical Emergency Trauma Dressing Product Portfolios and Specifications

Table 125. Tricol Biomedical Emergency Trauma Dressing Sales (K Units), Revenue (\$

Million), Price (US\$/Unit) and Gross Margin (2019-2024)

Table 126. Tricol Biomedical Main Business

Table 127. Tricol Biomedical Latest Developments

Table 128. Medtrade Products Basic Information, Emergency Trauma Dressing

Manufacturing Base, Sales Area and Its Competitors

Table 129. Medtrade Products Emergency Trauma Dressing Product Portfolios and Specifications

Table 130. Medtrade Products Emergency Trauma Dressing Sales (K Units), Revenue

(\$ Million), Price (US\$/Unit) and Gross Margin (2019-2024)

Table 131. Medtrade Products Main Business

Table 132. Medtrade Products Latest Developments

Table 133. RECON MEDICAL Basic Information, Emergency Trauma Dressing

Manufacturing Base, Sales Area and Its Competitors

Table 134. RECON MEDICAL Emergency Trauma Dressing Product Portfolios and Specifications

Table 135. RECON MEDICAL Emergency Trauma Dressing Sales (K Units), Revenue

(\$ Million), Price (US\$/Unit) and Gross Margin (2019-2024)

Table 136. RECON MEDICAL Main Business

Table 137. RECON MEDICAL Latest Developments



Table 138. TyTek Group Basic Information, Emergency Trauma Dressing Manufacturing Base, Sales Area and Its Competitors

Table 139. TyTek Group Emergency Trauma Dressing Product Portfolios and Specifications

Table 140. TyTek Group Emergency Trauma Dressing Sales (K Units), Revenue (\$ Million), Price (US\$/Unit) and Gross Margin (2019-2024)

Table 141. TyTek Group Main Business

Table 142. TyTek Group Latest Developments

Table 143. H&H Medical Basic Information, Emergency Trauma Dressing

Manufacturing Base, Sales Area and Its Competitors

Table 144. H&H Medical Emergency Trauma Dressing Product Portfolios and Specifications

Table 145. H&H Medical Emergency Trauma Dressing Sales (K Units), Revenue (\$ Million), Price (US\$/Unit) and Gross Margin (2019-2024)

Table 146. H&H Medical Main Business

Table 147. H&H Medical Latest Developments



List Of Figures

LIST OF FIGURES

- Figure 1. Picture of Emergency Trauma Dressing
- Figure 2. Emergency Trauma Dressing Report Years Considered
- Figure 3. Research Objectives
- Figure 4. Research Methodology
- Figure 5. Research Process and Data Source
- Figure 6. Global Emergency Trauma Dressing Sales Growth Rate 2019-2030 (K Units)
- Figure 7. Global Emergency Trauma Dressing Revenue Growth Rate 2019-2030 (\$ Millions)
- Figure 8. Emergency Trauma Dressing Sales by Region (2019, 2023 & 2030) & (\$ Millions)
- Figure 9. Product Picture of 4 Inches
- Figure 10. Product Picture of 6 Inches
- Figure 11. Global Emergency Trauma Dressing Sales Market Share by Type in 2023
- Figure 12. Global Emergency Trauma Dressing Revenue Market Share by Type (2019-2024)
- Figure 13. Emergency Trauma Dressing Consumed in Law Enforcement
- Figure 14. Global Emergency Trauma Dressing Market: Law Enforcement (2019-2024) & (K Units)
- Figure 15. Emergency Trauma Dressing Consumed in Military
- Figure 16. Global Emergency Trauma Dressing Market: Military (2019-2024) & (K Units)
- Figure 17. Global Emergency Trauma Dressing Sales Market Share by Application (2023)
- Figure 18. Global Emergency Trauma Dressing Revenue Market Share by Application in 2023
- Figure 19. Emergency Trauma Dressing Sales Market by Company in 2023 (K Units)
- Figure 20. Global Emergency Trauma Dressing Sales Market Share by Company in 2023
- Figure 21. Emergency Trauma Dressing Revenue Market by Company in 2023 (\$ Million)
- Figure 22. Global Emergency Trauma Dressing Revenue Market Share by Company in 2023
- Figure 23. Global Emergency Trauma Dressing Sales Market Share by Geographic Region (2019-2024)
- Figure 24. Global Emergency Trauma Dressing Revenue Market Share by Geographic Region in 2023



- Figure 25. Americas Emergency Trauma Dressing Sales 2019-2024 (K Units)
- Figure 26. Americas Emergency Trauma Dressing Revenue 2019-2024 (\$ Millions)
- Figure 27. APAC Emergency Trauma Dressing Sales 2019-2024 (K Units)
- Figure 28. APAC Emergency Trauma Dressing Revenue 2019-2024 (\$ Millions)
- Figure 29. Europe Emergency Trauma Dressing Sales 2019-2024 (K Units)
- Figure 30. Europe Emergency Trauma Dressing Revenue 2019-2024 (\$ Millions)
- Figure 31. Middle East & Africa Emergency Trauma Dressing Sales 2019-2024 (K Units)
- Figure 32. Middle East & Africa Emergency Trauma Dressing Revenue 2019-2024 (\$ Millions)
- Figure 33. Americas Emergency Trauma Dressing Sales Market Share by Country in 2023
- Figure 34. Americas Emergency Trauma Dressing Revenue Market Share by Country in 2023
- Figure 35. Americas Emergency Trauma Dressing Sales Market Share by Type (2019-2024)
- Figure 36. Americas Emergency Trauma Dressing Sales Market Share by Application (2019-2024)
- Figure 37. United States Emergency Trauma Dressing Revenue Growth 2019-2024 (\$ Millions)
- Figure 38. Canada Emergency Trauma Dressing Revenue Growth 2019-2024 (\$ Millions)
- Figure 39. Mexico Emergency Trauma Dressing Revenue Growth 2019-2024 (\$ Millions)
- Figure 40. Brazil Emergency Trauma Dressing Revenue Growth 2019-2024 (\$ Millions)
- Figure 41. APAC Emergency Trauma Dressing Sales Market Share by Region in 2023
- Figure 42. APAC Emergency Trauma Dressing Revenue Market Share by Regions in 2023
- Figure 43. APAC Emergency Trauma Dressing Sales Market Share by Type (2019-2024)
- Figure 44. APAC Emergency Trauma Dressing Sales Market Share by Application (2019-2024)
- Figure 45. China Emergency Trauma Dressing Revenue Growth 2019-2024 (\$ Millions)
- Figure 46. Japan Emergency Trauma Dressing Revenue Growth 2019-2024 (\$ Millions)
- Figure 47. South Korea Emergency Trauma Dressing Revenue Growth 2019-2024 (\$ Millions)
- Figure 48. Southeast Asia Emergency Trauma Dressing Revenue Growth 2019-2024 (\$ Millions)
- Figure 49. India Emergency Trauma Dressing Revenue Growth 2019-2024 (\$ Millions)



- Figure 50. Australia Emergency Trauma Dressing Revenue Growth 2019-2024 (\$ Millions)
- Figure 51. China Taiwan Emergency Trauma Dressing Revenue Growth 2019-2024 (\$ Millions)
- Figure 52. Europe Emergency Trauma Dressing Sales Market Share by Country in 2023
- Figure 53. Europe Emergency Trauma Dressing Revenue Market Share by Country in 2023
- Figure 54. Europe Emergency Trauma Dressing Sales Market Share by Type (2019-2024)
- Figure 55. Europe Emergency Trauma Dressing Sales Market Share by Application (2019-2024)
- Figure 56. Germany Emergency Trauma Dressing Revenue Growth 2019-2024 (\$ Millions)
- Figure 57. France Emergency Trauma Dressing Revenue Growth 2019-2024 (\$ Millions)
- Figure 58. UK Emergency Trauma Dressing Revenue Growth 2019-2024 (\$ Millions)
- Figure 59. Italy Emergency Trauma Dressing Revenue Growth 2019-2024 (\$ Millions)
- Figure 60. Russia Emergency Trauma Dressing Revenue Growth 2019-2024 (\$ Millions)
- Figure 61. Middle East & Africa Emergency Trauma Dressing Sales Market Share by Country in 2023
- Figure 62. Middle East & Africa Emergency Trauma Dressing Revenue Market Share by Country in 2023
- Figure 63. Middle East & Africa Emergency Trauma Dressing Sales Market Share by Type (2019-2024)
- Figure 64. Middle East & Africa Emergency Trauma Dressing Sales Market Share by Application (2019-2024)
- Figure 65. Egypt Emergency Trauma Dressing Revenue Growth 2019-2024 (\$ Millions)
- Figure 66. South Africa Emergency Trauma Dressing Revenue Growth 2019-2024 (\$ Millions)
- Figure 67. Israel Emergency Trauma Dressing Revenue Growth 2019-2024 (\$ Millions)
- Figure 68. Turkey Emergency Trauma Dressing Revenue Growth 2019-2024 (\$ Millions)
- Figure 69. GCC Country Emergency Trauma Dressing Revenue Growth 2019-2024 (\$ Millions)
- Figure 70. Manufacturing Cost Structure Analysis of Emergency Trauma Dressing in 2023
- Figure 71. Manufacturing Process Analysis of Emergency Trauma Dressing



Figure 72. Industry Chain Structure of Emergency Trauma Dressing

Figure 73. Channels of Distribution

Figure 74. Global Emergency Trauma Dressing Sales Market Forecast by Region (2025-2030)

Figure 75. Global Emergency Trauma Dressing Revenue Market Share Forecast by Region (2025-2030)

Figure 76. Global Emergency Trauma Dressing Sales Market Share Forecast by Type (2025-2030)

Figure 77. Global Emergency Trauma Dressing Revenue Market Share Forecast by Type (2025-2030)

Figure 78. Global Emergency Trauma Dressing Sales Market Share Forecast by Application (2025-2030)

Figure 79. Global Emergency Trauma Dressing Revenue Market Share Forecast by Application (2025-2030)



I would like to order

Product name: Global Emergency Trauma Dressing Market Growth 2024-2030

Product link: https://marketpublishers.com/r/G5CD2A073EA0EN.html

Price: US\$ 3,660.00 (Single User License / Electronic Delivery)

If you want to order Corporate License or Hard Copy, please, contact our Customer

Service:

info@marketpublishers.com

Payment

To pay by Credit Card (Visa, MasterCard, American Express, PayPal), please, click button on product page https://marketpublishers.com/r/G5CD2A073EA0EN.html

To pay by Wire Transfer, please, fill in your contact details in the form below:

First name:		
Last name:		
Email:		
Company:		
Address:		
City:		
Zip code:		
Country:		
Tel:		
Fax:		
Your message:		
	**All fields are required	
	Custumer signature	

Please, note that by ordering from marketpublishers.com you are agreeing to our Terms & Conditions at https://marketpublishers.com/docs/terms.html

To place an order via fax simply print this form, fill in the information below and fax the completed form to +44 20 7900 3970