

Global Elevator Touchless Button Market Growth 2024-2030

https://marketpublishers.com/r/G6EB68BE588FEN.html

Date: June 2024

Pages: 154

Price: US\$ 3,660.00 (Single User License)

ID: G6EB68BE588FEN

Abstracts

The report requires updating with new data and is sent in 48 hours after order is placed.

According to our LPI (LP Information) latest study, the global Elevator Touchless Button market size was valued at US\$ million in 2023. With growing demand in downstream market, the Elevator Touchless Button is forecast to a readjusted size of US\$ million by 2030 with a CAGR of % during review period.

The research report highlights the growth potential of the global Elevator Touchless Button market. Elevator Touchless Button are expected to show stable growth in the future market. However, product differentiation, reducing costs, and supply chain optimization remain crucial for the widespread adoption of Elevator Touchless Button. Market players need to invest in research and development, forge strategic partnerships, and align their offerings with evolving consumer preferences to capitalize on the immense opportunities presented by the Elevator Touchless Button market.

An elevator touchless button refers to an electronic component used in modern lift installations to allow passengers to summon cars without pushing any physical button. This feature enhances convenience and hygiene by removing the need for direct contact with frequently touched surfaces inside the car. By employing advanced sensors such as capacitive or infrared detection, the touchless button reacts to approaching riders by illuminating LED indicators or emitting audible signals upon approach. Some models might require specific gesture patterns (e.g., waving a hand) instead of just motion detection alone.

According to data released by the National Bureau of Statistics, China's elevator production in 2022 was 1.455 million units, which was down 5.8% compared to last



year. After years of development, China has become the world's largest elevator producer and consumer. More than 70% of the world's elevator manufacturing business were in Chinese mainland, and 60%-65% of the world's elevators sold in the Chinese market. According to data from the China Elevator Association, by the end of 2022, the number of elevators registered in operation in China has reached 9.65 million, and more than 15,000 elevators have been installed after acceptance. The global market for elevator touchless buttons witnesses stable growth due to increasing awareness regarding health and safety issues related to shared spaces. With advancements in technology enabling more accurate sensors and streamlined installation processes, touchless buttons have become a popular option among architects and facility managers looking to improve user experiences while maintaining strict hygiene standards. Additionally, the rise of IoT and connected devices offers new opportunities for integrating these systems with other building management tools. Furthermore, emerging economies are becoming major consumers of elevator touchless buttons due to urbanization and infrastructure development projects boosting construction activity. However, high initial costs of deployment and limited customizability options might hamper wider adoption in select industries or geographies. Overall, the future outlook appears positive given evolving needs for greater comfort, mobility, and connectivity in our built environments.

Key Features:

The report on Elevator Touchless Button market reflects various aspects and provide valuable insights into the industry.

Market Size and Growth: The research report provide an overview of the current size and growth of the Elevator Touchless Button market. It may include historical data, market segmentation by Type (e.g., Infrared Sensor, Capacitive Sensor), and regional breakdowns.

Market Drivers and Challenges: The report can identify and analyse the factors driving the growth of the Elevator Touchless Button market, such as government regulations, environmental concerns, technological advancements, and changing consumer preferences. It can also highlight the challenges faced by the industry, including infrastructure limitations, range anxiety, and high upfront costs.

Competitive Landscape: The research report provides analysis of the competitive landscape within the Elevator Touchless Button market. It includes profiles of key players, their market share, strategies, and product offerings. The report can also



highlight emerging players and their potential impact on the market.

Technological Developments: The research report can delve into the latest technological developments in the Elevator Touchless Button industry. This include advancements in Elevator Touchless Button technology, Elevator Touchless Button new entrants, Elevator Touchless Button new investment, and other innovations that are shaping the future of Elevator Touchless Button.

Downstream Procumbent Preference: The report can shed light on customer procumbent behaviour and adoption trends in the Elevator Touchless Button market. It includes factors influencing customer 'purchasing decisions, preferences for Elevator Touchless Button product.

Government Policies and Incentives: The research report analyse the impact of government policies and incentives on the Elevator Touchless Button market. This may include an assessment of regulatory frameworks, subsidies, tax incentives, and other measures aimed at promoting Elevator Touchless Button market. The report also evaluates the effectiveness of these policies in driving market growth.

Environmental Impact and Sustainability: The research report assess the environmental impact and sustainability aspects of the Elevator Touchless Button market.

Market Forecasts and Future Outlook: Based on the analysis conducted, the research report provide market forecasts and outlook for the Elevator Touchless Button industry. This includes projections of market size, growth rates, regional trends, and predictions on technological advancements and policy developments.

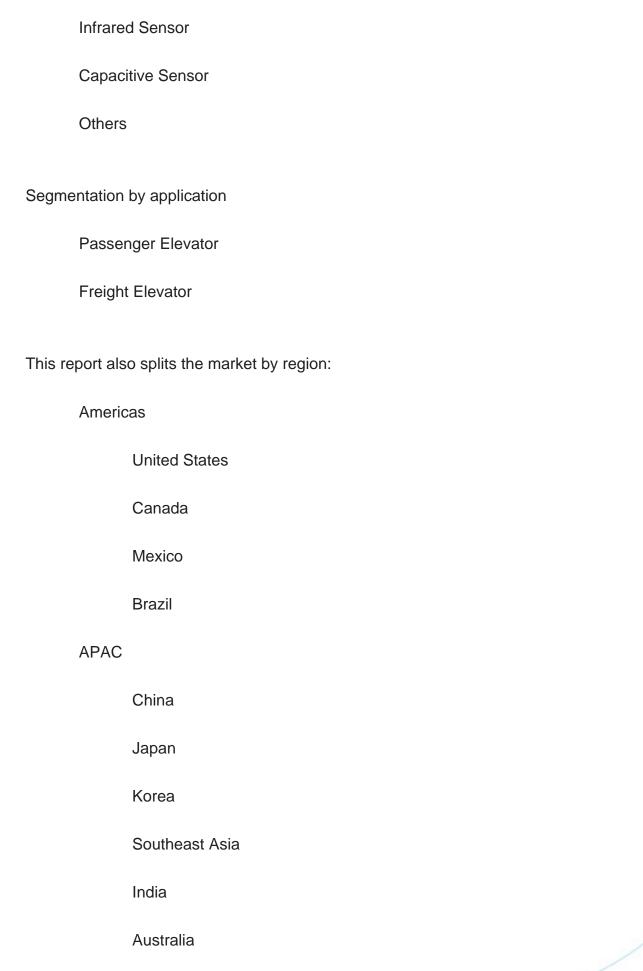
Recommendations and Opportunities: The report conclude with recommendations for industry stakeholders, policymakers, and investors. It highlights potential opportunities for market players to capitalize on emerging trends, overcome challenges, and contribute to the growth and development of the Elevator Touchless Button market.

Market Segmentation:

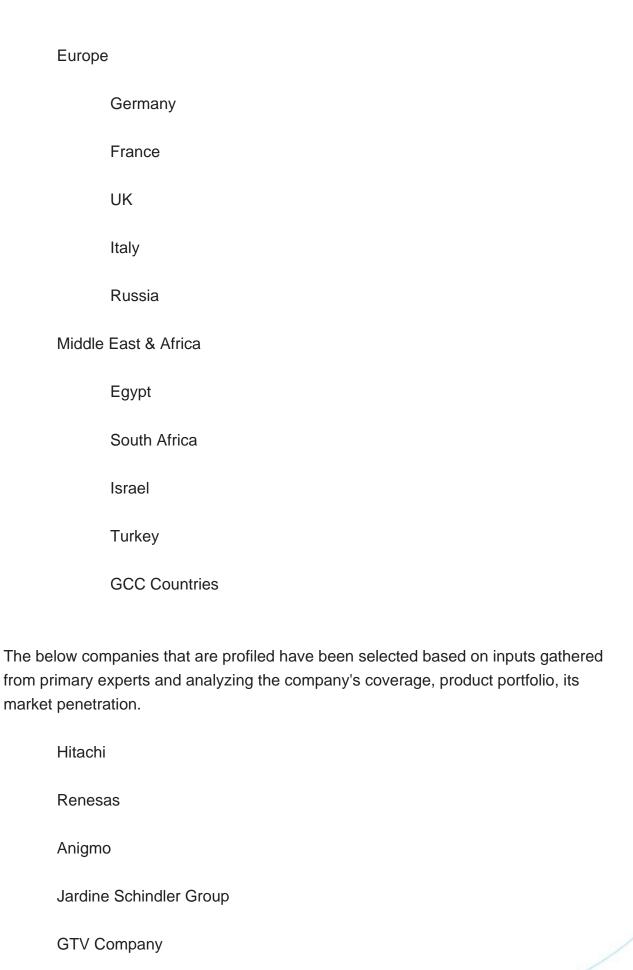
Elevator Touchless Button market is split by Type and by Application. For the period 2019-2030, the growth among segments provides accurate calculations and forecasts for consumption value by Type, and by Application in terms of volume and value.

Segmentation by type

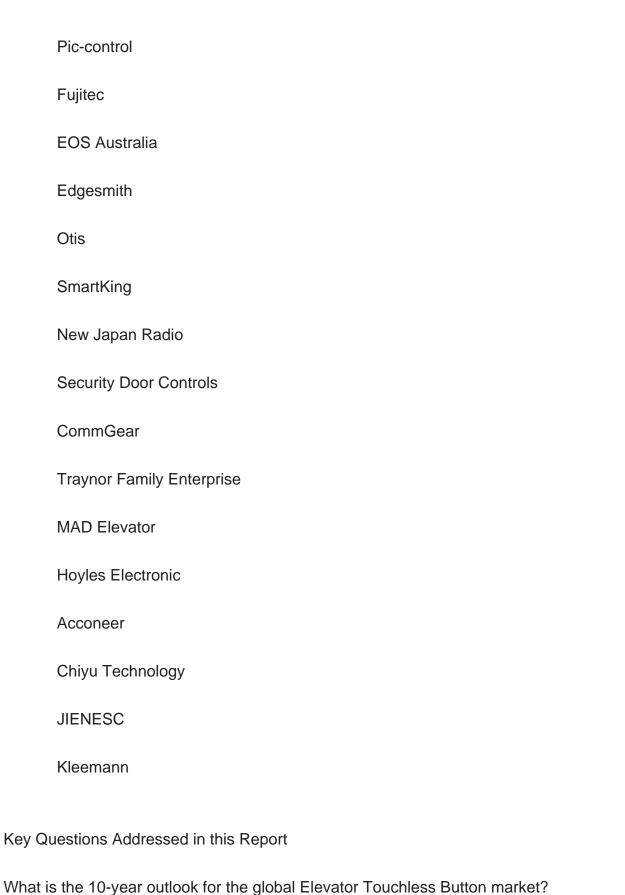












What factors are driving Elevator Touchless Button market growth, globally and by



region?

Which technologies are poised for the fastest growth by market and region?

How do Elevator Touchless Button market opportunities vary by end market size?

How does Elevator Touchless Button break out type, application?



Contents

1 SCOPE OF THE REPORT

- 1.1 Market Introduction
- 1.2 Years Considered
- 1.3 Research Objectives
- 1.4 Market Research Methodology
- 1.5 Research Process and Data Source
- 1.6 Economic Indicators
- 1.7 Currency Considered
- 1.8 Market Estimation Caveats

2 EXECUTIVE SUMMARY

- 2.1 World Market Overview
- 2.1.1 Global Elevator Touchless Button Annual Sales 2019-2030
- 2.1.2 World Current & Future Analysis for Elevator Touchless Button by Geographic Region, 2019, 2023 & 2030
- 2.1.3 World Current & Future Analysis for Elevator Touchless Button by Country/Region, 2019, 2023 & 2030
- 2.2 Elevator Touchless Button Segment by Type
 - 2.2.1 Infrared Sensor
 - 2.2.2 Capacitive Sensor
 - 2.2.3 Others
- 2.3 Elevator Touchless Button Sales by Type
 - 2.3.1 Global Elevator Touchless Button Sales Market Share by Type (2019-2024)
- 2.3.2 Global Elevator Touchless Button Revenue and Market Share by Type (2019-2024)
- 2.3.3 Global Elevator Touchless Button Sale Price by Type (2019-2024)
- 2.4 Elevator Touchless Button Segment by Application
 - 2.4.1 Passenger Elevator
 - 2.4.2 Freight Elevator
- 2.5 Elevator Touchless Button Sales by Application
- 2.5.1 Global Elevator Touchless Button Sale Market Share by Application (2019-2024)
- 2.5.2 Global Elevator Touchless Button Revenue and Market Share by Application (2019-2024)
 - 2.5.3 Global Elevator Touchless Button Sale Price by Application (2019-2024)



3 GLOBAL ELEVATOR TOUCHLESS BUTTON BY COMPANY

- 3.1 Global Elevator Touchless Button Breakdown Data by Company
 - 3.1.1 Global Elevator Touchless Button Annual Sales by Company (2019-2024)
 - 3.1.2 Global Elevator Touchless Button Sales Market Share by Company (2019-2024)
- 3.2 Global Elevator Touchless Button Annual Revenue by Company (2019-2024)
 - 3.2.1 Global Elevator Touchless Button Revenue by Company (2019-2024)
- 3.2.2 Global Elevator Touchless Button Revenue Market Share by Company (2019-2024)
- 3.3 Global Elevator Touchless Button Sale Price by Company
- 3.4 Key Manufacturers Elevator Touchless Button Producing Area Distribution, Sales Area, Product Type
 - 3.4.1 Key Manufacturers Elevator Touchless Button Product Location Distribution
 - 3.4.2 Players Elevator Touchless Button Products Offered
- 3.5 Market Concentration Rate Analysis
 - 3.5.1 Competition Landscape Analysis
- 3.5.2 Concentration Ratio (CR3, CR5 and CR10) & (2019-2024)
- 3.6 New Products and Potential Entrants
- 3.7 Mergers & Acquisitions, Expansion

4 WORLD HISTORIC REVIEW FOR ELEVATOR TOUCHLESS BUTTON BY GEOGRAPHIC REGION

- 4.1 World Historic Elevator Touchless Button Market Size by Geographic Region (2019-2024)
- 4.1.1 Global Elevator Touchless Button Annual Sales by Geographic Region (2019-2024)
- 4.1.2 Global Elevator Touchless Button Annual Revenue by Geographic Region (2019-2024)
- 4.2 World Historic Elevator Touchless Button Market Size by Country/Region (2019-2024)
 - 4.2.1 Global Elevator Touchless Button Annual Sales by Country/Region (2019-2024)
- 4.2.2 Global Elevator Touchless Button Annual Revenue by Country/Region (2019-2024)
- 4.3 Americas Elevator Touchless Button Sales Growth
- 4.4 APAC Elevator Touchless Button Sales Growth
- 4.5 Europe Elevator Touchless Button Sales Growth
- 4.6 Middle East & Africa Elevator Touchless Button Sales Growth



5 AMERICAS

- 5.1 Americas Elevator Touchless Button Sales by Country
 - 5.1.1 Americas Elevator Touchless Button Sales by Country (2019-2024)
 - 5.1.2 Americas Elevator Touchless Button Revenue by Country (2019-2024)
- 5.2 Americas Elevator Touchless Button Sales by Type
- 5.3 Americas Elevator Touchless Button Sales by Application
- 5.4 United States
- 5.5 Canada
- 5.6 Mexico
- 5.7 Brazil

6 APAC

- 6.1 APAC Elevator Touchless Button Sales by Region
 - 6.1.1 APAC Elevator Touchless Button Sales by Region (2019-2024)
 - 6.1.2 APAC Elevator Touchless Button Revenue by Region (2019-2024)
- 6.2 APAC Elevator Touchless Button Sales by Type
- 6.3 APAC Elevator Touchless Button Sales by Application
- 6.4 China
- 6.5 Japan
- 6.6 South Korea
- 6.7 Southeast Asia
- 6.8 India
- 6.9 Australia
- 6.10 China Taiwan

7 EUROPE

- 7.1 Europe Elevator Touchless Button by Country
 - 7.1.1 Europe Elevator Touchless Button Sales by Country (2019-2024)
 - 7.1.2 Europe Elevator Touchless Button Revenue by Country (2019-2024)
- 7.2 Europe Elevator Touchless Button Sales by Type
- 7.3 Europe Elevator Touchless Button Sales by Application
- 7.4 Germany
- 7.5 France
- 7.6 UK
- 7.7 Italy
- 7.8 Russia



8 MIDDLE EAST & AFRICA

- 8.1 Middle East & Africa Elevator Touchless Button by Country
 - 8.1.1 Middle East & Africa Elevator Touchless Button Sales by Country (2019-2024)
- 8.1.2 Middle East & Africa Elevator Touchless Button Revenue by Country (2019-2024)
- 8.2 Middle East & Africa Elevator Touchless Button Sales by Type
- 8.3 Middle East & Africa Elevator Touchless Button Sales by Application
- 8.4 Egypt
- 8.5 South Africa
- 8.6 Israel
- 8.7 Turkey
- 8.8 GCC Countries

9 MARKET DRIVERS, CHALLENGES AND TRENDS

- 9.1 Market Drivers & Growth Opportunities
- 9.2 Market Challenges & Risks
- 9.3 Industry Trends

10 MANUFACTURING COST STRUCTURE ANALYSIS

- 10.1 Raw Material and Suppliers
- 10.2 Manufacturing Cost Structure Analysis of Elevator Touchless Button
- 10.3 Manufacturing Process Analysis of Elevator Touchless Button
- 10.4 Industry Chain Structure of Elevator Touchless Button

11 MARKETING, DISTRIBUTORS AND CUSTOMER

- 11.1 Sales Channel
 - 11.1.1 Direct Channels
 - 11.1.2 Indirect Channels
- 11.2 Elevator Touchless Button Distributors
- 11.3 Elevator Touchless Button Customer

12 WORLD FORECAST REVIEW FOR ELEVATOR TOUCHLESS BUTTON BY GEOGRAPHIC REGION



- 12.1 Global Elevator Touchless Button Market Size Forecast by Region
 - 12.1.1 Global Elevator Touchless Button Forecast by Region (2025-2030)
- 12.1.2 Global Elevator Touchless Button Annual Revenue Forecast by Region (2025-2030)
- 12.2 Americas Forecast by Country
- 12.3 APAC Forecast by Region
- 12.4 Europe Forecast by Country
- 12.5 Middle East & Africa Forecast by Country
- 12.6 Global Elevator Touchless Button Forecast by Type
- 12.7 Global Elevator Touchless Button Forecast by Application

13 KEY PLAYERS ANALYSIS

- 13.1 Hitachi
 - 13.1.1 Hitachi Company Information
- 13.1.2 Hitachi Elevator Touchless Button Product Portfolios and Specifications
- 13.1.3 Hitachi Elevator Touchless Button Sales, Revenue, Price and Gross Margin (2019-2024)
 - 13.1.4 Hitachi Main Business Overview
 - 13.1.5 Hitachi Latest Developments
- 13.2 Renesas
 - 13.2.1 Renesas Company Information
 - 13.2.2 Renesas Elevator Touchless Button Product Portfolios and Specifications
- 13.2.3 Renesas Elevator Touchless Button Sales, Revenue, Price and Gross Margin (2019-2024)
 - 13.2.4 Renesas Main Business Overview
 - 13.2.5 Renesas Latest Developments
- 13.3 Anigmo
 - 13.3.1 Anigmo Company Information
 - 13.3.2 Anigmo Elevator Touchless Button Product Portfolios and Specifications
- 13.3.3 Anigmo Elevator Touchless Button Sales, Revenue, Price and Gross Margin (2019-2024)
 - 13.3.4 Anigmo Main Business Overview
 - 13.3.5 Anigmo Latest Developments
- 13.4 Jardine Schindler Group
 - 13.4.1 Jardine Schindler Group Company Information
- 13.4.2 Jardine Schindler Group Elevator Touchless Button Product Portfolios and Specifications
 - 13.4.3 Jardine Schindler Group Elevator Touchless Button Sales, Revenue, Price and



Gross Margin (2019-2024)

- 13.4.4 Jardine Schindler Group Main Business Overview
- 13.4.5 Jardine Schindler Group Latest Developments
- 13.5 GTV Company
- 13.5.1 GTV Company Company Information
- 13.5.2 GTV Company Elevator Touchless Button Product Portfolios and Specifications
- 13.5.3 GTV Company Elevator Touchless Button Sales, Revenue, Price and Gross
- Margin (2019-2024)
 - 13.5.4 GTV Company Main Business Overview
 - 13.5.5 GTV Company Latest Developments
- 13.6 Pic-control
 - 13.6.1 Pic-control Company Information
- 13.6.2 Pic-control Elevator Touchless Button Product Portfolios and Specifications
- 13.6.3 Pic-control Elevator Touchless Button Sales, Revenue, Price and Gross Margin (2019-2024)
 - 13.6.4 Pic-control Main Business Overview
 - 13.6.5 Pic-control Latest Developments
- 13.7 Fujitec
 - 13.7.1 Fujitec Company Information
 - 13.7.2 Fujitec Elevator Touchless Button Product Portfolios and Specifications
- 13.7.3 Fujitec Elevator Touchless Button Sales, Revenue, Price and Gross Margin (2019-2024)
 - 13.7.4 Fujitec Main Business Overview
 - 13.7.5 Fujitec Latest Developments
- 13.8 EOS Australia
 - 13.8.1 EOS Australia Company Information
 - 13.8.2 EOS Australia Elevator Touchless Button Product Portfolios and Specifications
- 13.8.3 EOS Australia Elevator Touchless Button Sales, Revenue, Price and Gross Margin (2019-2024)
 - 13.8.4 EOS Australia Main Business Overview
 - 13.8.5 EOS Australia Latest Developments
- 13.9 Edgesmith
 - 13.9.1 Edgesmith Company Information
 - 13.9.2 Edgesmith Elevator Touchless Button Product Portfolios and Specifications
- 13.9.3 Edgesmith Elevator Touchless Button Sales, Revenue, Price and Gross Margin (2019-2024)
 - 13.9.4 Edgesmith Main Business Overview
 - 13.9.5 Edgesmith Latest Developments
- 13.10 Otis



- 13.10.1 Otis Company Information
- 13.10.2 Otis Elevator Touchless Button Product Portfolios and Specifications
- 13.10.3 Otis Elevator Touchless Button Sales, Revenue, Price and Gross Margin (2019-2024)
 - 13.10.4 Otis Main Business Overview
 - 13.10.5 Otis Latest Developments
- 13.11 SmartKing
 - 13.11.1 SmartKing Company Information
 - 13.11.2 SmartKing Elevator Touchless Button Product Portfolios and Specifications
- 13.11.3 SmartKing Elevator Touchless Button Sales, Revenue, Price and Gross Margin (2019-2024)
 - 13.11.4 SmartKing Main Business Overview
 - 13.11.5 SmartKing Latest Developments
- 13.12 New Japan Radio
 - 13.12.1 New Japan Radio Company Information
- 13.12.2 New Japan Radio Elevator Touchless Button Product Portfolios and Specifications
- 13.12.3 New Japan Radio Elevator Touchless Button Sales, Revenue, Price and Gross Margin (2019-2024)
 - 13.12.4 New Japan Radio Main Business Overview
 - 13.12.5 New Japan Radio Latest Developments
- 13.13 Security Door Controls
- 13.13.1 Security Door Controls Company Information
- 13.13.2 Security Door Controls Elevator Touchless Button Product Portfolios and Specifications
- 13.13.3 Security Door Controls Elevator Touchless Button Sales, Revenue, Price and Gross Margin (2019-2024)
- 13.13.4 Security Door Controls Main Business Overview
- 13.13.5 Security Door Controls Latest Developments
- 13.14 CommGear
 - 13.14.1 CommGear Company Information
- 13.14.2 CommGear Elevator Touchless Button Product Portfolios and Specifications
- 13.14.3 CommGear Elevator Touchless Button Sales, Revenue, Price and Gross Margin (2019-2024)
 - 13.14.4 CommGear Main Business Overview
 - 13.14.5 CommGear Latest Developments
- 13.15 Traynor Family Enterprise
 - 13.15.1 Traynor Family Enterprise Company Information
 - 13.15.2 Traynor Family Enterprise Elevator Touchless Button Product Portfolios and



Specifications

- 13.15.3 Traynor Family Enterprise Elevator Touchless Button Sales, Revenue, Price and Gross Margin (2019-2024)
 - 13.15.4 Traynor Family Enterprise Main Business Overview
 - 13.15.5 Traynor Family Enterprise Latest Developments
- 13.16 MAD Elevator
 - 13.16.1 MAD Elevator Company Information
 - 13.16.2 MAD Elevator Elevator Touchless Button Product Portfolios and Specifications
- 13.16.3 MAD Elevator Elevator Touchless Button Sales, Revenue, Price and Gross Margin (2019-2024)
 - 13.16.4 MAD Elevator Main Business Overview
 - 13.16.5 MAD Elevator Latest Developments
- 13.17 Hoyles Electronic
 - 13.17.1 Hoyles Electronic Company Information
- 13.17.2 Hoyles Electronic Elevator Touchless Button Product Portfolios and Specifications
- 13.17.3 Hoyles Electronic Elevator Touchless Button Sales, Revenue, Price and Gross Margin (2019-2024)
 - 13.17.4 Hoyles Electronic Main Business Overview
 - 13.17.5 Hoyles Electronic Latest Developments
- 13.18 Acconeer
 - 13.18.1 Acconeer Company Information
 - 13.18.2 Acconeer Elevator Touchless Button Product Portfolios and Specifications
- 13.18.3 Acconeer Elevator Touchless Button Sales, Revenue, Price and Gross Margin (2019-2024)
 - 13.18.4 Acconeer Main Business Overview
 - 13.18.5 Acconeer Latest Developments
- 13.19 Chiyu Technology
 - 13.19.1 Chiyu Technology Company Information
- 13.19.2 Chiyu Technology Elevator Touchless Button Product Portfolios and Specifications
- 13.19.3 Chiyu Technology Elevator Touchless Button Sales, Revenue, Price and Gross Margin (2019-2024)
 - 13.19.4 Chiyu Technology Main Business Overview
 - 13.19.5 Chiyu Technology Latest Developments
- 13.20 JIENESC
 - 13.20.1 JIENESC Company Information
 - 13.20.2 JIENESC Elevator Touchless Button Product Portfolios and Specifications
- 13.20.3 JIENESC Elevator Touchless Button Sales, Revenue, Price and Gross Margin



(2019-2024)

- 13.20.4 JIENESC Main Business Overview
- 13.20.5 JIENESC Latest Developments
- 13.21 Kleemann
 - 13.21.1 Kleemann Company Information
 - 13.21.2 Kleemann Elevator Touchless Button Product Portfolios and Specifications
- 13.21.3 Kleemann Elevator Touchless Button Sales, Revenue, Price and Gross

Margin (2019-2024)

- 13.21.4 Kleemann Main Business Overview
- 13.21.5 Kleemann Latest Developments

14 RESEARCH FINDINGS AND CONCLUSION



List Of Tables

LIST OF TABLES

- Table 1. Elevator Touchless Button Annual Sales CAGR by Geographic Region (2019, 2023 & 2030) & (\$ millions)
- Table 2. Elevator Touchless Button Annual Sales CAGR by Country/Region (2019, 2023 & 2030) & (\$ millions)
- Table 3. Major Players of Infrared Sensor
- Table 4. Major Players of Capacitive Sensor
- Table 5. Major Players of Others
- Table 6. Global Elevator Touchless Button Sales by Type (2019-2024) & (K Units)
- Table 7. Global Elevator Touchless Button Sales Market Share by Type (2019-2024)
- Table 8. Global Elevator Touchless Button Revenue by Type (2019-2024) & (\$ million)
- Table 9. Global Elevator Touchless Button Revenue Market Share by Type (2019-2024)
- Table 10. Global Elevator Touchless Button Sale Price by Type (2019-2024) & (USD/Unit)
- Table 11. Global Elevator Touchless Button Sales by Application (2019-2024) & (K Units)
- Table 12. Global Elevator Touchless Button Sales Market Share by Application (2019-2024)
- Table 13. Global Elevator Touchless Button Revenue by Application (2019-2024)
- Table 14. Global Elevator Touchless Button Revenue Market Share by Application (2019-2024)
- Table 15. Global Elevator Touchless Button Sale Price by Application (2019-2024) & (USD/Unit)
- Table 16. Global Elevator Touchless Button Sales by Company (2019-2024) & (K Units)
- Table 17. Global Elevator Touchless Button Sales Market Share by Company (2019-2024)
- Table 18. Global Elevator Touchless Button Revenue by Company (2019-2024) (\$ Millions)
- Table 19. Global Elevator Touchless Button Revenue Market Share by Company (2019-2024)
- Table 20. Global Elevator Touchless Button Sale Price by Company (2019-2024) & (USD/Unit)
- Table 21. Key Manufacturers Elevator Touchless Button Producing Area Distribution and Sales Area
- Table 22. Players Elevator Touchless Button Products Offered
- Table 23. Elevator Touchless Button Concentration Ratio (CR3, CR5 and CR10) &



- (2019-2024)
- Table 24. New Products and Potential Entrants
- Table 25. Mergers & Acquisitions, Expansion
- Table 26. Global Elevator Touchless Button Sales by Geographic Region (2019-2024) & (K Units)
- Table 27. Global Elevator Touchless Button Sales Market Share Geographic Region (2019-2024)
- Table 28. Global Elevator Touchless Button Revenue by Geographic Region (2019-2024) & (\$ millions)
- Table 29. Global Elevator Touchless Button Revenue Market Share by Geographic Region (2019-2024)
- Table 30. Global Elevator Touchless Button Sales by Country/Region (2019-2024) & (K Units)
- Table 31. Global Elevator Touchless Button Sales Market Share by Country/Region (2019-2024)
- Table 32. Global Elevator Touchless Button Revenue by Country/Region (2019-2024) & (\$ millions)
- Table 33. Global Elevator Touchless Button Revenue Market Share by Country/Region (2019-2024)
- Table 34. Americas Elevator Touchless Button Sales by Country (2019-2024) & (K Units)
- Table 35. Americas Elevator Touchless Button Sales Market Share by Country (2019-2024)
- Table 36. Americas Elevator Touchless Button Revenue by Country (2019-2024) & (\$ Millions)
- Table 37. Americas Elevator Touchless Button Revenue Market Share by Country (2019-2024)
- Table 38. Americas Elevator Touchless Button Sales by Type (2019-2024) & (K Units)
- Table 39. Americas Elevator Touchless Button Sales by Application (2019-2024) & (K Units)
- Table 40. APAC Elevator Touchless Button Sales by Region (2019-2024) & (K Units)
- Table 41. APAC Elevator Touchless Button Sales Market Share by Region (2019-2024)
- Table 42. APAC Elevator Touchless Button Revenue by Region (2019-2024) & (\$ Millions)
- Table 43. APAC Elevator Touchless Button Revenue Market Share by Region (2019-2024)
- Table 44. APAC Elevator Touchless Button Sales by Type (2019-2024) & (K Units)
- Table 45. APAC Elevator Touchless Button Sales by Application (2019-2024) & (K Units)



- Table 46. Europe Elevator Touchless Button Sales by Country (2019-2024) & (K Units)
- Table 47. Europe Elevator Touchless Button Sales Market Share by Country (2019-2024)
- Table 48. Europe Elevator Touchless Button Revenue by Country (2019-2024) & (\$ Millions)
- Table 49. Europe Elevator Touchless Button Revenue Market Share by Country (2019-2024)
- Table 50. Europe Elevator Touchless Button Sales by Type (2019-2024) & (K Units)
- Table 51. Europe Elevator Touchless Button Sales by Application (2019-2024) & (K Units)
- Table 52. Middle East & Africa Elevator Touchless Button Sales by Country (2019-2024) & (K Units)
- Table 53. Middle East & Africa Elevator Touchless Button Sales Market Share by Country (2019-2024)
- Table 54. Middle East & Africa Elevator Touchless Button Revenue by Country (2019-2024) & (\$ Millions)
- Table 55. Middle East & Africa Elevator Touchless Button Revenue Market Share by Country (2019-2024)
- Table 56. Middle East & Africa Elevator Touchless Button Sales by Type (2019-2024) & (K Units)
- Table 57. Middle East & Africa Elevator Touchless Button Sales by Application (2019-2024) & (K Units)
- Table 58. Key Market Drivers & Growth Opportunities of Elevator Touchless Button
- Table 59. Key Market Challenges & Risks of Elevator Touchless Button
- Table 60. Key Industry Trends of Elevator Touchless Button
- Table 61. Elevator Touchless Button Raw Material
- Table 62. Key Suppliers of Raw Materials
- Table 63. Elevator Touchless Button Distributors List
- Table 64. Elevator Touchless Button Customer List
- Table 65. Global Elevator Touchless Button Sales Forecast by Region (2025-2030) & (K Units)
- Table 66. Global Elevator Touchless Button Revenue Forecast by Region (2025-2030) & (\$ millions)
- Table 67. Americas Elevator Touchless Button Sales Forecast by Country (2025-2030) & (K Units)
- Table 68. Americas Elevator Touchless Button Revenue Forecast by Country (2025-2030) & (\$ millions)
- Table 69. APAC Elevator Touchless Button Sales Forecast by Region (2025-2030) & (K Units)



Table 70. APAC Elevator Touchless Button Revenue Forecast by Region (2025-2030) & (\$ millions)

Table 71. Europe Elevator Touchless Button Sales Forecast by Country (2025-2030) & (K Units)

Table 72. Europe Elevator Touchless Button Revenue Forecast by Country (2025-2030) & (\$ millions)

Table 73. Middle East & Africa Elevator Touchless Button Sales Forecast by Country (2025-2030) & (K Units)

Table 74. Middle East & Africa Elevator Touchless Button Revenue Forecast by Country (2025-2030) & (\$ millions)

Table 75. Global Elevator Touchless Button Sales Forecast by Type (2025-2030) & (K Units)

Table 76. Global Elevator Touchless Button Revenue Forecast by Type (2025-2030) & (\$ Millions)

Table 77. Global Elevator Touchless Button Sales Forecast by Application (2025-2030) & (K Units)

Table 78. Global Elevator Touchless Button Revenue Forecast by Application (2025-2030) & (\$ Millions)

Table 79. Hitachi Basic Information, Elevator Touchless Button Manufacturing Base, Sales Area and Its Competitors

Table 80. Hitachi Elevator Touchless Button Product Portfolios and Specifications

Table 81. Hitachi Elevator Touchless Button Sales (K Units), Revenue (\$ Million), Price (USD/Unit) and Gross Margin (2019-2024)

Table 82. Hitachi Main Business

Table 83. Hitachi Latest Developments

Table 84. Renesas Basic Information, Elevator Touchless Button Manufacturing Base, Sales Area and Its Competitors

Table 85. Renesas Elevator Touchless Button Product Portfolios and Specifications

Table 86. Renesas Elevator Touchless Button Sales (K Units), Revenue (\$ Million),

Price (USD/Unit) and Gross Margin (2019-2024)

Table 87. Renesas Main Business

Table 88. Renesas Latest Developments

Table 89. Anigmo Basic Information, Elevator Touchless Button Manufacturing Base, Sales Area and Its Competitors

Table 90. Anigmo Elevator Touchless Button Product Portfolios and Specifications

Table 91. Anigmo Elevator Touchless Button Sales (K Units), Revenue (\$ Million), Price (USD/Unit) and Gross Margin (2019-2024)

Table 92. Anigmo Main Business

Table 93. Anigmo Latest Developments



Table 94. Jardine Schindler Group Basic Information, Elevator Touchless Button Manufacturing Base, Sales Area and Its Competitors

Table 95. Jardine Schindler Group Elevator Touchless Button Product Portfolios and Specifications

Table 96. Jardine Schindler Group Elevator Touchless Button Sales (K Units), Revenue (\$ Million), Price (USD/Unit) and Gross Margin (2019-2024)

Table 97. Jardine Schindler Group Main Business

Table 98. Jardine Schindler Group Latest Developments

Table 99. GTV Company Basic Information, Elevator Touchless Button Manufacturing Base, Sales Area and Its Competitors

Table 100. GTV Company Elevator Touchless Button Product Portfolios and Specifications

Table 101. GTV Company Elevator Touchless Button Sales (K Units), Revenue (\$ Million), Price (USD/Unit) and Gross Margin (2019-2024)

Table 102. GTV Company Main Business

Table 103. GTV Company Latest Developments

Table 104. Pic-control Basic Information, Elevator Touchless Button Manufacturing

Base, Sales Area and Its Competitors

Table 105. Pic-control Elevator Touchless Button Product Portfolios and Specifications

Table 106. Pic-control Elevator Touchless Button Sales (K Units), Revenue (\$ Million),

Price (USD/Unit) and Gross Margin (2019-2024)

Table 107. Pic-control Main Business

Table 108. Pic-control Latest Developments

Table 109. Fujitec Basic Information, Elevator Touchless Button Manufacturing Base,

Sales Area and Its Competitors

Table 110. Fujitec Elevator Touchless Button Product Portfolios and Specifications

Table 111. Fujitec Elevator Touchless Button Sales (K Units), Revenue (\$ Million), Price (USD/Unit) and Gross Margin (2019-2024)

Table 112. Fujitec Main Business

Table 113. Fujitec Latest Developments

Table 114. EOS Australia Basic Information, Elevator Touchless Button Manufacturing

Base, Sales Area and Its Competitors

Table 115. EOS Australia Elevator Touchless Button Product Portfolios and Specifications

Table 116. EOS Australia Elevator Touchless Button Sales (K Units), Revenue (\$

Million), Price (USD/Unit) and Gross Margin (2019-2024)

Table 117. EOS Australia Main Business

Table 118. EOS Australia Latest Developments

Table 119. Edgesmith Basic Information, Elevator Touchless Button Manufacturing



Base, Sales Area and Its Competitors

Table 120. Edgesmith Elevator Touchless Button Product Portfolios and Specifications

Table 121. Edgesmith Elevator Touchless Button Sales (K Units), Revenue (\$ Million),

Price (USD/Unit) and Gross Margin (2019-2024)

Table 122. Edgesmith Main Business

Table 123. Edgesmith Latest Developments

Table 124. Otis Basic Information, Elevator Touchless Button Manufacturing Base,

Sales Area and Its Competitors

Table 125. Otis Elevator Touchless Button Product Portfolios and Specifications

Table 126. Otis Elevator Touchless Button Sales (K Units), Revenue (\$ Million), Price

(USD/Unit) and Gross Margin (2019-2024)

Table 127. Otis Main Business

Table 128. Otis Latest Developments

Table 129. SmartKing Basic Information, Elevator Touchless Button Manufacturing

Base, Sales Area and Its Competitors

Table 130. SmartKing Elevator Touchless Button Product Portfolios and Specifications

Table 131. SmartKing Elevator Touchless Button Sales (K Units), Revenue (\$ Million),

Price (USD/Unit) and Gross Margin (2019-2024)

Table 132. SmartKing Main Business

Table 133. SmartKing Latest Developments

Table 134. New Japan Radio Basic Information, Elevator Touchless Button

Manufacturing Base, Sales Area and Its Competitors

Table 135. New Japan Radio Elevator Touchless Button Product Portfolios and Specifications

Table 136. New Japan Radio Elevator Touchless Button Sales (K Units), Revenue (\$

Million), Price (USD/Unit) and Gross Margin (2019-2024)

Table 137. New Japan Radio Main Business

Table 138. New Japan Radio Latest Developments

Table 139. Security Door Controls Basic Information, Elevator Touchless Button

Manufacturing Base, Sales Area and Its Competitors

Table 140. Security Door Controls Elevator Touchless Button Product Portfolios and Specifications

Table 141. Security Door Controls Elevator Touchless Button Sales (K Units), Revenue

(\$ Million), Price (USD/Unit) and Gross Margin (2019-2024)

Table 142. Security Door Controls Main Business

Table 143. Security Door Controls Latest Developments

Table 144. CommGear Basic Information, Elevator Touchless Button Manufacturing

Base, Sales Area and Its Competitors

Table 145. CommGear Elevator Touchless Button Product Portfolios and Specifications



Table 146. CommGear Elevator Touchless Button Sales (K Units), Revenue (\$ Million),

Price (USD/Unit) and Gross Margin (2019-2024)

Table 147. CommGear Main Business

Table 148. CommGear Latest Developments

Table 149. Traynor Family Enterprise Basic Information, Elevator Touchless Button

Manufacturing Base, Sales Area and Its Competitors

Table 150. Traynor Family Enterprise Elevator Touchless Button Product Portfolios and Specifications

Table 151. Traynor Family Enterprise Elevator Touchless Button Sales (K Units),

Revenue (\$ Million), Price (USD/Unit) and Gross Margin (2019-2024)

Table 152. Traynor Family Enterprise Main Business

Table 153. Traynor Family Enterprise Latest Developments

Table 154. MAD Elevator Basic Information, Elevator Touchless Button Manufacturing

Base, Sales Area and Its Competitors

Table 155. MAD Elevator Elevator Touchless Button Product Portfolios and

Specifications

Table 156. MAD Elevator Elevator Touchless Button Sales (K Units), Revenue (\$

Million), Price (USD/Unit) and Gross Margin (2019-2024)

Table 157. MAD Elevator Main Business

Table 158. MAD Elevator Latest Developments

Table 159. Hoyles Electronic Basic Information, Elevator Touchless Button

Manufacturing Base, Sales Area and Its Competitors

Table 160. Hoyles Electronic Elevator Touchless Button Product Portfolios and

Specifications

Table 161. Hoyles Electronic Elevator Touchless Button Sales (K Units), Revenue (\$

Million), Price (USD/Unit) and Gross Margin (2019-2024)

Table 162. Hoyles Electronic Main Business

Table 163. Hoyles Electronic Latest Developments

Table 164. Acconeer Basic Information, Elevator Touchless Button Manufacturing Base,

Sales Area and Its Competitors

Table 165. Acconeer Elevator Touchless Button Product Portfolios and Specifications

Table 166. Acconeer Elevator Touchless Button Sales (K Units), Revenue (\$ Million),

Price (USD/Unit) and Gross Margin (2019-2024)

Table 167. Acconeer Main Business

Table 168. Acconeer Latest Developments

Table 169. Chiyu Technology Basic Information, Elevator Touchless Button

Manufacturing Base, Sales Area and Its Competitors

Table 170. Chiyu Technology Elevator Touchless Button Product Portfolios and

Specifications



Table 171. Chiyu Technology Elevator Touchless Button Sales (K Units), Revenue (\$

Million), Price (USD/Unit) and Gross Margin (2019-2024)

Table 172. Chiyu Technology Main Business

Table 173. Chiyu Technology Latest Developments

Table 174. JIENESC Basic Information, Elevator Touchless Button Manufacturing Base,

Sales Area and Its Competitors

Table 175. JIENESC Elevator Touchless Button Product Portfolios and Specifications

Table 176. JIENESC Elevator Touchless Button Sales (K Units), Revenue (\$ Million),

Price (USD/Unit) and Gross Margin (2019-2024)

Table 177. JIENESC Main Business

Table 178. JIENESC Latest Developments

Table 179. Kleemann Basic Information, Elevator Touchless Button Manufacturing

Base, Sales Area and Its Competitors

Table 180. Kleemann Elevator Touchless Button Product Portfolios and Specifications

Table 181. Kleemann Elevator Touchless Button Sales (K Units), Revenue (\$ Million),

Price (USD/Unit) and Gross Margin (2019-2024)

Table 182. Kleemann Main Business

Table 183. Kleemann Latest Developments



List Of Figures

LIST OF FIGURES

- Figure 1. Picture of Elevator Touchless Button
- Figure 2. Elevator Touchless Button Report Years Considered
- Figure 3. Research Objectives
- Figure 4. Research Methodology
- Figure 5. Research Process and Data Source
- Figure 6. Global Elevator Touchless Button Sales Growth Rate 2019-2030 (K Units)
- Figure 7. Global Elevator Touchless Button Revenue Growth Rate 2019-2030 (\$ Millions)
- Figure 8. Elevator Touchless Button Sales by Region (2019, 2023 & 2030) & (\$ Millions)
- Figure 9. Product Picture of Infrared Sensor
- Figure 10. Product Picture of Capacitive Sensor
- Figure 11. Product Picture of Others
- Figure 12. Global Elevator Touchless Button Sales Market Share by Type in 2023
- Figure 13. Global Elevator Touchless Button Revenue Market Share by Type (2019-2024)
- Figure 14. Elevator Touchless Button Consumed in Passenger Elevator
- Figure 15. Global Elevator Touchless Button Market: Passenger Elevator (2019-2024) & (K Units)
- Figure 16. Elevator Touchless Button Consumed in Freight Elevator
- Figure 17. Global Elevator Touchless Button Market: Freight Elevator (2019-2024) & (K Units)
- Figure 18. Global Elevator Touchless Button Sales Market Share by Application (2023)
- Figure 19. Global Elevator Touchless Button Revenue Market Share by Application in 2023
- Figure 20. Elevator Touchless Button Sales Market by Company in 2023 (K Units)
- Figure 21. Global Elevator Touchless Button Sales Market Share by Company in 2023
- Figure 22. Elevator Touchless Button Revenue Market by Company in 2023 (\$ Million)
- Figure 23. Global Elevator Touchless Button Revenue Market Share by Company in 2023
- Figure 24. Global Elevator Touchless Button Sales Market Share by Geographic Region (2019-2024)
- Figure 25. Global Elevator Touchless Button Revenue Market Share by Geographic Region in 2023
- Figure 26. Americas Elevator Touchless Button Sales 2019-2024 (K Units)
- Figure 27. Americas Elevator Touchless Button Revenue 2019-2024 (\$ Millions)



- Figure 28. APAC Elevator Touchless Button Sales 2019-2024 (K Units)
- Figure 29. APAC Elevator Touchless Button Revenue 2019-2024 (\$ Millions)
- Figure 30. Europe Elevator Touchless Button Sales 2019-2024 (K Units)
- Figure 31. Europe Elevator Touchless Button Revenue 2019-2024 (\$ Millions)
- Figure 32. Middle East & Africa Elevator Touchless Button Sales 2019-2024 (K Units)
- Figure 33. Middle East & Africa Elevator Touchless Button Revenue 2019-2024 (\$ Millions)
- Figure 34. Americas Elevator Touchless Button Sales Market Share by Country in 2023
- Figure 35. Americas Elevator Touchless Button Revenue Market Share by Country in 2023
- Figure 36. Americas Elevator Touchless Button Sales Market Share by Type (2019-2024)
- Figure 37. Americas Elevator Touchless Button Sales Market Share by Application (2019-2024)
- Figure 38. United States Elevator Touchless Button Revenue Growth 2019-2024 (\$ Millions)
- Figure 39. Canada Elevator Touchless Button Revenue Growth 2019-2024 (\$ Millions)
- Figure 40. Mexico Elevator Touchless Button Revenue Growth 2019-2024 (\$ Millions)
- Figure 41. Brazil Elevator Touchless Button Revenue Growth 2019-2024 (\$ Millions)
- Figure 42. APAC Elevator Touchless Button Sales Market Share by Region in 2023
- Figure 43. APAC Elevator Touchless Button Revenue Market Share by Regions in 2023
- Figure 44. APAC Elevator Touchless Button Sales Market Share by Type (2019-2024)
- Figure 45. APAC Elevator Touchless Button Sales Market Share by Application (2019-2024)
- Figure 46. China Elevator Touchless Button Revenue Growth 2019-2024 (\$ Millions)
- Figure 47. Japan Elevator Touchless Button Revenue Growth 2019-2024 (\$ Millions)
- Figure 48. South Korea Elevator Touchless Button Revenue Growth 2019-2024 (\$ Millions)
- Figure 49. Southeast Asia Elevator Touchless Button Revenue Growth 2019-2024 (\$ Millions)
- Figure 50. India Elevator Touchless Button Revenue Growth 2019-2024 (\$ Millions)
- Figure 51. Australia Elevator Touchless Button Revenue Growth 2019-2024 (\$ Millions)
- Figure 52. China Taiwan Elevator Touchless Button Revenue Growth 2019-2024 (\$ Millions)
- Figure 53. Europe Elevator Touchless Button Sales Market Share by Country in 2023
- Figure 54. Europe Elevator Touchless Button Revenue Market Share by Country in 2023
- Figure 55. Europe Elevator Touchless Button Sales Market Share by Type (2019-2024)
- Figure 56. Europe Elevator Touchless Button Sales Market Share by Application



(2019-2024)

Figure 57. Germany Elevator Touchless Button Revenue Growth 2019-2024 (\$ Millions)

Figure 58. France Elevator Touchless Button Revenue Growth 2019-2024 (\$ Millions)

Figure 59. UK Elevator Touchless Button Revenue Growth 2019-2024 (\$ Millions)

Figure 60. Italy Elevator Touchless Button Revenue Growth 2019-2024 (\$ Millions)

Figure 61. Russia Elevator Touchless Button Revenue Growth 2019-2024 (\$ Millions)

Figure 62. Middle East & Africa Elevator Touchless Button Sales Market Share by Country in 2023

Figure 63. Middle East & Africa Elevator Touchless Button Revenue Market Share by Country in 2023

Figure 64. Middle East & Africa Elevator Touchless Button Sales Market Share by Type (2019-2024)

Figure 65. Middle East & Africa Elevator Touchless Button Sales Market Share by Application (2019-2024)

Figure 66. Egypt Elevator Touchless Button Revenue Growth 2019-2024 (\$ Millions)

Figure 67. South Africa Elevator Touchless Button Revenue Growth 2019-2024 (\$ Millions)

Figure 68. Israel Elevator Touchless Button Revenue Growth 2019-2024 (\$ Millions)

Figure 69. Turkey Elevator Touchless Button Revenue Growth 2019-2024 (\$ Millions)

Figure 70. GCC Country Elevator Touchless Button Revenue Growth 2019-2024 (\$ Millions)

Figure 71. Manufacturing Cost Structure Analysis of Elevator Touchless Button in 2023

Figure 72. Manufacturing Process Analysis of Elevator Touchless Button

Figure 73. Industry Chain Structure of Elevator Touchless Button

Figure 74. Channels of Distribution

Figure 75. Global Elevator Touchless Button Sales Market Forecast by Region (2025-2030)

Figure 76. Global Elevator Touchless Button Revenue Market Share Forecast by Region (2025-2030)

Figure 77. Global Elevator Touchless Button Sales Market Share Forecast by Type (2025-2030)

Figure 78. Global Elevator Touchless Button Revenue Market Share Forecast by Type (2025-2030)

Figure 79. Global Elevator Touchless Button Sales Market Share Forecast by Application (2025-2030)

Figure 80. Global Elevator Touchless Button Revenue Market Share Forecast by Application (2025-2030)



I would like to order

Product name: Global Elevator Touchless Button Market Growth 2024-2030

Product link: https://marketpublishers.com/r/G6EB68BE588FEN.html

Price: US\$ 3,660.00 (Single User License / Electronic Delivery)

If you want to order Corporate License or Hard Copy, please, contact our Customer

Service:

info@marketpublishers.com

Payment

To pay by Credit Card (Visa, MasterCard, American Express, PayPal), please, click button on product page https://marketpublishers.com/r/G6EB68BE588FEN.html

To pay by Wire Transfer, please, fill in your contact details in the form below:

| First name: | | |
|---------------|---------------------------|--|
| Last name: | | |
| Email: | | |
| Company: | | |
| Address: | | |
| City: | | |
| Zip code: | | |
| Country: | | |
| Tel: | | |
| Fax: | | |
| Your message: | | |
| | | |
| | | |
| | | |
| | **All fields are required | |
| | Custumer signature | |
| | | |
| | | |

Please, note that by ordering from marketpublishers.com you are agreeing to our Terms & Conditions at https://marketpublishers.com/docs/terms.html

To place an order via fax simply print this form, fill in the information below and fax the completed form to +44 20 7900 3970