

Global Electronics Structural Adhesives Market Growth 2023-2029

https://marketpublishers.com/r/G9F36059938CEN.html

Date: March 2023

Pages: 128

Price: US\$ 3,660.00 (Single User License)

ID: G9F36059938CEN

Abstracts

The report requires updating with new data and is sent in 48 hours after order is placed.

LPI (LP Information)' newest research report, the "Electronics Structural Adhesives Industry Forecast" looks at past sales and reviews total world Electronics Structural Adhesives sales in 2022, providing a comprehensive analysis by region and market sector of projected Electronics Structural Adhesives sales for 2023 through 2029. With Electronics Structural Adhesives sales broken down by region, market sector and subsector, this report provides a detailed analysis in US\$ millions of the world Electronics Structural Adhesives industry.

This Insight Report provides a comprehensive analysis of the global Electronics Structural Adhesives landscape and highlights key trends related to product segmentation, company formation, revenue, and market share, latest development, and M&A activity. This report also analyzes the strategies of leading global companies with a focus on Electronics Structural Adhesives portfolios and capabilities, market entry strategies, market positions, and geographic footprints, to better understand these firms' unique position in an accelerating global Electronics Structural Adhesives market.

This Insight Report evaluates the key market trends, drivers, and affecting factors shaping the global outlook for Electronics Structural Adhesives and breaks down the forecast by type, by application, geography, and market size to highlight emerging pockets of opportunity. With a transparent methodology based on hundreds of bottom-up qualitative and quantitative market inputs, this study forecast offers a highly nuanced view of the current state and future trajectory in the global Electronics Structural Adhesives.



The global Electronics Structural Adhesives market size is projected to grow from US\$ million in 2022 to US\$ million in 2029; it is expected to grow at a CAGR of % from 2023 to 2029.

United States market for Electronics Structural Adhesives is estimated to increase from US\$ million in 2022 to US\$ million by 2029, at a CAGR of % from 2023 through 2029.

China market for Electronics Structural Adhesives is estimated to increase from US\$ million in 2022 to US\$ million by 2029, at a CAGR of % from 2023 through 2029.

Europe market for Electronics Structural Adhesives is estimated to increase from US\$ million in 2022 to US\$ million by 2029, at a CAGR of % from 2023 through 2029.

Global key Electronics Structural Adhesives players cover Henkel, 3M, Kyoritsu Chemical, Delo Adhesives, Cartell Chemical, Dymax Corporation, Permabond, Optics SUNRISE and H. B. Fuller, etc. In terms of revenue, the global two largest companies occupied for a share nearly % in 2022.

This report presents a comprehensive overview, market shares, and growth opportunities of Electronics Structural Adhesives market by product type, application, key manufacturers and key regions and countries.

Market Segmentation:

Segmentation by type

Acrylate Based

Epoxy Based


Others

Segmentation by application

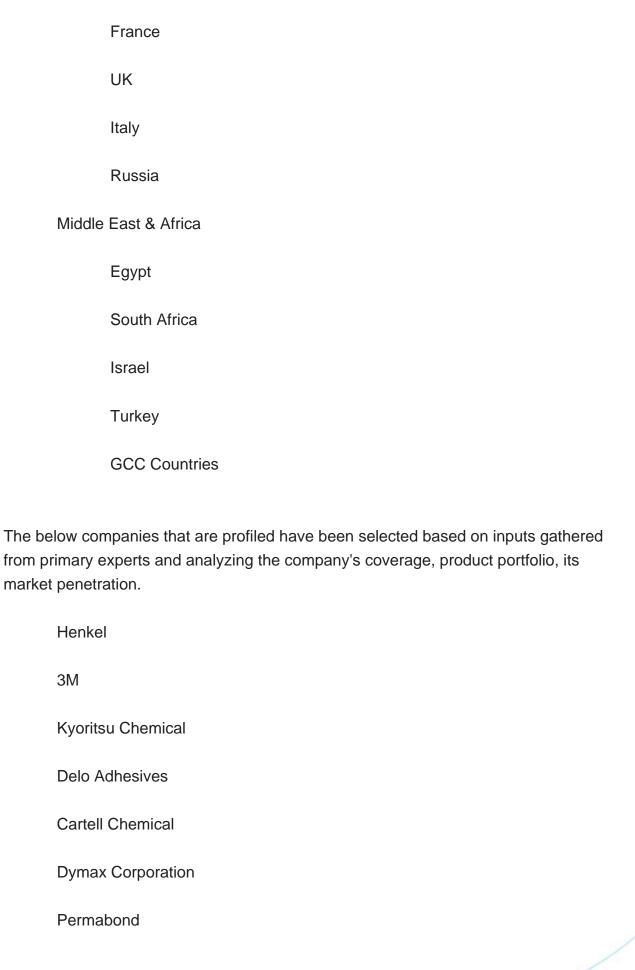
Mobile Phones

Tablets

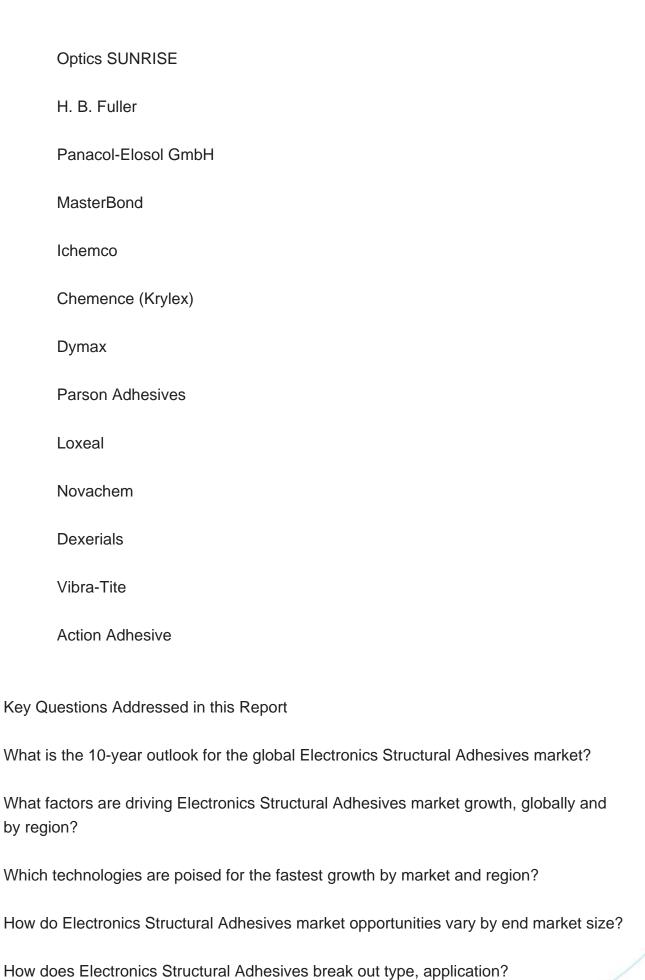














What are the influences of COVID-19 and Russia-Ukraine war?



Contents

1 SCOPE OF THE REPORT

- 1.1 Market Introduction
- 1.2 Years Considered
- 1.3 Research Objectives
- 1.4 Market Research Methodology
- 1.5 Research Process and Data Source
- 1.6 Economic Indicators
- 1.7 Currency Considered
- 1.8 Market Estimation Caveats

2 EXECUTIVE SUMMARY

- 2.1 World Market Overview
 - 2.1.1 Global Electronics Structural Adhesives Annual Sales 2018-2029
- 2.1.2 World Current & Future Analysis for Electronics Structural Adhesives by Geographic Region, 2018, 2022 & 2029
- 2.1.3 World Current & Future Analysis for Electronics Structural Adhesives by Country/Region, 2018, 2022 & 2029
- 2.2 Electronics Structural Adhesives Segment by Type
 - 2.2.1 Acrylate Based
 - 2.2.2 Epoxy Based
 - 2.2.3 Others
- 2.3 Electronics Structural Adhesives Sales by Type
- 2.3.1 Global Electronics Structural Adhesives Sales Market Share by Type (2018-2023)
- 2.3.2 Global Electronics Structural Adhesives Revenue and Market Share by Type (2018-2023)
 - 2.3.3 Global Electronics Structural Adhesives Sale Price by Type (2018-2023)
- 2.4 Electronics Structural Adhesives Segment by Application
 - 2.4.1 Mobile Phones
 - 2.4.2 Tablets
 - 2.4.3 Monitors
 - 2.4.4 Televisions
 - 2.4.5 Laptops
 - 2.4.6 Others
- 2.5 Electronics Structural Adhesives Sales by Application



- 2.5.1 Global Electronics Structural Adhesives Sale Market Share by Application (2018-2023)
- 2.5.2 Global Electronics Structural Adhesives Revenue and Market Share by Application (2018-2023)
 - 2.5.3 Global Electronics Structural Adhesives Sale Price by Application (2018-2023)

3 GLOBAL ELECTRONICS STRUCTURAL ADHESIVES BY COMPANY

- 3.1 Global Electronics Structural Adhesives Breakdown Data by Company
 - 3.1.1 Global Electronics Structural Adhesives Annual Sales by Company (2018-2023)
- 3.1.2 Global Electronics Structural Adhesives Sales Market Share by Company (2018-2023)
- 3.2 Global Electronics Structural Adhesives Annual Revenue by Company (2018-2023)
- 3.2.1 Global Electronics Structural Adhesives Revenue by Company (2018-2023)
- 3.2.2 Global Electronics Structural Adhesives Revenue Market Share by Company (2018-2023)
- 3.3 Global Electronics Structural Adhesives Sale Price by Company
- 3.4 Key Manufacturers Electronics Structural Adhesives Producing Area Distribution, Sales Area, Product Type
- 3.4.1 Key Manufacturers Electronics Structural Adhesives Product Location Distribution
- 3.4.2 Players Electronics Structural Adhesives Products Offered
- 3.5 Market Concentration Rate Analysis
 - 3.5.1 Competition Landscape Analysis
 - 3.5.2 Concentration Ratio (CR3, CR5 and CR10) & (2018-2023)
- 3.6 New Products and Potential Entrants
- 3.7 Mergers & Acquisitions, Expansion

4 WORLD HISTORIC REVIEW FOR ELECTRONICS STRUCTURAL ADHESIVES BY GEOGRAPHIC REGION

- 4.1 World Historic Electronics Structural Adhesives Market Size by Geographic Region (2018-2023)
- 4.1.1 Global Electronics Structural Adhesives Annual Sales by Geographic Region (2018-2023)
- 4.1.2 Global Electronics Structural Adhesives Annual Revenue by Geographic Region (2018-2023)
- 4.2 World Historic Electronics Structural Adhesives Market Size by Country/Region (2018-2023)



- 4.2.1 Global Electronics Structural Adhesives Annual Sales by Country/Region (2018-2023)
- 4.2.2 Global Electronics Structural Adhesives Annual Revenue by Country/Region (2018-2023)
- 4.3 Americas Electronics Structural Adhesives Sales Growth
- 4.4 APAC Electronics Structural Adhesives Sales Growth
- 4.5 Europe Electronics Structural Adhesives Sales Growth
- 4.6 Middle East & Africa Electronics Structural Adhesives Sales Growth

5 AMERICAS

- 5.1 Americas Electronics Structural Adhesives Sales by Country
- 5.1.1 Americas Electronics Structural Adhesives Sales by Country (2018-2023)
- 5.1.2 Americas Electronics Structural Adhesives Revenue by Country (2018-2023)
- 5.2 Americas Electronics Structural Adhesives Sales by Type
- 5.3 Americas Electronics Structural Adhesives Sales by Application
- 5.4 United States
- 5.5 Canada
- 5.6 Mexico
- 5.7 Brazil

6 APAC

- 6.1 APAC Electronics Structural Adhesives Sales by Region
 - 6.1.1 APAC Electronics Structural Adhesives Sales by Region (2018-2023)
 - 6.1.2 APAC Electronics Structural Adhesives Revenue by Region (2018-2023)
- 6.2 APAC Electronics Structural Adhesives Sales by Type
- 6.3 APAC Electronics Structural Adhesives Sales by Application
- 6.4 China
- 6.5 Japan
- 6.6 South Korea
- 6.7 Southeast Asia
- 6.8 India
- 6.9 Australia
- 6.10 China Taiwan

7 EUROPE

7.1 Europe Electronics Structural Adhesives by Country



- 7.1.1 Europe Electronics Structural Adhesives Sales by Country (2018-2023)
- 7.1.2 Europe Electronics Structural Adhesives Revenue by Country (2018-2023)
- 7.2 Europe Electronics Structural Adhesives Sales by Type
- 7.3 Europe Electronics Structural Adhesives Sales by Application
- 7.4 Germany
- 7.5 France
- 7.6 UK
- 7.7 Italy
- 7.8 Russia

8 MIDDLE EAST & AFRICA

- 8.1 Middle East & Africa Electronics Structural Adhesives by Country
- 8.1.1 Middle East & Africa Electronics Structural Adhesives Sales by Country (2018-2023)
- 8.1.2 Middle East & Africa Electronics Structural Adhesives Revenue by Country (2018-2023)
- 8.2 Middle East & Africa Electronics Structural Adhesives Sales by Type
- 8.3 Middle East & Africa Electronics Structural Adhesives Sales by Application
- 8.4 Egypt
- 8.5 South Africa
- 8.6 Israel
- 8.7 Turkey
- 8.8 GCC Countries

9 MARKET DRIVERS, CHALLENGES AND TRENDS

- 9.1 Market Drivers & Growth Opportunities
- 9.2 Market Challenges & Risks
- 9.3 Industry Trends

10 MANUFACTURING COST STRUCTURE ANALYSIS

- 10.1 Raw Material and Suppliers
- 10.2 Manufacturing Cost Structure Analysis of Electronics Structural Adhesives
- 10.3 Manufacturing Process Analysis of Electronics Structural Adhesives
- 10.4 Industry Chain Structure of Electronics Structural Adhesives

11 MARKETING, DISTRIBUTORS AND CUSTOMER



- 11.1 Sales Channel
 - 11.1.1 Direct Channels
 - 11.1.2 Indirect Channels
- 11.2 Electronics Structural Adhesives Distributors
- 11.3 Electronics Structural Adhesives Customer

12 WORLD FORECAST REVIEW FOR ELECTRONICS STRUCTURAL ADHESIVES BY GEOGRAPHIC REGION

- 12.1 Global Electronics Structural Adhesives Market Size Forecast by Region
 - 12.1.1 Global Electronics Structural Adhesives Forecast by Region (2024-2029)
- 12.1.2 Global Electronics Structural Adhesives Annual Revenue Forecast by Region (2024-2029)
- 12.2 Americas Forecast by Country
- 12.3 APAC Forecast by Region
- 12.4 Europe Forecast by Country
- 12.5 Middle East & Africa Forecast by Country
- 12.6 Global Electronics Structural Adhesives Forecast by Type
- 12.7 Global Electronics Structural Adhesives Forecast by Application

13 KEY PLAYERS ANALYSIS

- 13.1 Henkel
 - 13.1.1 Henkel Company Information
 - 13.1.2 Henkel Electronics Structural Adhesives Product Portfolios and Specifications
- 13.1.3 Henkel Electronics Structural Adhesives Sales, Revenue, Price and Gross Margin (2018-2023)
 - 13.1.4 Henkel Main Business Overview
 - 13.1.5 Henkel Latest Developments
- 13.2 3M
 - 13.2.1 3M Company Information
 - 13.2.2 3M Electronics Structural Adhesives Product Portfolios and Specifications
- 13.2.3 3M Electronics Structural Adhesives Sales, Revenue, Price and Gross Margin (2018-2023)
 - 13.2.4 3M Main Business Overview
 - 13.2.5 3M Latest Developments
- 13.3 Kyoritsu Chemical
 - 13.3.1 Kyoritsu Chemical Company Information



- 13.3.2 Kyoritsu Chemical Electronics Structural Adhesives Product Portfolios and Specifications
- 13.3.3 Kyoritsu Chemical Electronics Structural Adhesives Sales, Revenue, Price and Gross Margin (2018-2023)
 - 13.3.4 Kyoritsu Chemical Main Business Overview
 - 13.3.5 Kyoritsu Chemical Latest Developments
- 13.4 Delo Adhesives
 - 13.4.1 Delo Adhesives Company Information
- 13.4.2 Delo Adhesives Electronics Structural Adhesives Product Portfolios and Specifications
- 13.4.3 Delo Adhesives Electronics Structural Adhesives Sales, Revenue, Price and Gross Margin (2018-2023)
 - 13.4.4 Delo Adhesives Main Business Overview
 - 13.4.5 Delo Adhesives Latest Developments
- 13.5 Cartell Chemical
 - 13.5.1 Cartell Chemical Company Information
- 13.5.2 Cartell Chemical Electronics Structural Adhesives Product Portfolios and Specifications
- 13.5.3 Cartell Chemical Electronics Structural Adhesives Sales, Revenue, Price and Gross Margin (2018-2023)
 - 13.5.4 Cartell Chemical Main Business Overview
 - 13.5.5 Cartell Chemical Latest Developments
- 13.6 Dymax Corporation
 - 13.6.1 Dymax Corporation Company Information
- 13.6.2 Dymax Corporation Electronics Structural Adhesives Product Portfolios and Specifications
- 13.6.3 Dymax Corporation Electronics Structural Adhesives Sales, Revenue, Price and Gross Margin (2018-2023)
 - 13.6.4 Dymax Corporation Main Business Overview
 - 13.6.5 Dymax Corporation Latest Developments
- 13.7 Permabond
 - 13.7.1 Permabond Company Information
- 13.7.2 Permabond Electronics Structural Adhesives Product Portfolios and Specifications
- 13.7.3 Permabond Electronics Structural Adhesives Sales, Revenue, Price and Gross Margin (2018-2023)
 - 13.7.4 Permabond Main Business Overview
 - 13.7.5 Permabond Latest Developments
- 13.8 Optics SUNRISE



- 13.8.1 Optics SUNRISE Company Information
- 13.8.2 Optics SUNRISE Electronics Structural Adhesives Product Portfolios and Specifications
- 13.8.3 Optics SUNRISE Electronics Structural Adhesives Sales, Revenue, Price and Gross Margin (2018-2023)
 - 13.8.4 Optics SUNRISE Main Business Overview
 - 13.8.5 Optics SUNRISE Latest Developments
- 13.9 H. B. Fuller
 - 13.9.1 H. B. Fuller Company Information
- 13.9.2 H. B. Fuller Electronics Structural Adhesives Product Portfolios and Specifications
- 13.9.3 H. B. Fuller Electronics Structural Adhesives Sales, Revenue, Price and Gross Margin (2018-2023)
 - 13.9.4 H. B. Fuller Main Business Overview
 - 13.9.5 H. B. Fuller Latest Developments
- 13.10 Panacol-Elosol GmbH
 - 13.10.1 Panacol-Elosol GmbH Company Information
- 13.10.2 Panacol-Elosol GmbH Electronics Structural Adhesives Product Portfolios and Specifications
- 13.10.3 Panacol-Elosol GmbH Electronics Structural Adhesives Sales, Revenue, Price and Gross Margin (2018-2023)
 - 13.10.4 Panacol-Elosol GmbH Main Business Overview
 - 13.10.5 Panacol-Elosol GmbH Latest Developments
- 13.11 MasterBond
 - 13.11.1 MasterBond Company Information
- 13.11.2 MasterBond Electronics Structural Adhesives Product Portfolios and Specifications
- 13.11.3 MasterBond Electronics Structural Adhesives Sales, Revenue, Price and Gross Margin (2018-2023)
 - 13.11.4 MasterBond Main Business Overview
 - 13.11.5 MasterBond Latest Developments
- 13.12 Ichemco
 - 13.12.1 Ichemco Company Information
- 13.12.2 Ichemco Electronics Structural Adhesives Product Portfolios and Specifications
- 13.12.3 Ichemco Electronics Structural Adhesives Sales, Revenue, Price and Gross Margin (2018-2023)
 - 13.12.4 Ichemco Main Business Overview
 - 13.12.5 Ichemco Latest Developments



- 13.13 Chemence (Krylex)
 - 13.13.1 Chemence (Krylex) Company Information
- 13.13.2 Chemence (Krylex) Electronics Structural Adhesives Product Portfolios and Specifications
- 13.13.3 Chemence (Krylex) Electronics Structural Adhesives Sales, Revenue, Price and Gross Margin (2018-2023)
 - 13.13.4 Chemence (Krylex) Main Business Overview
 - 13.13.5 Chemence (Krylex) Latest Developments
- 13.14 Dymax
 - 13.14.1 Dymax Company Information
 - 13.14.2 Dymax Electronics Structural Adhesives Product Portfolios and Specifications
- 13.14.3 Dymax Electronics Structural Adhesives Sales, Revenue, Price and Gross Margin (2018-2023)
 - 13.14.4 Dymax Main Business Overview
 - 13.14.5 Dymax Latest Developments
- 13.15 Parson Adhesives
 - 13.15.1 Parson Adhesives Company Information
- 13.15.2 Parson Adhesives Electronics Structural Adhesives Product Portfolios and Specifications
- 13.15.3 Parson Adhesives Electronics Structural Adhesives Sales, Revenue, Price and Gross Margin (2018-2023)
 - 13.15.4 Parson Adhesives Main Business Overview
 - 13.15.5 Parson Adhesives Latest Developments
- 13.16 Loxeal
- 13.16.1 Loxeal Company Information
- 13.16.2 Loxeal Electronics Structural Adhesives Product Portfolios and Specifications
- 13.16.3 Loxeal Electronics Structural Adhesives Sales, Revenue, Price and Gross Margin (2018-2023)
 - 13.16.4 Loxeal Main Business Overview
 - 13.16.5 Loxeal Latest Developments
- 13.17 Novachem
 - 13.17.1 Novachem Company Information
- 13.17.2 Novachem Electronics Structural Adhesives Product Portfolios and Specifications
- 13.17.3 Novachem Electronics Structural Adhesives Sales, Revenue, Price and Gross Margin (2018-2023)
 - 13.17.4 Novachem Main Business Overview
 - 13.17.5 Novachem Latest Developments
- 13.18 Dexerials



- 13.18.1 Dexerials Company Information
- 13.18.2 Dexerials Electronics Structural Adhesives Product Portfolios and

Specifications

- 13.18.3 Dexerials Electronics Structural Adhesives Sales, Revenue, Price and Gross Margin (2018-2023)
 - 13.18.4 Dexerials Main Business Overview
 - 13.18.5 Dexerials Latest Developments
- 13.19 Vibra-Tite
 - 13.19.1 Vibra-Tite Company Information
- 13.19.2 Vibra-Tite Electronics Structural Adhesives Product Portfolios and

Specifications

- 13.19.3 Vibra-Tite Electronics Structural Adhesives Sales, Revenue, Price and Gross Margin (2018-2023)
 - 13.19.4 Vibra-Tite Main Business Overview
 - 13.19.5 Vibra-Tite Latest Developments
- 13.20 Action Adhesive
 - 13.20.1 Action Adhesive Company Information
- 13.20.2 Action Adhesive Electronics Structural Adhesives Product Portfolios and Specifications
- 13.20.3 Action Adhesive Electronics Structural Adhesives Sales, Revenue, Price and Gross Margin (2018-2023)
 - 13.20.4 Action Adhesive Main Business Overview
 - 13.20.5 Action Adhesive Latest Developments

14 RESEARCH FINDINGS AND CONCLUSION



List Of Tables

LIST OF TABLES

- Table 1. Electronics Structural Adhesives Annual Sales CAGR by Geographic Region (2018, 2022 & 2029) & (\$ millions)
- Table 2. Electronics Structural Adhesives Annual Sales CAGR by Country/Region (2018, 2022 & 2029) & (\$ millions)
- Table 3. Major Players of Acrylate Based
- Table 4. Major Players of Epoxy Based
- Table 5. Major Players of Others
- Table 6. Global Electronics Structural Adhesives Sales by Type (2018-2023) & (Kiloton)
- Table 7. Global Electronics Structural Adhesives Sales Market Share by Type (2018-2023)
- Table 8. Global Electronics Structural Adhesives Revenue by Type (2018-2023) & (\$ million)
- Table 9. Global Electronics Structural Adhesives Revenue Market Share by Type (2018-2023)
- Table 10. Global Electronics Structural Adhesives Sale Price by Type (2018-2023) & (US\$/Ton)
- Table 11. Global Electronics Structural Adhesives Sales by Application (2018-2023) & (Kiloton)
- Table 12. Global Electronics Structural Adhesives Sales Market Share by Application (2018-2023)
- Table 13. Global Electronics Structural Adhesives Revenue by Application (2018-2023)
- Table 14. Global Electronics Structural Adhesives Revenue Market Share by Application (2018-2023)
- Table 15. Global Electronics Structural Adhesives Sale Price by Application (2018-2023) & (US\$/Ton)
- Table 16. Global Electronics Structural Adhesives Sales by Company (2018-2023) & (Kiloton)
- Table 17. Global Electronics Structural Adhesives Sales Market Share by Company (2018-2023)
- Table 18. Global Electronics Structural Adhesives Revenue by Company (2018-2023) (\$ Millions)
- Table 19. Global Electronics Structural Adhesives Revenue Market Share by Company (2018-2023)
- Table 20. Global Electronics Structural Adhesives Sale Price by Company (2018-2023) & (US\$/Ton)



- Table 21. Key Manufacturers Electronics Structural Adhesives Producing Area Distribution and Sales Area
- Table 22. Players Electronics Structural Adhesives Products Offered
- Table 23. Electronics Structural Adhesives Concentration Ratio (CR3, CR5 and CR10) & (2018-2023)
- Table 24. New Products and Potential Entrants
- Table 25. Mergers & Acquisitions, Expansion
- Table 26. Global Electronics Structural Adhesives Sales by Geographic Region (2018-2023) & (Kiloton)
- Table 27. Global Electronics Structural Adhesives Sales Market Share Geographic Region (2018-2023)
- Table 28. Global Electronics Structural Adhesives Revenue by Geographic Region (2018-2023) & (\$ millions)
- Table 29. Global Electronics Structural Adhesives Revenue Market Share by Geographic Region (2018-2023)
- Table 30. Global Electronics Structural Adhesives Sales by Country/Region (2018-2023) & (Kiloton)
- Table 31. Global Electronics Structural Adhesives Sales Market Share by Country/Region (2018-2023)
- Table 32. Global Electronics Structural Adhesives Revenue by Country/Region (2018-2023) & (\$ millions)
- Table 33. Global Electronics Structural Adhesives Revenue Market Share by Country/Region (2018-2023)
- Table 34. Americas Electronics Structural Adhesives Sales by Country (2018-2023) & (Kiloton)
- Table 35. Americas Electronics Structural Adhesives Sales Market Share by Country (2018-2023)
- Table 36. Americas Electronics Structural Adhesives Revenue by Country (2018-2023) & (\$ Millions)
- Table 37. Americas Electronics Structural Adhesives Revenue Market Share by Country (2018-2023)
- Table 38. Americas Electronics Structural Adhesives Sales by Type (2018-2023) & (Kiloton)
- Table 39. Americas Electronics Structural Adhesives Sales by Application (2018-2023) & (Kiloton)
- Table 40. APAC Electronics Structural Adhesives Sales by Region (2018-2023) & (Kiloton)
- Table 41. APAC Electronics Structural Adhesives Sales Market Share by Region (2018-2023)



- Table 42. APAC Electronics Structural Adhesives Revenue by Region (2018-2023) & (\$ Millions)
- Table 43. APAC Electronics Structural Adhesives Revenue Market Share by Region (2018-2023)
- Table 44. APAC Electronics Structural Adhesives Sales by Type (2018-2023) & (Kiloton)
- Table 45. APAC Electronics Structural Adhesives Sales by Application (2018-2023) & (Kiloton)
- Table 46. Europe Electronics Structural Adhesives Sales by Country (2018-2023) & (Kiloton)
- Table 47. Europe Electronics Structural Adhesives Sales Market Share by Country (2018-2023)
- Table 48. Europe Electronics Structural Adhesives Revenue by Country (2018-2023) & (\$ Millions)
- Table 49. Europe Electronics Structural Adhesives Revenue Market Share by Country (2018-2023)
- Table 50. Europe Electronics Structural Adhesives Sales by Type (2018-2023) & (Kiloton)
- Table 51. Europe Electronics Structural Adhesives Sales by Application (2018-2023) & (Kiloton)
- Table 52. Middle East & Africa Electronics Structural Adhesives Sales by Country (2018-2023) & (Kiloton)
- Table 53. Middle East & Africa Electronics Structural Adhesives Sales Market Share by Country (2018-2023)
- Table 54. Middle East & Africa Electronics Structural Adhesives Revenue by Country (2018-2023) & (\$ Millions)
- Table 55. Middle East & Africa Electronics Structural Adhesives Revenue Market Share by Country (2018-2023)
- Table 56. Middle East & Africa Electronics Structural Adhesives Sales by Type (2018-2023) & (Kiloton)
- Table 57. Middle East & Africa Electronics Structural Adhesives Sales by Application (2018-2023) & (Kiloton)
- Table 58. Key Market Drivers & Growth Opportunities of Electronics Structural Adhesives
- Table 59. Key Market Challenges & Risks of Electronics Structural Adhesives
- Table 60. Key Industry Trends of Electronics Structural Adhesives
- Table 61. Electronics Structural Adhesives Raw Material
- Table 62. Key Suppliers of Raw Materials
- Table 63. Electronics Structural Adhesives Distributors List



Table 64. Electronics Structural Adhesives Customer List

Table 65. Global Electronics Structural Adhesives Sales Forecast by Region (2024-2029) & (Kiloton)

Table 66. Global Electronics Structural Adhesives Revenue Forecast by Region (2024-2029) & (\$ millions)

Table 67. Americas Electronics Structural Adhesives Sales Forecast by Country (2024-2029) & (Kiloton)

Table 68. Americas Electronics Structural Adhesives Revenue Forecast by Country (2024-2029) & (\$ millions)

Table 69. APAC Electronics Structural Adhesives Sales Forecast by Region (2024-2029) & (Kiloton)

Table 70. APAC Electronics Structural Adhesives Revenue Forecast by Region (2024-2029) & (\$ millions)

Table 71. Europe Electronics Structural Adhesives Sales Forecast by Country (2024-2029) & (Kiloton)

Table 72. Europe Electronics Structural Adhesives Revenue Forecast by Country (2024-2029) & (\$ millions)

Table 73. Middle East & Africa Electronics Structural Adhesives Sales Forecast by Country (2024-2029) & (Kiloton)

Table 74. Middle East & Africa Electronics Structural Adhesives Revenue Forecast by Country (2024-2029) & (\$ millions)

Table 75. Global Electronics Structural Adhesives Sales Forecast by Type (2024-2029) & (Kiloton)

Table 76. Global Electronics Structural Adhesives Revenue Forecast by Type (2024-2029) & (\$ Millions)

Table 77. Global Electronics Structural Adhesives Sales Forecast by Application (2024-2029) & (Kiloton)

Table 78. Global Electronics Structural Adhesives Revenue Forecast by Application (2024-2029) & (\$ Millions)

Table 79. Henkel Basic Information, Electronics Structural Adhesives Manufacturing Base, Sales Area and Its Competitors

Table 80. Henkel Electronics Structural Adhesives Product Portfolios and Specifications

Table 81. Henkel Electronics Structural Adhesives Sales (Kiloton), Revenue (\$ Million),

Price (US\$/Ton) and Gross Margin (2018-2023)

Table 82. Henkel Main Business

Table 83. Henkel Latest Developments

Table 84. 3M Basic Information, Electronics Structural Adhesives Manufacturing Base, Sales Area and Its Competitors

Table 85. 3M Electronics Structural Adhesives Product Portfolios and Specifications



Table 86. 3M Electronics Structural Adhesives Sales (Kiloton), Revenue (\$ Million),

Price (US\$/Ton) and Gross Margin (2018-2023)

Table 87. 3M Main Business

Table 88. 3M Latest Developments

Table 89. Kyoritsu Chemical Basic Information, Electronics Structural Adhesives

Manufacturing Base, Sales Area and Its Competitors

Table 90. Kyoritsu Chemical Electronics Structural Adhesives Product Portfolios and Specifications

Table 91. Kyoritsu Chemical Electronics Structural Adhesives Sales (Kiloton), Revenue (\$ Million), Price (US\$/Ton) and Gross Margin (2018-2023)

Table 92. Kyoritsu Chemical Main Business

Table 93. Kyoritsu Chemical Latest Developments

Table 94. Delo Adhesives Basic Information, Electronics Structural Adhesives

Manufacturing Base, Sales Area and Its Competitors

Table 95. Delo Adhesives Electronics Structural Adhesives Product Portfolios and Specifications

Table 96. Delo Adhesives Electronics Structural Adhesives Sales (Kiloton), Revenue (\$ Million), Price (US\$/Ton) and Gross Margin (2018-2023)

Table 97. Delo Adhesives Main Business

Table 98. Delo Adhesives Latest Developments

Table 99. Cartell Chemical Basic Information, Electronics Structural Adhesives

Manufacturing Base, Sales Area and Its Competitors

Table 100. Cartell Chemical Electronics Structural Adhesives Product Portfolios and Specifications

Table 101. Cartell Chemical Electronics Structural Adhesives Sales (Kiloton), Revenue (\$ Million), Price (US\$/Ton) and Gross Margin (2018-2023)

Table 102. Cartell Chemical Main Business

Table 103. Cartell Chemical Latest Developments

Table 104. Dymax Corporation Basic Information, Electronics Structural Adhesives

Manufacturing Base, Sales Area and Its Competitors

Table 105. Dymax Corporation Electronics Structural Adhesives Product Portfolios and Specifications

Table 106. Dymax Corporation Electronics Structural Adhesives Sales (Kiloton),

Revenue (\$ Million), Price (US\$/Ton) and Gross Margin (2018-2023)

Table 107. Dymax Corporation Main Business

Table 108. Dymax Corporation Latest Developments

Table 109. Permabond Basic Information, Electronics Structural Adhesives

Manufacturing Base, Sales Area and Its Competitors

Table 110. Permabond Electronics Structural Adhesives Product Portfolios and



Specifications

Table 111. Permabond Electronics Structural Adhesives Sales (Kiloton), Revenue (\$ Million), Price (US\$/Ton) and Gross Margin (2018-2023)

Table 112. Permabond Main Business

Table 113. Permabond Latest Developments

Table 114. Optics SUNRISE Basic Information, Electronics Structural Adhesives

Manufacturing Base, Sales Area and Its Competitors

Table 115. Optics SUNRISE Electronics Structural Adhesives Product Portfolios and Specifications

Table 116. Optics SUNRISE Electronics Structural Adhesives Sales (Kiloton), Revenue (\$ Million), Price (US\$/Ton) and Gross Margin (2018-2023)

Table 117. Optics SUNRISE Main Business

Table 118. Optics SUNRISE Latest Developments

Table 119. H. B. Fuller Basic Information, Electronics Structural Adhesives

Manufacturing Base, Sales Area and Its Competitors

Table 120. H. B. Fuller Electronics Structural Adhesives Product Portfolios and Specifications

Table 121. H. B. Fuller Electronics Structural Adhesives Sales (Kiloton), Revenue (\$ Million), Price (US\$/Ton) and Gross Margin (2018-2023)

Table 122. H. B. Fuller Main Business

Table 123. H. B. Fuller Latest Developments

Table 124. Panacol-Elosol GmbH Basic Information, Electronics Structural Adhesives Manufacturing Base, Sales Area and Its Competitors

Table 125. Panacol-Elosol GmbH Electronics Structural Adhesives Product Portfolios and Specifications

Table 126. Panacol-Elosol GmbH Electronics Structural Adhesives Sales (Kiloton),

Revenue (\$ Million), Price (US\$/Ton) and Gross Margin (2018-2023)

Table 127. Panacol-Elosol GmbH Main Business

Table 128. Panacol-Elosol GmbH Latest Developments

Table 129. MasterBond Basic Information, Electronics Structural Adhesives

Manufacturing Base, Sales Area and Its Competitors

Table 130. MasterBond Electronics Structural Adhesives Product Portfolios and Specifications

Table 131. MasterBond Electronics Structural Adhesives Sales (Kiloton), Revenue (\$ Million), Price (US\$/Ton) and Gross Margin (2018-2023)

Table 132. MasterBond Main Business

Table 133. MasterBond Latest Developments

Table 134. Ichemco Basic Information, Electronics Structural Adhesives Manufacturing

Base, Sales Area and Its Competitors



Table 135. Ichemco Electronics Structural Adhesives Product Portfolios and Specifications

Table 136. Ichemco Electronics Structural Adhesives Sales (Kiloton), Revenue (\$

Million), Price (US\$/Ton) and Gross Margin (2018-2023)

Table 137. Ichemco Main Business

Table 138. Ichemco Latest Developments

Table 139. Chemence (Krylex) Basic Information, Electronics Structural Adhesives

Manufacturing Base, Sales Area and Its Competitors

Table 140. Chemence (Krylex) Electronics Structural Adhesives Product Portfolios and Specifications

Table 141. Chemence (Krylex) Electronics Structural Adhesives Sales (Kiloton),

Revenue (\$ Million), Price (US\$/Ton) and Gross Margin (2018-2023)

Table 142. Chemence (Krylex) Main Business

Table 143. Chemence (Krylex) Latest Developments

Table 144. Dymax Basic Information, Electronics Structural Adhesives Manufacturing

Base, Sales Area and Its Competitors

Table 145. Dymax Electronics Structural Adhesives Product Portfolios and Specifications

Table 146. Dymax Electronics Structural Adhesives Sales (Kiloton), Revenue (\$ Million),

Price (US\$/Ton) and Gross Margin (2018-2023)

Table 147. Dymax Main Business

Table 148. Dymax Latest Developments

Table 149. Parson Adhesives Basic Information, Electronics Structural Adhesives

Manufacturing Base, Sales Area and Its Competitors

Table 150. Parson Adhesives Electronics Structural Adhesives Product Portfolios and Specifications

Table 151. Parson Adhesives Electronics Structural Adhesives Sales (Kiloton),

Revenue (\$ Million), Price (US\$/Ton) and Gross Margin (2018-2023)

Table 152. Parson Adhesives Main Business

Table 153. Parson Adhesives Latest Developments

Table 154. Loxeal Basic Information, Electronics Structural Adhesives Manufacturing

Base, Sales Area and Its Competitors

Table 155. Loxeal Electronics Structural Adhesives Product Portfolios and Specifications

Table 156. Loxeal Electronics Structural Adhesives Sales (Kiloton), Revenue (\$ Million),

Price (US\$/Ton) and Gross Margin (2018-2023)

Table 157. Loxeal Main Business

Table 158. Loxeal Latest Developments

Table 159. Novachem Basic Information, Electronics Structural Adhesives



Manufacturing Base, Sales Area and Its Competitors

Table 160. Novachem Electronics Structural Adhesives Product Portfolios and Specifications

Table 161. Novachem Electronics Structural Adhesives Sales (Kiloton), Revenue (\$ Million), Price (US\$/Ton) and Gross Margin (2018-2023)

Table 162. Novachem Main Business

Table 163. Novachem Latest Developments

Table 164. Dexerials Basic Information, Electronics Structural Adhesives Manufacturing Base, Sales Area and Its Competitors

Table 165. Dexerials Electronics Structural Adhesives Product Portfolios and Specifications

Table 166. Dexerials Electronics Structural Adhesives Sales (Kiloton), Revenue (\$ Million), Price (US\$/Ton) and Gross Margin (2018-2023)

Table 167. Dexerials Main Business

Table 168. Dexerials Latest Developments

Table 169. Vibra-Tite Basic Information, Electronics Structural Adhesives Manufacturing Base, Sales Area and Its Competitors

Table 170. Vibra-Tite Electronics Structural Adhesives Product Portfolios and Specifications

Table 171. Vibra-Tite Electronics Structural Adhesives Sales (Kiloton), Revenue (\$ Million), Price (US\$/Ton) and Gross Margin (2018-2023)

Table 172. Vibra-Tite Main Business

Table 173. Vibra-Tite Latest Developments

Table 174. Action Adhesive Basic Information, Electronics Structural Adhesives Manufacturing Base, Sales Area and Its Competitors

Table 175. Action Adhesive Electronics Structural Adhesives Product Portfolios and Specifications

Table 176. Action Adhesive Electronics Structural Adhesives Sales (Kiloton), Revenue (\$ Million), Price (US\$/Ton) and Gross Margin (2018-2023)

Table 177. Action Adhesive Main Business

Table 178. Action Adhesive Latest Developments



List Of Figures

LIST OF FIGURES

- Figure 1. Picture of Electronics Structural Adhesives
- Figure 2. Electronics Structural Adhesives Report Years Considered
- Figure 3. Research Objectives
- Figure 4. Research Methodology
- Figure 5. Research Process and Data Source
- Figure 6. Global Electronics Structural Adhesives Sales Growth Rate 2018-2029 (Kiloton)
- Figure 7. Global Electronics Structural Adhesives Revenue Growth Rate 2018-2029 (\$ Millions)
- Figure 8. Electronics Structural Adhesives Sales by Region (2018, 2022 & 2029) & (\$ Millions)
- Figure 9. Product Picture of Acrylate Based
- Figure 10. Product Picture of Epoxy Based
- Figure 11. Product Picture of Others
- Figure 12. Global Electronics Structural Adhesives Sales Market Share by Type in 2022
- Figure 13. Global Electronics Structural Adhesives Revenue Market Share by Type (2018-2023)
- Figure 14. Electronics Structural Adhesives Consumed in Mobile Phones
- Figure 15. Global Electronics Structural Adhesives Market: Mobile Phones (2018-2023) & (Kiloton)
- Figure 16. Electronics Structural Adhesives Consumed in Tablets
- Figure 17. Global Electronics Structural Adhesives Market: Tablets (2018-2023) & (Kiloton)
- Figure 18. Electronics Structural Adhesives Consumed in Monitors
- Figure 19. Global Electronics Structural Adhesives Market: Monitors (2018-2023) & (Kiloton)
- Figure 20. Electronics Structural Adhesives Consumed in Televisions
- Figure 21. Global Electronics Structural Adhesives Market: Televisions (2018-2023) & (Kiloton)
- Figure 22. Electronics Structural Adhesives Consumed in Laptops
- Figure 23. Global Electronics Structural Adhesives Market: Laptops (2018-2023) & (Kiloton)
- Figure 24. Electronics Structural Adhesives Consumed in Others
- Figure 25. Global Electronics Structural Adhesives Market: Others (2018-2023) & (Kiloton)



- Figure 26. Global Electronics Structural Adhesives Sales Market Share by Application (2022)
- Figure 27. Global Electronics Structural Adhesives Revenue Market Share by Application in 2022
- Figure 28. Electronics Structural Adhesives Sales Market by Company in 2022 (Kiloton)
- Figure 29. Global Electronics Structural Adhesives Sales Market Share by Company in 2022
- Figure 30. Electronics Structural Adhesives Revenue Market by Company in 2022 (\$ Million)
- Figure 31. Global Electronics Structural Adhesives Revenue Market Share by Company in 2022
- Figure 32. Global Electronics Structural Adhesives Sales Market Share by Geographic Region (2018-2023)
- Figure 33. Global Electronics Structural Adhesives Revenue Market Share by Geographic Region in 2022
- Figure 34. Americas Electronics Structural Adhesives Sales 2018-2023 (Kiloton)
- Figure 35. Americas Electronics Structural Adhesives Revenue 2018-2023 (\$ Millions)
- Figure 36. APAC Electronics Structural Adhesives Sales 2018-2023 (Kiloton)
- Figure 37. APAC Electronics Structural Adhesives Revenue 2018-2023 (\$ Millions)
- Figure 38. Europe Electronics Structural Adhesives Sales 2018-2023 (Kiloton)
- Figure 39. Europe Electronics Structural Adhesives Revenue 2018-2023 (\$ Millions)
- Figure 40. Middle East & Africa Electronics Structural Adhesives Sales 2018-2023 (Kiloton)
- Figure 41. Middle East & Africa Electronics Structural Adhesives Revenue 2018-2023 (\$ Millions)
- Figure 42. Americas Electronics Structural Adhesives Sales Market Share by Country in 2022
- Figure 43. Americas Electronics Structural Adhesives Revenue Market Share by Country in 2022
- Figure 44. Americas Electronics Structural Adhesives Sales Market Share by Type (2018-2023)
- Figure 45. Americas Electronics Structural Adhesives Sales Market Share by Application (2018-2023)
- Figure 46. United States Electronics Structural Adhesives Revenue Growth 2018-2023 (\$ Millions)
- Figure 47. Canada Electronics Structural Adhesives Revenue Growth 2018-2023 (\$ Millions)
- Figure 48. Mexico Electronics Structural Adhesives Revenue Growth 2018-2023 (\$ Millions)



- Figure 49. Brazil Electronics Structural Adhesives Revenue Growth 2018-2023 (\$ Millions)
- Figure 50. APAC Electronics Structural Adhesives Sales Market Share by Region in 2022
- Figure 51. APAC Electronics Structural Adhesives Revenue Market Share by Regions in 2022
- Figure 52. APAC Electronics Structural Adhesives Sales Market Share by Type (2018-2023)
- Figure 53. APAC Electronics Structural Adhesives Sales Market Share by Application (2018-2023)
- Figure 54. China Electronics Structural Adhesives Revenue Growth 2018-2023 (\$ Millions)
- Figure 55. Japan Electronics Structural Adhesives Revenue Growth 2018-2023 (\$ Millions)
- Figure 56. South Korea Electronics Structural Adhesives Revenue Growth 2018-2023 (\$ Millions)
- Figure 57. Southeast Asia Electronics Structural Adhesives Revenue Growth 2018-2023 (\$ Millions)
- Figure 58. India Electronics Structural Adhesives Revenue Growth 2018-2023 (\$ Millions)
- Figure 59. Australia Electronics Structural Adhesives Revenue Growth 2018-2023 (\$ Millions)
- Figure 60. China Taiwan Electronics Structural Adhesives Revenue Growth 2018-2023 (\$ Millions)
- Figure 61. Europe Electronics Structural Adhesives Sales Market Share by Country in 2022
- Figure 62. Europe Electronics Structural Adhesives Revenue Market Share by Country in 2022
- Figure 63. Europe Electronics Structural Adhesives Sales Market Share by Type (2018-2023)
- Figure 64. Europe Electronics Structural Adhesives Sales Market Share by Application (2018-2023)
- Figure 65. Germany Electronics Structural Adhesives Revenue Growth 2018-2023 (\$ Millions)
- Figure 66. France Electronics Structural Adhesives Revenue Growth 2018-2023 (\$ Millions)
- Figure 67. UK Electronics Structural Adhesives Revenue Growth 2018-2023 (\$ Millions)
- Figure 68. Italy Electronics Structural Adhesives Revenue Growth 2018-2023 (\$ Millions)



- Figure 69. Russia Electronics Structural Adhesives Revenue Growth 2018-2023 (\$ Millions)
- Figure 70. Middle East & Africa Electronics Structural Adhesives Sales Market Share by Country in 2022
- Figure 71. Middle East & Africa Electronics Structural Adhesives Revenue Market Share by Country in 2022
- Figure 72. Middle East & Africa Electronics Structural Adhesives Sales Market Share by Type (2018-2023)
- Figure 73. Middle East & Africa Electronics Structural Adhesives Sales Market Share by Application (2018-2023)
- Figure 74. Egypt Electronics Structural Adhesives Revenue Growth 2018-2023 (\$ Millions)
- Figure 75. South Africa Electronics Structural Adhesives Revenue Growth 2018-2023 (\$ Millions)
- Figure 76. Israel Electronics Structural Adhesives Revenue Growth 2018-2023 (\$ Millions)
- Figure 77. Turkey Electronics Structural Adhesives Revenue Growth 2018-2023 (\$ Millions)
- Figure 78. GCC Country Electronics Structural Adhesives Revenue Growth 2018-2023 (\$ Millions)
- Figure 79. Manufacturing Cost Structure Analysis of Electronics Structural Adhesives in 2022
- Figure 80. Manufacturing Process Analysis of Electronics Structural Adhesives
- Figure 81. Industry Chain Structure of Electronics Structural Adhesives
- Figure 82. Channels of Distribution
- Figure 83. Global Electronics Structural Adhesives Sales Market Forecast by Region (2024-2029)
- Figure 84. Global Electronics Structural Adhesives Revenue Market Share Forecast by Region (2024-2029)
- Figure 85. Global Electronics Structural Adhesives Sales Market Share Forecast by Type (2024-2029)
- Figure 86. Global Electronics Structural Adhesives Revenue Market Share Forecast by Type (2024-2029)
- Figure 87. Global Electronics Structural Adhesives Sales Market Share Forecast by Application (2024-2029)
- Figure 88. Global Electronics Structural Adhesives Revenue Market Share Forecast by Application (2024-2029)



I would like to order

Product name: Global Electronics Structural Adhesives Market Growth 2023-2029

Product link: https://marketpublishers.com/r/G9F36059938CEN.html

Price: US\$ 3,660.00 (Single User License / Electronic Delivery)

If you want to order Corporate License or Hard Copy, please, contact our Customer

Service:

info@marketpublishers.com

Payment

To pay by Credit Card (Visa, MasterCard, American Express, PayPal), please, click button on product page https://marketpublishers.com/r/G9F36059938CEN.html

To pay by Wire Transfer, please, fill in your contact details in the form below:

First name:	
Last name:	
Email:	
Company:	
Address:	
City:	
Zip code:	
Country:	
Tel:	
Fax:	
Your message:	
	**All fields are required
	Custumer signature

Please, note that by ordering from marketpublishers.com you are agreeing to our Terms & Conditions at https://marketpublishers.com/docs/terms.html

To place an order via fax simply print this form, fill in the information below and fax the completed form to +44 20 7900 3970