

Global Electronic Spirit Level Market Growth 2024-2030

https://marketpublishers.com/r/GD879F71C329EN.html

Date: June 2024

Pages: 136

Price: US\$ 3,660.00 (Single User License)

ID: GD879F71C329EN

Abstracts

The report requires updating with new data and is sent in 48 hours after order is placed.

According to our LPI (LP Information) latest study, the global Electronic Spirit Level market size was valued at US\$ million in 2023. With growing demand in downstream market, the Electronic Spirit Level is forecast to a readjusted size of US\$ million by 2030 with a CAGR of % during review period.

The research report highlights the growth potential of the global Electronic Spirit Level market. Electronic Spirit Level are expected to show stable growth in the future market. However, product differentiation, reducing costs, and supply chain optimization remain crucial for the widespread adoption of Electronic Spirit Level. Market players need to invest in research and development, forge strategic partnerships, and align their offerings with evolving consumer preferences to capitalize on the immense opportunities presented by the Electronic Spirit Level market.

Key Features:

The report on Electronic Spirit Level market reflects various aspects and provide valuable insights into the industry.

Market Size and Growth: The research report provide an overview of the current size and growth of the Electronic Spirit Level market. It may include historical data, market segmentation by Type (e.g., Aluminium Type, Plastic Type), and regional breakdowns.

Market Drivers and Challenges: The report can identify and analyse the factors driving the growth of the Electronic Spirit Level market, such as government regulations,



environmental concerns, technological advancements, and changing consumer preferences. It can also highlight the challenges faced by the industry, including infrastructure limitations, range anxiety, and high upfront costs.

Competitive Landscape: The research report provides analysis of the competitive landscape within the Electronic Spirit Level market. It includes profiles of key players, their market share, strategies, and product offerings. The report can also highlight emerging players and their potential impact on the market.

Technological Developments: The research report can delve into the latest technological developments in the Electronic Spirit Level industry. This include advancements in Electronic Spirit Level technology, Electronic Spirit Level new entrants, Electronic Spirit Level new investment, and other innovations that are shaping the future of Electronic Spirit Level.

Downstream Procumbent Preference: The report can shed light on customer procumbent behaviour and adoption trends in the Electronic Spirit Level market. It includes factors influencing customer 'purchasing decisions, preferences for Electronic Spirit Level product.

Government Policies and Incentives: The research report analyse the impact of government policies and incentives on the Electronic Spirit Level market. This may include an assessment of regulatory frameworks, subsidies, tax incentives, and other measures aimed at promoting Electronic Spirit Level market. The report also evaluates the effectiveness of these policies in driving market growth.

Environmental Impact and Sustainability: The research report assess the environmental impact and sustainability aspects of the Electronic Spirit Level market.

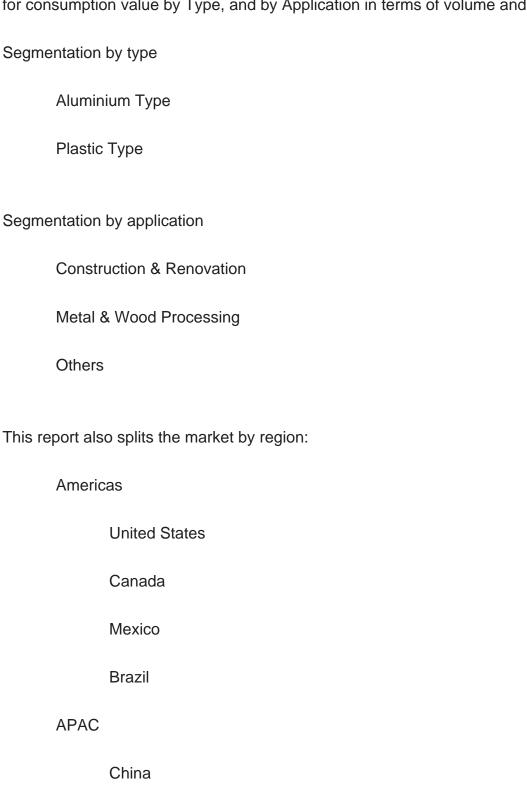
Market Forecasts and Future Outlook: Based on the analysis conducted, the research report provide market forecasts and outlook for the Electronic Spirit Level industry. This includes projections of market size, growth rates, regional trends, and predictions on technological advancements and policy developments.

Recommendations and Opportunities: The report conclude with recommendations for industry stakeholders, policymakers, and investors. It highlights potential opportunities for market players to capitalize on emerging trends, overcome challenges, and contribute to the growth and development of the Electronic Spirit Level market.



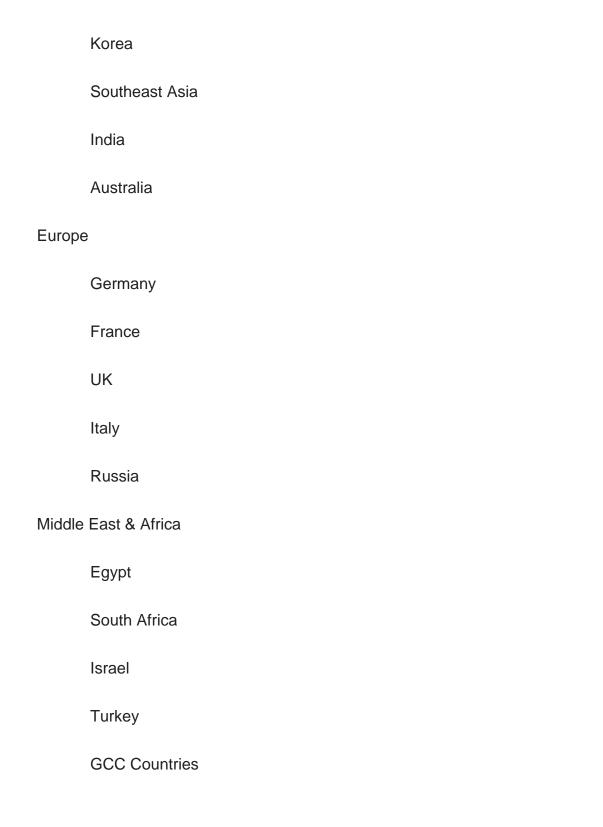
Market Segmentation:

Electronic Spirit Level market is split by Type and by Application. For the period 2019-2030, the growth among segments provides accurate calculations and forecasts for consumption value by Type, and by Application in terms of volume and value.



Japan

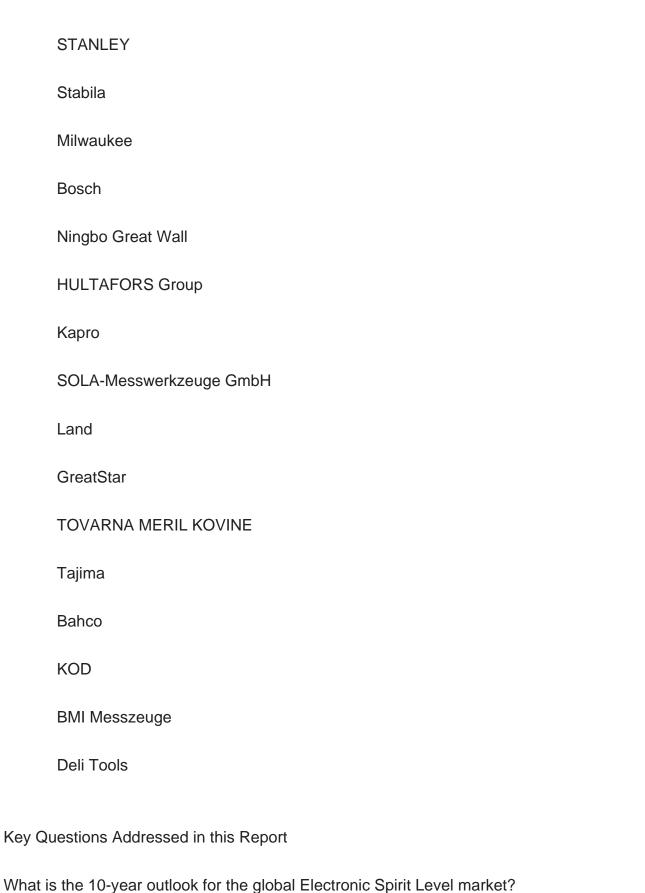




The below companies that are profiled have been selected based on inputs gathered from primary experts and analyzing the company's coverage, product portfolio, its market penetration.

EPRECT





What factors are driving Electronic Spirit Level market growth, globally and by region?



Which technologies are poised for the fastest growth by market and region?

How do Electronic Spirit Level market opportunities vary by end market size?

How does Electronic Spirit Level break out type, application?



Contents

1 SCOPE OF THE REPORT

- 1.1 Market Introduction
- 1.2 Years Considered
- 1.3 Research Objectives
- 1.4 Market Research Methodology
- 1.5 Research Process and Data Source
- 1.6 Economic Indicators
- 1.7 Currency Considered
- 1.8 Market Estimation Caveats

2 EXECUTIVE SUMMARY

- 2.1 World Market Overview
 - 2.1.1 Global Electronic Spirit Level Annual Sales 2019-2030
- 2.1.2 World Current & Future Analysis for Electronic Spirit Level by Geographic Region, 2019, 2023 & 2030
- 2.1.3 World Current & Future Analysis for Electronic Spirit Level by Country/Region, 2019, 2023 & 2030
- 2.2 Electronic Spirit Level Segment by Type
 - 2.2.1 Aluminium Type
 - 2.2.2 Plastic Type
- 2.3 Electronic Spirit Level Sales by Type
 - 2.3.1 Global Electronic Spirit Level Sales Market Share by Type (2019-2024)
 - 2.3.2 Global Electronic Spirit Level Revenue and Market Share by Type (2019-2024)
 - 2.3.3 Global Electronic Spirit Level Sale Price by Type (2019-2024)
- 2.4 Electronic Spirit Level Segment by Application
 - 2.4.1 Construction & Renovation
 - 2.4.2 Metal & Wood Processing
 - 2.4.3 Others
- 2.5 Electronic Spirit Level Sales by Application
 - 2.5.1 Global Electronic Spirit Level Sale Market Share by Application (2019-2024)
- 2.5.2 Global Electronic Spirit Level Revenue and Market Share by Application (2019-2024)
 - 2.5.3 Global Electronic Spirit Level Sale Price by Application (2019-2024)

3 GLOBAL ELECTRONIC SPIRIT LEVEL BY COMPANY



- 3.1 Global Electronic Spirit Level Breakdown Data by Company
 - 3.1.1 Global Electronic Spirit Level Annual Sales by Company (2019-2024)
 - 3.1.2 Global Electronic Spirit Level Sales Market Share by Company (2019-2024)
- 3.2 Global Electronic Spirit Level Annual Revenue by Company (2019-2024)
 - 3.2.1 Global Electronic Spirit Level Revenue by Company (2019-2024)
- 3.2.2 Global Electronic Spirit Level Revenue Market Share by Company (2019-2024)
- 3.3 Global Electronic Spirit Level Sale Price by Company
- 3.4 Key Manufacturers Electronic Spirit Level Producing Area Distribution, Sales Area, Product Type
 - 3.4.1 Key Manufacturers Electronic Spirit Level Product Location Distribution
 - 3.4.2 Players Electronic Spirit Level Products Offered
- 3.5 Market Concentration Rate Analysis
 - 3.5.1 Competition Landscape Analysis
 - 3.5.2 Concentration Ratio (CR3, CR5 and CR10) & (2019-2024)
- 3.6 New Products and Potential Entrants
- 3.7 Mergers & Acquisitions, Expansion

4 WORLD HISTORIC REVIEW FOR ELECTRONIC SPIRIT LEVEL BY GEOGRAPHIC REGION

- 4.1 World Historic Electronic Spirit Level Market Size by Geographic Region (2019-2024)
- 4.1.1 Global Electronic Spirit Level Annual Sales by Geographic Region (2019-2024)
- 4.1.2 Global Electronic Spirit Level Annual Revenue by Geographic Region (2019-2024)
- 4.2 World Historic Electronic Spirit Level Market Size by Country/Region (2019-2024)
 - 4.2.1 Global Electronic Spirit Level Annual Sales by Country/Region (2019-2024)
 - 4.2.2 Global Electronic Spirit Level Annual Revenue by Country/Region (2019-2024)
- 4.3 Americas Electronic Spirit Level Sales Growth
- 4.4 APAC Electronic Spirit Level Sales Growth
- 4.5 Europe Electronic Spirit Level Sales Growth
- 4.6 Middle East & Africa Electronic Spirit Level Sales Growth

5 AMERICAS

- 5.1 Americas Electronic Spirit Level Sales by Country
 - 5.1.1 Americas Electronic Spirit Level Sales by Country (2019-2024)
 - 5.1.2 Americas Electronic Spirit Level Revenue by Country (2019-2024)



- 5.2 Americas Electronic Spirit Level Sales by Type
- 5.3 Americas Electronic Spirit Level Sales by Application
- 5.4 United States
- 5.5 Canada
- 5.6 Mexico
- 5.7 Brazil

6 APAC

- 6.1 APAC Electronic Spirit Level Sales by Region
 - 6.1.1 APAC Electronic Spirit Level Sales by Region (2019-2024)
 - 6.1.2 APAC Electronic Spirit Level Revenue by Region (2019-2024)
- 6.2 APAC Electronic Spirit Level Sales by Type
- 6.3 APAC Electronic Spirit Level Sales by Application
- 6.4 China
- 6.5 Japan
- 6.6 South Korea
- 6.7 Southeast Asia
- 6.8 India
- 6.9 Australia
- 6.10 China Taiwan

7 EUROPE

- 7.1 Europe Electronic Spirit Level by Country
 - 7.1.1 Europe Electronic Spirit Level Sales by Country (2019-2024)
 - 7.1.2 Europe Electronic Spirit Level Revenue by Country (2019-2024)
- 7.2 Europe Electronic Spirit Level Sales by Type
- 7.3 Europe Electronic Spirit Level Sales by Application
- 7.4 Germany
- 7.5 France
- 7.6 UK
- 7.7 Italy
- 7.8 Russia

8 MIDDLE EAST & AFRICA

- 8.1 Middle East & Africa Electronic Spirit Level by Country
 - 8.1.1 Middle East & Africa Electronic Spirit Level Sales by Country (2019-2024)



- 8.1.2 Middle East & Africa Electronic Spirit Level Revenue by Country (2019-2024)
- 8.2 Middle East & Africa Electronic Spirit Level Sales by Type
- 8.3 Middle East & Africa Electronic Spirit Level Sales by Application
- 8.4 Egypt
- 8.5 South Africa
- 8.6 Israel
- 8.7 Turkey
- 8.8 GCC Countries

9 MARKET DRIVERS, CHALLENGES AND TRENDS

- 9.1 Market Drivers & Growth Opportunities
- 9.2 Market Challenges & Risks
- 9.3 Industry Trends

10 MANUFACTURING COST STRUCTURE ANALYSIS

- 10.1 Raw Material and Suppliers
- 10.2 Manufacturing Cost Structure Analysis of Electronic Spirit Level
- 10.3 Manufacturing Process Analysis of Electronic Spirit Level
- 10.4 Industry Chain Structure of Electronic Spirit Level

11 MARKETING, DISTRIBUTORS AND CUSTOMER

- 11.1 Sales Channel
 - 11.1.1 Direct Channels
 - 11.1.2 Indirect Channels
- 11.2 Electronic Spirit Level Distributors
- 11.3 Electronic Spirit Level Customer

12 WORLD FORECAST REVIEW FOR ELECTRONIC SPIRIT LEVEL BY GEOGRAPHIC REGION

- 12.1 Global Electronic Spirit Level Market Size Forecast by Region
 - 12.1.1 Global Electronic Spirit Level Forecast by Region (2025-2030)
- 12.1.2 Global Electronic Spirit Level Annual Revenue Forecast by Region (2025-2030)
- 12.2 Americas Forecast by Country
- 12.3 APAC Forecast by Region
- 12.4 Europe Forecast by Country



- 12.5 Middle East & Africa Forecast by Country
- 12.6 Global Electronic Spirit Level Forecast by Type
- 12.7 Global Electronic Spirit Level Forecast by Application

13 KEY PLAYERS ANALYSIS

13.1 EPRECT

- 13.1.1 EPRECT Company Information
- 13.1.2 EPRECT Electronic Spirit Level Product Portfolios and Specifications
- 13.1.3 EPRECT Electronic Spirit Level Sales, Revenue, Price and Gross Margin (2019-2024)
 - 13.1.4 EPRECT Main Business Overview
 - 13.1.5 EPRECT Latest Developments
- 13.2 STANLEY
 - 13.2.1 STANLEY Company Information
 - 13.2.2 STANLEY Electronic Spirit Level Product Portfolios and Specifications
- 13.2.3 STANLEY Electronic Spirit Level Sales, Revenue, Price and Gross Margin (2019-2024)
 - 13.2.4 STANLEY Main Business Overview
 - 13.2.5 STANLEY Latest Developments
- 13.3 Stabila
 - 13.3.1 Stabila Company Information
 - 13.3.2 Stabila Electronic Spirit Level Product Portfolios and Specifications
- 13.3.3 Stabila Electronic Spirit Level Sales, Revenue, Price and Gross Margin (2019-2024)
 - 13.3.4 Stabila Main Business Overview
 - 13.3.5 Stabila Latest Developments
- 13.4 Milwaukee
 - 13.4.1 Milwaukee Company Information
 - 13.4.2 Milwaukee Electronic Spirit Level Product Portfolios and Specifications
- 13.4.3 Milwaukee Electronic Spirit Level Sales, Revenue, Price and Gross Margin (2019-2024)
 - 13.4.4 Milwaukee Main Business Overview
 - 13.4.5 Milwaukee Latest Developments
- 13.5 Bosch
 - 13.5.1 Bosch Company Information
 - 13.5.2 Bosch Electronic Spirit Level Product Portfolios and Specifications
- 13.5.3 Bosch Electronic Spirit Level Sales, Revenue, Price and Gross Margin (2019-2024)



- 13.5.4 Bosch Main Business Overview
- 13.5.5 Bosch Latest Developments
- 13.6 Ningbo Great Wall
- 13.6.1 Ningbo Great Wall Company Information
- 13.6.2 Ningbo Great Wall Electronic Spirit Level Product Portfolios and Specifications
- 13.6.3 Ningbo Great Wall Electronic Spirit Level Sales, Revenue, Price and Gross Margin (2019-2024)
 - 13.6.4 Ningbo Great Wall Main Business Overview
 - 13.6.5 Ningbo Great Wall Latest Developments
- 13.7 HULTAFORS Group
 - 13.7.1 HULTAFORS Group Company Information
- 13.7.2 HULTAFORS Group Electronic Spirit Level Product Portfolios and Specifications
- 13.7.3 HULTAFORS Group Electronic Spirit Level Sales, Revenue, Price and Gross Margin (2019-2024)
 - 13.7.4 HULTAFORS Group Main Business Overview
 - 13.7.5 HULTAFORS Group Latest Developments
- 13.8 Kapro
 - 13.8.1 Kapro Company Information
 - 13.8.2 Kapro Electronic Spirit Level Product Portfolios and Specifications
- 13.8.3 Kapro Electronic Spirit Level Sales, Revenue, Price and Gross Margin (2019-2024)
 - 13.8.4 Kapro Main Business Overview
 - 13.8.5 Kapro Latest Developments
- 13.9 SOLA-Messwerkzeuge GmbH
 - 13.9.1 SOLA-Messwerkzeuge GmbH Company Information
- 13.9.2 SOLA-Messwerkzeuge GmbH Electronic Spirit Level Product Portfolios and Specifications
- 13.9.3 SOLA-Messwerkzeuge GmbH Electronic Spirit Level Sales, Revenue, Price and Gross Margin (2019-2024)
 - 13.9.4 SOLA-Messwerkzeuge GmbH Main Business Overview
 - 13.9.5 SOLA-Messwerkzeuge GmbH Latest Developments
- 13.10 Land
 - 13.10.1 Land Company Information
 - 13.10.2 Land Electronic Spirit Level Product Portfolios and Specifications
- 13.10.3 Land Electronic Spirit Level Sales, Revenue, Price and Gross Margin (2019-2024)
 - 13.10.4 Land Main Business Overview
 - 13.10.5 Land Latest Developments



- 13.11 GreatStar
 - 13.11.1 GreatStar Company Information
 - 13.11.2 GreatStar Electronic Spirit Level Product Portfolios and Specifications
- 13.11.3 GreatStar Electronic Spirit Level Sales, Revenue, Price and Gross Margin (2019-2024)
 - 13.11.4 GreatStar Main Business Overview
 - 13.11.5 GreatStar Latest Developments
- 13.12 TOVARNA MERIL KOVINE
 - 13.12.1 TOVARNA MERIL KOVINE Company Information
- 13.12.2 TOVARNA MERIL KOVINE Electronic Spirit Level Product Portfolios and Specifications
- 13.12.3 TOVARNA MERIL KOVINE Electronic Spirit Level Sales, Revenue, Price and Gross Margin (2019-2024)
 - 13.12.4 TOVARNA MERIL KOVINE Main Business Overview
 - 13.12.5 TOVARNA MERIL KOVINE Latest Developments
- 13.13 Tajima
 - 13.13.1 Tajima Company Information
 - 13.13.2 Tajima Electronic Spirit Level Product Portfolios and Specifications
- 13.13.3 Tajima Electronic Spirit Level Sales, Revenue, Price and Gross Margin (2019-2024)
 - 13.13.4 Tajima Main Business Overview
 - 13.13.5 Tajima Latest Developments
- 13.14 Bahco
 - 13.14.1 Bahco Company Information
 - 13.14.2 Bahco Electronic Spirit Level Product Portfolios and Specifications
- 13.14.3 Bahco Electronic Spirit Level Sales, Revenue, Price and Gross Margin (2019-2024)
 - 13.14.4 Bahco Main Business Overview
 - 13.14.5 Bahco Latest Developments
- 13.15 KOD
 - 13.15.1 KOD Company Information
 - 13.15.2 KOD Electronic Spirit Level Product Portfolios and Specifications
- 13.15.3 KOD Electronic Spirit Level Sales, Revenue, Price and Gross Margin (2019-2024)
 - 13.15.4 KOD Main Business Overview
 - 13.15.5 KOD Latest Developments
- 13.16 BMI Messzeuge
 - 13.16.1 BMI Messzeuge Company Information
 - 13.16.2 BMI Messzeuge Electronic Spirit Level Product Portfolios and Specifications



- 13.16.3 BMI Messzeuge Electronic Spirit Level Sales, Revenue, Price and Gross Margin (2019-2024)
 - 13.16.4 BMI Messzeuge Main Business Overview
 - 13.16.5 BMI Messzeuge Latest Developments
- 13.17 Deli Tools
 - 13.17.1 Deli Tools Company Information
 - 13.17.2 Deli Tools Electronic Spirit Level Product Portfolios and Specifications
- 13.17.3 Deli Tools Electronic Spirit Level Sales, Revenue, Price and Gross Margin (2019-2024)
 - 13.17.4 Deli Tools Main Business Overview
 - 13.17.5 Deli Tools Latest Developments

14 RESEARCH FINDINGS AND CONCLUSION



List Of Tables

LIST OF TABLES

- Table 1. Electronic Spirit Level Annual Sales CAGR by Geographic Region (2019, 2023 & 2030) & (\$ millions)
- Table 2. Electronic Spirit Level Annual Sales CAGR by Country/Region (2019, 2023 & 2030) & (\$ millions)
- Table 3. Major Players of Aluminium Type
- Table 4. Major Players of Plastic Type
- Table 5. Global Electronic Spirit Level Sales by Type (2019-2024) & (K Units)
- Table 6. Global Electronic Spirit Level Sales Market Share by Type (2019-2024)
- Table 7. Global Electronic Spirit Level Revenue by Type (2019-2024) & (\$ million)
- Table 8. Global Electronic Spirit Level Revenue Market Share by Type (2019-2024)
- Table 9. Global Electronic Spirit Level Sale Price by Type (2019-2024) & (US\$/Unit)
- Table 10. Global Electronic Spirit Level Sales by Application (2019-2024) & (K Units)
- Table 11. Global Electronic Spirit Level Sales Market Share by Application (2019-2024)
- Table 12. Global Electronic Spirit Level Revenue by Application (2019-2024)
- Table 13. Global Electronic Spirit Level Revenue Market Share by Application (2019-2024)
- Table 14. Global Electronic Spirit Level Sale Price by Application (2019-2024) & (US\$/Unit)
- Table 15. Global Electronic Spirit Level Sales by Company (2019-2024) & (K Units)
- Table 16. Global Electronic Spirit Level Sales Market Share by Company (2019-2024)
- Table 17. Global Electronic Spirit Level Revenue by Company (2019-2024) (\$ Millions)
- Table 18. Global Electronic Spirit Level Revenue Market Share by Company (2019-2024)
- Table 19. Global Electronic Spirit Level Sale Price by Company (2019-2024) & (US\$/Unit)
- Table 20. Key Manufacturers Electronic Spirit Level Producing Area Distribution and Sales Area
- Table 21. Players Electronic Spirit Level Products Offered
- Table 22. Electronic Spirit Level Concentration Ratio (CR3, CR5 and CR10) & (2019-2024)
- Table 23. New Products and Potential Entrants
- Table 24. Mergers & Acquisitions, Expansion
- Table 25. Global Electronic Spirit Level Sales by Geographic Region (2019-2024) & (K Units)
- Table 26. Global Electronic Spirit Level Sales Market Share Geographic Region



(2019-2024)

- Table 27. Global Electronic Spirit Level Revenue by Geographic Region (2019-2024) & (\$ millions)
- Table 28. Global Electronic Spirit Level Revenue Market Share by Geographic Region (2019-2024)
- Table 29. Global Electronic Spirit Level Sales by Country/Region (2019-2024) & (K Units)
- Table 30. Global Electronic Spirit Level Sales Market Share by Country/Region (2019-2024)
- Table 31. Global Electronic Spirit Level Revenue by Country/Region (2019-2024) & (\$ millions)
- Table 32. Global Electronic Spirit Level Revenue Market Share by Country/Region (2019-2024)
- Table 33. Americas Electronic Spirit Level Sales by Country (2019-2024) & (K Units)
- Table 34. Americas Electronic Spirit Level Sales Market Share by Country (2019-2024)
- Table 35. Americas Electronic Spirit Level Revenue by Country (2019-2024) & (\$ Millions)
- Table 36. Americas Electronic Spirit Level Revenue Market Share by Country (2019-2024)
- Table 37. Americas Electronic Spirit Level Sales by Type (2019-2024) & (K Units)
- Table 38. Americas Electronic Spirit Level Sales by Application (2019-2024) & (K Units)
- Table 39. APAC Electronic Spirit Level Sales by Region (2019-2024) & (K Units)
- Table 40. APAC Electronic Spirit Level Sales Market Share by Region (2019-2024)
- Table 41. APAC Electronic Spirit Level Revenue by Region (2019-2024) & (\$ Millions)
- Table 42. APAC Electronic Spirit Level Revenue Market Share by Region (2019-2024)
- Table 43. APAC Electronic Spirit Level Sales by Type (2019-2024) & (K Units)
- Table 44. APAC Electronic Spirit Level Sales by Application (2019-2024) & (K Units)
- Table 45. Europe Electronic Spirit Level Sales by Country (2019-2024) & (K Units)
- Table 46. Europe Electronic Spirit Level Sales Market Share by Country (2019-2024)
- Table 47. Europe Electronic Spirit Level Revenue by Country (2019-2024) & (\$ Millions)
- Table 48. Europe Electronic Spirit Level Revenue Market Share by Country (2019-2024)
- Table 49. Europe Electronic Spirit Level Sales by Type (2019-2024) & (K Units)
- Table 50. Europe Electronic Spirit Level Sales by Application (2019-2024) & (K Units)
- Table 51. Middle East & Africa Electronic Spirit Level Sales by Country (2019-2024) & (K Units)
- Table 52. Middle East & Africa Electronic Spirit Level Sales Market Share by Country (2019-2024)
- Table 53. Middle East & Africa Electronic Spirit Level Revenue by Country (2019-2024) & (\$ Millions)



- Table 54. Middle East & Africa Electronic Spirit Level Revenue Market Share by Country (2019-2024)
- Table 55. Middle East & Africa Electronic Spirit Level Sales by Type (2019-2024) & (K Units)
- Table 56. Middle East & Africa Electronic Spirit Level Sales by Application (2019-2024) & (K Units)
- Table 57. Key Market Drivers & Growth Opportunities of Electronic Spirit Level
- Table 58. Key Market Challenges & Risks of Electronic Spirit Level
- Table 59. Key Industry Trends of Electronic Spirit Level
- Table 60. Electronic Spirit Level Raw Material
- Table 61. Key Suppliers of Raw Materials
- Table 62. Electronic Spirit Level Distributors List
- Table 63. Electronic Spirit Level Customer List
- Table 64. Global Electronic Spirit Level Sales Forecast by Region (2025-2030) & (K Units)
- Table 65. Global Electronic Spirit Level Revenue Forecast by Region (2025-2030) & (\$ millions)
- Table 66. Americas Electronic Spirit Level Sales Forecast by Country (2025-2030) & (K Units)
- Table 67. Americas Electronic Spirit Level Revenue Forecast by Country (2025-2030) & (\$ millions)
- Table 68. APAC Electronic Spirit Level Sales Forecast by Region (2025-2030) & (K Units)
- Table 69. APAC Electronic Spirit Level Revenue Forecast by Region (2025-2030) & (\$ millions)
- Table 70. Europe Electronic Spirit Level Sales Forecast by Country (2025-2030) & (K Units)
- Table 71. Europe Electronic Spirit Level Revenue Forecast by Country (2025-2030) & (\$ millions)
- Table 72. Middle East & Africa Electronic Spirit Level Sales Forecast by Country (2025-2030) & (K Units)
- Table 73. Middle East & Africa Electronic Spirit Level Revenue Forecast by Country (2025-2030) & (\$ millions)
- Table 74. Global Electronic Spirit Level Sales Forecast by Type (2025-2030) & (K Units)
- Table 75. Global Electronic Spirit Level Revenue Forecast by Type (2025-2030) & (\$ Millions)
- Table 76. Global Electronic Spirit Level Sales Forecast by Application (2025-2030) & (K Units)
- Table 77. Global Electronic Spirit Level Revenue Forecast by Application (2025-2030) &



(\$ Millions)

Table 78. EPRECT Basic Information, Electronic Spirit Level Manufacturing Base, Sales Area and Its Competitors

Table 79. EPRECT Electronic Spirit Level Product Portfolios and Specifications

Table 80. EPRECT Electronic Spirit Level Sales (K Units), Revenue (\$ Million), Price (US\$/Unit) and Gross Margin (2019-2024)

Table 81. EPRECT Main Business

Table 82. EPRECT Latest Developments

Table 83. STANLEY Basic Information, Electronic Spirit Level Manufacturing Base,

Sales Area and Its Competitors

Table 84. STANLEY Electronic Spirit Level Product Portfolios and Specifications

Table 85. STANLEY Electronic Spirit Level Sales (K Units), Revenue (\$ Million), Price (US\$/Unit) and Gross Margin (2019-2024)

Table 86. STANLEY Main Business

Table 87. STANLEY Latest Developments

Table 88. Stabila Basic Information, Electronic Spirit Level Manufacturing Base, Sales Area and Its Competitors

Table 89. Stabila Electronic Spirit Level Product Portfolios and Specifications

Table 90. Stabila Electronic Spirit Level Sales (K Units), Revenue (\$ Million), Price (US\$/Unit) and Gross Margin (2019-2024)

Table 91. Stabila Main Business

Table 92. Stabila Latest Developments

Table 93. Milwaukee Basic Information, Electronic Spirit Level Manufacturing Base,

Sales Area and Its Competitors

Table 94. Milwaukee Electronic Spirit Level Product Portfolios and Specifications

Table 95. Milwaukee Electronic Spirit Level Sales (K Units), Revenue (\$ Million), Price (US\$/Unit) and Gross Margin (2019-2024)

Table 96. Milwaukee Main Business

Table 97. Milwaukee Latest Developments

Table 98. Bosch Basic Information, Electronic Spirit Level Manufacturing Base, Sales Area and Its Competitors

Table 99. Bosch Electronic Spirit Level Product Portfolios and Specifications

Table 100. Bosch Electronic Spirit Level Sales (K Units), Revenue (\$ Million), Price (US\$/Unit) and Gross Margin (2019-2024)

Table 101. Bosch Main Business

Table 102. Bosch Latest Developments

Table 103. Ningbo Great Wall Basic Information, Electronic Spirit Level Manufacturing

Base, Sales Area and Its Competitors

Table 104. Ningbo Great Wall Electronic Spirit Level Product Portfolios and



Specifications

Table 105. Ningbo Great Wall Electronic Spirit Level Sales (K Units), Revenue (\$

Million), Price (US\$/Unit) and Gross Margin (2019-2024)

Table 106. Ningbo Great Wall Main Business

Table 107. Ningbo Great Wall Latest Developments

Table 108. HULTAFORS Group Basic Information, Electronic Spirit Level Manufacturing

Base, Sales Area and Its Competitors

Table 109. HULTAFORS Group Electronic Spirit Level Product Portfolios and Specifications

Table 110. HULTAFORS Group Electronic Spirit Level Sales (K Units), Revenue (\$

Million), Price (US\$/Unit) and Gross Margin (2019-2024)

Table 111. HULTAFORS Group Main Business

Table 112. HULTAFORS Group Latest Developments

Table 113. Kapro Basic Information, Electronic Spirit Level Manufacturing Base, Sales Area and Its Competitors

Table 114. Kapro Electronic Spirit Level Product Portfolios and Specifications

Table 115. Kapro Electronic Spirit Level Sales (K Units), Revenue (\$ Million), Price

(US\$/Unit) and Gross Margin (2019-2024)

Table 116. Kapro Main Business

Table 117. Kapro Latest Developments

Table 118. SOLA-Messwerkzeuge GmbH Basic Information, Electronic Spirit Level

Manufacturing Base, Sales Area and Its Competitors

Table 119. SOLA-Messwerkzeuge GmbH Electronic Spirit Level Product Portfolios and Specifications

Table 120. SOLA-Messwerkzeuge GmbH Electronic Spirit Level Sales (K Units),

Revenue (\$ Million), Price (US\$/Unit) and Gross Margin (2019-2024)

Table 121. SOLA-Messwerkzeuge GmbH Main Business

Table 122. SOLA-Messwerkzeuge GmbH Latest Developments

Table 123. Land Basic Information, Electronic Spirit Level Manufacturing Base, Sales Area and Its Competitors

Table 124. Land Electronic Spirit Level Product Portfolios and Specifications

Table 125. Land Electronic Spirit Level Sales (K Units), Revenue (\$ Million), Price

(US\$/Unit) and Gross Margin (2019-2024)

Table 126. Land Main Business

Table 127. Land Latest Developments

Table 128. GreatStar Basic Information, Electronic Spirit Level Manufacturing Base,

Sales Area and Its Competitors

Table 129. GreatStar Electronic Spirit Level Product Portfolios and Specifications

Table 130. GreatStar Electronic Spirit Level Sales (K Units), Revenue (\$ Million), Price



(US\$/Unit) and Gross Margin (2019-2024)

Table 131. GreatStar Main Business

Table 132. GreatStar Latest Developments

Table 133. TOVARNA MERIL KOVINE Basic Information, Electronic Spirit Level

Manufacturing Base, Sales Area and Its Competitors

Table 134. TOVARNA MERIL KOVINE Electronic Spirit Level Product Portfolios and Specifications

Table 135. TOVARNA MERIL KOVINE Electronic Spirit Level Sales (K Units), Revenue

(\$ Million), Price (US\$/Unit) and Gross Margin (2019-2024)

Table 136. TOVARNA MERIL KOVINE Main Business

Table 137. TOVARNA MERIL KOVINE Latest Developments

Table 138. Tajima Basic Information, Electronic Spirit Level Manufacturing Base, Sales Area and Its Competitors

Table 139. Tajima Electronic Spirit Level Product Portfolios and Specifications

Table 140. Tajima Electronic Spirit Level Sales (K Units), Revenue (\$ Million), Price (US\$/Unit) and Gross Margin (2019-2024)

Table 141. Tajima Main Business

Table 142. Tajima Latest Developments

Table 143. Bahco Basic Information, Electronic Spirit Level Manufacturing Base, Sales Area and Its Competitors

Table 144. Bahco Electronic Spirit Level Product Portfolios and Specifications

Table 145. Bahco Electronic Spirit Level Sales (K Units), Revenue (\$ Million), Price

(US\$/Unit) and Gross Margin (2019-2024)

Table 146. Bahco Main Business

Table 147. Bahco Latest Developments

Table 148. KOD Basic Information, Electronic Spirit Level Manufacturing Base, Sales Area and Its Competitors

Table 149. KOD Electronic Spirit Level Product Portfolios and Specifications

Table 150. KOD Electronic Spirit Level Sales (K Units), Revenue (\$ Million), Price

(US\$/Unit) and Gross Margin (2019-2024)

Table 151. KOD Main Business

Table 152. KOD Latest Developments

Table 153. BMI Messzeuge Basic Information, Electronic Spirit Level Manufacturing

Base, Sales Area and Its Competitors

Table 154. BMI Messzeuge Electronic Spirit Level Product Portfolios and Specifications

Table 155. BMI Messzeuge Electronic Spirit Level Sales (K Units), Revenue (\$ Million),

Price (US\$/Unit) and Gross Margin (2019-2024)

Table 156. BMI Messzeuge Main Business

Table 157. BMI Messzeuge Latest Developments



Table 158. Deli Tools Basic Information, Electronic Spirit Level Manufacturing Base, Sales Area and Its Competitors

Table 159. Deli Tools Electronic Spirit Level Product Portfolios and Specifications

Table 160. Deli Tools Electronic Spirit Level Sales (K Units), Revenue (\$ Million), Price

(US\$/Unit) and Gross Margin (2019-2024)

Table 161. Deli Tools Main Business

Table 162. Deli Tools Latest Developments



List Of Figures

LIST OF FIGURES

- Figure 1. Picture of Electronic Spirit Level
- Figure 2. Electronic Spirit Level Report Years Considered
- Figure 3. Research Objectives
- Figure 4. Research Methodology
- Figure 5. Research Process and Data Source
- Figure 6. Global Electronic Spirit Level Sales Growth Rate 2019-2030 (K Units)
- Figure 7. Global Electronic Spirit Level Revenue Growth Rate 2019-2030 (\$ Millions)
- Figure 8. Electronic Spirit Level Sales by Region (2019, 2023 & 2030) & (\$ Millions)
- Figure 9. Product Picture of Aluminium Type
- Figure 10. Product Picture of Plastic Type
- Figure 11. Global Electronic Spirit Level Sales Market Share by Type in 2023
- Figure 12. Global Electronic Spirit Level Revenue Market Share by Type (2019-2024)
- Figure 13. Electronic Spirit Level Consumed in Construction & Renovation
- Figure 14. Global Electronic Spirit Level Market: Construction & Renovation (2019-2024) & (K Units)
- Figure 15. Electronic Spirit Level Consumed in Metal & Wood Processing
- Figure 16. Global Electronic Spirit Level Market: Metal & Wood Processing (2019-2024) & (K Units)
- Figure 17. Electronic Spirit Level Consumed in Others
- Figure 18. Global Electronic Spirit Level Market: Others (2019-2024) & (K Units)
- Figure 19. Global Electronic Spirit Level Sales Market Share by Application (2023)
- Figure 20. Global Electronic Spirit Level Revenue Market Share by Application in 2023
- Figure 21. Electronic Spirit Level Sales Market by Company in 2023 (K Units)
- Figure 22. Global Electronic Spirit Level Sales Market Share by Company in 2023
- Figure 23. Electronic Spirit Level Revenue Market by Company in 2023 (\$ Million)
- Figure 24. Global Electronic Spirit Level Revenue Market Share by Company in 2023
- Figure 25. Global Electronic Spirit Level Sales Market Share by Geographic Region (2019-2024)
- Figure 26. Global Electronic Spirit Level Revenue Market Share by Geographic Region in 2023
- Figure 27. Americas Electronic Spirit Level Sales 2019-2024 (K Units)
- Figure 28. Americas Electronic Spirit Level Revenue 2019-2024 (\$ Millions)
- Figure 29. APAC Electronic Spirit Level Sales 2019-2024 (K Units)
- Figure 30. APAC Electronic Spirit Level Revenue 2019-2024 (\$ Millions)
- Figure 31. Europe Electronic Spirit Level Sales 2019-2024 (K Units)



- Figure 32. Europe Electronic Spirit Level Revenue 2019-2024 (\$ Millions)
- Figure 33. Middle East & Africa Electronic Spirit Level Sales 2019-2024 (K Units)
- Figure 34. Middle East & Africa Electronic Spirit Level Revenue 2019-2024 (\$ Millions)
- Figure 35. Americas Electronic Spirit Level Sales Market Share by Country in 2023
- Figure 36. Americas Electronic Spirit Level Revenue Market Share by Country in 2023
- Figure 37. Americas Electronic Spirit Level Sales Market Share by Type (2019-2024)
- Figure 38. Americas Electronic Spirit Level Sales Market Share by Application (2019-2024)
- Figure 39. United States Electronic Spirit Level Revenue Growth 2019-2024 (\$ Millions)
- Figure 40. Canada Electronic Spirit Level Revenue Growth 2019-2024 (\$ Millions)
- Figure 41. Mexico Electronic Spirit Level Revenue Growth 2019-2024 (\$ Millions)
- Figure 42. Brazil Electronic Spirit Level Revenue Growth 2019-2024 (\$ Millions)
- Figure 43. APAC Electronic Spirit Level Sales Market Share by Region in 2023
- Figure 44. APAC Electronic Spirit Level Revenue Market Share by Regions in 2023
- Figure 45. APAC Electronic Spirit Level Sales Market Share by Type (2019-2024)
- Figure 46. APAC Electronic Spirit Level Sales Market Share by Application (2019-2024)
- Figure 47. China Electronic Spirit Level Revenue Growth 2019-2024 (\$ Millions)
- Figure 48. Japan Electronic Spirit Level Revenue Growth 2019-2024 (\$ Millions)
- Figure 49. South Korea Electronic Spirit Level Revenue Growth 2019-2024 (\$ Millions)
- Figure 50. Southeast Asia Electronic Spirit Level Revenue Growth 2019-2024 (\$ Millions)
- Figure 51. India Electronic Spirit Level Revenue Growth 2019-2024 (\$ Millions)
- Figure 52. Australia Electronic Spirit Level Revenue Growth 2019-2024 (\$ Millions)
- Figure 53. China Taiwan Electronic Spirit Level Revenue Growth 2019-2024 (\$ Millions)
- Figure 54. Europe Electronic Spirit Level Sales Market Share by Country in 2023
- Figure 55. Europe Electronic Spirit Level Revenue Market Share by Country in 2023
- Figure 56. Europe Electronic Spirit Level Sales Market Share by Type (2019-2024)
- Figure 57. Europe Electronic Spirit Level Sales Market Share by Application (2019-2024)
- Figure 58. Germany Electronic Spirit Level Revenue Growth 2019-2024 (\$ Millions)
- Figure 59. France Electronic Spirit Level Revenue Growth 2019-2024 (\$ Millions)
- Figure 60. UK Electronic Spirit Level Revenue Growth 2019-2024 (\$ Millions)
- Figure 61. Italy Electronic Spirit Level Revenue Growth 2019-2024 (\$ Millions)
- Figure 62. Russia Electronic Spirit Level Revenue Growth 2019-2024 (\$ Millions)
- Figure 63. Middle East & Africa Electronic Spirit Level Sales Market Share by Country in 2023
- Figure 64. Middle East & Africa Electronic Spirit Level Revenue Market Share by Country in 2023
- Figure 65. Middle East & Africa Electronic Spirit Level Sales Market Share by Type



(2019-2024)

Figure 66. Middle East & Africa Electronic Spirit Level Sales Market Share by Application (2019-2024)

Figure 67. Egypt Electronic Spirit Level Revenue Growth 2019-2024 (\$ Millions)

Figure 68. South Africa Electronic Spirit Level Revenue Growth 2019-2024 (\$ Millions)

Figure 69. Israel Electronic Spirit Level Revenue Growth 2019-2024 (\$ Millions)

Figure 70. Turkey Electronic Spirit Level Revenue Growth 2019-2024 (\$ Millions)

Figure 71. GCC Country Electronic Spirit Level Revenue Growth 2019-2024 (\$ Millions)

Figure 72. Manufacturing Cost Structure Analysis of Electronic Spirit Level in 2023

Figure 73. Manufacturing Process Analysis of Electronic Spirit Level

Figure 74. Industry Chain Structure of Electronic Spirit Level

Figure 75. Channels of Distribution

Figure 76. Global Electronic Spirit Level Sales Market Forecast by Region (2025-2030)

Figure 77. Global Electronic Spirit Level Revenue Market Share Forecast by Region (2025-2030)

Figure 78. Global Electronic Spirit Level Sales Market Share Forecast by Type (2025-2030)

Figure 79. Global Electronic Spirit Level Revenue Market Share Forecast by Type (2025-2030)

Figure 80. Global Electronic Spirit Level Sales Market Share Forecast by Application (2025-2030)

Figure 81. Global Electronic Spirit Level Revenue Market Share Forecast by Application (2025-2030)



I would like to order

Product name: Global Electronic Spirit Level Market Growth 2024-2030 Product link: https://marketpublishers.com/r/GD879F71C329EN.html

Price: US\$ 3,660.00 (Single User License / Electronic Delivery)

If you want to order Corporate License or Hard Copy, please, contact our Customer

Service:

info@marketpublishers.com

Payment

To pay by Credit Card (Visa, MasterCard, American Express, PayPal), please, click button on product page https://marketpublishers.com/r/GD879F71C329EN.html

To pay by Wire Transfer, please, fill in your contact details in the form below:

First name:	
Last name:	
Email:	
Company:	
Address:	
City:	
Zip code:	
Country:	
Tel:	
Fax:	
Your message:	
	**All fields are required
	Custumer signature

Please, note that by ordering from marketpublishers.com you are agreeing to our Terms & Conditions at https://marketpublishers.com/docs/terms.html

To place an order via fax simply print this form, fill in the information below and fax the completed form to +44 20 7900 3970