

# Global Electronic Musical Instrument Amplifier Market Growth 2024-2030

https://marketpublishers.com/r/GCE0930EDE6CEN.html

Date: July 2024

Pages: 135

Price: US\$ 3,660.00 (Single User License)

ID: GCE0930EDE6CEN

#### **Abstracts**

The report requires updating with new data and is sent in 48 hours after order is placed.

An electronic musical instrument amplifier is an electronic device that converts the often barely audible or purely electronic signal of a musical instrument into a larger electronic signal to feed to a loudspeaker. An instrument amplifier is used with musical instruments such as an electric guitar, an electric bass, electric organ, synthesizers and drum machine to convert the signal from the pickup (with guitars and other string instruments and some keyboards) or other sound source (e.g, a synthesizer's signal) into an electronic signal that has enough power, due to being routed through a power amplifier, capable of driving one or more loudspeaker that can be heard by the performers and audience.

The global Electronic Musical Instrument Amplifier market size is projected to grow from US\$ million in 2024 to US\$ million in 2030; it is expected to grow at a CAGR of %from 2024 to 2030.

LP Information, Inc. (LPI) 'newest research report, the "Electronic Musical Instrument Amplifier Industry Forecast" looks at past sales and reviews total world Electronic Musical Instrument Amplifier sales in 2023, providing a comprehensive analysis by region and market sector of projected Electronic Musical Instrument Amplifier sales for 2024 through 2030. With Electronic Musical Instrument Amplifier sales broken down by region, market sector and sub-sector, this report provides a detailed analysis in US\$ millions of the world Electronic Musical Instrument Amplifier industry.

This Insight Report provides a comprehensive analysis of the global Electronic Musical Instrument Amplifier landscape and highlights key trends related to product



segmentation, company formation, revenue, and market share, latest development, and M&A activity. This report also analyzes the strategies of leading global companies with a focus on Electronic Musical Instrument Amplifier portfolios and capabilities, market entry strategies, market positions, and geographic footprints, to better understand these firms' unique position in an accelerating global Electronic Musical Instrument Amplifier market.

This Insight Report evaluates the key market trends, drivers, and affecting factors shaping the global outlook for Electronic Musical Instrument Amplifier and breaks down the forecast by Type, by Application, geography, and market size to highlight emerging pockets of opportunity. With a transparent methodology based on hundreds of bottom-up qualitative and quantitative market inputs, this study forecast offers a highly nuanced view of the current state and future trajectory in the global Electronic Musical Instrument Amplifier.

United States market for Electronic Musical Instrument Amplifier is estimated to increase from US\$ million in 2023 to US\$ million by 2030, at a CAGR of % from 2024 through 2030.

China market for Electronic Musical Instrument Amplifier is estimated to increase from US\$ million in 2023 to US\$ million by 2030, at a CAGR of % from 2024 through 2030.

Europe market for Electronic Musical Instrument Amplifier is estimated to increase from US\$ million in 2023 to US\$ million by 2030, at a CAGR of % from 2024 through 2030.

Global key Electronic Musical Instrument Amplifier players cover Yamaha(Ampeg), Roland, Marshall, Blackstar, Behringer, etc. In terms of revenue, the global two largest companies occupied for a share nearly

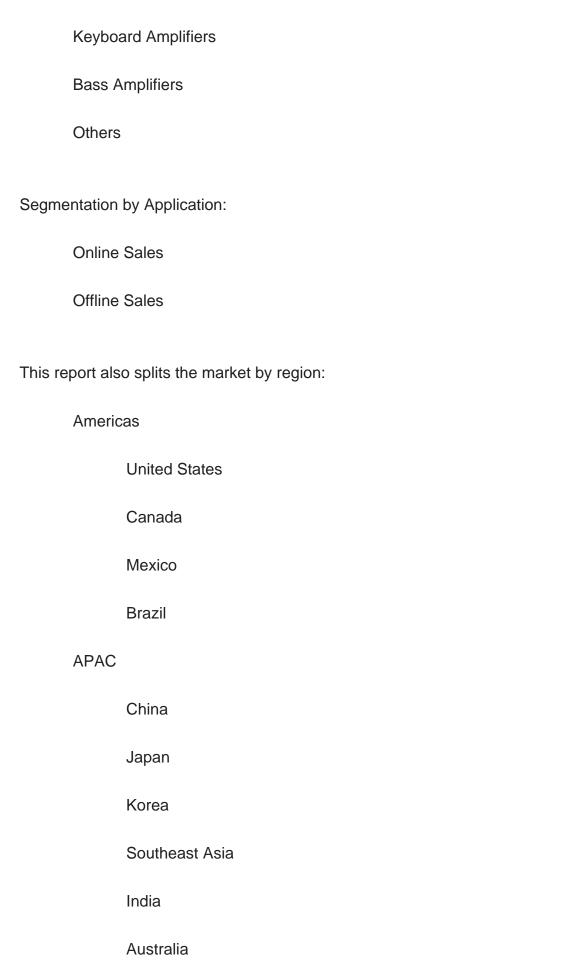
% in 2023.

This report presents a comprehensive overview, market shares, and growth opportunities of Electronic Musical Instrument Amplifier market by product type, application, key manufacturers and key regions and countries.

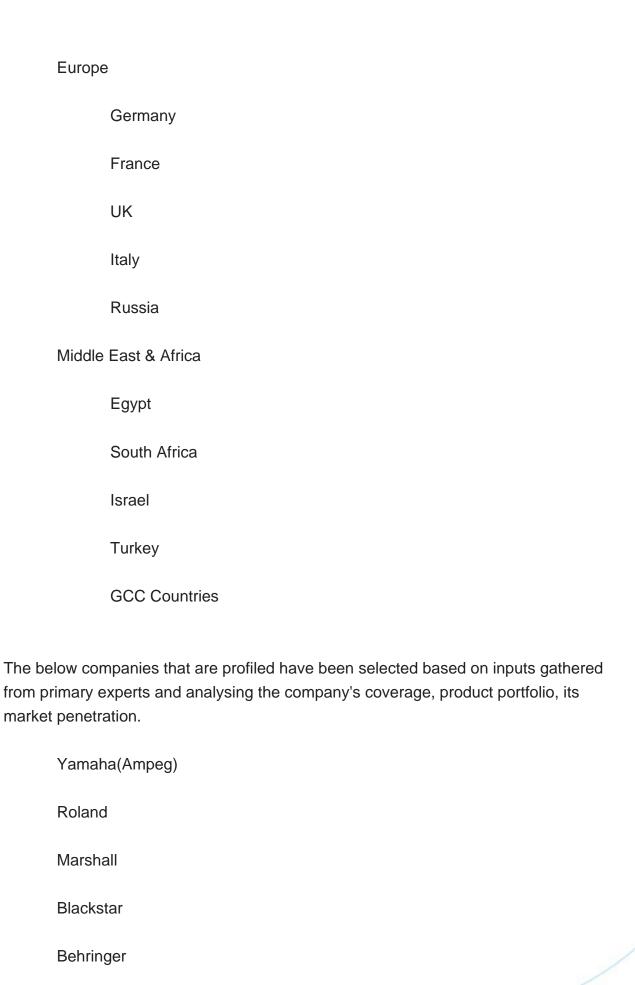
Segmentation by Type:

**Guitar Amplifiers** 

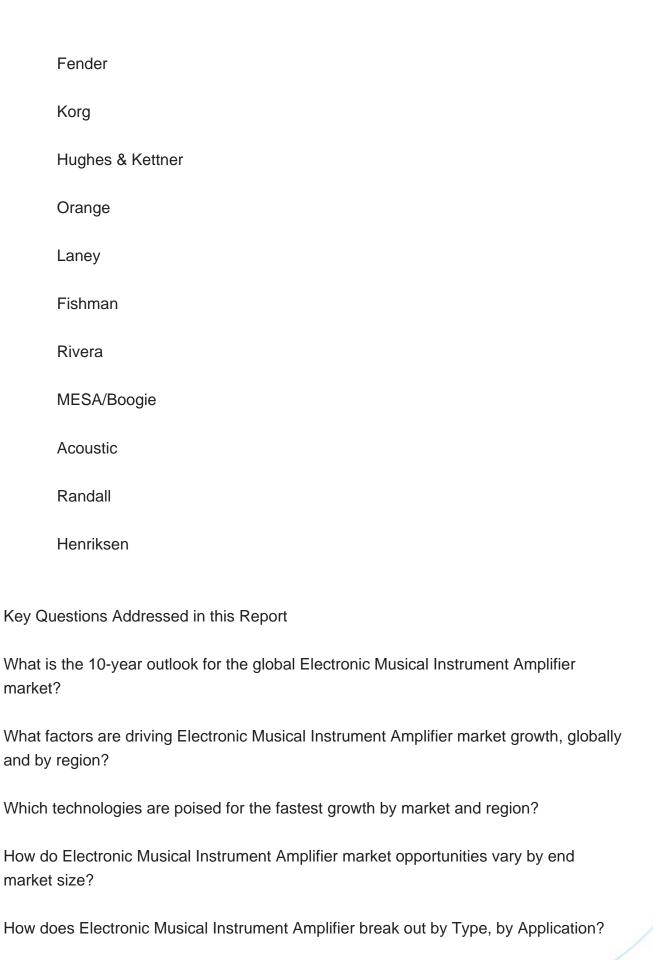














#### **Contents**

#### 1 SCOPE OF THE REPORT

- 1.1 Market Introduction
- 1.2 Years Considered
- 1.3 Research Objectives
- 1.4 Market Research Methodology
- 1.5 Research Process and Data Source
- 1.6 Economic Indicators
- 1.7 Currency Considered
- 1.8 Market Estimation Caveats

#### **2 EXECUTIVE SUMMARY**

- 2.1 World Market Overview
  - 2.1.1 Global Electronic Musical Instrument Amplifier Annual Sales 2019-2030
- 2.1.2 World Current & Future Analysis for Electronic Musical Instrument Amplifier by Geographic Region, 2019, 2023 & 2030
- 2.1.3 World Current & Future Analysis for Electronic Musical Instrument Amplifier by Country/Region, 2019, 2023 & 2030
- 2.2 Electronic Musical Instrument Amplifier Segment by Type
  - 2.2.1 Guitar Amplifiers
  - 2.2.2 Keyboard Amplifiers
  - 2.2.3 Bass Amplifiers
  - 2.2.4 Others
- 2.3 Electronic Musical Instrument Amplifier Sales by Type
- 2.3.1 Global Electronic Musical Instrument Amplifier Sales Market Share by Type (2019-2024)
- 2.3.2 Global Electronic Musical Instrument Amplifier Revenue and Market Share by Type (2019-2024)
  - 2.3.3 Global Electronic Musical Instrument Amplifier Sale Price by Type (2019-2024)
- 2.4 Electronic Musical Instrument Amplifier Segment by Application
  - 2.4.1 Online Sales
  - 2.4.2 Offline Sales
- 2.5 Electronic Musical Instrument Amplifier Sales by Application
- 2.5.1 Global Electronic Musical Instrument Amplifier Sale Market Share by Application (2019-2024)
- 2.5.2 Global Electronic Musical Instrument Amplifier Revenue and Market Share by



Application (2019-2024)

2.5.3 Global Electronic Musical Instrument Amplifier Sale Price by Application (2019-2024)

#### **3 GLOBAL BY COMPANY**

- 3.1 Global Electronic Musical Instrument Amplifier Breakdown Data by Company
- 3.1.1 Global Electronic Musical Instrument Amplifier Annual Sales by Company (2019-2024)
- 3.1.2 Global Electronic Musical Instrument Amplifier Sales Market Share by Company (2019-2024)
- 3.2 Global Electronic Musical Instrument Amplifier Annual Revenue by Company (2019-2024)
- 3.2.1 Global Electronic Musical Instrument Amplifier Revenue by Company (2019-2024)
- 3.2.2 Global Electronic Musical Instrument Amplifier Revenue Market Share by Company (2019-2024)
- 3.3 Global Electronic Musical Instrument Amplifier Sale Price by Company
- 3.4 Key Manufacturers Electronic Musical Instrument Amplifier Producing Area Distribution, Sales Area, Product Type
- 3.4.1 Key Manufacturers Electronic Musical Instrument Amplifier Product Location Distribution
- 3.4.2 Players Electronic Musical Instrument Amplifier Products Offered
- 3.5 Market Concentration Rate Analysis
  - 3.5.1 Competition Landscape Analysis
  - 3.5.2 Concentration Ratio (CR3, CR5 and CR10) & (2019-2024)
- 3.6 New Products and Potential Entrants
- 3.7 Market M&A Activity & Strategy

# 4 WORLD HISTORIC REVIEW FOR ELECTRONIC MUSICAL INSTRUMENT AMPLIFIER BY GEOGRAPHIC REGION

- 4.1 World Historic Electronic Musical Instrument Amplifier Market Size by Geographic Region (2019-2024)
- 4.1.1 Global Electronic Musical Instrument Amplifier Annual Sales by Geographic Region (2019-2024)
- 4.1.2 Global Electronic Musical Instrument Amplifier Annual Revenue by Geographic Region (2019-2024)
- 4.2 World Historic Electronic Musical Instrument Amplifier Market Size by



#### Country/Region (2019-2024)

- 4.2.1 Global Electronic Musical Instrument Amplifier Annual Sales by Country/Region (2019-2024)
- 4.2.2 Global Electronic Musical Instrument Amplifier Annual Revenue by Country/Region (2019-2024)
- 4.3 Americas Electronic Musical Instrument Amplifier Sales Growth
- 4.4 APAC Electronic Musical Instrument Amplifier Sales Growth
- 4.5 Europe Electronic Musical Instrument Amplifier Sales Growth
- 4.6 Middle East & Africa Electronic Musical Instrument Amplifier Sales Growth

#### **5 AMERICAS**

- 5.1 Americas Electronic Musical Instrument Amplifier Sales by Country
- 5.1.1 Americas Electronic Musical Instrument Amplifier Sales by Country (2019-2024)
- 5.1.2 Americas Electronic Musical Instrument Amplifier Revenue by Country (2019-2024)
- 5.2 Americas Electronic Musical Instrument Amplifier Sales by Type (2019-2024)
- 5.3 Americas Electronic Musical Instrument Amplifier Sales by Application (2019-2024)
- 5.4 United States
- 5.5 Canada
- 5.6 Mexico
- 5.7 Brazil

#### 6 APAC

- 6.1 APAC Electronic Musical Instrument Amplifier Sales by Region
  - 6.1.1 APAC Electronic Musical Instrument Amplifier Sales by Region (2019-2024)
- 6.1.2 APAC Electronic Musical Instrument Amplifier Revenue by Region (2019-2024)
- 6.2 APAC Electronic Musical Instrument Amplifier Sales by Type (2019-2024)
- 6.3 APAC Electronic Musical Instrument Amplifier Sales by Application (2019-2024)
- 6.4 China
- 6.5 Japan
- 6.6 South Korea
- 6.7 Southeast Asia
- 6.8 India
- 6.9 Australia
- 6.10 China Taiwan

#### **7 EUROPE**



- 7.1 Europe Electronic Musical Instrument Amplifier by Country
  - 7.1.1 Europe Electronic Musical Instrument Amplifier Sales by Country (2019-2024)
  - 7.1.2 Europe Electronic Musical Instrument Amplifier Revenue by Country (2019-2024)
- 7.2 Europe Electronic Musical Instrument Amplifier Sales by Type (2019-2024)
- 7.3 Europe Electronic Musical Instrument Amplifier Sales by Application (2019-2024)
- 7.4 Germany
- 7.5 France
- 7.6 UK
- 7.7 Italy
- 7.8 Russia

#### **8 MIDDLE EAST & AFRICA**

- 8.1 Middle East & Africa Electronic Musical Instrument Amplifier by Country
- 8.1.1 Middle East & Africa Electronic Musical Instrument Amplifier Sales by Country (2019-2024)
- 8.1.2 Middle East & Africa Electronic Musical Instrument Amplifier Revenue by Country (2019-2024)
- 8.2 Middle East & Africa Electronic Musical Instrument Amplifier Sales by Type (2019-2024)
- 8.3 Middle East & Africa Electronic Musical Instrument Amplifier Sales by Application (2019-2024)
- 8.4 Egypt
- 8.5 South Africa
- 8.6 Israel
- 8.7 Turkey
- 8.8 GCC Countries

#### 9 MARKET DRIVERS, CHALLENGES AND TRENDS

- 9.1 Market Drivers & Growth Opportunities
- 9.2 Market Challenges & Risks
- 9.3 Industry Trends

#### 10 MANUFACTURING COST STRUCTURE ANALYSIS

- 10.1 Raw Material and Suppliers
- 10.2 Manufacturing Cost Structure Analysis of Electronic Musical Instrument Amplifier



- 10.3 Manufacturing Process Analysis of Electronic Musical Instrument Amplifier
- 10.4 Industry Chain Structure of Electronic Musical Instrument Amplifier

#### 11 MARKETING, DISTRIBUTORS AND CUSTOMER

- 11.1 Sales Channel
  - 11.1.1 Direct Channels
  - 11.1.2 Indirect Channels
- 11.2 Electronic Musical Instrument Amplifier Distributors
- 11.3 Electronic Musical Instrument Amplifier Customer

# 12 WORLD FORECAST REVIEW FOR ELECTRONIC MUSICAL INSTRUMENT AMPLIFIER BY GEOGRAPHIC REGION

- 12.1 Global Electronic Musical Instrument Amplifier Market Size Forecast by Region
- 12.1.1 Global Electronic Musical Instrument Amplifier Forecast by Region (2025-2030)
- 12.1.2 Global Electronic Musical Instrument Amplifier Annual Revenue Forecast by Region (2025-2030)
- 12.2 Americas Forecast by Country (2025-2030)
- 12.3 APAC Forecast by Region (2025-2030)
- 12.4 Europe Forecast by Country (2025-2030)
- 12.5 Middle East & Africa Forecast by Country (2025-2030)
- 12.6 Global Electronic Musical Instrument Amplifier Forecast by Type (2025-2030)
- 12.7 Global Electronic Musical Instrument Amplifier Forecast by Application (2025-2030)

#### 13 KEY PLAYERS ANALYSIS

- 13.1 Yamaha(Ampeg)
  - 13.1.1 Yamaha(Ampeg) Company Information
- 13.1.2 Yamaha(Ampeg) Electronic Musical Instrument Amplifier Product Portfolios and Specifications
- 13.1.3 Yamaha(Ampeg) Electronic Musical Instrument Amplifier Sales, Revenue, Price and Gross Margin (2019-2024)
  - 13.1.4 Yamaha(Ampeg) Main Business Overview
  - 13.1.5 Yamaha(Ampeg) Latest Developments
- 13.2 Roland
  - 13.2.1 Roland Company Information
- 13.2.2 Roland Electronic Musical Instrument Amplifier Product Portfolios and



#### **Specifications**

- 13.2.3 Roland Electronic Musical Instrument Amplifier Sales, Revenue, Price and Gross Margin (2019-2024)
  - 13.2.4 Roland Main Business Overview
  - 13.2.5 Roland Latest Developments
- 13.3 Marshall
  - 13.3.1 Marshall Company Information
- 13.3.2 Marshall Electronic Musical Instrument Amplifier Product Portfolios and Specifications
- 13.3.3 Marshall Electronic Musical Instrument Amplifier Sales, Revenue, Price and Gross Margin (2019-2024)
  - 13.3.4 Marshall Main Business Overview
  - 13.3.5 Marshall Latest Developments
- 13.4 Blackstar
  - 13.4.1 Blackstar Company Information
- 13.4.2 Blackstar Electronic Musical Instrument Amplifier Product Portfolios and Specifications
- 13.4.3 Blackstar Electronic Musical Instrument Amplifier Sales, Revenue, Price and Gross Margin (2019-2024)
  - 13.4.4 Blackstar Main Business Overview
  - 13.4.5 Blackstar Latest Developments
- 13.5 Behringer
  - 13.5.1 Behringer Company Information
- 13.5.2 Behringer Electronic Musical Instrument Amplifier Product Portfolios and Specifications
- 13.5.3 Behringer Electronic Musical Instrument Amplifier Sales, Revenue, Price and Gross Margin (2019-2024)
  - 13.5.4 Behringer Main Business Overview
  - 13.5.5 Behringer Latest Developments
- 13.6 Fender
  - 13.6.1 Fender Company Information
- 13.6.2 Fender Electronic Musical Instrument Amplifier Product Portfolios and Specifications
- 13.6.3 Fender Electronic Musical Instrument Amplifier Sales, Revenue, Price and Gross Margin (2019-2024)
  - 13.6.4 Fender Main Business Overview
  - 13.6.5 Fender Latest Developments
- 13.7 Korg
- 13.7.1 Korg Company Information



- 13.7.2 Korg Electronic Musical Instrument Amplifier Product Portfolios and Specifications
- 13.7.3 Korg Electronic Musical Instrument Amplifier Sales, Revenue, Price and Gross Margin (2019-2024)
  - 13.7.4 Korg Main Business Overview
  - 13.7.5 Korg Latest Developments
- 13.8 Hughes & Kettner
  - 13.8.1 Hughes & Kettner Company Information
- 13.8.2 Hughes & Kettner Electronic Musical Instrument Amplifier Product Portfolios and Specifications
- 13.8.3 Hughes & Kettner Electronic Musical Instrument Amplifier Sales, Revenue, Price and Gross Margin (2019-2024)
  - 13.8.4 Hughes & Kettner Main Business Overview
  - 13.8.5 Hughes & Kettner Latest Developments
- 13.9 Orange
  - 13.9.1 Orange Company Information
- 13.9.2 Orange Electronic Musical Instrument Amplifier Product Portfolios and Specifications
- 13.9.3 Orange Electronic Musical Instrument Amplifier Sales, Revenue, Price and Gross Margin (2019-2024)
  - 13.9.4 Orange Main Business Overview
  - 13.9.5 Orange Latest Developments
- 13.10 Laney
  - 13.10.1 Laney Company Information
- 13.10.2 Laney Electronic Musical Instrument Amplifier Product Portfolios and Specifications
- 13.10.3 Laney Electronic Musical Instrument Amplifier Sales, Revenue, Price and Gross Margin (2019-2024)
  - 13.10.4 Laney Main Business Overview
  - 13.10.5 Laney Latest Developments
- 13.11 Fishman
  - 13.11.1 Fishman Company Information
- 13.11.2 Fishman Electronic Musical Instrument Amplifier Product Portfolios and Specifications
- 13.11.3 Fishman Electronic Musical Instrument Amplifier Sales, Revenue, Price and Gross Margin (2019-2024)
  - 13.11.4 Fishman Main Business Overview
  - 13.11.5 Fishman Latest Developments
- 13.12 Rivera



- 13.12.1 Rivera Company Information
- 13.12.2 Rivera Electronic Musical Instrument Amplifier Product Portfolios and Specifications
- 13.12.3 Rivera Electronic Musical Instrument Amplifier Sales, Revenue, Price and Gross Margin (2019-2024)
  - 13.12.4 Rivera Main Business Overview
  - 13.12.5 Rivera Latest Developments
- 13.13 MESA/Boogie
  - 13.13.1 MESA/Boogie Company Information
- 13.13.2 MESA/Boogie Electronic Musical Instrument Amplifier Product Portfolios and Specifications
- 13.13.3 MESA/Boogie Electronic Musical Instrument Amplifier Sales, Revenue, Price and Gross Margin (2019-2024)
  - 13.13.4 MESA/Boogie Main Business Overview
  - 13.13.5 MESA/Boogie Latest Developments
- 13.14 Acoustic
  - 13.14.1 Acoustic Company Information
- 13.14.2 Acoustic Electronic Musical Instrument Amplifier Product Portfolios and Specifications
- 13.14.3 Acoustic Electronic Musical Instrument Amplifier Sales, Revenue, Price and Gross Margin (2019-2024)
  - 13.14.4 Acoustic Main Business Overview
  - 13.14.5 Acoustic Latest Developments
- 13.15 Randall
  - 13.15.1 Randall Company Information
- 13.15.2 Randall Electronic Musical Instrument Amplifier Product Portfolios and Specifications
- 13.15.3 Randall Electronic Musical Instrument Amplifier Sales, Revenue, Price and Gross Margin (2019-2024)
  - 13.15.4 Randall Main Business Overview
  - 13.15.5 Randall Latest Developments
- 13.16 Henriksen
  - 13.16.1 Henriksen Company Information
- 13.16.2 Henriksen Electronic Musical Instrument Amplifier Product Portfolios and Specifications
- 13.16.3 Henriksen Electronic Musical Instrument Amplifier Sales, Revenue, Price and Gross Margin (2019-2024)
  - 13.16.4 Henriksen Main Business Overview
  - 13.16.5 Henriksen Latest Developments



### 14 RESEARCH FINDINGS AND CONCLUSION



#### **List Of Tables**

#### LIST OF TABLES

Table 1. Electronic Musical Instrument Amplifier Annual Sales CAGR by Geographic Region (2019, 2023 & 2030) & (\$ millions)

Table 2. Electronic Musical Instrument Amplifier Annual Sales CAGR by

Country/Region (2019, 2023 & 2030) & (\$ millions)

Table 3. Major Players of Guitar Amplifiers

Table 4. Major Players of Keyboard Amplifiers

Table 5. Major Players of Bass Amplifiers

Table 6. Major Players of Others

Table 7. Global Electronic Musical Instrument Amplifier Sales by Type (2019-2024) & (K Units)

Table 8. Global Electronic Musical Instrument Amplifier Sales Market Share by Type (2019-2024)

Table 9. Global Electronic Musical Instrument Amplifier Revenue by Type (2019-2024) & (\$ million)

Table 10. Global Electronic Musical Instrument Amplifier Revenue Market Share by Type (2019-2024)

Table 11. Global Electronic Musical Instrument Amplifier Sale Price by Type (2019-2024) & (US\$/Unit)

Table 12. Global Electronic Musical Instrument Amplifier Sale by Application (2019-2024) & (K Units)

Table 13. Global Electronic Musical Instrument Amplifier Sale Market Share by Application (2019-2024)

Table 14. Global Electronic Musical Instrument Amplifier Revenue by Application (2019-2024) & (\$ million)

Table 15. Global Electronic Musical Instrument Amplifier Revenue Market Share by Application (2019-2024)

Table 16. Global Electronic Musical Instrument Amplifier Sale Price by Application (2019-2024) & (US\$/Unit)

Table 17. Global Electronic Musical Instrument Amplifier Sales by Company (2019-2024) & (K Units)

Table 18. Global Electronic Musical Instrument Amplifier Sales Market Share by Company (2019-2024)

Table 19. Global Electronic Musical Instrument Amplifier Revenue by Company (2019-2024) & (\$ millions)

Table 20. Global Electronic Musical Instrument Amplifier Revenue Market Share by



Company (2019-2024)

Table 21. Global Electronic Musical Instrument Amplifier Sale Price by Company (2019-2024) & (US\$/Unit)

Table 22. Key Manufacturers Electronic Musical Instrument Amplifier Producing Area Distribution and Sales Area

Table 23. Players Electronic Musical Instrument Amplifier Products Offered

Table 24. Electronic Musical Instrument Amplifier Concentration Ratio (CR3, CR5 and CR10) & (2019-2024)

Table 25. New Products and Potential Entrants

Table 26. Market M&A Activity & Strategy

Table 27. Global Electronic Musical Instrument Amplifier Sales by Geographic Region (2019-2024) & (K Units)

Table 28. Global Electronic Musical Instrument Amplifier Sales Market Share Geographic Region (2019-2024)

Table 29. Global Electronic Musical Instrument Amplifier Revenue by Geographic Region (2019-2024) & (\$ millions)

Table 30. Global Electronic Musical Instrument Amplifier Revenue Market Share by Geographic Region (2019-2024)

Table 31. Global Electronic Musical Instrument Amplifier Sales by Country/Region (2019-2024) & (K Units)

Table 32. Global Electronic Musical Instrument Amplifier Sales Market Share by Country/Region (2019-2024)

Table 33. Global Electronic Musical Instrument Amplifier Revenue by Country/Region (2019-2024) & (\$ millions)

Table 34. Global Electronic Musical Instrument Amplifier Revenue Market Share by Country/Region (2019-2024)

Table 35. Americas Electronic Musical Instrument Amplifier Sales by Country (2019-2024) & (K Units)

Table 36. Americas Electronic Musical Instrument Amplifier Sales Market Share by Country (2019-2024)

Table 37. Americas Electronic Musical Instrument Amplifier Revenue by Country (2019-2024) & (\$ millions)

Table 38. Americas Electronic Musical Instrument Amplifier Sales by Type (2019-2024) & (K Units)

Table 39. Americas Electronic Musical Instrument Amplifier Sales by Application (2019-2024) & (K Units)

Table 40. APAC Electronic Musical Instrument Amplifier Sales by Region (2019-2024) & (K Units)

Table 41. APAC Electronic Musical Instrument Amplifier Sales Market Share by Region



(2019-2024)

Table 42. APAC Electronic Musical Instrument Amplifier Revenue by Region (2019-2024) & (\$ millions)

Table 43. APAC Electronic Musical Instrument Amplifier Sales by Type (2019-2024) & (K Units)

Table 44. APAC Electronic Musical Instrument Amplifier Sales by Application (2019-2024) & (K Units)

Table 45. Europe Electronic Musical Instrument Amplifier Sales by Country (2019-2024) & (K Units)

Table 46. Europe Electronic Musical Instrument Amplifier Revenue by Country (2019-2024) & (\$ millions)

Table 47. Europe Electronic Musical Instrument Amplifier Sales by Type (2019-2024) & (K Units)

Table 48. Europe Electronic Musical Instrument Amplifier Sales by Application (2019-2024) & (K Units)

Table 49. Middle East & Africa Electronic Musical Instrument Amplifier Sales by Country (2019-2024) & (K Units)

Table 50. Middle East & Africa Electronic Musical Instrument Amplifier Revenue Market Share by Country (2019-2024)

Table 51. Middle East & Africa Electronic Musical Instrument Amplifier Sales by Type (2019-2024) & (K Units)

Table 52. Middle East & Africa Electronic Musical Instrument Amplifier Sales by Application (2019-2024) & (K Units)

Table 53. Key Market Drivers & Growth Opportunities of Electronic Musical Instrument Amplifier

Table 54. Key Market Challenges & Risks of Electronic Musical Instrument Amplifier

Table 55. Key Industry Trends of Electronic Musical Instrument Amplifier

Table 56. Electronic Musical Instrument Amplifier Raw Material

Table 57. Key Suppliers of Raw Materials

Table 58. Electronic Musical Instrument Amplifier Distributors List

Table 59. Electronic Musical Instrument Amplifier Customer List

Table 60. Global Electronic Musical Instrument Amplifier Sales Forecast by Region (2025-2030) & (K Units)

Table 61. Global Electronic Musical Instrument Amplifier Revenue Forecast by Region (2025-2030) & (\$ millions)

Table 62. Americas Electronic Musical Instrument Amplifier Sales Forecast by Country (2025-2030) & (K Units)

Table 63. Americas Electronic Musical Instrument Amplifier Annual Revenue Forecast by Country (2025-2030) & (\$ millions)



Table 64. APAC Electronic Musical Instrument Amplifier Sales Forecast by Region (2025-2030) & (K Units)

Table 65. APAC Electronic Musical Instrument Amplifier Annual Revenue Forecast by Region (2025-2030) & (\$ millions)

Table 66. Europe Electronic Musical Instrument Amplifier Sales Forecast by Country (2025-2030) & (K Units)

Table 67. Europe Electronic Musical Instrument Amplifier Revenue Forecast by Country (2025-2030) & (\$ millions)

Table 68. Middle East & Africa Electronic Musical Instrument Amplifier Sales Forecast by Country (2025-2030) & (K Units)

Table 69. Middle East & Africa Electronic Musical Instrument Amplifier Revenue Forecast by Country (2025-2030) & (\$ millions)

Table 70. Global Electronic Musical Instrument Amplifier Sales Forecast by Type (2025-2030) & (K Units)

Table 71. Global Electronic Musical Instrument Amplifier Revenue Forecast by Type (2025-2030) & (\$ millions)

Table 72. Global Electronic Musical Instrument Amplifier Sales Forecast by Application (2025-2030) & (K Units)

Table 73. Global Electronic Musical Instrument Amplifier Revenue Forecast by Application (2025-2030) & (\$ millions)

Table 74. Yamaha(Ampeg) Basic Information, Electronic Musical Instrument Amplifier Manufacturing Base, Sales Area and Its Competitors

Table 75. Yamaha(Ampeg) Electronic Musical Instrument Amplifier Product Portfolios and Specifications

Table 76. Yamaha(Ampeg) Electronic Musical Instrument Amplifier Sales (K Units),

Revenue (\$ Million), Price (US\$/Unit) and Gross Margin (2019-2024)

Table 77. Yamaha(Ampeg) Main Business

Table 78. Yamaha(Ampeg) Latest Developments

Table 79. Roland Basic Information, Electronic Musical Instrument Amplifier Manufacturing Base, Sales Area and Its Competitors

Table 80. Roland Electronic Musical Instrument Amplifier Product Portfolios and Specifications

Table 81. Roland Electronic Musical Instrument Amplifier Sales (K Units), Revenue (\$ Million), Price (US\$/Unit) and Gross Margin (2019-2024)

Table 82. Roland Main Business

Table 83. Roland Latest Developments

Table 84. Marshall Basic Information, Electronic Musical Instrument Amplifier Manufacturing Base, Sales Area and Its Competitors

Table 85. Marshall Electronic Musical Instrument Amplifier Product Portfolios and



#### **Specifications**

Table 86. Marshall Electronic Musical Instrument Amplifier Sales (K Units), Revenue (\$ Million), Price (US\$/Unit) and Gross Margin (2019-2024)

Table 87. Marshall Main Business

Table 88. Marshall Latest Developments

Table 89. Blackstar Basic Information, Electronic Musical Instrument Amplifier

Manufacturing Base, Sales Area and Its Competitors

Table 90. Blackstar Electronic Musical Instrument Amplifier Product Portfolios and Specifications

Table 91. Blackstar Electronic Musical Instrument Amplifier Sales (K Units), Revenue (\$ Million), Price (US\$/Unit) and Gross Margin (2019-2024)

Table 92. Blackstar Main Business

Table 93. Blackstar Latest Developments

Table 94. Behringer Basic Information, Electronic Musical Instrument Amplifier Manufacturing Base, Sales Area and Its Competitors

Table 95. Behringer Electronic Musical Instrument Amplifier Product Portfolios and Specifications

Table 96. Behringer Electronic Musical Instrument Amplifier Sales (K Units), Revenue (\$ Million), Price (US\$/Unit) and Gross Margin (2019-2024)

Table 97. Behringer Main Business

Table 98. Behringer Latest Developments

Table 99. Fender Basic Information, Electronic Musical Instrument Amplifier

Manufacturing Base, Sales Area and Its Competitors

Table 100. Fender Electronic Musical Instrument Amplifier Product Portfolios and Specifications

Table 101. Fender Electronic Musical Instrument Amplifier Sales (K Units), Revenue (\$ Million), Price (US\$/Unit) and Gross Margin (2019-2024)

Table 102. Fender Main Business

Table 103. Fender Latest Developments

Table 104. Korg Basic Information, Electronic Musical Instrument Amplifier

Manufacturing Base, Sales Area and Its Competitors

Table 105. Korg Electronic Musical Instrument Amplifier Product Portfolios and Specifications

Table 106. Korg Electronic Musical Instrument Amplifier Sales (K Units), Revenue (\$ Million), Price (US\$/Unit) and Gross Margin (2019-2024)

Table 107. Korg Main Business

Table 108. Korg Latest Developments

Table 109. Hughes & Kettner Basic Information, Electronic Musical Instrument Amplifier Manufacturing Base, Sales Area and Its Competitors



Table 110. Hughes & Kettner Electronic Musical Instrument Amplifier Product Portfolios and Specifications

Table 111. Hughes & Kettner Electronic Musical Instrument Amplifier Sales (K Units),

Revenue (\$ Million), Price (US\$/Unit) and Gross Margin (2019-2024)

Table 112. Hughes & Kettner Main Business

Table 113. Hughes & Kettner Latest Developments

Table 114. Orange Basic Information, Electronic Musical Instrument Amplifier

Manufacturing Base, Sales Area and Its Competitors

Table 115. Orange Electronic Musical Instrument Amplifier Product Portfolios and Specifications

Table 116. Orange Electronic Musical Instrument Amplifier Sales (K Units), Revenue (\$ Million), Price (US\$/Unit) and Gross Margin (2019-2024)

Table 117. Orange Main Business

Table 118. Orange Latest Developments

Table 119. Laney Basic Information, Electronic Musical Instrument Amplifier

Manufacturing Base, Sales Area and Its Competitors

Table 120. Laney Electronic Musical Instrument Amplifier Product Portfolios and Specifications

Table 121. Laney Electronic Musical Instrument Amplifier Sales (K Units), Revenue (\$ Million), Price (US\$/Unit) and Gross Margin (2019-2024)

Table 122. Laney Main Business

Table 123. Laney Latest Developments

Table 124. Fishman Basic Information, Electronic Musical Instrument Amplifier Manufacturing Base, Sales Area and Its Competitors

Table 125. Fishman Electronic Musical Instrument Amplifier Product Portfolios and Specifications

Table 126. Fishman Electronic Musical Instrument Amplifier Sales (K Units), Revenue (\$ Million), Price (US\$/Unit) and Gross Margin (2019-2024)

Table 127. Fishman Main Business

Table 128. Fishman Latest Developments

Table 129. Rivera Basic Information, Electronic Musical Instrument Amplifier Manufacturing Base, Sales Area and Its Competitors

Table 130. Rivera Electronic Musical Instrument Amplifier Product Portfolios and Specifications

Table 131. Rivera Electronic Musical Instrument Amplifier Sales (K Units), Revenue (\$ Million), Price (US\$/Unit) and Gross Margin (2019-2024)

Table 132. Rivera Main Business

Table 133. Rivera Latest Developments

Table 134. MESA/Boogie Basic Information, Electronic Musical Instrument Amplifier



Manufacturing Base, Sales Area and Its Competitors

Table 135. MESA/Boogie Electronic Musical Instrument Amplifier Product Portfolios and Specifications

Table 136. MESA/Boogie Electronic Musical Instrument Amplifier Sales (K Units),

Revenue (\$ Million), Price (US\$/Unit) and Gross Margin (2019-2024)

Table 137. MESA/Boogie Main Business

Table 138. MESA/Boogie Latest Developments

Table 139. Acoustic Basic Information, Electronic Musical Instrument Amplifier

Manufacturing Base, Sales Area and Its Competitors

Table 140. Acoustic Electronic Musical Instrument Amplifier Product Portfolios and Specifications

Table 141. Acoustic Electronic Musical Instrument Amplifier Sales (K Units), Revenue (\$ Million), Price (US\$/Unit) and Gross Margin (2019-2024)

Table 142. Acoustic Main Business

Table 143. Acoustic Latest Developments

Table 144. Randall Basic Information, Electronic Musical Instrument Amplifier

Manufacturing Base, Sales Area and Its Competitors

Table 145. Randall Electronic Musical Instrument Amplifier Product Portfolios and Specifications

Table 146. Randall Electronic Musical Instrument Amplifier Sales (K Units), Revenue (\$ Million), Price (US\$/Unit) and Gross Margin (2019-2024)

Table 147. Randall Main Business

Table 148. Randall Latest Developments

Table 149. Henriksen Basic Information, Electronic Musical Instrument Amplifier Manufacturing Base, Sales Area and Its Competitors

Table 150. Henriksen Electronic Musical Instrument Amplifier Product Portfolios and Specifications

Table 151. Henriksen Electronic Musical Instrument Amplifier Sales (K Units), Revenue (\$ Million), Price (US\$/Unit) and Gross Margin (2019-2024)

Table 152. Henriksen Main Business

Table 153. Henriksen Latest Developments



### **List Of Figures**

#### LIST OF FIGURES

- Figure 1. Picture of Electronic Musical Instrument Amplifier
- Figure 2. Electronic Musical Instrument Amplifier Report Years Considered
- Figure 3. Research Objectives
- Figure 4. Research Methodology
- Figure 5. Research Process and Data Source
- Figure 6. Global Electronic Musical Instrument Amplifier Sales Growth Rate 2019-2030 (K Units)
- Figure 7. Global Electronic Musical Instrument Amplifier Revenue Growth Rate 2019-2030 (\$ millions)
- Figure 8. Electronic Musical Instrument Amplifier Sales by Geographic Region (2019, 2023 & 2030) & (\$ millions)
- Figure 9. Electronic Musical Instrument Amplifier Sales Market Share by Country/Region (2023)
- Figure 10. Electronic Musical Instrument Amplifier Sales Market Share by Country/Region (2019, 2023 & 2030)
- Figure 11. Product Picture of Guitar Amplifiers
- Figure 12. Product Picture of Keyboard Amplifiers
- Figure 13. Product Picture of Bass Amplifiers
- Figure 14. Product Picture of Others
- Figure 15. Global Electronic Musical Instrument Amplifier Sales Market Share by Type in 2023
- Figure 16. Global Electronic Musical Instrument Amplifier Revenue Market Share by Type (2019-2024)
- Figure 17. Electronic Musical Instrument Amplifier Consumed in Online Sales
- Figure 18. Global Electronic Musical Instrument Amplifier Market: Online Sales (2019-2024) & (K Units)
- Figure 19. Electronic Musical Instrument Amplifier Consumed in Offline Sales
- Figure 20. Global Electronic Musical Instrument Amplifier Market: Offline Sales (2019-2024) & (K Units)
- Figure 21. Global Electronic Musical Instrument Amplifier Sale Market Share by Application (2023)
- Figure 22. Global Electronic Musical Instrument Amplifier Revenue Market Share by Application in 2023
- Figure 23. Electronic Musical Instrument Amplifier Sales by Company in 2023 (K Units)
- Figure 24. Global Electronic Musical Instrument Amplifier Sales Market Share by



Company in 2023

Figure 25. Electronic Musical Instrument Amplifier Revenue by Company in 2023 (\$ millions)

Figure 26. Global Electronic Musical Instrument Amplifier Revenue Market Share by Company in 2023

Figure 27. Global Electronic Musical Instrument Amplifier Sales Market Share by Geographic Region (2019-2024)

Figure 28. Global Electronic Musical Instrument Amplifier Revenue Market Share by Geographic Region in 2023

Figure 29. Americas Electronic Musical Instrument Amplifier Sales 2019-2024 (K Units)

Figure 30. Americas Electronic Musical Instrument Amplifier Revenue 2019-2024 (\$ millions)

Figure 31. APAC Electronic Musical Instrument Amplifier Sales 2019-2024 (K Units)

Figure 32. APAC Electronic Musical Instrument Amplifier Revenue 2019-2024 (\$ millions)

Figure 33. Europe Electronic Musical Instrument Amplifier Sales 2019-2024 (K Units)

Figure 34. Europe Electronic Musical Instrument Amplifier Revenue 2019-2024 (\$ millions)

Figure 35. Middle East & Africa Electronic Musical Instrument Amplifier Sales 2019-2024 (K Units)

Figure 36. Middle East & Africa Electronic Musical Instrument Amplifier Revenue 2019-2024 (\$ millions)

Figure 37. Americas Electronic Musical Instrument Amplifier Sales Market Share by Country in 2023

Figure 38. Americas Electronic Musical Instrument Amplifier Revenue Market Share by Country (2019-2024)

Figure 39. Americas Electronic Musical Instrument Amplifier Sales Market Share by Type (2019-2024)

Figure 40. Americas Electronic Musical Instrument Amplifier Sales Market Share by Application (2019-2024)

Figure 41. United States Electronic Musical Instrument Amplifier Revenue Growth 2019-2024 (\$ millions)

Figure 42. Canada Electronic Musical Instrument Amplifier Revenue Growth 2019-2024 (\$ millions)

Figure 43. Mexico Electronic Musical Instrument Amplifier Revenue Growth 2019-2024 (\$ millions)

Figure 44. Brazil Electronic Musical Instrument Amplifier Revenue Growth 2019-2024 (\$ millions)

Figure 45. APAC Electronic Musical Instrument Amplifier Sales Market Share by Region



in 2023

Figure 46. APAC Electronic Musical Instrument Amplifier Revenue Market Share by Region (2019-2024)

Figure 47. APAC Electronic Musical Instrument Amplifier Sales Market Share by Type (2019-2024)

Figure 48. APAC Electronic Musical Instrument Amplifier Sales Market Share by Application (2019-2024)

Figure 49. China Electronic Musical Instrument Amplifier Revenue Growth 2019-2024 (\$ millions)

Figure 50. Japan Electronic Musical Instrument Amplifier Revenue Growth 2019-2024 (\$ millions)

Figure 51. South Korea Electronic Musical Instrument Amplifier Revenue Growth 2019-2024 (\$ millions)

Figure 52. Southeast Asia Electronic Musical Instrument Amplifier Revenue Growth 2019-2024 (\$ millions)

Figure 53. India Electronic Musical Instrument Amplifier Revenue Growth 2019-2024 (\$ millions)

Figure 54. Australia Electronic Musical Instrument Amplifier Revenue Growth 2019-2024 (\$ millions)

Figure 55. China Taiwan Electronic Musical Instrument Amplifier Revenue Growth 2019-2024 (\$ millions)

Figure 56. Europe Electronic Musical Instrument Amplifier Sales Market Share by Country in 2023

Figure 57. Europe Electronic Musical Instrument Amplifier Revenue Market Share by Country (2019-2024)

Figure 58. Europe Electronic Musical Instrument Amplifier Sales Market Share by Type (2019-2024)

Figure 59. Europe Electronic Musical Instrument Amplifier Sales Market Share by Application (2019-2024)

Figure 60. Germany Electronic Musical Instrument Amplifier Revenue Growth 2019-2024 (\$ millions)

Figure 61. France Electronic Musical Instrument Amplifier Revenue Growth 2019-2024 (\$ millions)

Figure 62. UK Electronic Musical Instrument Amplifier Revenue Growth 2019-2024 (\$ millions)

Figure 63. Italy Electronic Musical Instrument Amplifier Revenue Growth 2019-2024 (\$ millions)

Figure 64. Russia Electronic Musical Instrument Amplifier Revenue Growth 2019-2024 (\$ millions)



Figure 65. Middle East & Africa Electronic Musical Instrument Amplifier Sales Market Share by Country (2019-2024)

Figure 66. Middle East & Africa Electronic Musical Instrument Amplifier Sales Market Share by Type (2019-2024)

Figure 67. Middle East & Africa Electronic Musical Instrument Amplifier Sales Market Share by Application (2019-2024)

Figure 68. Egypt Electronic Musical Instrument Amplifier Revenue Growth 2019-2024 (\$ millions)

Figure 69. South Africa Electronic Musical Instrument Amplifier Revenue Growth 2019-2024 (\$ millions)

Figure 70. Israel Electronic Musical Instrument Amplifier Revenue Growth 2019-2024 (\$ millions)

Figure 71. Turkey Electronic Musical Instrument Amplifier Revenue Growth 2019-2024 (\$ millions)

Figure 72. GCC Countries Electronic Musical Instrument Amplifier Revenue Growth 2019-2024 (\$ millions)

Figure 73. Manufacturing Cost Structure Analysis of Electronic Musical Instrument Amplifier in 2023

Figure 74. Manufacturing Process Analysis of Electronic Musical Instrument Amplifier

Figure 75. Industry Chain Structure of Electronic Musical Instrument Amplifier

Figure 76. Channels of Distribution

Figure 77. Global Electronic Musical Instrument Amplifier Sales Market Forecast by Region (2025-2030)

Figure 78. Global Electronic Musical Instrument Amplifier Revenue Market Share Forecast by Region (2025-2030)

Figure 79. Global Electronic Musical Instrument Amplifier Sales Market Share Forecast by Type (2025-2030)

Figure 80. Global Electronic Musical Instrument Amplifier Revenue Market Share Forecast by Type (2025-2030)

Figure 81. Global Electronic Musical Instrument Amplifier Sales Market Share Forecast by Application (2025-2030)

Figure 82. Global Electronic Musical Instrument Amplifier Revenue Market Share Forecast by Application (2025-2030)



#### I would like to order

Product name: Global Electronic Musical Instrument Amplifier Market Growth 2024-2030

Product link: https://marketpublishers.com/r/GCE0930EDE6CEN.html

Price: US\$ 3,660.00 (Single User License / Electronic Delivery)

If you want to order Corporate License or Hard Copy, please, contact our Customer

Service:

info@marketpublishers.com

## **Payment**

To pay by Credit Card (Visa, MasterCard, American Express, PayPal), please, click button on product page <a href="https://marketpublishers.com/r/GCE0930EDE6CEN.html">https://marketpublishers.com/r/GCE0930EDE6CEN.html</a>

To pay by Wire Transfer, please, fill in your contact details in the form below:

| First name:   |                           |
|---------------|---------------------------|
| Last name:    |                           |
| Email:        |                           |
| Company:      |                           |
| Address:      |                           |
| City:         |                           |
| Zip code:     |                           |
| Country:      |                           |
| Tel:          |                           |
| Fax:          |                           |
| Your message: |                           |
|               |                           |
|               |                           |
|               |                           |
|               | **All fields are required |
|               | Custumer signature        |
|               |                           |
|               |                           |

Please, note that by ordering from marketpublishers.com you are agreeing to our Terms & Conditions at <a href="https://marketpublishers.com/docs/terms.html">https://marketpublishers.com/docs/terms.html</a>

To place an order via fax simply print this form, fill in the information below and fax the completed form to +44 20 7900 3970