

# Global Electro-Pneumatic Positioner?s Market Growth 2019-2024

https://marketpublishers.com/r/G39443C98948EN.html

Date: January 2020

Pages: 165

Price: US\$ 3,660.00 (Single User License)

ID: G39443C98948EN

# **Abstracts**

The report requires updating with new data and is sent in 48 hours after order is placed.

According to this study, over the next five years the Electro-Pneumatic Positioner?s market will register a xx% CAGR in terms of revenue, the global market size will reach US\$ xx million by 2024, from US\$ xx million in 2019. In particular, this report presents the global market share (sales and revenue) of key companies in Electro-Pneumatic Positioner?s business, shared in Chapter 3.

This report presents a comprehensive overview, market shares, and growth opportunities of Electro-Pneumatic Positioner?s market by product type, application, key manufacturers and key regions and countries.

This study considers the Electro-Pneumatic Positioner?s value and volume generated from the sales of the following segments:

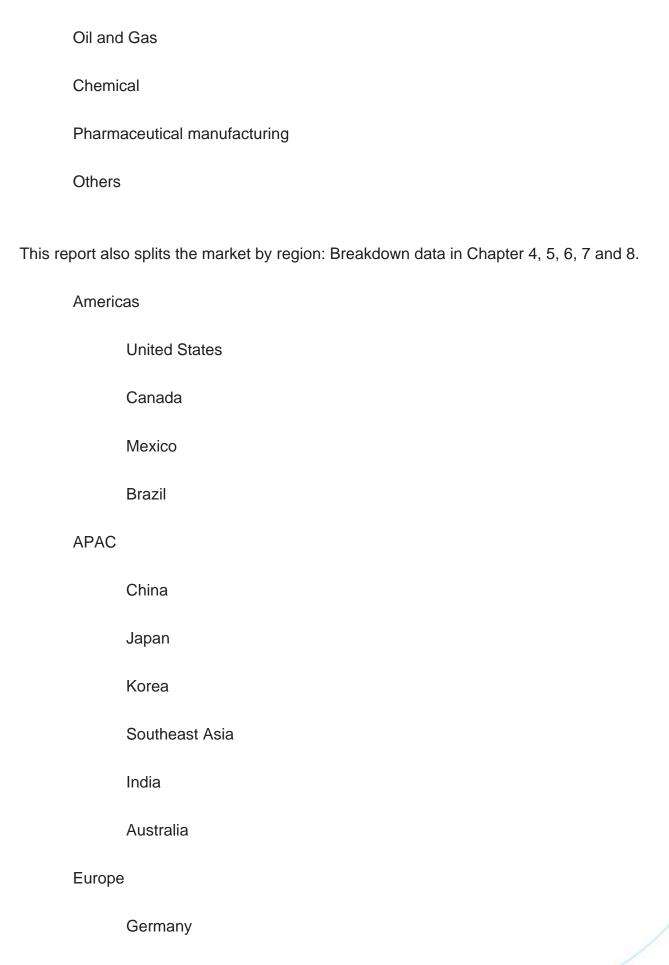
Segmentation by product type: breakdown data from 2014 to 2019, in Section 2.3; and forecast to 2024 in section 11.7.

Electro-Pneumatic Single Acting Positioners

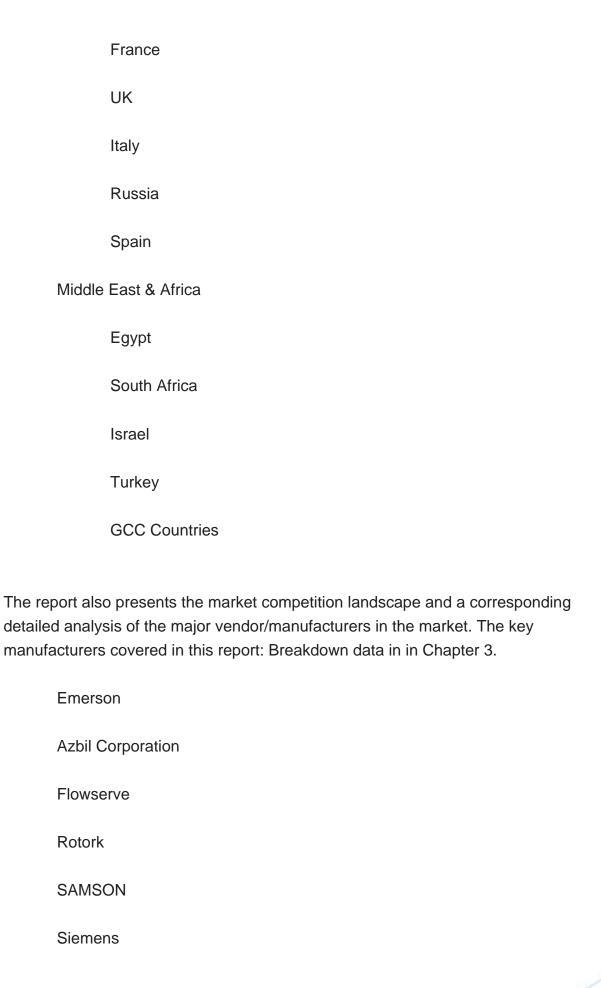
Electro-Pneumatic Double Acting Positioners

Segmentation by application: breakdown data from 2014 to 2019, in Section 2.4; and forecast to 2024 in section 11.8.

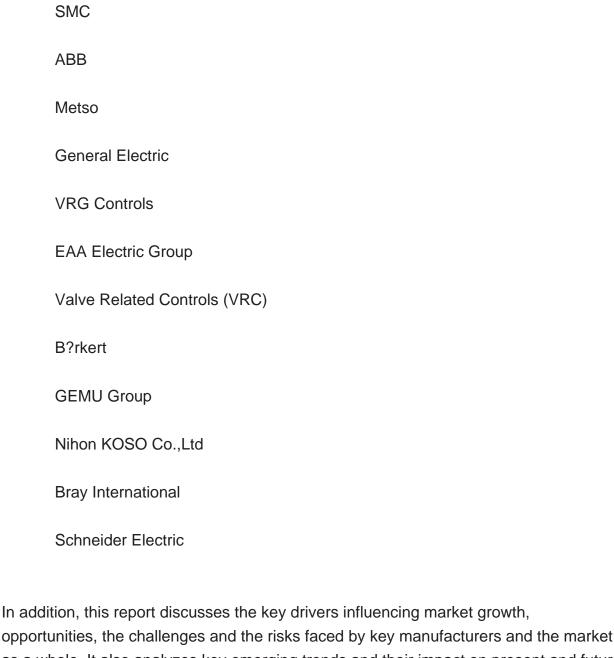












opportunities, the challenges and the risks faced by key manufacturers and the market as a whole. It also analyzes key emerging trends and their impact on present and future development.

# Research objectives

To study and analyze the global Electro-Pneumatic Positioner?s consumption (value & volume) by key regions/countries, product type and application, history data from 2014 to 2018, and forecast to 2024.

To understand the structure of Electro-Pneumatic Positioner?s market by identifying its various subsegments.



Focuses on the key global Electro-Pneumatic Positioner?s manufacturers, to define, describe and analyze the sales volume, value, market share, market competition landscape, SWOT analysis and development plans in next few years.

To analyze the Electro-Pneumatic Positioner?s with respect to individual growth trends, future prospects, and their contribution to the total market.

To share detailed information about the key factors influencing the growth of the market (growth potential, opportunities, drivers, industry-specific challenges and risks).

To project the consumption of Electro-Pneumatic Positioner?s submarkets, with respect to key regions (along with their respective key countries).

To analyze competitive developments such as expansions, agreements, new product launches, and acquisitions in the market.

To strategically profile the key players and comprehensively analyze their growth strategies.



# **Contents**

Global Electro-Pneumatic Positioner?s Market Growth 2019-2024

#### 1 SCOPE OF THE REPORT

- 1.1 Market Introduction
- 1.2 Research Objectives
- 1.3 Years Considered
- 1.4 Market Research Methodology
- 1.5 Economic Indicators
- 1.6 Currency Considered

## **2 EXECUTIVE SUMMARY**

- 2.1 World Market Overview
  - 2.1.1 Global Electro-Pneumatic Positioner?s Consumption 2014-2024
  - 2.1.2 Electro-Pneumatic Positioner?s Consumption CAGR by Region
- 2.2 Electro-Pneumatic Positioner?s Segment by Type
  - 2.2.1 Electro-Pneumatic Single Acting Positioners
  - 2.2.2 Electro-Pneumatic Double Acting Positioners
- 2.3 Electro-Pneumatic Positioner?s Consumption by Type
- 2.3.1 Global Electro-Pneumatic Positioner?s Consumption Market Share by Type (2014-2019)
- 2.3.2 Global Electro-Pneumatic Positioner?s Revenue and Market Share by Type (2014-2019)
  - 2.3.3 Global Electro-Pneumatic Positioner?s Sale Price by Type (2014-2019)
- 2.4 Electro-Pneumatic Positioner?s Segment by Application
  - 2.4.1 Oil and Gas
  - 2.4.2 Chemical
  - 2.4.3 Pharmaceutical manufacturing
  - 2.4.4 Others
- 2.5 Electro-Pneumatic Positioner?s Consumption by Application
- 2.5.1 Global Electro-Pneumatic Positioner?s Consumption Market Share by Application (2014-2019)
- 2.5.2 Global Electro-Pneumatic Positioner?s Value and Market Share by Application (2014-2019)
  - 2.5.3 Global Electro-Pneumatic Positioner?s Sale Price by Application (2014-2019)



## 3 GLOBAL ELECTRO-PNEUMATIC POSITIONER?S BY MANUFACTURERS

- 3.1 Global Electro-Pneumatic Positioner?s Sales Market Share by Manufacturers
  - 3.1.1 Global Electro-Pneumatic Positioner?s Sales by Manufacturers (2017-2019)
- 3.1.2 Global Electro-Pneumatic Positioner?s Sales Market Share by Manufacturers (2017-2019)
- 3.2 Global Electro-Pneumatic Positioner?s Revenue Market Share by Manufacturers
  - 3.2.1 Global Electro-Pneumatic Positioner?s Revenue by Manufacturers (2017-2019)
- 3.2.2 Global Electro-Pneumatic Positioner?s Revenue Market Share by Manufacturers (2017-2019)
- 3.3 Global Electro-Pneumatic Positioner?s Sale Price by Manufacturers
- 3.4 Global Electro-Pneumatic Positioner?s Manufacturing Base Distribution, Sales Area, Product Types by Manufacturers
- 3.4.1 Global Electro-Pneumatic Positioner?s Manufacturing Base Distribution and Sales Area by Manufacturers
  - 3.4.2 Players Electro-Pneumatic Positioner?s Products Offered
- 3.5 Market Concentration Rate Analysis
  - 3.5.1 Competition Landscape Analysis
  - 3.5.2 Concentration Ratio (CR3, CR5 and CR10) (2017-2019)
- 3.6 New Products and Potential Entrants
- 3.7 Mergers & Acquisitions, Expansion

#### 4 ELECTRO-PNEUMATIC POSITIONER?S BY REGIONS

- 4.1 Electro-Pneumatic Positioner?s by Regions
  - 4.1.1 Global Electro-Pneumatic Positioner?s Consumption by Regions
  - 4.1.2 Global Electro-Pneumatic Positioner?s Value by Regions
- 4.2 Americas Electro-Pneumatic Positioner?s Consumption Growth
- 4.3 APAC Electro-Pneumatic Positioner?s Consumption Growth
- 4.4 Europe Electro-Pneumatic Positioner?s Consumption Growth
- 4.5 Middle East & Africa Electro-Pneumatic Positioner?s Consumption Growth

## **5 AMERICAS**

- 5.1 Americas Electro-Pneumatic Positioner?s Consumption by Countries
- 5.1.1 Americas Electro-Pneumatic Positioner?s Consumption by Countries (2014-2019)
  - 5.1.2 Americas Electro-Pneumatic Positioner?s Value by Countries (2014-2019)
- 5.2 Americas Electro-Pneumatic Positioner?s Consumption by Type



- 5.3 Americas Electro-Pneumatic Positioner?s Consumption by Application
- 5.4 United States
- 5.5 Canada
- 5.6 Mexico
- 5.7 Key Economic Indicators of Few Americas Countries

#### 6 APAC

- 6.1 APAC Electro-Pneumatic Positioner?s Consumption by Countries
  - 6.1.1 APAC Electro-Pneumatic Positioner?s Consumption by Countries (2014-2019)
  - 6.1.2 APAC Electro-Pneumatic Positioner?s Value by Countries (2014-2019)
- 6.2 APAC Electro-Pneumatic Positioner?s Consumption by Type
- 6.3 APAC Electro-Pneumatic Positioner?s Consumption by Application
- 6.4 China
- 6.5 Japan
- 6.6 Korea
- 6.7 Southeast Asia
- 6.8 India
- 6.9 Australia
- 6.10 Key Economic Indicators of Few APAC Countries

#### **7 EUROPE**

- 7.1 Europe Electro-Pneumatic Positioner?s by Countries
  - 7.1.1 Europe Electro-Pneumatic Positioner?s Consumption by Countries (2014-2019)
  - 7.1.2 Europe Electro-Pneumatic Positioner?s Value by Countries (2014-2019)
- 7.2 Europe Electro-Pneumatic Positioner?s Consumption by Type
- 7.3 Europe Electro-Pneumatic Positioner?s Consumption by Application
- 7.4 Germany
- 7.5 France
- 7.6 UK
- 7.7 Italy
- 7.8 Russia
- 7.9 Spain
- 7.10 Key Economic Indicators of Few Europe Countries

## **8 MIDDLE EAST & AFRICA**

8.1 Middle East & Africa Electro-Pneumatic Positioner?s by Countries



- 8.1.1 Middle East & Africa Electro-Pneumatic Positioner?s Consumption by Countries (2014-2019)
- 8.1.2 Middle East & Africa Electro-Pneumatic Positioner?s Value by Countries (2014-2019)
- 8.2 Middle East & Africa Electro-Pneumatic Positioner?s Consumption by Type
- 8.3 Middle East & Africa Electro-Pneumatic Positioner?s Consumption by Application
- 8.4 Egypt
- 8.5 South Africa
- 8.6 Israel
- 8.7 Turkey
- 8.8 GCC Countries

# 9 MARKET DRIVERS, CHALLENGES AND TRENDS

- 9.1 Market Drivers and Impact
  - 9.1.1 Growing Demand from Key Regions
- 9.1.2 Growing Demand from Key Applications and Potential Industries
- 9.2 Market Challenges and Impact
- 9.3 Market Trends

## 10 MARKETING, DISTRIBUTORS AND CUSTOMER

- 10.1 Sales Channel
  - 10.1.1 Direct Channels
  - 10.1.2 Indirect Channels
- 10.2 Electro-Pneumatic Positioner?s Distributors
- 10.3 Electro-Pneumatic Positioner?s Customer

## 11 GLOBAL ELECTRO-PNEUMATIC POSITIONER?S MARKET FORECAST

- 11.1 Global Electro-Pneumatic Positioner?s Consumption Forecast (2019-2024)
- 11.2 Global Electro-Pneumatic Positioner?s Forecast by Regions
  - 11.2.1 Global Electro-Pneumatic Positioner?s Forecast by Regions (2019-2024)
- 11.2.2 Global Electro-Pneumatic Positioner?s Value Forecast by Regions (2019-2024)
- 11.2.3 Americas Consumption Forecast
- 11.2.4 APAC Consumption Forecast
- 11.2.5 Europe Consumption Forecast
- 11.2.6 Middle East & Africa Consumption Forecast
- 11.3 Americas Forecast by Countries



- 11.3.1 United States Market Forecast
- 11.3.2 Canada Market Forecast
- 11.3.3 Mexico Market Forecast
- 11.3.4 Brazil Market Forecast
- 11.4 APAC Forecast by Countries
  - 11.4.1 China Market Forecast
  - 11.4.2 Japan Market Forecast
  - 11.4.3 Korea Market Forecast
  - 11.4.4 Southeast Asia Market Forecast
  - 11.4.5 India Market Forecast
- 11.4.6 Australia Market Forecast
- 11.5 Europe Forecast by Countries
- 11.5.1 Germany Market Forecast
- 11.5.2 France Market Forecast
- 11.5.3 UK Market Forecast
- 11.5.4 Italy Market Forecast
- 11.5.5 Russia Market Forecast
- 11.5.6 Spain Market Forecast
- 11.6 Middle East & Africa Forecast by Countries
  - 11.6.1 Egypt Market Forecast
  - 11.6.2 South Africa Market Forecast
  - 11.6.3 Israel Market Forecast
  - 11.6.4 Turkey Market Forecast
- 11.6.5 GCC Countries Market Forecast
- 11.7 Global Electro-Pneumatic Positioner?s Forecast by Type
- 11.8 Global Electro-Pneumatic Positioner?s Forecast by Application

# 12 KEY PLAYERS ANALYSIS

- 12.1 Emerson
  - 12.1.1 Company Details
  - 12.1.2 Electro-Pneumatic Positioner?s Product Offered
  - 12.1.3 Emerson Electro-Pneumatic Positioner?s Sales, Revenue, Price and Gross
- Margin (2017-2019)
  - 12.1.4 Main Business Overview
  - 12.1.5 Emerson News
- 12.2 Azbil Corporation
  - 12.2.1 Company Details
- 12.2.2 Electro-Pneumatic Positioner?s Product Offered



- 12.2.3 Azbil Corporation Electro-Pneumatic Positioner?s Sales, Revenue, Price and Gross Margin (2017-2019)
  - 12.2.4 Main Business Overview
  - 12.2.5 Azbil Corporation News
- 12.3 Flowserve
  - 12.3.1 Company Details
  - 12.3.2 Electro-Pneumatic Positioner?s Product Offered
- 12.3.3 Flowserve Electro-Pneumatic Positioner?s Sales, Revenue, Price and Gross Margin (2017-2019)
  - 12.3.4 Main Business Overview
  - 12.3.5 Flowserve News
- 12.4 Rotork
  - 12.4.1 Company Details
  - 12.4.2 Electro-Pneumatic Positioner?s Product Offered
- 12.4.3 Rotork Electro-Pneumatic Positioner?s Sales, Revenue, Price and Gross

# Margin (2017-2019)

- 12.4.4 Main Business Overview
- 12.4.5 Rotork News
- 12.5 SAMSON
  - 12.5.1 Company Details
  - 12.5.2 Electro-Pneumatic Positioner?s Product Offered
- 12.5.3 SAMSON Electro-Pneumatic Positioner?s Sales, Revenue, Price and Gross
- Margin (2017-2019)
  - 12.5.4 Main Business Overview
  - 12.5.5 SAMSON News
- 12.6 Siemens
  - 12.6.1 Company Details
  - 12.6.2 Electro-Pneumatic Positioner?s Product Offered
- 12.6.3 Siemens Electro-Pneumatic Positioner?s Sales, Revenue, Price and Gross
- Margin (2017-2019)
  - 12.6.4 Main Business Overview
  - 12.6.5 Siemens News
- 12.7 SMC
  - 12.7.1 Company Details
  - 12.7.2 Electro-Pneumatic Positioner?s Product Offered
- 12.7.3 SMC Electro-Pneumatic Positioner?s Sales, Revenue, Price and Gross Margin (2017-2019)
  - 12.7.4 Main Business Overview
  - 12.7.5 SMC News



#### 12.8 ABB

- 12.8.1 Company Details
- 12.8.2 Electro-Pneumatic Positioner?s Product Offered
- 12.8.3 ABB Electro-Pneumatic Positioner?s Sales, Revenue, Price and Gross Margin (2017-2019)
  - 12.8.4 Main Business Overview
  - 12.8.5 ABB News
- 12.9 Metso
  - 12.9.1 Company Details
  - 12.9.2 Electro-Pneumatic Positioner?s Product Offered
- 12.9.3 Metso Electro-Pneumatic Positioner?s Sales, Revenue, Price and Gross Margin (2017-2019)
  - 12.9.4 Main Business Overview
  - 12.9.5 Metso News
- 12.10 General Electric
  - 12.10.1 Company Details
  - 12.10.2 Electro-Pneumatic Positioner?s Product Offered
- 12.10.3 General Electric Electro-Pneumatic Positioner?s Sales, Revenue, Price and Gross Margin (2017-2019)
  - 12.10.4 Main Business Overview
  - 12.10.5 General Electric News
- 12.11 VRG Controls
- 12.12 EAA Electric Group
- 12.13 Valve Related Controls (VRC)
- 12.14 B?rkert
- 12.15 GEMU Group
- 12.16 Nihon KOSO Co.,Ltd
- 12.17 Bray International
- 12.18 Schneider Electric

# 13 RESEARCH FINDINGS AND CONCLUSION



# **List Of Tables**

#### LIST OF TABLES AND FIGURES

Figure Picture of Electro-Pneumatic Positioner?s

Table Product Specifications of Electro-Pneumatic Positioner?s

Figure Electro-Pneumatic Positioner?s Report Years Considered

Figure Market Research Methodology

Figure Global Electro-Pneumatic Positioner?s Consumption Growth Rate 2014-2024 (K Units)

Figure Global Electro-Pneumatic Positioner?s Value Growth Rate 2014-2024 (\$ Millions)

Table Electro-Pneumatic Positioner?s Consumption CAGR by Region 2014-2024 (\$ Millions)

Figure Product Picture of Electro-Pneumatic Single Acting Positioners

Table Major Players of Electro-Pneumatic Single Acting Positioners

Figure Product Picture of Electro-Pneumatic Double Acting Positioners

Table Major Players of Electro-Pneumatic Double Acting Positioners

Table Global Consumption Sales by Type (2014-2019)

Table Global Electro-Pneumatic Positioner?s Consumption Market Share by Type (2014-2019)

Figure Global Electro-Pneumatic Positioner?s Consumption Market Share by Type (2014-2019)

Table Global Electro-Pneumatic Positioner?s Revenue by Type (2014-2019) (\$ million)

Table Global Electro-Pneumatic Positioner?s Value Market Share by Type (2014-2019) (\$ Millions)

Figure Global Electro-Pneumatic Positioner?s Value Market Share by Type (2014-2019)

Table Global Electro-Pneumatic Positioner?s Sale Price by Type (2014-2019)

Figure Electro-Pneumatic Positioner?s Consumed in Oil and Gas

Figure Global Electro-Pneumatic Positioner?s Market: Oil and Gas (2014-2019) (K Units)

Figure Global Electro-Pneumatic Positioner?s Market: Oil and Gas (2014-2019) (\$ Millions)

Figure Electro-Pneumatic Positioner?s Consumed in Chemical

Figure Global Electro-Pneumatic Positioner?s Market: Chemical (2014-2019) (K Units)

Figure Global Electro-Pneumatic Positioner?s Market: Chemical (2014-2019) (\$

Millions)

Figure Electro-Pneumatic Positioner?s Consumed in Pharmaceutical manufacturing Figure Global Electro-Pneumatic Positioner?s Market: Pharmaceutical manufacturing



(2014-2019) (K Units)

Figure Global Electro-Pneumatic Positioner?s Market: Pharmaceutical manufacturing (2014-2019) (\$ Millions)

Figure Electro-Pneumatic Positioner?s Consumed in Others

Figure Global Electro-Pneumatic Positioner?s Market: Others (2014-2019) (K Units)

Figure Global Electro-Pneumatic Positioner?s Market: Others (2014-2019) (\$ Millions)

Table Global Consumption Sales by Application (2014-2019)

Table Global Electro-Pneumatic Positioner?s Consumption Market Share by Application (2014-2019)

Figure Global Electro-Pneumatic Positioner?s Consumption Market Share by Application (2014-2019)

Table Global Electro-Pneumatic Positioner?s Value by Application (2014-2019)

Table Global Electro-Pneumatic Positioner?s Value Market Share by Application (2014-2019)

Figure Global Electro-Pneumatic Positioner?s Value Market Share by Application (2014-2019)

Table Global Electro-Pneumatic Positioner?s Sale Price by Application (2014-2019)
Table Global Electro-Pneumatic Positioner?s Sales by Manufacturers (2017-2019) (K

Units)

Table Global Electro-Pneumatic Positioner?s Sales Market Share by Manufacturers (2017-2019)

Figure Global Electro-Pneumatic Positioner?s Sales Market Share by Manufacturers in 2017

Figure Global Electro-Pneumatic Positioner?s Sales Market Share by Manufacturers in 2018

Table Global Electro-Pneumatic Positioner?s Revenue by Manufacturers (2017-2019) (\$ Millions)

Table Global Electro-Pneumatic Positioner?s Revenue Market Share by Manufacturers (2017-2019)

Figure Global Electro-Pneumatic Positioner?s Revenue Market Share by Manufacturers in 2017

Figure Global Electro-Pneumatic Positioner?s Revenue Market Share by Manufacturers in 2018

Table Global Electro-Pneumatic Positioner?s Sale Price by Manufacturers (2017-2019)

Figure Global Electro-Pneumatic Positioner?s Sale Price by Manufacturers in 2018

Table Global Electro-Pneumatic Positioner?s Manufacturing Base Distribution and

Sales Area by Manufacturers

Table Players Electro-Pneumatic Positioner?s Products Offered

Table Electro-Pneumatic Positioner?s Concentration Ratio (CR3, CR5 and CR10)



(2017-2019)

Table Global Electro-Pneumatic Positioner?s Consumption by Regions 2014-2019 (K Units)

Table Global Electro-Pneumatic Positioner?s Consumption Market Share by Regions 2014-2019

Figure Global Electro-Pneumatic Positioner?s Consumption Market Share by Regions 2014-2019

Table Global Electro-Pneumatic Positioner?s Value by Regions 2014-2019 (\$ Millions) Table Global Electro-Pneumatic Positioner?s Value Market Share by Regions 2014-2019

Figure Global Electro-Pneumatic Positioner?s Value Market Share by Regions 2014-2019

Figure Americas Electro-Pneumatic Positioner?s Consumption 2014-2019 (K Units)

Figure Americas Electro-Pneumatic Positioner?s Value 2014-2019 (\$ Millions)

Figure APAC Electro-Pneumatic Positioner?s Consumption 2014-2019 (K Units)

Figure APAC Electro-Pneumatic Positioner?s Value 2014-2019 (\$ Millions)

Figure Europe Electro-Pneumatic Positioner?s Consumption 2014-2019 (K Units)

Figure Europe Electro-Pneumatic Positioner?s Value 2014-2019 (\$ Millions)

Figure Middle East & Africa Electro-Pneumatic Positioner?s Consumption 2014-2019 (K Units)

Figure Middle East & Africa Electro-Pneumatic Positioner?s Value 2014-2019 (\$ Millions)

Table Americas Electro-Pneumatic Positioner?s Consumption by Countries (2014-2019) (K Units)

Table Americas Electro-Pneumatic Positioner?s Consumption Market Share by Countries (2014-2019)

Figure Americas Electro-Pneumatic Positioner?s Consumption Market Share by Countries in 2018

Table Americas Electro-Pneumatic Positioner?s Value by Countries (2014-2019) (\$ Millions)

Table Americas Electro-Pneumatic Positioner?s Value Market Share by Countries (2014-2019)

Figure Americas Electro-Pneumatic Positioner?s Value Market Share by Countries in 2018

Table Americas Electro-Pneumatic Positioner?s Consumption by Type (2014-2019) (K Units)

Table Americas Electro-Pneumatic Positioner?s Consumption Market Share by Type (2014-2019)

Figure Americas Electro-Pneumatic Positioner?s Consumption Market Share by Type in



#### 2018

Table Americas Electro-Pneumatic Positioner?s Consumption by Application (2014-2019) (K Units)

Table Americas Electro-Pneumatic Positioner?s Consumption Market Share by Application (2014-2019)

Figure Americas Electro-Pneumatic Positioner?s Consumption Market Share by Application in 2018

Figure United States Electro-Pneumatic Positioner?s Consumption Growth 2014-2019 (K Units)

Figure United States Electro-Pneumatic Positioner?s Value Growth 2014-2019 (\$ Millions)

Figure Canada Electro-Pneumatic Positioner?s Consumption Growth 2014-2019 (K Units)

Figure Canada Electro-Pneumatic Positioner?s Value Growth 2014-2019 (\$ Millions) Figure Mexico Electro-Pneumatic Positioner?s Consumption Growth 2014-2019 (K Units)

Figure Mexico Electro-Pneumatic Positioner?s Value Growth 2014-2019 (\$ Millions) Table APAC Electro-Pneumatic Positioner?s Consumption by Countries (2014-2019) (K Units)

Table APAC Electro-Pneumatic Positioner?s Consumption Market Share by Countries (2014-2019)

Figure APAC Electro-Pneumatic Positioner?s Consumption Market Share by Countries in 2018

Table APAC Electro-Pneumatic Positioner?s Value by Countries (2014-2019) (\$ Millions)

Table APAC Electro-Pneumatic Positioner?s Value Market Share by Countries (2014-2019)

Figure APAC Electro-Pneumatic Positioner?s Value Market Share by Countries in 2018 Table APAC Electro-Pneumatic Positioner?s Consumption by Type (2014-2019) (K Units)

Table APAC Electro-Pneumatic Positioner?s Consumption Market Share by Type (2014-2019)

Figure APAC Electro-Pneumatic Positioner?s Consumption Market Share by Type in 2018

Table APAC Electro-Pneumatic Positioner?s Consumption by Application (2014-2019) (K Units)

Table APAC Electro-Pneumatic Positioner?s Consumption Market Share by Application (2014-2019)

Figure APAC Electro-Pneumatic Positioner?s Consumption Market Share by



Application in 2018

Figure China Electro-Pneumatic Positioner?s Consumption Growth 2014-2019 (K Units)

Figure China Electro-Pneumatic Positioner?s Value Growth 2014-2019 (\$ Millions)

Figure Japan Electro-Pneumatic Positioner?s Consumption Growth 2014-2019 (K Units)

Figure Japan Electro-Pneumatic Positioner?s Value Growth 2014-2019 (\$ Millions)

Figure Korea Electro-Pneumatic Positioner?s Consumption Growth 2014-2019 (K Units)

Figure Korea Electro-Pneumatic Positioner?s Value Growth 2014-2019 (\$ Millions)

Figure Southeast Asia Electro-Pneumatic Positioner?s Consumption Growth 2014-2019 (K Units)

Figure Southeast Asia Electro-Pneumatic Positioner?s Value Growth 2014-2019 (\$ Millions)

Figure India Electro-Pneumatic Positioner?s Consumption Growth 2014-2019 (K Units)

Figure India Electro-Pneumatic Positioner?s Value Growth 2014-2019 (\$ Millions)

Figure Australia Electro-Pneumatic Positioner?s Consumption Growth 2014-2019 (K Units)

Figure Australia Electro-Pneumatic Positioner?s Value Growth 2014-2019 (\$ Millions)

Table Europe Electro-Pneumatic Positioner?s Consumption by Countries (2014-2019) (K Units)

Table Europe Electro-Pneumatic Positioner?s Consumption Market Share by Countries (2014-2019)

Figure Europe Electro-Pneumatic Positioner?s Consumption Market Share by Countries in 2018

Table Europe Electro-Pneumatic Positioner?s Value by Countries (2014-2019) (\$ Millions)

Table Europe Electro-Pneumatic Positioner?s Value Market Share by Countries (2014-2019)

Figure Europe Electro-Pneumatic Positioner?s Value Market Share by Countries in 2018

Table Europe Electro-Pneumatic Positioner?s Consumption by Type (2014-2019) (K Units)

Table Europe Electro-Pneumatic Positioner?s Consumption Market Share by Type (2014-2019)

Figure Europe Electro-Pneumatic Positioner?s Consumption Market Share by Type in 2018

Table Europe Electro-Pneumatic Positioner?s Consumption by Application (2014-2019) (K Units)

Table Europe Electro-Pneumatic Positioner?s Consumption Market Share by Application (2014-2019)

Figure Europe Electro-Pneumatic Positioner?s Consumption Market Share by



Application in 2018

Figure Germany Electro-Pneumatic Positioner?s Consumption Growth 2014-2019 (K Units)

Figure Germany Electro-Pneumatic Positioner?s Value Growth 2014-2019 (\$ Millions) Figure France Electro-Pneumatic Positioner?s Consumption Growth 2014-2019 (K Units)

Figure France Electro-Pneumatic Positioner?s Value Growth 2014-2019 (\$ Millions)

Figure UK Electro-Pneumatic Positioner?s Consumption Growth 2014-2019 (K Units)

Figure UK Electro-Pneumatic Positioner?s Value Growth 2014-2019 (\$ Millions)

Figure Italy Electro-Pneumatic Positioner?s Consumption Growth 2014-2019 (K Units)

Figure Italy Electro-Pneumatic Positioner?s Value Growth 2014-2019 (\$ Millions)

Figure Russia Electro-Pneumatic Positioner?s Consumption Growth 2014-2019 (K Units)

Figure Russia Electro-Pneumatic Positioner?s Value Growth 2014-2019 (\$ Millions)

Figure Spain Electro-Pneumatic Positioner?s Consumption Growth 2014-2019 (K Units)

Figure Spain Electro-Pneumatic Positioner?s Value Growth 2014-2019 (\$ Millions)

Table Middle East & Africa Electro-Pneumatic Positioner?s Consumption by Countries (2014-2019) (K Units)

Table Middle East & Africa Electro-Pneumatic Positioner?s Consumption Market Share by Countries (2014-2019)

Figure Middle East & Africa Electro-Pneumatic Positioner?s Consumption Market Share by Countries in 2018

Table Middle East & Africa Electro-Pneumatic Positioner?s Value by Countries (2014-2019) (\$ Millions)

Table Middle East & Africa Electro-Pneumatic Positioner?s Value Market Share by Countries (2014-2019)

Figure Middle East & Africa Electro-Pneumatic Positioner?s Value Market Share by Countries in 2018

Table Middle East & Africa Electro-Pneumatic Positioner?s Consumption by Type (2014-2019) (K Units)

Table Middle East & Africa Electro-Pneumatic Positioner?s Consumption Market Share by Type (2014-2019)

Figure Middle East & Africa Electro-Pneumatic Positioner?s Consumption Market Share by Type in 2018

Table Middle East & Africa Electro-Pneumatic Positioner?s Consumption by Application (2014-2019) (K Units)

Table Middle East & Africa Electro-Pneumatic Positioner?s Consumption Market Share by Application (2014-2019)

Figure Middle East & Africa Electro-Pneumatic Positioner?s Consumption Market Share



by Application in 2018

Figure Egypt Electro-Pneumatic Positioner?s Consumption Growth 2014-2019 (K Units)

Figure Egypt Electro-Pneumatic Positioner?s Value Growth 2014-2019 (\$ Millions)

Figure South Africa Electro-Pneumatic Positioner?s Consumption Growth 2014-2019 (K Units)

Figure South Africa Electro-Pneumatic Positioner?s Value Growth 2014-2019 (\$ Millions)

Figure Israel Electro-Pneumatic Positioner?s Consumption Growth 2014-2019 (K Units)

Figure Israel Electro-Pneumatic Positioner?s Value Growth 2014-2019 (\$ Millions)

Figure Turkey Electro-Pneumatic Positioner?s Consumption Growth 2014-2019 (K Units)

Figure Turkey Electro-Pneumatic Positioner?s Value Growth 2014-2019 (\$ Millions)

Figure GCC Countries Electro-Pneumatic Positioner?s Consumption Growth 2014-2019 (K Units)

Figure GCC Countries Electro-Pneumatic Positioner?s Value Growth 2014-2019 (\$ Millions)

Table Electro-Pneumatic Positioner?s Distributors List

Table Electro-Pneumatic Positioner?s Customer List

Figure Global Electro-Pneumatic Positioner?s Consumption Growth Rate Forecast (2019-2024) (K Units)

Figure Global Electro-Pneumatic Positioner?s Value Growth Rate Forecast (2019-2024) (\$ Millions)

Table Global Electro-Pneumatic Positioner?s Consumption Forecast by Countries (2019-2024) (K Units)

Table Global Electro-Pneumatic Positioner?s Consumption Market Forecast by Regions Table Global Electro-Pneumatic Positioner?s Value Forecast by Countries (2019-2024) (\$ Millions)

Table Global Electro-Pneumatic Positioner?s Value Market Share Forecast by Regions

Figure Americas Electro-Pneumatic Positioner?s Consumption 2019-2024 (K Units)

Figure Americas Electro-Pneumatic Positioner?s Value 2019-2024 (\$ Millions)

Figure APAC Electro-Pneumatic Positioner?s Consumption 2019-2024 (K Units)

Figure APAC Electro-Pneumatic Positioner?s Value 2019-2024 (\$ Millions)

Figure Europe Electro-Pneumatic Positioner?s Consumption 2019-2024 (K Units)

Figure Europe Electro-Pneumatic Positioner?s Value 2019-2024 (\$ Millions)

Figure Middle East & Africa Electro-Pneumatic Positioner?s Consumption 2019-2024 (K Units)

Figure Middle East & Africa Electro-Pneumatic Positioner?s Value 2019-2024 (\$ Millions)

Figure United States Electro-Pneumatic Positioner?s Consumption 2019-2024 (K Units)



Figure United States Electro-Pneumatic Positioner?s Value 2019-2024 (\$ Millions) Figure Canada Electro-Pneumatic Positioner?s Consumption 2019-2024 (K Units) Figure Canada Electro-Pneumatic Positioner?s Value 2019-2024 (\$ Millions) Figure Mexico Electro-Pneumatic Positioner?s Consumption 2019-2024 (K Units) Figure Mexico Electro-Pneumatic Positioner?s Value 2019-2024 (\$ Millions) Figure Brazil Electro-Pneumatic Positioner?s Consumption 2019-2024 (K Units) Figure Brazil Electro-Pneumatic Positioner?s Value 2019-2024 (\$ Millions) Figure China Electro-Pneumatic Positioner?s Consumption 2019-2024 (K Units) Figure China Electro-Pneumatic Positioner?s Value 2019-2024 (\$ Millions) Figure Japan Electro-Pneumatic Positioner?s Consumption 2019-2024 (K Units) Figure Japan Electro-Pneumatic Positioner?s Value 2019-2024 (\$ Millions) Figure Korea Electro-Pneumatic Positioner?s Consumption 2019-2024 (K Units) Figure Korea Electro-Pneumatic Positioner?s Value 2019-2024 (\$ Millions) Figure Southeast Asia Electro-Pneumatic Positioner?s Consumption 2019-2024 (K Units) Figure Southeast Asia Electro-Pneumatic Positioner?s Value 2019-2024 (\$ Millions) Figure India Electro-Pneumatic Positioner?s Consumption 2019-2024 (K Units) Figure India Electro-Pneumatic Positioner?s Value 2019-2024 (\$ Millions) Figure Australia Electro-Pneumatic Positioner?s Consumption 2019-2024 (K Units) Figure Australia Electro-Pneumatic Positioner?s Value 2019-2024 (\$ Millions) Figure Germany Electro-Pneumatic Positioner?s Consumption 2019-2024 (K Units) Figure Germany Electro-Pneumatic Positioner?s Value 2019-2024 (\$ Millions) Figure France Electro-Pneumatic Positioner?s Consumption 2019-2024 (K Units) Figure France Electro-Pneumatic Positioner?s Value 2019-2024 (\$ Millions) Figure UK Electro-Pneumatic Positioner?s Consumption 2019-2024 (K Units) Figure UK Electro-Pneumatic Positioner?s Value 2019-2024 (\$ Millions) Figure Italy Electro-Pneumatic Positioner?s Consumption 2019-2024 (K Units) Figure Italy Electro-Pneumatic Positioner?s Value 2019-2024 (\$ Millions) Figure Russia Electro-Pneumatic Positioner?s Consumption 2019-2024 (K Units) Figure Russia Electro-Pneumatic Positioner?s Value 2019-2024 (\$ Millions) Figure Spain Electro-Pneumatic Positioner?s Consumption 2019-2024 (K Units) Figure Spain Electro-Pneumatic Positioner?s Value 2019-2024 (\$ Millions) Figure Egypt Electro-Pneumatic Positioner?s Consumption 2019-2024 (K Units) Figure Egypt Electro-Pneumatic Positioner?s Value 2019-2024 (\$ Millions) Figure South Africa Electro-Pneumatic Positioner?s Consumption 2019-2024 (K Units) Figure South Africa Electro-Pneumatic Positioner?s Value 2019-2024 (\$ Millions) Figure Israel Electro-Pneumatic Positioner?s Consumption 2019-2024 (K Units) Figure Israel Electro-Pneumatic Positioner?s Value 2019-2024 (\$ Millions) Figure Turkey Electro-Pneumatic Positioner?s Consumption 2019-2024 (K Units)



Figure Turkey Electro-Pneumatic Positioner?s Value 2019-2024 (\$ Millions)
Figure GCC Countries Electro-Pneumatic Positioner?s Consumption 2019-2024 (K

Units)

Figure GCC Countries Electro-Pneumatic Positioner?s Value 2019-2024 (\$ Millions)

Table Global Electro-Pneumatic Positioner?s Consumption Forecast by Type (2019-2024) (K Units)

Table Global Electro-Pneumatic Positioner?s Consumption Market Share Forecast by Type (2019-2024)

Table Global Electro-Pneumatic Positioner?s Value Forecast by Type (2019-2024) (\$ Millions)

Table Global Electro-Pneumatic Positioner?s Value Market Share Forecast by Type (2019-2024)

Table Global Electro-Pneumatic Positioner?s Consumption Forecast by Application (2019-2024) (K Units)

Table Global Electro-Pneumatic Positioner?s Consumption Market Share Forecast by Application (2019-2024)

Table Global Electro-Pneumatic Positioner?s Value Forecast by Application (2019-2024) (\$ Millions)

Table Global Electro-Pneumatic Positioner?s Value Market Share Forecast by Application (2019-2024)

Table Emerson Basic Information, Manufacturing Base, Sales Area and Its Competitors Table Emerson Electro-Pneumatic Positioner?s Sales, Revenue, Price and Gross Margin (2017-2019)

Figure Emerson Electro-Pneumatic Positioner?s Market Share (2017-2019)

Table Azbil Corporation Basic Information, Manufacturing Base, Sales Area and Its Competitors

Table Azbil Corporation Electro-Pneumatic Positioner?s Sales, Revenue, Price and Gross Margin (2017-2019)

Figure Azbil Corporation Electro-Pneumatic Positioner?s Market Share (2017-2019) Table Flowserve Basic Information, Manufacturing Base, Sales Area and Its Competitors

Table Flowserve Electro-Pneumatic Positioner?s Sales, Revenue, Price and Gross Margin (2017-2019)

Figure Flowserve Electro-Pneumatic Positioner?s Market Share (2017-2019)

Table Rotork Basic Information, Manufacturing Base, Sales Area and Its Competitors Table Rotork Electro-Pneumatic Positioner?s Sales, Revenue, Price and Gross Margin (2017-2019)

Figure Rotork Electro-Pneumatic Positioner?s Market Share (2017-2019)

Table SAMSON Basic Information, Manufacturing Base, Sales Area and Its Competitors



Table SAMSON Electro-Pneumatic Positioner?s Sales, Revenue, Price and Gross Margin (2017-2019)

Figure SAMSON Electro-Pneumatic Positioner?s Market Share (2017-2019)

Table Siemens Basic Information, Manufacturing Base, Sales Area and Its Competitors Table Siemens Electro-Pneumatic Positioner?s Sales, Revenue, Price and Gross Margin (2017-2019)

Figure Siemens Electro-Pneumatic Positioner?s Market Share (2017-2019)

Table SMC Basic Information, Manufacturing Base, Sales Area and Its Competitors Table SMC Electro-Pneumatic Positioner?s Sales, Revenue, Price and Gross Margin (2017-2019)

Figure SMC Electro-Pneumatic Positioner?s Market Share (2017-2019)

Table ABB Basic Information, Manufacturing Base, Sales Area and Its Competitors Table ABB Electro-Pneumatic Positioner?s Sales, Revenue, Price and Gross Margin (2017-2019)

Figure ABB Electro-Pneumatic Positioner?s Market Share (2017-2019)

Table Metso Basic Information, Manufacturing Base, Sales Area and Its Competitors Table Metso Electro-Pneumatic Positioner?s Sales, Revenue, Price and Gross Margin (2017-2019)

Figure Metso Electro-Pneumatic Positioner?s Market Share (2017-2019)

Table General Electric Basic Information, Manufacturing Base, Sales Area and Its Competitors

Table General Electric Electro-Pneumatic Positioner?s Sales, Revenue, Price and Gross Margin (2017-2019)

Figure General Electric Electro-Pneumatic Positioner?s Market Share (2017-2019) Table VRG Controls Basic Information, Manufacturing Base, Sales Area and Its Competitors

Table EAA Electric Group Basic Information, Manufacturing Base, Sales Area and Its Competitors

Table Valve Related Controls (VRC) Basic Information, Manufacturing Base, Sales Area and Its Competitors

Table B?rkert Basic Information, Manufacturing Base, Sales Area and Its Competitors Table GEMU Group Basic Information, Manufacturing Base, Sales Area and Its Competitors

Table Nihon KOSO Co.,Ltd Basic Information, Manufacturing Base, Sales Area and Its Competitors

Table Bray International Basic Information, Manufacturing Base, Sales Area and Its Competitors

Table Schneider Electric Basic Information, Manufacturing Base, Sales Area and Its Competitors



## I would like to order

Product name: Global Electro-Pneumatic Positioner?s Market Growth 2019-2024

Product link: https://marketpublishers.com/r/G39443C98948EN.html

Price: US\$ 3,660.00 (Single User License / Electronic Delivery)

If you want to order Corporate License or Hard Copy, please, contact our Customer

Service:

info@marketpublishers.com

# **Payment**

To pay by Credit Card (Visa, MasterCard, American Express, PayPal), please, click button on product page <a href="https://marketpublishers.com/r/G39443C98948EN.html">https://marketpublishers.com/r/G39443C98948EN.html</a>

To pay by Wire Transfer, please, fill in your contact details in the form below:

First name:	
Last name:	
Email:	
Company:	
Address:	
City:	
Zip code:	
Country:	
Tel:	
Fax:	
Your message:	
	**All fields are required
	Custumer signature

Please, note that by ordering from marketpublishers.com you are agreeing to our Terms & Conditions at <a href="https://marketpublishers.com/docs/terms.html">https://marketpublishers.com/docs/terms.html</a>

To place an order via fax simply print this form, fill in the information below and fax the completed form to +44 20 7900 3970