

Global Electric Travel Trailer Market Growth 2023-2029

https://marketpublishers.com/r/G5C14D610D97EN.html

Date: November 2023

Pages: 143

Price: US\$ 3,660.00 (Single User License)

ID: G5C14D610D97EN

Abstracts

The report requires updating with new data and is sent in 48 hours after order is placed.

According to our LPI (LP Information) latest study, the global Electric Travel Trailer market size was valued at US\$ million in 2022. With growing demand in downstream market, the Electric Travel Trailer is forecast to a readjusted size of US\$ million by 2029 with a CAGR of % during review period.

The research report highlights the growth potential of the global Electric Travel Trailer market. Electric Travel Trailer are expected to show stable growth in the future market. However, product differentiation, reducing costs, and supply chain optimization remain crucial for the widespread adoption of Electric Travel Trailer. Market players need to invest in research and development, forge strategic partnerships, and align their offerings with evolving consumer preferences to capitalize on the immense opportunities presented by the Electric Travel Trailer market.

An Electric Travel Trailer is a travel trailer or RV (Recreational Vehicle) that incorporates electricity for various functions. The travel trailer is equipped with an electric propulsion system that makes it electric.

Key Features:

The report on Electric Travel Trailer market reflects various aspects and provide valuable insights into the industry.

Market Size and Growth: The research report provide an overview of the current size and growth of the Electric Travel Trailer market. It may include historical data, market segmentation by Type (e.g., Small Type, Medium Type), and regional breakdowns.



Market Drivers and Challenges: The report can identify and analyse the factors driving the growth of the Electric Travel Trailer market, such as government regulations, environmental concerns, technological advancements, and changing consumer preferences. It can also highlight the challenges faced by the industry, including infrastructure limitations, range anxiety, and high upfront costs.

Competitive Landscape: The research report provides analysis of the competitive landscape within the Electric Travel Trailer market. It includes profiles of key players, their market share, strategies, and product offerings. The report can also highlight emerging players and their potential impact on the market.

Technological Developments: The research report can delve into the latest technological developments in the Electric Travel Trailer industry. This include advancements in Electric Travel Trailer technology, Electric Travel Trailer new entrants, Electric Travel Trailer new investment, and other innovations that are shaping the future of Electric Travel Trailer.

Downstream Procumbent Preference: The report can shed light on customer procumbent behaviour and adoption trends in the Electric Travel Trailer market. It includes factors influencing customer 'purchasing decisions, preferences for Electric Travel Trailer product.

Government Policies and Incentives: The research report analyse the impact of government policies and incentives on the Electric Travel Trailer market. This may include an assessment of regulatory frameworks, subsidies, tax incentives, and other measures aimed at promoting Electric Travel Trailer market. The report also evaluates the effectiveness of these policies in driving market growth.

Environmental Impact and Sustainability: The research report assess the environmental impact and sustainability aspects of the Electric Travel Trailer market.

Market Forecasts and Future Outlook: Based on the analysis conducted, the research report provide market forecasts and outlook for the Electric Travel Trailer industry. This includes projections of market size, growth rates, regional trends, and predictions on technological advancements and policy developments.

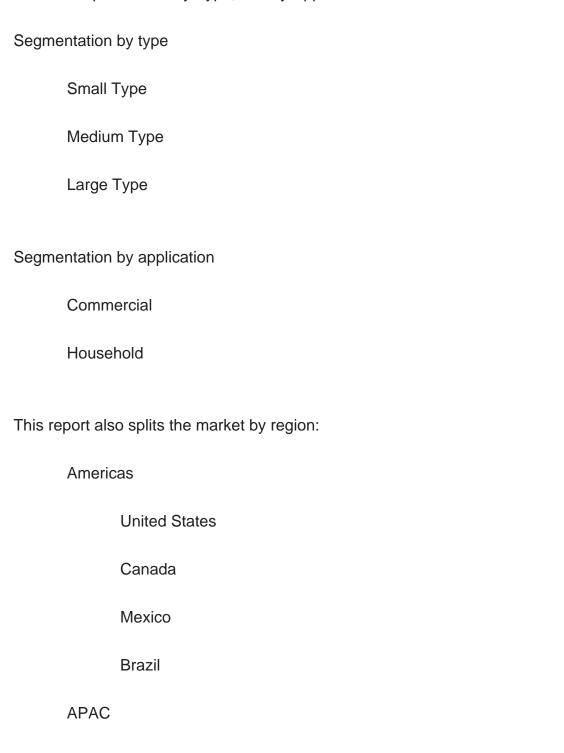
Recommendations and Opportunities: The report conclude with recommendations for industry stakeholders, policymakers, and investors. It highlights potential opportunities for market players to capitalize on emerging trends, overcome challenges, and



contribute to the growth and development of the Electric Travel Trailer market.

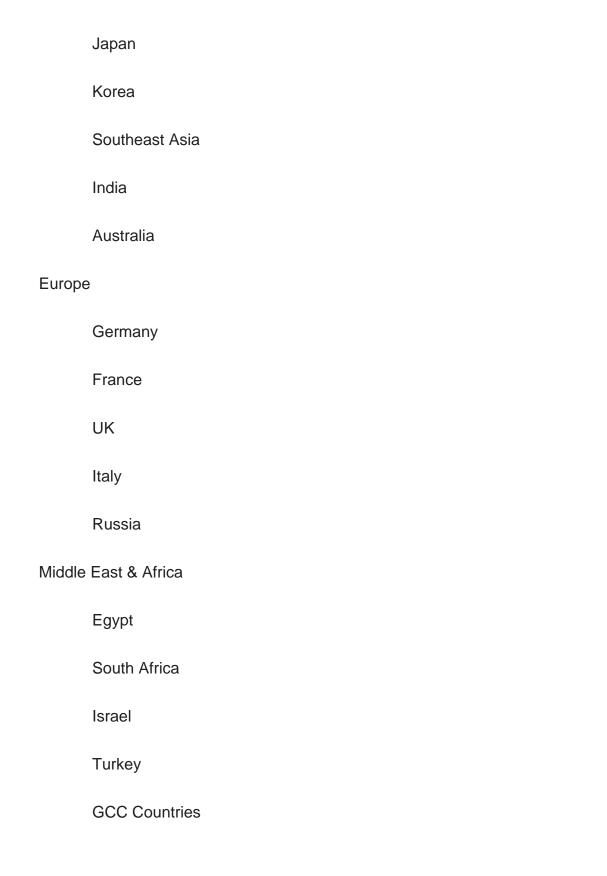
Market Segmentation:

Electric Travel Trailer market is split by Type and by Application. For the period 2018-2029, the growth among segments provides accurate calculations and forecasts for consumption value by Type, and by Application in terms of volume and value.



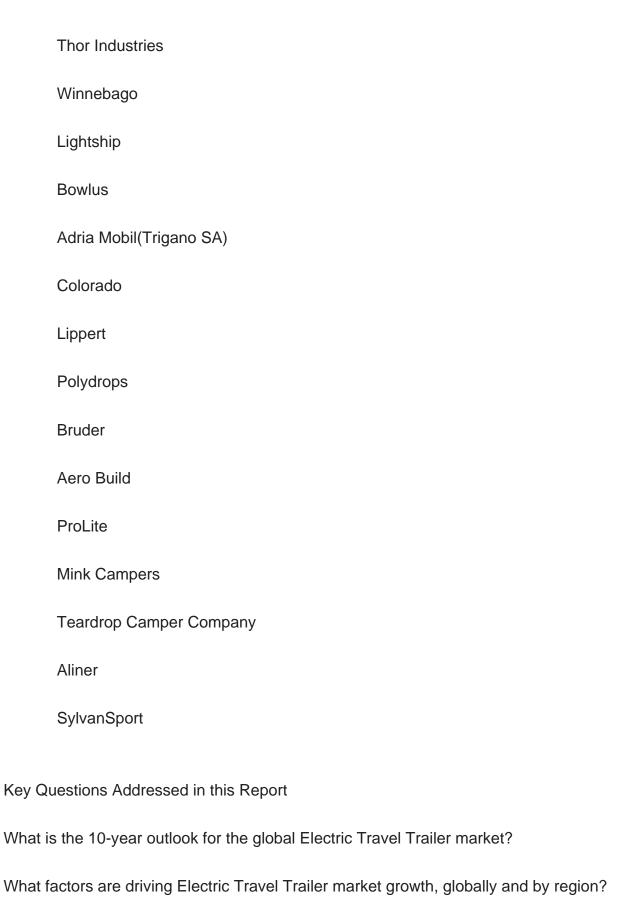
China





The below companies that are profiled have been selected based on inputs gathered from primary experts and analyzing the company's coverage, product portfolio, its market penetration.





Which technologies are poised for the fastest growth by market and region?



How do Electric Travel Trailer market opportunities vary by end market size?

How does Electric Travel Trailer break out type, application?



Contents

1 SCOPE OF THE REPORT

- 1.1 Market Introduction
- 1.2 Years Considered
- 1.3 Research Objectives
- 1.4 Market Research Methodology
- 1.5 Research Process and Data Source
- 1.6 Economic Indicators
- 1.7 Currency Considered
- 1.8 Market Estimation Caveats

2 EXECUTIVE SUMMARY

- 2.1 World Market Overview
 - 2.1.1 Global Electric Travel Trailer Annual Sales 2018-2029
- 2.1.2 World Current & Future Analysis for Electric Travel Trailer by Geographic Region, 2018, 2022 & 2029
- 2.1.3 World Current & Future Analysis for Electric Travel Trailer by Country/Region, 2018, 2022 & 2029
- 2.2 Electric Travel Trailer Segment by Type
 - 2.2.1 Small Type
 - 2.2.2 Medium Type
 - 2.2.3 Large Type
- 2.3 Electric Travel Trailer Sales by Type
- 2.3.1 Global Electric Travel Trailer Sales Market Share by Type (2018-2023)
- 2.3.2 Global Electric Travel Trailer Revenue and Market Share by Type (2018-2023)
- 2.3.3 Global Electric Travel Trailer Sale Price by Type (2018-2023)
- 2.4 Electric Travel Trailer Segment by Application
 - 2.4.1 Commercial
 - 2.4.2 Household
- 2.5 Electric Travel Trailer Sales by Application
 - 2.5.1 Global Electric Travel Trailer Sale Market Share by Application (2018-2023)
- 2.5.2 Global Electric Travel Trailer Revenue and Market Share by Application (2018-2023)
 - 2.5.3 Global Electric Travel Trailer Sale Price by Application (2018-2023)

3 GLOBAL ELECTRIC TRAVEL TRAILER BY COMPANY



- 3.1 Global Electric Travel Trailer Breakdown Data by Company
 - 3.1.1 Global Electric Travel Trailer Annual Sales by Company (2018-2023)
 - 3.1.2 Global Electric Travel Trailer Sales Market Share by Company (2018-2023)
- 3.2 Global Electric Travel Trailer Annual Revenue by Company (2018-2023)
 - 3.2.1 Global Electric Travel Trailer Revenue by Company (2018-2023)
 - 3.2.2 Global Electric Travel Trailer Revenue Market Share by Company (2018-2023)
- 3.3 Global Electric Travel Trailer Sale Price by Company
- 3.4 Key Manufacturers Electric Travel Trailer Producing Area Distribution, Sales Area, Product Type
 - 3.4.1 Key Manufacturers Electric Travel Trailer Product Location Distribution
 - 3.4.2 Players Electric Travel Trailer Products Offered
- 3.5 Market Concentration Rate Analysis
 - 3.5.1 Competition Landscape Analysis
 - 3.5.2 Concentration Ratio (CR3, CR5 and CR10) & (2018-2023)
- 3.6 New Products and Potential Entrants
- 3.7 Mergers & Acquisitions, Expansion

4 WORLD HISTORIC REVIEW FOR ELECTRIC TRAVEL TRAILER BY GEOGRAPHIC REGION

- 4.1 World Historic Electric Travel Trailer Market Size by Geographic Region (2018-2023)
 - 4.1.1 Global Electric Travel Trailer Annual Sales by Geographic Region (2018-2023)
- 4.1.2 Global Electric Travel Trailer Annual Revenue by Geographic Region (2018-2023)
- 4.2 World Historic Electric Travel Trailer Market Size by Country/Region (2018-2023)
- 4.2.1 Global Electric Travel Trailer Annual Sales by Country/Region (2018-2023)
- 4.2.2 Global Electric Travel Trailer Annual Revenue by Country/Region (2018-2023)
- 4.3 Americas Electric Travel Trailer Sales Growth
- 4.4 APAC Electric Travel Trailer Sales Growth
- 4.5 Europe Electric Travel Trailer Sales Growth
- 4.6 Middle East & Africa Electric Travel Trailer Sales Growth

5 AMERICAS

- 5.1 Americas Electric Travel Trailer Sales by Country
 - 5.1.1 Americas Electric Travel Trailer Sales by Country (2018-2023)
 - 5.1.2 Americas Electric Travel Trailer Revenue by Country (2018-2023)



- 5.2 Americas Electric Travel Trailer Sales by Type
- 5.3 Americas Electric Travel Trailer Sales by Application
- 5.4 United States
- 5.5 Canada
- 5.6 Mexico
- 5.7 Brazil

6 APAC

- 6.1 APAC Electric Travel Trailer Sales by Region
 - 6.1.1 APAC Electric Travel Trailer Sales by Region (2018-2023)
 - 6.1.2 APAC Electric Travel Trailer Revenue by Region (2018-2023)
- 6.2 APAC Electric Travel Trailer Sales by Type
- 6.3 APAC Electric Travel Trailer Sales by Application
- 6.4 China
- 6.5 Japan
- 6.6 South Korea
- 6.7 Southeast Asia
- 6.8 India
- 6.9 Australia
- 6.10 China Taiwan

7 EUROPE

- 7.1 Europe Electric Travel Trailer by Country
 - 7.1.1 Europe Electric Travel Trailer Sales by Country (2018-2023)
 - 7.1.2 Europe Electric Travel Trailer Revenue by Country (2018-2023)
- 7.2 Europe Electric Travel Trailer Sales by Type
- 7.3 Europe Electric Travel Trailer Sales by Application
- 7.4 Germany
- 7.5 France
- 7.6 UK
- 7.7 Italy
- 7.8 Russia

8 MIDDLE EAST & AFRICA

- 8.1 Middle East & Africa Electric Travel Trailer by Country
 - 8.1.1 Middle East & Africa Electric Travel Trailer Sales by Country (2018-2023)



- 8.1.2 Middle East & Africa Electric Travel Trailer Revenue by Country (2018-2023)
- 8.2 Middle East & Africa Electric Travel Trailer Sales by Type
- 8.3 Middle East & Africa Electric Travel Trailer Sales by Application
- 8.4 Egypt
- 8.5 South Africa
- 8.6 Israel
- 8.7 Turkey
- 8.8 GCC Countries

9 MARKET DRIVERS, CHALLENGES AND TRENDS

- 9.1 Market Drivers & Growth Opportunities
- 9.2 Market Challenges & Risks
- 9.3 Industry Trends

10 MANUFACTURING COST STRUCTURE ANALYSIS

- 10.1 Raw Material and Suppliers
- 10.2 Manufacturing Cost Structure Analysis of Electric Travel Trailer
- 10.3 Manufacturing Process Analysis of Electric Travel Trailer
- 10.4 Industry Chain Structure of Electric Travel Trailer

11 MARKETING, DISTRIBUTORS AND CUSTOMER

- 11.1 Sales Channel
 - 11.1.1 Direct Channels
 - 11.1.2 Indirect Channels
- 11.2 Electric Travel Trailer Distributors
- 11.3 Electric Travel Trailer Customer

12 WORLD FORECAST REVIEW FOR ELECTRIC TRAVEL TRAILER BY GEOGRAPHIC REGION

- 12.1 Global Electric Travel Trailer Market Size Forecast by Region
 - 12.1.1 Global Electric Travel Trailer Forecast by Region (2024-2029)
 - 12.1.2 Global Electric Travel Trailer Annual Revenue Forecast by Region (2024-2029)
- 12.2 Americas Forecast by Country
- 12.3 APAC Forecast by Region
- 12.4 Europe Forecast by Country



- 12.5 Middle East & Africa Forecast by Country
- 12.6 Global Electric Travel Trailer Forecast by Type
- 12.7 Global Electric Travel Trailer Forecast by Application

13 KEY PLAYERS ANALYSIS

- 13.1 Thor Industries
 - 13.1.1 Thor Industries Company Information
 - 13.1.2 Thor Industries Electric Travel Trailer Product Portfolios and Specifications
- 13.1.3 Thor Industries Electric Travel Trailer Sales, Revenue, Price and Gross Margin (2018-2023)
 - 13.1.4 Thor Industries Main Business Overview
 - 13.1.5 Thor Industries Latest Developments
- 13.2 Winnebago
 - 13.2.1 Winnebago Company Information
 - 13.2.2 Winnebago Electric Travel Trailer Product Portfolios and Specifications
- 13.2.3 Winnebago Electric Travel Trailer Sales, Revenue, Price and Gross Margin (2018-2023)
 - 13.2.4 Winnebago Main Business Overview
 - 13.2.5 Winnebago Latest Developments
- 13.3 Lightship
 - 13.3.1 Lightship Company Information
 - 13.3.2 Lightship Electric Travel Trailer Product Portfolios and Specifications
- 13.3.3 Lightship Electric Travel Trailer Sales, Revenue, Price and Gross Margin (2018-2023)
 - 13.3.4 Lightship Main Business Overview
 - 13.3.5 Lightship Latest Developments
- 13.4 Bowlus
 - 13.4.1 Bowlus Company Information
 - 13.4.2 Bowlus Electric Travel Trailer Product Portfolios and Specifications
- 13.4.3 Bowlus Electric Travel Trailer Sales, Revenue, Price and Gross Margin (2018-2023)
 - 13.4.4 Bowlus Main Business Overview
 - 13.4.5 Bowlus Latest Developments
- 13.5 Adria Mobil(Trigano SA)
 - 13.5.1 Adria Mobil(Trigano SA) Company Information
- 13.5.2 Adria Mobil(Trigano SA) Electric Travel Trailer Product Portfolios and Specifications
- 13.5.3 Adria Mobil(Trigano SA) Electric Travel Trailer Sales, Revenue, Price and



Gross Margin (2018-2023)

- 13.5.4 Adria Mobil(Trigano SA) Main Business Overview
- 13.5.5 Adria Mobil(Trigano SA) Latest Developments

13.6 Colorado

- 13.6.1 Colorado Company Information
- 13.6.2 Colorado Electric Travel Trailer Product Portfolios and Specifications
- 13.6.3 Colorado Electric Travel Trailer Sales, Revenue, Price and Gross Margin (2018-2023)
 - 13.6.4 Colorado Main Business Overview
 - 13.6.5 Colorado Latest Developments

13.7 Lippert

- 13.7.1 Lippert Company Information
- 13.7.2 Lippert Electric Travel Trailer Product Portfolios and Specifications
- 13.7.3 Lippert Electric Travel Trailer Sales, Revenue, Price and Gross Margin (2018-2023)
 - 13.7.4 Lippert Main Business Overview
 - 13.7.5 Lippert Latest Developments

13.8 Polydrops

- 13.8.1 Polydrops Company Information
- 13.8.2 Polydrops Electric Travel Trailer Product Portfolios and Specifications
- 13.8.3 Polydrops Electric Travel Trailer Sales, Revenue, Price and Gross Margin (2018-2023)
 - 13.8.4 Polydrops Main Business Overview
 - 13.8.5 Polydrops Latest Developments
- 13.9 Bruder
 - 13.9.1 Bruder Company Information
 - 13.9.2 Bruder Electric Travel Trailer Product Portfolios and Specifications
- 13.9.3 Bruder Electric Travel Trailer Sales, Revenue, Price and Gross Margin (2018-2023)
 - 13.9.4 Bruder Main Business Overview
 - 13.9.5 Bruder Latest Developments
- 13.10 Aero Build
 - 13.10.1 Aero Build Company Information
 - 13.10.2 Aero Build Electric Travel Trailer Product Portfolios and Specifications
- 13.10.3 Aero Build Electric Travel Trailer Sales, Revenue, Price and Gross Margin (2018-2023)
 - 13.10.4 Aero Build Main Business Overview
 - 13.10.5 Aero Build Latest Developments
- 13.11 ProLite



- 13.11.1 ProLite Company Information
- 13.11.2 ProLite Electric Travel Trailer Product Portfolios and Specifications
- 13.11.3 ProLite Electric Travel Trailer Sales, Revenue, Price and Gross Margin (2018-2023)
 - 13.11.4 ProLite Main Business Overview
 - 13.11.5 ProLite Latest Developments
- 13.12 Mink Campers
 - 13.12.1 Mink Campers Company Information
 - 13.12.2 Mink Campers Electric Travel Trailer Product Portfolios and Specifications
- 13.12.3 Mink Campers Electric Travel Trailer Sales, Revenue, Price and Gross Margin (2018-2023)
 - 13.12.4 Mink Campers Main Business Overview
 - 13.12.5 Mink Campers Latest Developments
- 13.13 Teardrop Camper Company
 - 13.13.1 Teardrop Camper Company Company Information
- 13.13.2 Teardrop Camper Company Electric Travel Trailer Product Portfolios and Specifications
- 13.13.3 Teardrop Camper Company Electric Travel Trailer Sales, Revenue, Price and Gross Margin (2018-2023)
 - 13.13.4 Teardrop Camper Company Main Business Overview
 - 13.13.5 Teardrop Camper Company Latest Developments
- 13.14 Aliner
 - 13.14.1 Aliner Company Information
- 13.14.2 Aliner Electric Travel Trailer Product Portfolios and Specifications
- 13.14.3 Aliner Electric Travel Trailer Sales, Revenue, Price and Gross Margin (2018-2023)
 - 13.14.4 Aliner Main Business Overview
 - 13.14.5 Aliner Latest Developments
- 13.15 SylvanSport
 - 13.15.1 SylvanSport Company Information
 - 13.15.2 SylvanSport Electric Travel Trailer Product Portfolios and Specifications
- 13.15.3 SylvanSport Electric Travel Trailer Sales, Revenue, Price and Gross Margin (2018-2023)
 - 13.15.4 SylvanSport Main Business Overview
 - 13.15.5 SylvanSport Latest Developments

14 RESEARCH FINDINGS AND CONCLUSION



List Of Tables

LIST OF TABLES

- Table 1. Electric Travel Trailer Annual Sales CAGR by Geographic Region (2018, 2022 & 2029) & (\$ millions)
- Table 2. Electric Travel Trailer Annual Sales CAGR by Country/Region (2018, 2022 & 2029) & (\$ millions)
- Table 3. Major Players of Small Type
- Table 4. Major Players of Medium Type
- Table 5. Major Players of Large Type
- Table 6. Global Electric Travel Trailer Sales by Type (2018-2023) & (K Units)
- Table 7. Global Electric Travel Trailer Sales Market Share by Type (2018-2023)
- Table 8. Global Electric Travel Trailer Revenue by Type (2018-2023) & (\$ million)
- Table 9. Global Electric Travel Trailer Revenue Market Share by Type (2018-2023)
- Table 10. Global Electric Travel Trailer Sale Price by Type (2018-2023) & (US\$/Unit)
- Table 11. Global Electric Travel Trailer Sales by Application (2018-2023) & (K Units)
- Table 12. Global Electric Travel Trailer Sales Market Share by Application (2018-2023)
- Table 13. Global Electric Travel Trailer Revenue by Application (2018-2023)
- Table 14. Global Electric Travel Trailer Revenue Market Share by Application (2018-2023)
- Table 15. Global Electric Travel Trailer Sale Price by Application (2018-2023) & (US\$/Unit)
- Table 16. Global Electric Travel Trailer Sales by Company (2018-2023) & (K Units)
- Table 17. Global Electric Travel Trailer Sales Market Share by Company (2018-2023)
- Table 18. Global Electric Travel Trailer Revenue by Company (2018-2023) (\$ Millions)
- Table 19. Global Electric Travel Trailer Revenue Market Share by Company (2018-2023)
- Table 20. Global Electric Travel Trailer Sale Price by Company (2018-2023) & (US\$/Unit)
- Table 21. Key Manufacturers Electric Travel Trailer Producing Area Distribution and Sales Area
- Table 22. Players Electric Travel Trailer Products Offered
- Table 23. Electric Travel Trailer Concentration Ratio (CR3, CR5 and CR10) & (2018-2023)
- Table 24. New Products and Potential Entrants
- Table 25. Mergers & Acquisitions, Expansion
- Table 26. Global Electric Travel Trailer Sales by Geographic Region (2018-2023) & (K Units)



- Table 27. Global Electric Travel Trailer Sales Market Share Geographic Region (2018-2023)
- Table 28. Global Electric Travel Trailer Revenue by Geographic Region (2018-2023) & (\$ millions)
- Table 29. Global Electric Travel Trailer Revenue Market Share by Geographic Region (2018-2023)
- Table 30. Global Electric Travel Trailer Sales by Country/Region (2018-2023) & (K Units)
- Table 31. Global Electric Travel Trailer Sales Market Share by Country/Region (2018-2023)
- Table 32. Global Electric Travel Trailer Revenue by Country/Region (2018-2023) & (\$ millions)
- Table 33. Global Electric Travel Trailer Revenue Market Share by Country/Region (2018-2023)
- Table 34. Americas Electric Travel Trailer Sales by Country (2018-2023) & (K Units)
- Table 35. Americas Electric Travel Trailer Sales Market Share by Country (2018-2023)
- Table 36. Americas Electric Travel Trailer Revenue by Country (2018-2023) & (\$ Millions)
- Table 37. Americas Electric Travel Trailer Revenue Market Share by Country (2018-2023)
- Table 38. Americas Electric Travel Trailer Sales by Type (2018-2023) & (K Units)
- Table 39. Americas Electric Travel Trailer Sales by Application (2018-2023) & (K Units)
- Table 40. APAC Electric Travel Trailer Sales by Region (2018-2023) & (K Units)
- Table 41. APAC Electric Travel Trailer Sales Market Share by Region (2018-2023)
- Table 42. APAC Electric Travel Trailer Revenue by Region (2018-2023) & (\$ Millions)
- Table 43. APAC Electric Travel Trailer Revenue Market Share by Region (2018-2023)
- Table 44. APAC Electric Travel Trailer Sales by Type (2018-2023) & (K Units)
- Table 45. APAC Electric Travel Trailer Sales by Application (2018-2023) & (K Units)
- Table 46. Europe Electric Travel Trailer Sales by Country (2018-2023) & (K Units)
- Table 47. Europe Electric Travel Trailer Sales Market Share by Country (2018-2023)
- Table 48. Europe Electric Travel Trailer Revenue by Country (2018-2023) & (\$ Millions)
- Table 49. Europe Electric Travel Trailer Revenue Market Share by Country (2018-2023)
- Table 50. Europe Electric Travel Trailer Sales by Type (2018-2023) & (K Units)
- Table 51. Europe Electric Travel Trailer Sales by Application (2018-2023) & (K Units)
- Table 52. Middle East & Africa Electric Travel Trailer Sales by Country (2018-2023) & (K Units)
- Table 53. Middle East & Africa Electric Travel Trailer Sales Market Share by Country (2018-2023)
- Table 54. Middle East & Africa Electric Travel Trailer Revenue by Country (2018-2023)



- & (\$ Millions)
- Table 55. Middle East & Africa Electric Travel Trailer Revenue Market Share by Country (2018-2023)
- Table 56. Middle East & Africa Electric Travel Trailer Sales by Type (2018-2023) & (K Units)
- Table 57. Middle East & Africa Electric Travel Trailer Sales by Application (2018-2023) & (K Units)
- Table 58. Key Market Drivers & Growth Opportunities of Electric Travel Trailer
- Table 59. Key Market Challenges & Risks of Electric Travel Trailer
- Table 60. Key Industry Trends of Electric Travel Trailer
- Table 61. Electric Travel Trailer Raw Material
- Table 62. Key Suppliers of Raw Materials
- Table 63. Electric Travel Trailer Distributors List
- Table 64. Electric Travel Trailer Customer List
- Table 65. Global Electric Travel Trailer Sales Forecast by Region (2024-2029) & (K Units)
- Table 66. Global Electric Travel Trailer Revenue Forecast by Region (2024-2029) & (\$ millions)
- Table 67. Americas Electric Travel Trailer Sales Forecast by Country (2024-2029) & (K Units)
- Table 68. Americas Electric Travel Trailer Revenue Forecast by Country (2024-2029) & (\$ millions)
- Table 69. APAC Electric Travel Trailer Sales Forecast by Region (2024-2029) & (K Units)
- Table 70. APAC Electric Travel Trailer Revenue Forecast by Region (2024-2029) & (\$ millions)
- Table 71. Europe Electric Travel Trailer Sales Forecast by Country (2024-2029) & (K Units)
- Table 72. Europe Electric Travel Trailer Revenue Forecast by Country (2024-2029) & (\$ millions)
- Table 73. Middle East & Africa Electric Travel Trailer Sales Forecast by Country (2024-2029) & (K Units)
- Table 74. Middle East & Africa Electric Travel Trailer Revenue Forecast by Country (2024-2029) & (\$ millions)
- Table 75. Global Electric Travel Trailer Sales Forecast by Type (2024-2029) & (K Units)
- Table 76. Global Electric Travel Trailer Revenue Forecast by Type (2024-2029) & (\$ Millions)
- Table 77. Global Electric Travel Trailer Sales Forecast by Application (2024-2029) & (K Units)



Table 78. Global Electric Travel Trailer Revenue Forecast by Application (2024-2029) & (\$ Millions)

Table 79. Thor Industries Basic Information, Electric Travel Trailer Manufacturing Base, Sales Area and Its Competitors

Table 80. Thor Industries Electric Travel Trailer Product Portfolios and Specifications

Table 81. Thor Industries Electric Travel Trailer Sales (K Units), Revenue (\$ Million),

Price (US\$/Unit) and Gross Margin (2018-2023)

Table 82. Thor Industries Main Business

Table 83. Thor Industries Latest Developments

Table 84. Winnebago Basic Information, Electric Travel Trailer Manufacturing Base,

Sales Area and Its Competitors

Table 85. Winnebago Electric Travel Trailer Product Portfolios and Specifications

Table 86. Winnebago Electric Travel Trailer Sales (K Units), Revenue (\$ Million), Price (US\$/Unit) and Gross Margin (2018-2023)

Table 87. Winnebago Main Business

Table 88. Winnebago Latest Developments

Table 89. Lightship Basic Information, Electric Travel Trailer Manufacturing Base, Sales Area and Its Competitors

Table 90. Lightship Electric Travel Trailer Product Portfolios and Specifications

Table 91. Lightship Electric Travel Trailer Sales (K Units), Revenue (\$ Million), Price (US\$/Unit) and Gross Margin (2018-2023)

Table 92. Lightship Main Business

Table 93. Lightship Latest Developments

Table 94. Bowlus Basic Information, Electric Travel Trailer Manufacturing Base, Sales Area and Its Competitors

Table 95. Bowlus Electric Travel Trailer Product Portfolios and Specifications

Table 96. Bowlus Electric Travel Trailer Sales (K Units), Revenue (\$ Million), Price (US\$/Unit) and Gross Margin (2018-2023)

Table 97. Bowlus Main Business

Table 98. Bowlus Latest Developments

Table 99. Adria Mobil(Trigano SA) Basic Information, Electric Travel Trailer

Manufacturing Base, Sales Area and Its Competitors

Table 100. Adria Mobil(Trigano SA) Electric Travel Trailer Product Portfolios and Specifications

Table 101. Adria Mobil(Trigano SA) Electric Travel Trailer Sales (K Units), Revenue (\$ Million), Price (US\$/Unit) and Gross Margin (2018-2023)

Table 102. Adria Mobil(Trigano SA) Main Business

Table 103. Adria Mobil(Trigano SA) Latest Developments

Table 104. Colorado Basic Information, Electric Travel Trailer Manufacturing Base,



Sales Area and Its Competitors

Table 105. Colorado Electric Travel Trailer Product Portfolios and Specifications

Table 106. Colorado Electric Travel Trailer Sales (K Units), Revenue (\$ Million), Price

(US\$/Unit) and Gross Margin (2018-2023)

Table 107. Colorado Main Business

Table 108. Colorado Latest Developments

Table 109. Lippert Basic Information, Electric Travel Trailer Manufacturing Base, Sales

Area and Its Competitors

Table 110. Lippert Electric Travel Trailer Product Portfolios and Specifications

Table 111. Lippert Electric Travel Trailer Sales (K Units), Revenue (\$ Million), Price

(US\$/Unit) and Gross Margin (2018-2023)

Table 112. Lippert Main Business

Table 113. Lippert Latest Developments

Table 114. Polydrops Basic Information, Electric Travel Trailer Manufacturing Base,

Sales Area and Its Competitors

Table 115. Polydrops Electric Travel Trailer Product Portfolios and Specifications

Table 116. Polydrops Electric Travel Trailer Sales (K Units), Revenue (\$ Million), Price

(US\$/Unit) and Gross Margin (2018-2023)

Table 117. Polydrops Main Business

Table 118. Polydrops Latest Developments

Table 119. Bruder Basic Information, Electric Travel Trailer Manufacturing Base, Sales

Area and Its Competitors

Table 120. Bruder Electric Travel Trailer Product Portfolios and Specifications

Table 121. Bruder Electric Travel Trailer Sales (K Units), Revenue (\$ Million), Price

(US\$/Unit) and Gross Margin (2018-2023)

Table 122. Bruder Main Business

Table 123. Bruder Latest Developments

Table 124. Aero Build Basic Information, Electric Travel Trailer Manufacturing Base,

Sales Area and Its Competitors

Table 125. Aero Build Electric Travel Trailer Product Portfolios and Specifications

Table 126. Aero Build Electric Travel Trailer Sales (K Units), Revenue (\$ Million), Price

(US\$/Unit) and Gross Margin (2018-2023)

Table 127. Aero Build Main Business

Table 128. Aero Build Latest Developments

Table 129. ProLite Basic Information, Electric Travel Trailer Manufacturing Base, Sales

Area and Its Competitors

Table 130. ProLite Electric Travel Trailer Product Portfolios and Specifications

Table 131. ProLite Electric Travel Trailer Sales (K Units), Revenue (\$ Million), Price

(US\$/Unit) and Gross Margin (2018-2023)



Table 132. ProLite Main Business

Table 133. ProLite Latest Developments

Table 134. Mink Campers Basic Information, Electric Travel Trailer Manufacturing Base,

Sales Area and Its Competitors

Table 135. Mink Campers Electric Travel Trailer Product Portfolios and Specifications

Table 136. Mink Campers Electric Travel Trailer Sales (K Units), Revenue (\$ Million),

Price (US\$/Unit) and Gross Margin (2018-2023)

Table 137. Mink Campers Main Business

Table 138. Mink Campers Latest Developments

Table 139. Teardrop Camper Company Basic Information, Electric Travel Trailer

Manufacturing Base, Sales Area and Its Competitors

Table 140. Teardrop Camper Company Electric Travel Trailer Product Portfolios and Specifications

Table 141. Teardrop Camper Company Electric Travel Trailer Sales (K Units), Revenue

(\$ Million), Price (US\$/Unit) and Gross Margin (2018-2023)

Table 142. Teardrop Camper Company Main Business

Table 143. Teardrop Camper Company Latest Developments

Table 144. Aliner Basic Information, Electric Travel Trailer Manufacturing Base, Sales

Area and Its Competitors

Table 145. Aliner Electric Travel Trailer Product Portfolios and Specifications

Table 146. Aliner Electric Travel Trailer Sales (K Units), Revenue (\$ Million), Price

(US\$/Unit) and Gross Margin (2018-2023)

Table 147. Aliner Main Business

Table 148. Aliner Latest Developments

Table 149. SylvanSport Basic Information, Electric Travel Trailer Manufacturing Base,

Sales Area and Its Competitors

Table 150. SylvanSport Electric Travel Trailer Product Portfolios and Specifications

Table 151. SylvanSport Electric Travel Trailer Sales (K Units), Revenue (\$ Million),

Price (US\$/Unit) and Gross Margin (2018-2023)

Table 152. SylvanSport Main Business

Table 153. SylvanSport Latest Developments



List Of Figures

LIST OF FIGURES

- Figure 1. Picture of Electric Travel Trailer
- Figure 2. Electric Travel Trailer Report Years Considered
- Figure 3. Research Objectives
- Figure 4. Research Methodology
- Figure 5. Research Process and Data Source
- Figure 6. Global Electric Travel Trailer Sales Growth Rate 2018-2029 (K Units)
- Figure 7. Global Electric Travel Trailer Revenue Growth Rate 2018-2029 (\$ Millions)
- Figure 8. Electric Travel Trailer Sales by Region (2018, 2022 & 2029) & (\$ Millions)
- Figure 9. Product Picture of Small Type
- Figure 10. Product Picture of Medium Type
- Figure 11. Product Picture of Large Type
- Figure 12. Global Electric Travel Trailer Sales Market Share by Type in 2022
- Figure 13. Global Electric Travel Trailer Revenue Market Share by Type (2018-2023)
- Figure 14. Electric Travel Trailer Consumed in Commercial
- Figure 15. Global Electric Travel Trailer Market: Commercial (2018-2023) & (K Units)
- Figure 16. Electric Travel Trailer Consumed in Household
- Figure 17. Global Electric Travel Trailer Market: Household (2018-2023) & (K Units)
- Figure 18. Global Electric Travel Trailer Sales Market Share by Application (2022)
- Figure 19. Global Electric Travel Trailer Revenue Market Share by Application in 2022
- Figure 20. Electric Travel Trailer Sales Market by Company in 2022 (K Units)
- Figure 21. Global Electric Travel Trailer Sales Market Share by Company in 2022
- Figure 22. Electric Travel Trailer Revenue Market by Company in 2022 (\$ Million)
- Figure 23. Global Electric Travel Trailer Revenue Market Share by Company in 2022
- Figure 24. Global Electric Travel Trailer Sales Market Share by Geographic Region (2018-2023)
- Figure 25. Global Electric Travel Trailer Revenue Market Share by Geographic Region in 2022
- Figure 26. Americas Electric Travel Trailer Sales 2018-2023 (K Units)
- Figure 27. Americas Electric Travel Trailer Revenue 2018-2023 (\$ Millions)
- Figure 28. APAC Electric Travel Trailer Sales 2018-2023 (K Units)
- Figure 29. APAC Electric Travel Trailer Revenue 2018-2023 (\$ Millions)
- Figure 30. Europe Electric Travel Trailer Sales 2018-2023 (K Units)
- Figure 31. Europe Electric Travel Trailer Revenue 2018-2023 (\$ Millions)
- Figure 32. Middle East & Africa Electric Travel Trailer Sales 2018-2023 (K Units)
- Figure 33. Middle East & Africa Electric Travel Trailer Revenue 2018-2023 (\$ Millions)



- Figure 34. Americas Electric Travel Trailer Sales Market Share by Country in 2022
- Figure 35. Americas Electric Travel Trailer Revenue Market Share by Country in 2022
- Figure 36. Americas Electric Travel Trailer Sales Market Share by Type (2018-2023)
- Figure 37. Americas Electric Travel Trailer Sales Market Share by Application (2018-2023)
- Figure 38. United States Electric Travel Trailer Revenue Growth 2018-2023 (\$ Millions)
- Figure 39. Canada Electric Travel Trailer Revenue Growth 2018-2023 (\$ Millions)
- Figure 40. Mexico Electric Travel Trailer Revenue Growth 2018-2023 (\$ Millions)
- Figure 41. Brazil Electric Travel Trailer Revenue Growth 2018-2023 (\$ Millions)
- Figure 42. APAC Electric Travel Trailer Sales Market Share by Region in 2022
- Figure 43. APAC Electric Travel Trailer Revenue Market Share by Regions in 2022
- Figure 44. APAC Electric Travel Trailer Sales Market Share by Type (2018-2023)
- Figure 45. APAC Electric Travel Trailer Sales Market Share by Application (2018-2023)
- Figure 46. China Electric Travel Trailer Revenue Growth 2018-2023 (\$ Millions)
- Figure 47. Japan Electric Travel Trailer Revenue Growth 2018-2023 (\$ Millions)
- Figure 48. South Korea Electric Travel Trailer Revenue Growth 2018-2023 (\$ Millions)
- Figure 49. Southeast Asia Electric Travel Trailer Revenue Growth 2018-2023 (\$ Millions)
- Figure 50. India Electric Travel Trailer Revenue Growth 2018-2023 (\$ Millions)
- Figure 51. Australia Electric Travel Trailer Revenue Growth 2018-2023 (\$ Millions)
- Figure 52. China Taiwan Electric Travel Trailer Revenue Growth 2018-2023 (\$ Millions)
- Figure 53. Europe Electric Travel Trailer Sales Market Share by Country in 2022
- Figure 54. Europe Electric Travel Trailer Revenue Market Share by Country in 2022
- Figure 55. Europe Electric Travel Trailer Sales Market Share by Type (2018-2023)
- Figure 56. Europe Electric Travel Trailer Sales Market Share by Application (2018-2023)
- Figure 57. Germany Electric Travel Trailer Revenue Growth 2018-2023 (\$ Millions)
- Figure 58. France Electric Travel Trailer Revenue Growth 2018-2023 (\$ Millions)
- Figure 59. UK Electric Travel Trailer Revenue Growth 2018-2023 (\$ Millions)
- Figure 60. Italy Electric Travel Trailer Revenue Growth 2018-2023 (\$ Millions)
- Figure 61. Russia Electric Travel Trailer Revenue Growth 2018-2023 (\$ Millions)
- Figure 62. Middle East & Africa Electric Travel Trailer Sales Market Share by Country in 2022
- Figure 63. Middle East & Africa Electric Travel Trailer Revenue Market Share by Country in 2022
- Figure 64. Middle East & Africa Electric Travel Trailer Sales Market Share by Type (2018-2023)
- Figure 65. Middle East & Africa Electric Travel Trailer Sales Market Share by Application (2018-2023)



- Figure 66. Egypt Electric Travel Trailer Revenue Growth 2018-2023 (\$ Millions)
- Figure 67. South Africa Electric Travel Trailer Revenue Growth 2018-2023 (\$ Millions)
- Figure 68. Israel Electric Travel Trailer Revenue Growth 2018-2023 (\$ Millions)
- Figure 69. Turkey Electric Travel Trailer Revenue Growth 2018-2023 (\$ Millions)
- Figure 70. GCC Country Electric Travel Trailer Revenue Growth 2018-2023 (\$ Millions)
- Figure 71. Manufacturing Cost Structure Analysis of Electric Travel Trailer in 2022
- Figure 72. Manufacturing Process Analysis of Electric Travel Trailer
- Figure 73. Industry Chain Structure of Electric Travel Trailer
- Figure 74. Channels of Distribution
- Figure 75. Global Electric Travel Trailer Sales Market Forecast by Region (2024-2029)
- Figure 76. Global Electric Travel Trailer Revenue Market Share Forecast by Region (2024-2029)
- Figure 77. Global Electric Travel Trailer Sales Market Share Forecast by Type (2024-2029)
- Figure 78. Global Electric Travel Trailer Revenue Market Share Forecast by Type (2024-2029)
- Figure 79. Global Electric Travel Trailer Sales Market Share Forecast by Application (2024-2029)
- Figure 80. Global Electric Travel Trailer Revenue Market Share Forecast by Application (2024-2029)



I would like to order

Product name: Global Electric Travel Trailer Market Growth 2023-2029
Product link: https://marketpublishers.com/r/G5C14D610D97EN.html

Price: US\$ 3,660.00 (Single User License / Electronic Delivery)

If you want to order Corporate License or Hard Copy, please, contact our Customer

Service:

info@marketpublishers.com

Payment

To pay by Credit Card (Visa, MasterCard, American Express, PayPal), please, click button on product page https://marketpublishers.com/r/G5C14D610D97EN.html

To pay by Wire Transfer, please, fill in your contact details in the form below:

First name:	
Last name:	
Email:	
Company:	
Address:	
City:	
Zip code:	
Country:	
Tel:	
Fax:	
Your message:	
	**All fields are required
	Custumer signature

Please, note that by ordering from marketpublishers.com you are agreeing to our Terms & Conditions at https://marketpublishers.com/docs/terms.html

To place an order via fax simply print this form, fill in the information below and fax the completed form to +44 20 7900 3970