

# Global Electric Standing Desk Frame Market Growth 2024-2030

https://marketpublishers.com/r/G084AE8EA938EN.html

Date: April 2024

Pages: 109

Price: US\$ 3,660.00 (Single User License)

ID: G084AE8EA938EN

# **Abstracts**

The report requires updating with new data and is sent in 48 hours after order is placed.

An electric standing desk frame is a motorized and adjustable framework designed for creating ergonomic workspaces that facilitate both sitting and standing positions. This innovative desk frame is equipped with an electric motor that allows users to effortlessly adjust the height of the desk to their preferred levels with the push of a button. Unlike traditional desks, electric standing desk frames offer the flexibility to switch between sitting and standing positions, promoting a more dynamic and health-conscious approach to office or workspace design. These frames typically feature sturdy construction and customizable settings, allowing users to optimize the desk height based on their comfort, posture, and the nature of their tasks. Electric standing desk frames contribute to reducing sedentary behavior, promoting better circulation, and potentially improving overall well-being by providing users with the freedom to choose their preferred working positions throughout the day.

The global Electric Standing Desk Frame market size is projected to grow from US\$ million in 2023 to US\$ million in 2030; it is expected to grow at a CAGR of % from 2024 to 2030.

LP Information, Inc. (LPI) 'newest research report, the "Electric Standing Desk Frame Industry Forecast" looks at past sales and reviews total world Electric Standing Desk Frame sales in 2023, providing a comprehensive analysis by region and market sector of projected Electric Standing Desk Frame sales for 2024 through 2030. With Electric Standing Desk Frame sales broken down by region, market sector and sub-sector, this report provides a detailed analysis in US\$ millions of the world Electric Standing Desk Frame industry.



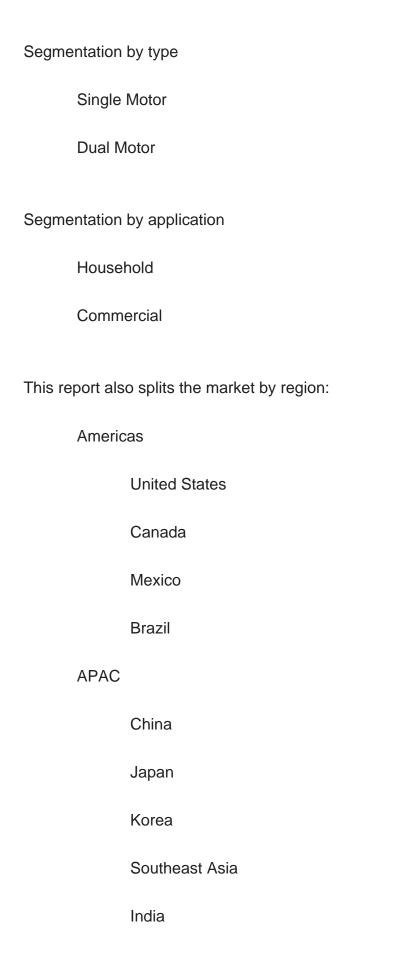
This Insight Report provides a comprehensive analysis of the global Electric Standing Desk Frame landscape and highlights key trends related to product segmentation, company formation, revenue, and market share, latest development, and M&A activity. This report also analyzes the strategies of leading global companies with a focus on Electric Standing Desk Frame portfolios and capabilities, market entry strategies, market positions, and geographic footprints, to better understand these firms' unique position in an accelerating global Electric Standing Desk Frame market.

This Insight Report evaluates the key market trends, drivers, and affecting factors shaping the global outlook for Electric Standing Desk Frame and breaks down the forecast by Type, by Application, geography, and market size to highlight emerging pockets of opportunity. With a transparent methodology based on hundreds of bottom-up qualitative and quantitative market inputs, this study forecast offers a highly nuanced view of the current state and future trajectory in the global Electric Standing Desk Frame.

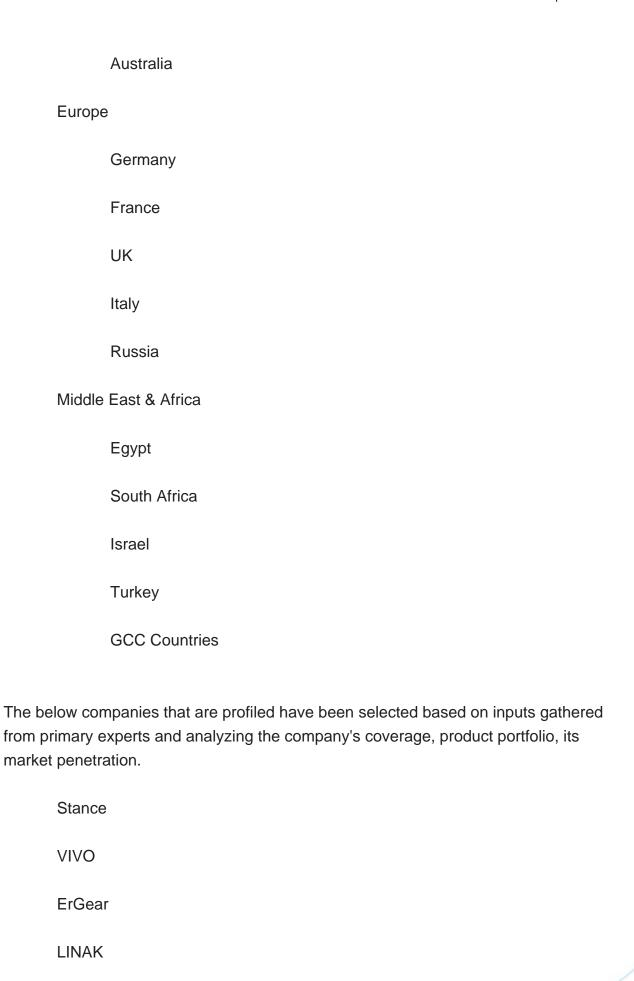
The market for electric standing desk frames has been experiencing steady growth, fueled by the increasing awareness of ergonomic workspaces and the health benefits associated with alternating between sitting and standing during work hours. The demand for flexible and customizable office furniture has driven the popularity of electric standing desk frames, particularly in corporate environments and home offices. Market drivers include a growing emphasis on employee well-being, productivity gains linked to ergonomic work setups, and a surge in remote work arrangements. The future development trends for electric standing desk frames are likely to be influenced by advancements in technology, such as enhanced motorized mechanisms for smoother transitions, integrated smart features, and improved stability. Customization options, aesthetics, and sustainable materials may become key considerations as consumers seek personalized and eco-friendly office solutions. Inhibitors to market growth may include cost considerations, as electric standing desk frames can be relatively more expensive than traditional desks. Additionally, challenges related to assembly, maintenance, and potential concerns about the durability of electric components may impact consumer confidence. As the market evolves, addressing these inhibitors through innovation, affordability, and education about the long-term health benefits may contribute to sustained growth in the electric standing desk frame industry.

This report presents a comprehensive overview, market shares, and growth opportunities of Electric Standing Desk Frame market by product type, application, key manufacturers and key regions and countries.

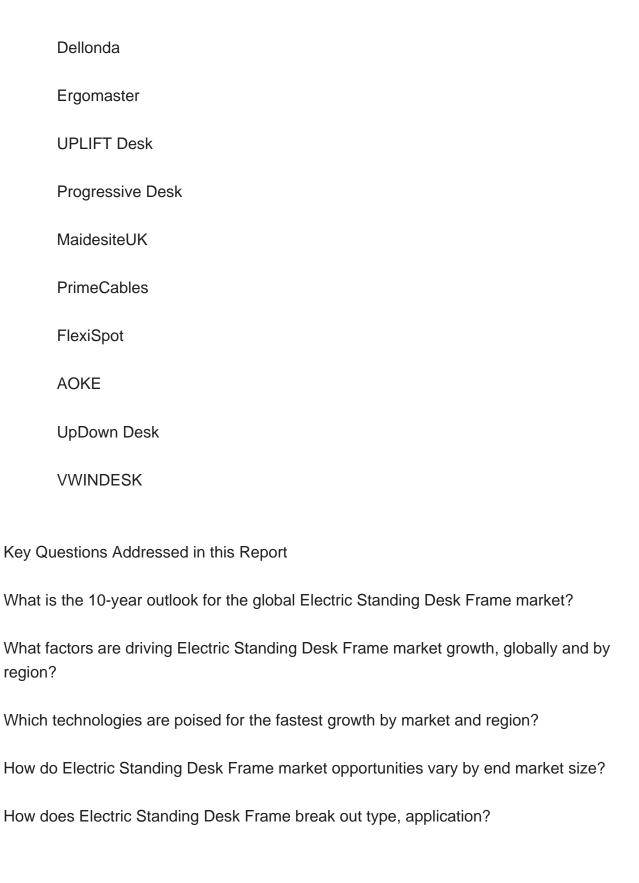














# **Contents**

#### 1 SCOPE OF THE REPORT

- 1.1 Market Introduction
- 1.2 Years Considered
- 1.3 Research Objectives
- 1.4 Market Research Methodology
- 1.5 Research Process and Data Source
- 1.6 Economic Indicators
- 1.7 Currency Considered
- 1.8 Market Estimation Caveats

#### 2 EXECUTIVE SUMMARY

- 2.1 World Market Overview
  - 2.1.1 Global Electric Standing Desk Frame Annual Sales 2019-2030
- 2.1.2 World Current & Future Analysis for Electric Standing Desk Frame by Geographic Region, 2019, 2023 & 2030
- 2.1.3 World Current & Future Analysis for Electric Standing Desk Frame by Country/Region, 2019, 2023 & 2030
- 2.2 Electric Standing Desk Frame Segment by Type
  - 2.2.1 Single Motor
  - 2.2.2 Dual Motor
- 2.3 Electric Standing Desk Frame Sales by Type
  - 2.3.1 Global Electric Standing Desk Frame Sales Market Share by Type (2019-2024)
- 2.3.2 Global Electric Standing Desk Frame Revenue and Market Share by Type (2019-2024)
  - 2.3.3 Global Electric Standing Desk Frame Sale Price by Type (2019-2024)
- 2.4 Electric Standing Desk Frame Segment by Application
  - 2.4.1 Household
  - 2.4.2 Commercial
- 2.5 Electric Standing Desk Frame Sales by Application
- 2.5.1 Global Electric Standing Desk Frame Sale Market Share by Application (2019-2024)
- 2.5.2 Global Electric Standing Desk Frame Revenue and Market Share by Application (2019-2024)
- 2.5.3 Global Electric Standing Desk Frame Sale Price by Application (2019-2024)



#### 3 GLOBAL ELECTRIC STANDING DESK FRAME BY COMPANY

- 3.1 Global Electric Standing Desk Frame Breakdown Data by Company
  - 3.1.1 Global Electric Standing Desk Frame Annual Sales by Company (2019-2024)
- 3.1.2 Global Electric Standing Desk Frame Sales Market Share by Company (2019-2024)
- 3.2 Global Electric Standing Desk Frame Annual Revenue by Company (2019-2024)
- 3.2.1 Global Electric Standing Desk Frame Revenue by Company (2019-2024)
- 3.2.2 Global Electric Standing Desk Frame Revenue Market Share by Company (2019-2024)
- 3.3 Global Electric Standing Desk Frame Sale Price by Company
- 3.4 Key Manufacturers Electric Standing Desk Frame Producing Area Distribution, Sales Area, Product Type
- 3.4.1 Key Manufacturers Electric Standing Desk Frame Product Location Distribution
- 3.4.2 Players Electric Standing Desk Frame Products Offered
- 3.5 Market Concentration Rate Analysis
  - 3.5.1 Competition Landscape Analysis
  - 3.5.2 Concentration Ratio (CR3, CR5 and CR10) & (2019-2024)
- 3.6 New Products and Potential Entrants
- 3.7 Mergers & Acquisitions, Expansion

# 4 WORLD HISTORIC REVIEW FOR ELECTRIC STANDING DESK FRAME BY GEOGRAPHIC REGION

- 4.1 World Historic Electric Standing Desk Frame Market Size by Geographic Region (2019-2024)
- 4.1.1 Global Electric Standing Desk Frame Annual Sales by Geographic Region (2019-2024)
- 4.1.2 Global Electric Standing Desk Frame Annual Revenue by Geographic Region (2019-2024)
- 4.2 World Historic Electric Standing Desk Frame Market Size by Country/Region (2019-2024)
- 4.2.1 Global Electric Standing Desk Frame Annual Sales by Country/Region (2019-2024)
- 4.2.2 Global Electric Standing Desk Frame Annual Revenue by Country/Region (2019-2024)
- 4.3 Americas Electric Standing Desk Frame Sales Growth
- 4.4 APAC Electric Standing Desk Frame Sales Growth
- 4.5 Europe Electric Standing Desk Frame Sales Growth



# 4.6 Middle East & Africa Electric Standing Desk Frame Sales Growth

#### **5 AMERICAS**

- 5.1 Americas Electric Standing Desk Frame Sales by Country
  - 5.1.1 Americas Electric Standing Desk Frame Sales by Country (2019-2024)
- 5.1.2 Americas Electric Standing Desk Frame Revenue by Country (2019-2024)
- 5.2 Americas Electric Standing Desk Frame Sales by Type
- 5.3 Americas Electric Standing Desk Frame Sales by Application
- 5.4 United States
- 5.5 Canada
- 5.6 Mexico
- 5.7 Brazil

#### 6 APAC

- 6.1 APAC Electric Standing Desk Frame Sales by Region
  - 6.1.1 APAC Electric Standing Desk Frame Sales by Region (2019-2024)
  - 6.1.2 APAC Electric Standing Desk Frame Revenue by Region (2019-2024)
- 6.2 APAC Electric Standing Desk Frame Sales by Type
- 6.3 APAC Electric Standing Desk Frame Sales by Application
- 6.4 China
- 6.5 Japan
- 6.6 South Korea
- 6.7 Southeast Asia
- 6.8 India
- 6.9 Australia
- 6.10 China Taiwan

#### **7 EUROPE**

- 7.1 Europe Electric Standing Desk Frame by Country
  - 7.1.1 Europe Electric Standing Desk Frame Sales by Country (2019-2024)
  - 7.1.2 Europe Electric Standing Desk Frame Revenue by Country (2019-2024)
- 7.2 Europe Electric Standing Desk Frame Sales by Type
- 7.3 Europe Electric Standing Desk Frame Sales by Application
- 7.4 Germany
- 7.5 France
- 7.6 UK



- 7.7 Italy
- 7.8 Russia

### **8 MIDDLE EAST & AFRICA**

- 8.1 Middle East & Africa Electric Standing Desk Frame by Country
- 8.1.1 Middle East & Africa Electric Standing Desk Frame Sales by Country (2019-2024)
- 8.1.2 Middle East & Africa Electric Standing Desk Frame Revenue by Country (2019-2024)
- 8.2 Middle East & Africa Electric Standing Desk Frame Sales by Type
- 8.3 Middle East & Africa Electric Standing Desk Frame Sales by Application
- 8.4 Egypt
- 8.5 South Africa
- 8.6 Israel
- 8.7 Turkey
- 8.8 GCC Countries

### 9 MARKET DRIVERS, CHALLENGES AND TRENDS

- 9.1 Market Drivers & Growth Opportunities
- 9.2 Market Challenges & Risks
- 9.3 Industry Trends

#### 10 MANUFACTURING COST STRUCTURE ANALYSIS

- 10.1 Raw Material and Suppliers
- 10.2 Manufacturing Cost Structure Analysis of Electric Standing Desk Frame
- 10.3 Manufacturing Process Analysis of Electric Standing Desk Frame
- 10.4 Industry Chain Structure of Electric Standing Desk Frame

# 11 MARKETING, DISTRIBUTORS AND CUSTOMER

- 11.1 Sales Channel
  - 11.1.1 Direct Channels
  - 11.1.2 Indirect Channels
- 11.2 Electric Standing Desk Frame Distributors
- 11.3 Electric Standing Desk Frame Customer



# 12 WORLD FORECAST REVIEW FOR ELECTRIC STANDING DESK FRAME BY GEOGRAPHIC REGION

- 12.1 Global Electric Standing Desk Frame Market Size Forecast by Region
  - 12.1.1 Global Electric Standing Desk Frame Forecast by Region (2025-2030)
- 12.1.2 Global Electric Standing Desk Frame Annual Revenue Forecast by Region (2025-2030)
- 12.2 Americas Forecast by Country
- 12.3 APAC Forecast by Region
- 12.4 Europe Forecast by Country
- 12.5 Middle East & Africa Forecast by Country
- 12.6 Global Electric Standing Desk Frame Forecast by Type
- 12.7 Global Electric Standing Desk Frame Forecast by Application

#### 13 KEY PLAYERS ANALYSIS

- 13.1 Stance
  - 13.1.1 Stance Company Information
  - 13.1.2 Stance Electric Standing Desk Frame Product Portfolios and Specifications
- 13.1.3 Stance Electric Standing Desk Frame Sales, Revenue, Price and Gross Margin (2019-2024)
  - 13.1.4 Stance Main Business Overview
  - 13.1.5 Stance Latest Developments
- 13.2 VIVO
  - 13.2.1 VIVO Company Information
  - 13.2.2 VIVO Electric Standing Desk Frame Product Portfolios and Specifications
- 13.2.3 VIVO Electric Standing Desk Frame Sales, Revenue, Price and Gross Margin (2019-2024)
  - 13.2.4 VIVO Main Business Overview
  - 13.2.5 VIVO Latest Developments
- 13.3 ErGear
  - 13.3.1 ErGear Company Information
  - 13.3.2 ErGear Electric Standing Desk Frame Product Portfolios and Specifications
- 13.3.3 ErGear Electric Standing Desk Frame Sales, Revenue, Price and Gross Margin (2019-2024)
  - 13.3.4 ErGear Main Business Overview
  - 13.3.5 ErGear Latest Developments
- **13.4 LINAK**
- 13.4.1 LINAK Company Information



- 13.4.2 LINAK Electric Standing Desk Frame Product Portfolios and Specifications
- 13.4.3 LINAK Electric Standing Desk Frame Sales, Revenue, Price and Gross Margin (2019-2024)
  - 13.4.4 LINAK Main Business Overview
  - 13.4.5 LINAK Latest Developments
- 13.5 Dellonda
  - 13.5.1 Dellonda Company Information
  - 13.5.2 Dellonda Electric Standing Desk Frame Product Portfolios and Specifications
- 13.5.3 Dellonda Electric Standing Desk Frame Sales, Revenue, Price and Gross Margin (2019-2024)
  - 13.5.4 Dellonda Main Business Overview
  - 13.5.5 Dellonda Latest Developments
- 13.6 Ergomaster
  - 13.6.1 Ergomaster Company Information
  - 13.6.2 Ergomaster Electric Standing Desk Frame Product Portfolios and Specifications
- 13.6.3 Ergomaster Electric Standing Desk Frame Sales, Revenue, Price and Gross Margin (2019-2024)
  - 13.6.4 Ergomaster Main Business Overview
  - 13.6.5 Ergomaster Latest Developments
- 13.7 UPLIFT Desk
  - 13.7.1 UPLIFT Desk Company Information
- 13.7.2 UPLIFT Desk Electric Standing Desk Frame Product Portfolios and Specifications
- 13.7.3 UPLIFT Desk Electric Standing Desk Frame Sales, Revenue, Price and Gross Margin (2019-2024)
  - 13.7.4 UPLIFT Desk Main Business Overview
  - 13.7.5 UPLIFT Desk Latest Developments
- 13.8 Progressive Desk
  - 13.8.1 Progressive Desk Company Information
- 13.8.2 Progressive Desk Electric Standing Desk Frame Product Portfolios and Specifications
- 13.8.3 Progressive Desk Electric Standing Desk Frame Sales, Revenue, Price and Gross Margin (2019-2024)
  - 13.8.4 Progressive Desk Main Business Overview
  - 13.8.5 Progressive Desk Latest Developments
- 13.9 MaidesiteUK
  - 13.9.1 MaidesiteUK Company Information
- 13.9.2 MaidesiteUK Electric Standing Desk Frame Product Portfolios and Specifications



- 13.9.3 MaidesiteUK Electric Standing Desk Frame Sales, Revenue, Price and Gross Margin (2019-2024)
  - 13.9.4 MaidesiteUK Main Business Overview
  - 13.9.5 MaidesiteUK Latest Developments
- 13.10 PrimeCables
  - 13.10.1 PrimeCables Company Information
- 13.10.2 PrimeCables Electric Standing Desk Frame Product Portfolios and Specifications
- 13.10.3 PrimeCables Electric Standing Desk Frame Sales, Revenue, Price and Gross Margin (2019-2024)
  - 13.10.4 PrimeCables Main Business Overview
  - 13.10.5 PrimeCables Latest Developments
- 13.11 FlexiSpot
  - 13.11.1 FlexiSpot Company Information
  - 13.11.2 FlexiSpot Electric Standing Desk Frame Product Portfolios and Specifications
- 13.11.3 FlexiSpot Electric Standing Desk Frame Sales, Revenue, Price and Gross Margin (2019-2024)
  - 13.11.4 FlexiSpot Main Business Overview
  - 13.11.5 FlexiSpot Latest Developments
- 13.12 AOKE
  - 13.12.1 AOKE Company Information
  - 13.12.2 AOKE Electric Standing Desk Frame Product Portfolios and Specifications
- 13.12.3 AOKE Electric Standing Desk Frame Sales, Revenue, Price and Gross Margin (2019-2024)
  - 13.12.4 AOKE Main Business Overview
  - 13.12.5 AOKE Latest Developments
- 13.13 UpDown Desk
  - 13.13.1 UpDown Desk Company Information
- 13.13.2 UpDown Desk Electric Standing Desk Frame Product Portfolios and Specifications
- 13.13.3 UpDown Desk Electric Standing Desk Frame Sales, Revenue, Price and Gross Margin (2019-2024)
  - 13.13.4 UpDown Desk Main Business Overview
  - 13.13.5 UpDown Desk Latest Developments
- 13.14 VWINDESK
  - 13.14.1 VWINDESK Company Information
- 13.14.2 VWINDESK Electric Standing Desk Frame Product Portfolios and Specifications
  - 13.14.3 VWINDESK Electric Standing Desk Frame Sales, Revenue, Price and Gross



Margin (2019-2024)
13.14.4 VWINDESK Main Business Overview
13.14.5 VWINDESK Latest Developments

# 14 RESEARCH FINDINGS AND CONCLUSION



# **List Of Tables**

#### LIST OF TABLES

- Table 1. Electric Standing Desk Frame Annual Sales CAGR by Geographic Region (2019, 2023 & 2030) & (\$ millions)
- Table 2. Electric Standing Desk Frame Annual Sales CAGR by Country/Region (2019, 2023 & 2030) & (\$ millions)
- Table 3. Major Players of Single Motor
- Table 4. Major Players of Dual Motor
- Table 5. Global Electric Standing Desk Frame Sales by Type (2019-2024) & (K Units)
- Table 6. Global Electric Standing Desk Frame Sales Market Share by Type (2019-2024)
- Table 7. Global Electric Standing Desk Frame Revenue by Type (2019-2024) & (\$ million)
- Table 8. Global Electric Standing Desk Frame Revenue Market Share by Type (2019-2024)
- Table 9. Global Electric Standing Desk Frame Sale Price by Type (2019-2024) & (US\$/Unit)
- Table 10. Global Electric Standing Desk Frame Sales by Application (2019-2024) & (K Units)
- Table 11. Global Electric Standing Desk Frame Sales Market Share by Application (2019-2024)
- Table 12. Global Electric Standing Desk Frame Revenue by Application (2019-2024)
- Table 13. Global Electric Standing Desk Frame Revenue Market Share by Application (2019-2024)
- Table 14. Global Electric Standing Desk Frame Sale Price by Application (2019-2024) & (US\$/Unit)
- Table 15. Global Electric Standing Desk Frame Sales by Company (2019-2024) & (K Units)
- Table 16. Global Electric Standing Desk Frame Sales Market Share by Company (2019-2024)
- Table 17. Global Electric Standing Desk Frame Revenue by Company (2019-2024) (\$ Millions)
- Table 18. Global Electric Standing Desk Frame Revenue Market Share by Company (2019-2024)
- Table 19. Global Electric Standing Desk Frame Sale Price by Company (2019-2024) & (US\$/Unit)
- Table 20. Key Manufacturers Electric Standing Desk Frame Producing Area Distribution and Sales Area



- Table 21. Players Electric Standing Desk Frame Products Offered
- Table 22. Electric Standing Desk Frame Concentration Ratio (CR3, CR5 and CR10) & (2019-2024)
- Table 23. New Products and Potential Entrants
- Table 24. Mergers & Acquisitions, Expansion
- Table 25. Global Electric Standing Desk Frame Sales by Geographic Region (2019-2024) & (K Units)
- Table 26. Global Electric Standing Desk Frame Sales Market Share Geographic Region (2019-2024)
- Table 27. Global Electric Standing Desk Frame Revenue by Geographic Region (2019-2024) & (\$ millions)
- Table 28. Global Electric Standing Desk Frame Revenue Market Share by Geographic Region (2019-2024)
- Table 29. Global Electric Standing Desk Frame Sales by Country/Region (2019-2024) & (K Units)
- Table 30. Global Electric Standing Desk Frame Sales Market Share by Country/Region (2019-2024)
- Table 31. Global Electric Standing Desk Frame Revenue by Country/Region (2019-2024) & (\$ millions)
- Table 32. Global Electric Standing Desk Frame Revenue Market Share by Country/Region (2019-2024)
- Table 33. Americas Electric Standing Desk Frame Sales by Country (2019-2024) & (K Units)
- Table 34. Americas Electric Standing Desk Frame Sales Market Share by Country (2019-2024)
- Table 35. Americas Electric Standing Desk Frame Revenue by Country (2019-2024) & (\$ Millions)
- Table 36. Americas Electric Standing Desk Frame Revenue Market Share by Country (2019-2024)
- Table 37. Americas Electric Standing Desk Frame Sales by Type (2019-2024) & (K Units)
- Table 38. Americas Electric Standing Desk Frame Sales by Application (2019-2024) & (K Units)
- Table 39. APAC Electric Standing Desk Frame Sales by Region (2019-2024) & (K Units)
- Table 40. APAC Electric Standing Desk Frame Sales Market Share by Region (2019-2024)
- Table 41. APAC Electric Standing Desk Frame Revenue by Region (2019-2024) & (\$ Millions)



- Table 42. APAC Electric Standing Desk Frame Revenue Market Share by Region (2019-2024)
- Table 43. APAC Electric Standing Desk Frame Sales by Type (2019-2024) & (K Units)
- Table 44. APAC Electric Standing Desk Frame Sales by Application (2019-2024) & (K Units)
- Table 45. Europe Electric Standing Desk Frame Sales by Country (2019-2024) & (K Units)
- Table 46. Europe Electric Standing Desk Frame Sales Market Share by Country (2019-2024)
- Table 47. Europe Electric Standing Desk Frame Revenue by Country (2019-2024) & (\$ Millions)
- Table 48. Europe Electric Standing Desk Frame Revenue Market Share by Country (2019-2024)
- Table 49. Europe Electric Standing Desk Frame Sales by Type (2019-2024) & (K Units)
- Table 50. Europe Electric Standing Desk Frame Sales by Application (2019-2024) & (K Units)
- Table 51. Middle East & Africa Electric Standing Desk Frame Sales by Country (2019-2024) & (K Units)
- Table 52. Middle East & Africa Electric Standing Desk Frame Sales Market Share by Country (2019-2024)
- Table 53. Middle East & Africa Electric Standing Desk Frame Revenue by Country (2019-2024) & (\$ Millions)
- Table 54. Middle East & Africa Electric Standing Desk Frame Revenue Market Share by Country (2019-2024)
- Table 55. Middle East & Africa Electric Standing Desk Frame Sales by Type (2019-2024) & (K Units)
- Table 56. Middle East & Africa Electric Standing Desk Frame Sales by Application (2019-2024) & (K Units)
- Table 57. Key Market Drivers & Growth Opportunities of Electric Standing Desk Frame
- Table 58. Key Market Challenges & Risks of Electric Standing Desk Frame
- Table 59. Key Industry Trends of Electric Standing Desk Frame
- Table 60. Electric Standing Desk Frame Raw Material
- Table 61. Key Suppliers of Raw Materials
- Table 62. Electric Standing Desk Frame Distributors List
- Table 63. Electric Standing Desk Frame Customer List
- Table 64. Global Electric Standing Desk Frame Sales Forecast by Region (2025-2030) & (K Units)
- Table 65. Global Electric Standing Desk Frame Revenue Forecast by Region (2025-2030) & (\$ millions)



Table 66. Americas Electric Standing Desk Frame Sales Forecast by Country (2025-2030) & (K Units)

Table 67. Americas Electric Standing Desk Frame Revenue Forecast by Country (2025-2030) & (\$ millions)

Table 68. APAC Electric Standing Desk Frame Sales Forecast by Region (2025-2030) & (K Units)

Table 69. APAC Electric Standing Desk Frame Revenue Forecast by Region (2025-2030) & (\$ millions)

Table 70. Europe Electric Standing Desk Frame Sales Forecast by Country (2025-2030) & (K Units)

Table 71. Europe Electric Standing Desk Frame Revenue Forecast by Country (2025-2030) & (\$ millions)

Table 72. Middle East & Africa Electric Standing Desk Frame Sales Forecast by Country (2025-2030) & (K Units)

Table 73. Middle East & Africa Electric Standing Desk Frame Revenue Forecast by Country (2025-2030) & (\$ millions)

Table 74. Global Electric Standing Desk Frame Sales Forecast by Type (2025-2030) & (K Units)

Table 75. Global Electric Standing Desk Frame Revenue Forecast by Type (2025-2030) & (\$ Millions)

Table 76. Global Electric Standing Desk Frame Sales Forecast by Application (2025-2030) & (K Units)

Table 77. Global Electric Standing Desk Frame Revenue Forecast by Application (2025-2030) & (\$ Millions)

Table 78. Stance Basic Information, Electric Standing Desk Frame Manufacturing Base, Sales Area and Its Competitors

Table 79. Stance Electric Standing Desk Frame Product Portfolios and Specifications

Table 80. Stance Electric Standing Desk Frame Sales (K Units), Revenue (\$ Million),

Price (US\$/Unit) and Gross Margin (2019-2024)

Table 81. Stance Main Business

Table 82. Stance Latest Developments

Table 83. VIVO Basic Information, Electric Standing Desk Frame Manufacturing Base, Sales Area and Its Competitors

Table 84. VIVO Electric Standing Desk Frame Product Portfolios and Specifications

Table 85. VIVO Electric Standing Desk Frame Sales (K Units), Revenue (\$ Million),

Price (US\$/Unit) and Gross Margin (2019-2024)

Table 86. VIVO Main Business

Table 87. VIVO Latest Developments

Table 88. ErGear Basic Information, Electric Standing Desk Frame Manufacturing Base,



Sales Area and Its Competitors

Table 89. ErGear Electric Standing Desk Frame Product Portfolios and Specifications

Table 90. ErGear Electric Standing Desk Frame Sales (K Units), Revenue (\$ Million),

Price (US\$/Unit) and Gross Margin (2019-2024)

Table 91. ErGear Main Business

Table 92. ErGear Latest Developments

Table 93. LINAK Basic Information, Electric Standing Desk Frame Manufacturing Base,

Sales Area and Its Competitors

Table 94. LINAK Electric Standing Desk Frame Product Portfolios and Specifications

Table 95. LINAK Electric Standing Desk Frame Sales (K Units), Revenue (\$ Million),

Price (US\$/Unit) and Gross Margin (2019-2024)

Table 96. LINAK Main Business

Table 97. LINAK Latest Developments

Table 98. Dellonda Basic Information, Electric Standing Desk Frame Manufacturing

Base, Sales Area and Its Competitors

Table 99. Dellonda Electric Standing Desk Frame Product Portfolios and Specifications

Table 100. Dellonda Electric Standing Desk Frame Sales (K Units), Revenue (\$ Million),

Price (US\$/Unit) and Gross Margin (2019-2024)

Table 101. Dellonda Main Business

Table 102. Dellonda Latest Developments

Table 103. Ergomaster Basic Information, Electric Standing Desk Frame Manufacturing

Base, Sales Area and Its Competitors

Table 104. Ergomaster Electric Standing Desk Frame Product Portfolios and

**Specifications** 

Table 105. Ergomaster Electric Standing Desk Frame Sales (K Units), Revenue (\$

Million), Price (US\$/Unit) and Gross Margin (2019-2024)

Table 106. Ergomaster Main Business

Table 107. Ergomaster Latest Developments

Table 108. UPLIFT Desk Basic Information, Electric Standing Desk Frame

Manufacturing Base, Sales Area and Its Competitors

Table 109. UPLIFT Desk Electric Standing Desk Frame Product Portfolios and

Specifications

Table 110. UPLIFT Desk Electric Standing Desk Frame Sales (K Units), Revenue (\$

Million), Price (US\$/Unit) and Gross Margin (2019-2024)

Table 111. UPLIFT Desk Main Business

Table 112. UPLIFT Desk Latest Developments

Table 113. Progressive Desk Basic Information, Electric Standing Desk Frame

Manufacturing Base, Sales Area and Its Competitors

Table 114. Progressive Desk Electric Standing Desk Frame Product Portfolios and



# **Specifications**

Table 115. Progressive Desk Electric Standing Desk Frame Sales (K Units), Revenue

(\$ Million), Price (US\$/Unit) and Gross Margin (2019-2024)

Table 116. Progressive Desk Main Business

Table 117. Progressive Desk Latest Developments

Table 118. MaidesiteUK Basic Information, Electric Standing Desk Frame

Manufacturing Base, Sales Area and Its Competitors

Table 119. MaidesiteUK Electric Standing Desk Frame Product Portfolios and Specifications

Table 120. MaidesiteUK Electric Standing Desk Frame Sales (K Units), Revenue (\$

Million), Price (US\$/Unit) and Gross Margin (2019-2024)

Table 121. MaidesiteUK Main Business

Table 122. MaidesiteUK Latest Developments

Table 123. PrimeCables Basic Information, Electric Standing Desk Frame

Manufacturing Base, Sales Area and Its Competitors

Table 124. PrimeCables Electric Standing Desk Frame Product Portfolios and Specifications

Table 125. PrimeCables Electric Standing Desk Frame Sales (K Units), Revenue (\$

Million), Price (US\$/Unit) and Gross Margin (2019-2024)

Table 126. PrimeCables Main Business

Table 127. PrimeCables Latest Developments

Table 128. FlexiSpot Basic Information, Electric Standing Desk Frame Manufacturing

Base, Sales Area and Its Competitors

Table 129. FlexiSpot Electric Standing Desk Frame Product Portfolios and

**Specifications** 

Table 130. FlexiSpot Electric Standing Desk Frame Sales (K Units), Revenue (\$

Million), Price (US\$/Unit) and Gross Margin (2019-2024)

Table 131. FlexiSpot Main Business

Table 132. FlexiSpot Latest Developments

Table 133. AOKE Basic Information, Electric Standing Desk Frame Manufacturing

Base, Sales Area and Its Competitors

Table 134. AOKE Electric Standing Desk Frame Product Portfolios and Specifications

Table 135. AOKE Electric Standing Desk Frame Sales (K Units), Revenue (\$ Million),

Price (US\$/Unit) and Gross Margin (2019-2024)

Table 136. AOKE Main Business

Table 137. AOKE Latest Developments

Table 138. UpDown Desk Basic Information, Electric Standing Desk Frame

Manufacturing Base, Sales Area and Its Competitors

Table 139. UpDown Desk Electric Standing Desk Frame Product Portfolios and



# **Specifications**

Table 140. UpDown Desk Electric Standing Desk Frame Sales (K Units), Revenue (\$ Million), Price (US\$/Unit) and Gross Margin (2019-2024)

Table 141. UpDown Desk Main Business

Table 142. UpDown Desk Latest Developments

Table 143. VWINDESK Basic Information, Electric Standing Desk Frame Manufacturing Base, Sales Area and Its Competitors

Table 144. VWINDESK Electric Standing Desk Frame Product Portfolios and Specifications

Table 145. VWINDESK Electric Standing Desk Frame Sales (K Units), Revenue (\$ Million), Price (US\$/Unit) and Gross Margin (2019-2024)

Table 146. VWINDESK Main Business

Table 147. VWINDESK Latest Developments



# **List Of Figures**

#### LIST OF FIGURES

- Figure 1. Picture of Electric Standing Desk Frame
- Figure 2. Electric Standing Desk Frame Report Years Considered
- Figure 3. Research Objectives
- Figure 4. Research Methodology
- Figure 5. Research Process and Data Source
- Figure 6. Global Electric Standing Desk Frame Sales Growth Rate 2019-2030 (K Units)
- Figure 7. Global Electric Standing Desk Frame Revenue Growth Rate 2019-2030 (\$ Millions)
- Figure 8. Electric Standing Desk Frame Sales by Region (2019, 2023 & 2030) & (\$ Millions)
- Figure 9. Product Picture of Single Motor
- Figure 10. Product Picture of Dual Motor
- Figure 11. Global Electric Standing Desk Frame Sales Market Share by Type in 2023
- Figure 12. Global Electric Standing Desk Frame Revenue Market Share by Type (2019-2024)
- Figure 13. Electric Standing Desk Frame Consumed in Household
- Figure 14. Global Electric Standing Desk Frame Market: Household (2019-2024) & (K Units)
- Figure 15. Electric Standing Desk Frame Consumed in Commercial
- Figure 16. Global Electric Standing Desk Frame Market: Commercial (2019-2024) & (K Units)
- Figure 17. Global Electric Standing Desk Frame Sales Market Share by Application (2023)
- Figure 18. Global Electric Standing Desk Frame Revenue Market Share by Application in 2023
- Figure 19. Electric Standing Desk Frame Sales Market by Company in 2023 (K Units)
- Figure 20. Global Electric Standing Desk Frame Sales Market Share by Company in 2023
- Figure 21. Electric Standing Desk Frame Revenue Market by Company in 2023 (\$ Million)
- Figure 22. Global Electric Standing Desk Frame Revenue Market Share by Company in 2023
- Figure 23. Global Electric Standing Desk Frame Sales Market Share by Geographic Region (2019-2024)
- Figure 24. Global Electric Standing Desk Frame Revenue Market Share by Geographic



- Region in 2023
- Figure 25. Americas Electric Standing Desk Frame Sales 2019-2024 (K Units)
- Figure 26. Americas Electric Standing Desk Frame Revenue 2019-2024 (\$ Millions)
- Figure 27. APAC Electric Standing Desk Frame Sales 2019-2024 (K Units)
- Figure 28. APAC Electric Standing Desk Frame Revenue 2019-2024 (\$ Millions)
- Figure 29. Europe Electric Standing Desk Frame Sales 2019-2024 (K Units)
- Figure 30. Europe Electric Standing Desk Frame Revenue 2019-2024 (\$ Millions)
- Figure 31. Middle East & Africa Electric Standing Desk Frame Sales 2019-2024 (K Units)
- Figure 32. Middle East & Africa Electric Standing Desk Frame Revenue 2019-2024 (\$ Millions)
- Figure 33. Americas Electric Standing Desk Frame Sales Market Share by Country in 2023
- Figure 34. Americas Electric Standing Desk Frame Revenue Market Share by Country in 2023
- Figure 35. Americas Electric Standing Desk Frame Sales Market Share by Type (2019-2024)
- Figure 36. Americas Electric Standing Desk Frame Sales Market Share by Application (2019-2024)
- Figure 37. United States Electric Standing Desk Frame Revenue Growth 2019-2024 (\$ Millions)
- Figure 38. Canada Electric Standing Desk Frame Revenue Growth 2019-2024 (\$ Millions)
- Figure 39. Mexico Electric Standing Desk Frame Revenue Growth 2019-2024 (\$ Millions)
- Figure 40. Brazil Electric Standing Desk Frame Revenue Growth 2019-2024 (\$ Millions)
- Figure 41. APAC Electric Standing Desk Frame Sales Market Share by Region in 2023
- Figure 42. APAC Electric Standing Desk Frame Revenue Market Share by Regions in 2023
- Figure 43. APAC Electric Standing Desk Frame Sales Market Share by Type (2019-2024)
- Figure 44. APAC Electric Standing Desk Frame Sales Market Share by Application (2019-2024)
- Figure 45. China Electric Standing Desk Frame Revenue Growth 2019-2024 (\$ Millions)
- Figure 46. Japan Electric Standing Desk Frame Revenue Growth 2019-2024 (\$ Millions)
- Figure 47. South Korea Electric Standing Desk Frame Revenue Growth 2019-2024 (\$ Millions)
- Figure 48. Southeast Asia Electric Standing Desk Frame Revenue Growth 2019-2024 (\$ Millions)



- Figure 49. India Electric Standing Desk Frame Revenue Growth 2019-2024 (\$ Millions)
- Figure 50. Australia Electric Standing Desk Frame Revenue Growth 2019-2024 (\$ Millions)
- Figure 51. China Taiwan Electric Standing Desk Frame Revenue Growth 2019-2024 (\$ Millions)
- Figure 52. Europe Electric Standing Desk Frame Sales Market Share by Country in 2023
- Figure 53. Europe Electric Standing Desk Frame Revenue Market Share by Country in 2023
- Figure 54. Europe Electric Standing Desk Frame Sales Market Share by Type (2019-2024)
- Figure 55. Europe Electric Standing Desk Frame Sales Market Share by Application (2019-2024)
- Figure 56. Germany Electric Standing Desk Frame Revenue Growth 2019-2024 (\$ Millions)
- Figure 57. France Electric Standing Desk Frame Revenue Growth 2019-2024 (\$ Millions)
- Figure 58. UK Electric Standing Desk Frame Revenue Growth 2019-2024 (\$ Millions)
- Figure 59. Italy Electric Standing Desk Frame Revenue Growth 2019-2024 (\$ Millions)
- Figure 60. Russia Electric Standing Desk Frame Revenue Growth 2019-2024 (\$ Millions)
- Figure 61. Middle East & Africa Electric Standing Desk Frame Sales Market Share by Country in 2023
- Figure 62. Middle East & Africa Electric Standing Desk Frame Revenue Market Share by Country in 2023
- Figure 63. Middle East & Africa Electric Standing Desk Frame Sales Market Share by Type (2019-2024)
- Figure 64. Middle East & Africa Electric Standing Desk Frame Sales Market Share by Application (2019-2024)
- Figure 65. Egypt Electric Standing Desk Frame Revenue Growth 2019-2024 (\$ Millions)
- Figure 66. South Africa Electric Standing Desk Frame Revenue Growth 2019-2024 (\$ Millions)
- Figure 67. Israel Electric Standing Desk Frame Revenue Growth 2019-2024 (\$ Millions)
- Figure 68. Turkey Electric Standing Desk Frame Revenue Growth 2019-2024 (\$ Millions)
- Figure 69. GCC Country Electric Standing Desk Frame Revenue Growth 2019-2024 (\$ Millions)
- Figure 70. Manufacturing Cost Structure Analysis of Electric Standing Desk Frame in 2023



Figure 71. Manufacturing Process Analysis of Electric Standing Desk Frame

Figure 72. Industry Chain Structure of Electric Standing Desk Frame

Figure 73. Channels of Distribution

Figure 74. Global Electric Standing Desk Frame Sales Market Forecast by Region (2025-2030)

Figure 75. Global Electric Standing Desk Frame Revenue Market Share Forecast by Region (2025-2030)

Figure 76. Global Electric Standing Desk Frame Sales Market Share Forecast by Type (2025-2030)

Figure 77. Global Electric Standing Desk Frame Revenue Market Share Forecast by Type (2025-2030)

Figure 78. Global Electric Standing Desk Frame Sales Market Share Forecast by Application (2025-2030)

Figure 79. Global Electric Standing Desk Frame Revenue Market Share Forecast by Application (2025-2030)



## I would like to order

Product name: Global Electric Standing Desk Frame Market Growth 2024-2030

Product link: <a href="https://marketpublishers.com/r/G084AE8EA938EN.html">https://marketpublishers.com/r/G084AE8EA938EN.html</a>

Price: US\$ 3,660.00 (Single User License / Electronic Delivery)

If you want to order Corporate License or Hard Copy, please, contact our Customer

Service:

info@marketpublishers.com

# **Payment**

To pay by Credit Card (Visa, MasterCard, American Express, PayPal), please, click button on product page <a href="https://marketpublishers.com/r/G084AE8EA938EN.html">https://marketpublishers.com/r/G084AE8EA938EN.html</a>

To pay by Wire Transfer, please, fill in your contact details in the form below:

i iiot iiaiiio.		
Last name:		
Email:		
Company:		
Address:		
City:		
Zip code:		
Country:		
Tel:		
Fax:		
Your message:		
	**All fields are required	
	Custumer signature	

Please, note that by ordering from marketpublishers.com you are agreeing to our Terms & Conditions at <a href="https://marketpublishers.com/docs/terms.html">https://marketpublishers.com/docs/terms.html</a>

To place an order via fax simply print this form, fill in the information below and fax the completed form to +44 20 7900 3970