

Global Electric Soldering Iron Gun Market Growth 2022-2028

https://marketpublishers.com/r/G71DB2BF4F02EN.html

Date: January 2021

Pages: 97

Price: US\$ 3,660.00 (Single User License)

ID: G71DB2BF4F02EN

Abstracts

The report requires updating with new data and is sent in 48 hours after order is placed.

As the global economy mends, the 2021 growth of Electric Soldering Iron Gun will have significant change from previous year. According to our (LP Information) latest study, the global Electric Soldering Iron Gun market size is USD million in 2022 from USD million in 2021, with a change of % between 2021 and 2022. The global Electric Soldering Iron Gun market size will reach USD million in 2028, growing at a CAGR of % over the analysis period.

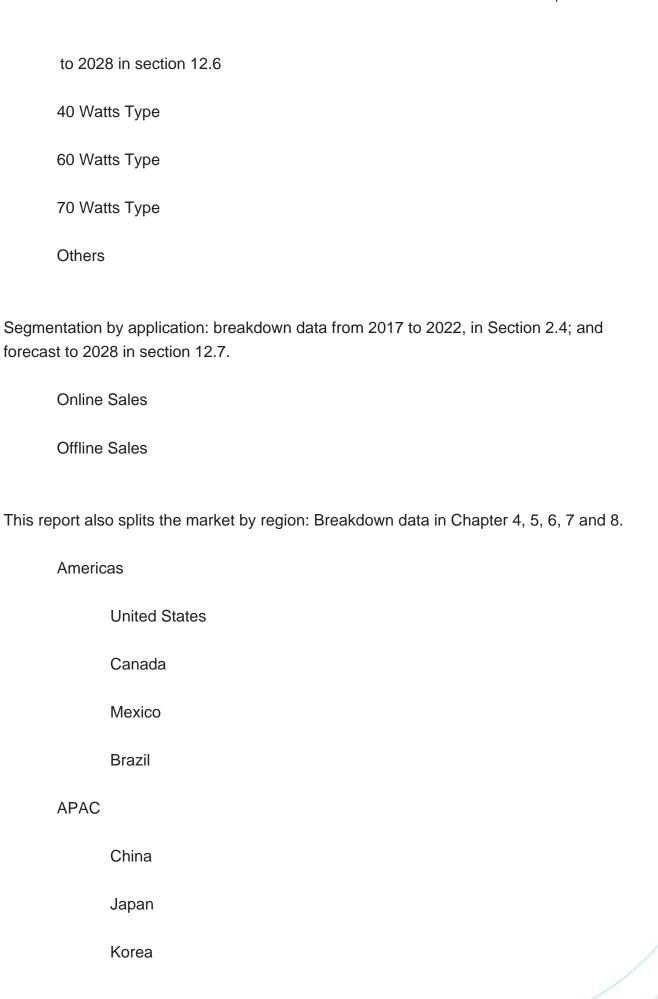
The United States Electric Soldering Iron Gun market is expected at value of US\$ million in 2021 and grow at approximately % CAGR during review period. China constitutes a % market for the global Electric Soldering Iron Gun market, reaching US\$ million by the year 2028. As for the Europe Electric Soldering Iron Gun landscape, Germany is projected to reach US\$ million by 2028 trailing a CAGR of % over the forecast period. In APAC, the growth rates of other notable markets (Japan and South Korea) are projected to be at % and % respectively for the next 5-year period.

Global main Electric Soldering Iron Gun players cover ANBES, TABIGER, Hakko, and TasiHome, etc. In terms of revenue, the global largest two companies occupy a share nearly % in 2021.

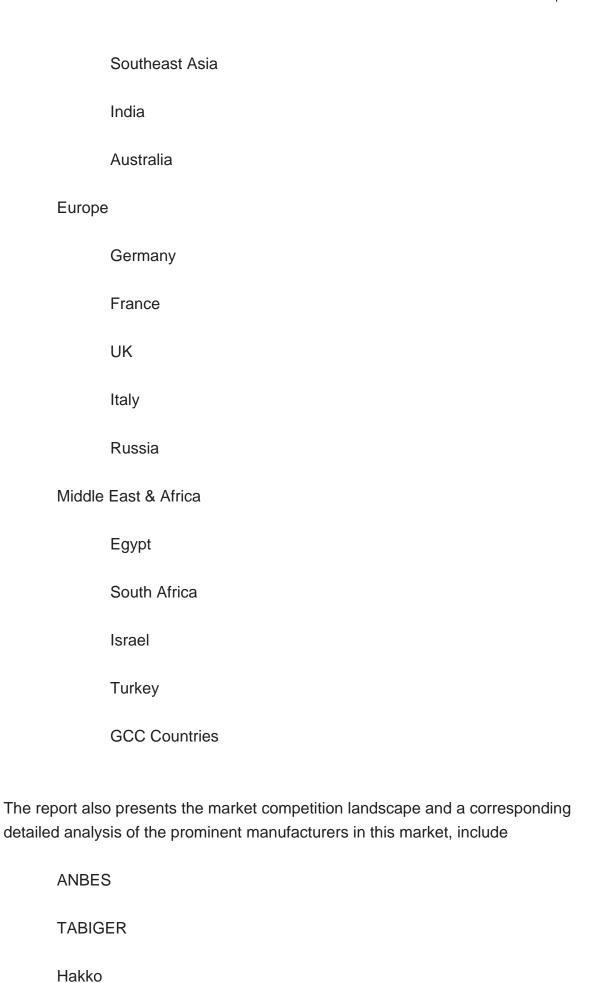
This report presents a comprehensive overview, market shares, and growth opportunities of Electric Soldering Iron Gun market by product type, application, key manufacturers and key regions and countries.

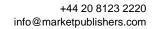
Segmentation by type: breakdown data from 2017 to 2022, in Section 2.3; and forecast













TasiHome		
SEALODY		
Weller		
Portasol		
X-Tronic		
Vastar		



Contents

1 SCOPE OF THE REPORT

- 1.1 Market Introduction
- 1.2 Years Considered
- 1.3 Research Objectives
- 1.4 Market Research Methodology
- 1.5 Research Process and Data Source
- 1.6 Economic Indicators
- 1.7 Currency Considered

2 EXECUTIVE SUMMARY

- 2.1 World Market Overview
 - 2.1.1 Global Electric Soldering Iron Gun Annual Sales 2017-2028
- 2.1.2 World Current & Future Analysis for Electric Soldering Iron Gun by Geographic Region, 2017, 2022 & 2028
- 2.1.3 World Current & Future Analysis for Electric Soldering Iron Gun by Country/Region, 2017, 2022 & 2028
- 2.2 Electric Soldering Iron Gun Segment by Type
 - 2.2.1 40 Watts Type
 - 2.2.2 60 Watts Type
 - 2.2.3 70 Watts Type
 - 2.2.4 Others
- 2.3 Electric Soldering Iron Gun Sales by Type
 - 2.3.1 Global Electric Soldering Iron Gun Sales Market Share by Type (2017-2022)
- 2.3.2 Global Electric Soldering Iron Gun Revenue and Market Share by Type (2017-2022)
 - 2.3.3 Global Electric Soldering Iron Gun Sale Price by Type (2017-2022)
- 2.4 Electric Soldering Iron Gun Segment by Application
 - 2.4.1 Online Sales
 - 2.4.2 Offline Sales
- 2.5 Electric Soldering Iron Gun Sales by Application
 - 2.5.1 Global Electric Soldering Iron Gun Sale Market Share by Application (2017-2022)
- 2.5.2 Global Electric Soldering Iron Gun Revenue and Market Share by Application (2017-2022)
 - 2.5.3 Global Electric Soldering Iron Gun Sale Price by Application (2017-2022)



3 GLOBAL ELECTRIC SOLDERING IRON GUN BY COMPANY

- 3.1 Global Electric Soldering Iron Gun Breakdown Data by Company
 - 3.1.1 Global Electric Soldering Iron Gun Annual Sales by Company (2020-2022)
- 3.1.2 Global Electric Soldering Iron Gun Sales Market Share by Company (2020-2022)
- 3.2 Global Electric Soldering Iron Gun Annual Revenue by Company (2020-2022)
 - 3.2.1 Global Electric Soldering Iron Gun Revenue by Company (2020-2022)
- 3.2.2 Global Electric Soldering Iron Gun Revenue Market Share by Company (2020-2022)
- 3.3 Global Electric Soldering Iron Gun Sale Price by Company
- 3.4 Key Manufacturers Electric Soldering Iron Gun Producing Area Distribution, Sales Area, Product Type
 - 3.4.1 Key Manufacturers Electric Soldering Iron Gun Product Location Distribution
- 3.4.2 Players Electric Soldering Iron Gun Products Offered
- 3.5 Market Concentration Rate Analysis
 - 3.5.1 Competition Landscape Analysis
 - 3.5.2 Concentration Ratio (CR3, CR5 and CR10) & (2020-2022)
- 3.6 New Products and Potential Entrants
- 3.7 Mergers & Acquisitions, Expansion

4 WORLD HISTORIC REVIEW FOR ELECTRIC SOLDERING IRON GUN BY GEOGRAPHIC REGION

- 4.1 World Historic Electric Soldering Iron Gun Market Size by Geographic Region (2017-2022)
- 4.1.1 Global Electric Soldering Iron Gun Annual Sales by Geographic Region (2017-2022)
- 4.1.2 Global Electric Soldering Iron Gun Annual Revenue by Geographic Region
- 4.2 World Historic Electric Soldering Iron Gun Market Size by Country/Region (2017-2022)
 - 4.2.1 Global Electric Soldering Iron Gun Annual Sales by Country/Region (2017-2022)
- 4.2.2 Global Electric Soldering Iron Gun Annual Revenue by Country/Region
- 4.3 Americas Electric Soldering Iron Gun Sales Growth
- 4.4 APAC Electric Soldering Iron Gun Sales Growth
- 4.5 Europe Electric Soldering Iron Gun Sales Growth
- 4.6 Middle East & Africa Electric Soldering Iron Gun Sales Growth

5 AMERICAS



- 5.1 Americas Electric Soldering Iron Gun Sales by Country
 - 5.1.1 Americas Electric Soldering Iron Gun Sales by Country (2017-2022)
 - 5.1.2 Americas Electric Soldering Iron Gun Revenue by Country (2017-2022)
- 5.2 Americas Electric Soldering Iron Gun Sales by Type
- 5.3 Americas Electric Soldering Iron Gun Sales by Application
- 5.4 United States
- 5.5 Canada
- 5.6 Mexico
- 5.7 Brazil

6 APAC

- 6.1 APAC Electric Soldering Iron Gun Sales by Region
 - 6.1.1 APAC Electric Soldering Iron Gun Sales by Region (2017-2022)
 - 6.1.2 APAC Electric Soldering Iron Gun Revenue by Region (2017-2022)
- 6.2 APAC Electric Soldering Iron Gun Sales by Type
- 6.3 APAC Electric Soldering Iron Gun Sales by Application
- 6.4 China
- 6.5 Japan
- 6.6 South Korea
- 6.7 Southeast Asia
- 6.8 India
- 6.9 Australia
- 6.10 China Taiwan

7 EUROPE

- 7.1 Europe Electric Soldering Iron Gun by Country
- 7.1.1 Europe Electric Soldering Iron Gun Sales by Country (2017-2022)
- 7.1.2 Europe Electric Soldering Iron Gun Revenue by Country (2017-2022)
- 7.2 Europe Electric Soldering Iron Gun Sales by Type
- 7.3 Europe Electric Soldering Iron Gun Sales by Application
- 7.4 Germany
- 7.5 France
- 7.6 UK
- 7.7 Italy
- 7.8 Russia

8 MIDDLE EAST & AFRICA



- 8.1 Middle East & Africa Electric Soldering Iron Gun by Country
 - 8.1.1 Middle East & Africa Electric Soldering Iron Gun Sales by Country (2017-2022)
- 8.1.2 Middle East & Africa Electric Soldering Iron Gun Revenue by Country (2017-2022)
- 8.2 Middle East & Africa Electric Soldering Iron Gun Sales by Type
- 8.3 Middle East & Africa Electric Soldering Iron Gun Sales by Application
- 8.4 Egypt
- 8.5 South Africa
- 8.6 Israel
- 8.7 Turkey
- 8.8 GCC Countries

9 MARKET DRIVERS, CHALLENGES AND TRENDS

- 9.1 Market Drivers & Growth Opportunities
- 9.2 Market Challenges & Risks
- 9.3 Industry Trends

10 MANUFACTURING COST STRUCTURE ANALYSIS

- 10.1 Raw Material and Suppliers
- 10.2 Manufacturing Cost Structure Analysis of Electric Soldering Iron Gun
- 10.3 Manufacturing Process Analysis of Electric Soldering Iron Gun
- 10.4 Industry Chain Structure of Electric Soldering Iron Gun

11 MARKETING, DISTRIBUTORS AND CUSTOMER

- 11.1 Sales Channel
 - 11.1.1 Direct Channels
 - 11.1.2 Indirect Channels
- 11.2 Electric Soldering Iron Gun Distributors
- 11.3 Electric Soldering Iron Gun Customer

12 WORLD FORECAST REVIEW FOR ELECTRIC SOLDERING IRON GUN BY GEOGRAPHIC REGION

- 12.1 Global Electric Soldering Iron Gun Market Size Forecast by Region
 - 12.1.1 Global Electric Soldering Iron Gun Forecast by Region (2023-2028)



- 12.1.2 Global Electric Soldering Iron Gun Annual Revenue Forecast by Region (2023-2028)
- 12.2 Americas Forecast by Country
- 12.3 APAC Forecast by Region
- 12.4 Europe Forecast by Country
- 12.5 Middle East & Africa Forecast by Country
- 12.6 Global Electric Soldering Iron Gun Forecast by Type
- 12.7 Global Electric Soldering Iron Gun Forecast by Application

13 KEY PLAYERS ANALYSIS

- **13.1 ANBES**
 - 13.1.1 ANBES Company Information
 - 13.1.2 ANBES Electric Soldering Iron Gun Product Offered
- 13.1.3 ANBES Electric Soldering Iron Gun Sales, Revenue, Price and Gross Margin (2020-2022)
 - 13.1.4 ANBES Main Business Overview
 - 13.1.5 ANBES Latest Developments
- 13.2 TABIGER
- 13.2.1 TABIGER Company Information
- 13.2.2 TABIGER Electric Soldering Iron Gun Product Offered
- 13.2.3 TABIGER Electric Soldering Iron Gun Sales, Revenue, Price and Gross Margin (2020-2022)
 - 13.2.4 TABIGER Main Business Overview
 - 13.2.5 TABIGER Latest Developments
- 13.3 Hakko
 - 13.3.1 Hakko Company Information
 - 13.3.2 Hakko Electric Soldering Iron Gun Product Offered
- 13.3.3 Hakko Electric Soldering Iron Gun Sales, Revenue, Price and Gross Margin (2020-2022)
 - 13.3.4 Hakko Main Business Overview
 - 13.3.5 Hakko Latest Developments
- 13.4 TasiHome
 - 13.4.1 TasiHome Company Information
 - 13.4.2 TasiHome Electric Soldering Iron Gun Product Offered
- 13.4.3 TasiHome Electric Soldering Iron Gun Sales, Revenue, Price and Gross Margin (2020-2022)
 - 13.4.4 TasiHome Main Business Overview
 - 13.4.5 TasiHome Latest Developments



13.5 SEALODY

- 13.5.1 SEALODY Company Information
- 13.5.2 SEALODY Electric Soldering Iron Gun Product Offered
- 13.5.3 SEALODY Electric Soldering Iron Gun Sales, Revenue, Price and Gross Margin (2020-2022)
 - 13.5.4 SEALODY Main Business Overview
 - 13.5.5 SEALODY Latest Developments
- 13.6 Weller
 - 13.6.1 Weller Company Information
 - 13.6.2 Weller Electric Soldering Iron Gun Product Offered
- 13.6.3 Weller Electric Soldering Iron Gun Sales, Revenue, Price and Gross Margin (2020-2022)
 - 13.6.4 Weller Main Business Overview
 - 13.6.5 Weller Latest Developments
- 13.7 Portasol
 - 13.7.1 Portasol Company Information
 - 13.7.2 Portasol Electric Soldering Iron Gun Product Offered
- 13.7.3 Portasol Electric Soldering Iron Gun Sales, Revenue, Price and Gross Margin (2020-2022)
 - 13.7.4 Portasol Main Business Overview
 - 13.7.5 Portasol Latest Developments
- 13.8 X-Tronic
 - 13.8.1 X-Tronic Company Information
 - 13.8.2 X-Tronic Electric Soldering Iron Gun Product Offered
- 13.8.3 X-Tronic Electric Soldering Iron Gun Sales, Revenue, Price and Gross Margin (2020-2022)
 - 13.8.4 X-Tronic Main Business Overview
 - 13.8.5 X-Tronic Latest Developments
- 13.9 Vastar
 - 13.9.1 Vastar Company Information
 - 13.9.2 Vastar Electric Soldering Iron Gun Product Offered
- 13.9.3 Vastar Electric Soldering Iron Gun Sales, Revenue, Price and Gross Margin (2020-2022)
 - 13.9.4 Vastar Main Business Overview
 - 13.9.5 Vastar Latest Developments

14 RESEARCH FINDINGS AND CONCLUSION



List Of Tables

LIST OF TABLES

- Table 1. Electric Soldering Iron Gun Annual Sales CAGR by Geographic Region (2017, 2022 & 2028) & (\$ millions)
- Table 2. Electric Soldering Iron Gun Annual Sales CAGR by Country/Region (2017, 2022 & 2028) & (\$ millions)
- Table 3. Major Players of 40 Watts Type
- Table 4. Major Players of 60 Watts Type
- Table 5. Major Players of 70 Watts Type
- Table 6. Major Players of Others
- Table 7. Global Electric Soldering Iron Gun Sales by Type (2017-2022) & (K Units)
- Table 8. Global Electric Soldering Iron Gun Sales Market Share by Type (2017-2022)
- Table 9. Global Electric Soldering Iron Gun Revenue by Type (2017-2022) & (\$ million)
- Table 10. Global Electric Soldering Iron Gun Revenue Market Share by Type (2017-2022)
- Table 11. Global Electric Soldering Iron Gun Sale Price by Type (2017-2022) & (USD/Unit)
- Table 12. Global Electric Soldering Iron Gun Sales by Application (2017-2022) & (K Units)
- Table 13. Global Electric Soldering Iron Gun Sales Market Share by Application (2017-2022)
- Table 14. Global Electric Soldering Iron Gun Revenue by Application (2017-2022)
- Table 15. Global Electric Soldering Iron Gun Revenue Market Share by Application (2017-2022)
- Table 16. Global Electric Soldering Iron Gun Sale Price by Application (2017-2022) & (USD/Unit)
- Table 17. Global Electric Soldering Iron Gun Sales by Company (2020-2022) & (K Units)
- Table 18. Global Electric Soldering Iron Gun Sales Market Share by Company (2020-2022)
- Table 19. Global Electric Soldering Iron Gun Revenue by Company (2020-2022) (\$ Millions)
- Table 20. Global Electric Soldering Iron Gun Revenue Market Share by Company (2020-2022)
- Table 21. Global Electric Soldering Iron Gun Sale Price by Company (2020-2022) & (USD/Unit)
- Table 22. Key Manufacturers Electric Soldering Iron Gun Producing Area Distribution



- and Sales Area
- Table 23. Players Electric Soldering Iron Gun Products Offered
- Table 24. Electric Soldering Iron Gun Concentration Ratio (CR3, CR5 and CR10) & (2020-2022)
- Table 25. New Products and Potential Entrants
- Table 26. Mergers & Acquisitions, Expansion
- Table 27. Global Electric Soldering Iron Gun Sales by Geographic Region (2017-2022) & (K Units)
- Table 28. Global Electric Soldering Iron Gun Sales Market Share Geographic Region (2017-2022)
- Table 29. Global Electric Soldering Iron Gun Revenue by Geographic Region (2017-2022) & (\$ millions)
- Table 30. Global Electric Soldering Iron Gun Revenue Market Share by Geographic Region (2017-2022)
- Table 31. Global Electric Soldering Iron Gun Sales by Country/Region (2017-2022) & (K Units)
- Table 32. Global Electric Soldering Iron Gun Sales Market Share by Country/Region (2017-2022)
- Table 33. Global Electric Soldering Iron Gun Revenue by Country/Region (2017-2022) & (\$ millions)
- Table 34. Global Electric Soldering Iron Gun Revenue Market Share by Country/Region (2017-2022)
- Table 35. Americas Electric Soldering Iron Gun Sales by Country (2017-2022) & (K Units)
- Table 36. Americas Electric Soldering Iron Gun Sales Market Share by Country (2017-2022)
- Table 37. Americas Electric Soldering Iron Gun Revenue by Country (2017-2022) & (\$ Millions)
- Table 38. Americas Electric Soldering Iron Gun Revenue Market Share by Country (2017-2022)
- Table 39. Americas Electric Soldering Iron Gun Sales by Type (2017-2022) & (K Units)
- Table 40. Americas Electric Soldering Iron Gun Sales Market Share by Type (2017-2022)
- Table 41. Americas Electric Soldering Iron Gun Sales by Application (2017-2022) & (K Units)
- Table 42. Americas Electric Soldering Iron Gun Sales Market Share by Application (2017-2022)
- Table 43. APAC Electric Soldering Iron Gun Sales by Region (2017-2022) & (K Units)
- Table 44. APAC Electric Soldering Iron Gun Sales Market Share by Region (2017-2022)



- Table 45. APAC Electric Soldering Iron Gun Revenue by Region (2017-2022) & (\$ Millions)
- Table 46. APAC Electric Soldering Iron Gun Revenue Market Share by Region (2017-2022)
- Table 47. APAC Electric Soldering Iron Gun Sales by Type (2017-2022) & (K Units)
- Table 48. APAC Electric Soldering Iron Gun Sales Market Share by Type (2017-2022)
- Table 49. APAC Electric Soldering Iron Gun Sales by Application (2017-2022) & (K Units)
- Table 50. APAC Electric Soldering Iron Gun Sales Market Share by Application (2017-2022)
- Table 51. Europe Electric Soldering Iron Gun Sales by Country (2017-2022) & (K Units)
- Table 52. Europe Electric Soldering Iron Gun Sales Market Share by Country (2017-2022)
- Table 53. Europe Electric Soldering Iron Gun Revenue by Country (2017-2022) & (\$ Millions)
- Table 54. Europe Electric Soldering Iron Gun Revenue Market Share by Country (2017-2022)
- Table 55. Europe Electric Soldering Iron Gun Sales by Type (2017-2022) & (K Units)
- Table 56. Europe Electric Soldering Iron Gun Sales Market Share by Type (2017-2022)
- Table 57. Europe Electric Soldering Iron Gun Sales by Application (2017-2022) & (K Units)
- Table 58. Europe Electric Soldering Iron Gun Sales Market Share by Application (2017-2022)
- Table 59. Middle East & Africa Electric Soldering Iron Gun Sales by Country (2017-2022) & (K Units)
- Table 60. Middle East & Africa Electric Soldering Iron Gun Sales Market Share by Country (2017-2022)
- Table 61. Middle East & Africa Electric Soldering Iron Gun Revenue by Country (2017-2022) & (\$ Millions)
- Table 62. Middle East & Africa Electric Soldering Iron Gun Revenue Market Share by Country (2017-2022)
- Table 63. Middle East & Africa Electric Soldering Iron Gun Sales by Type (2017-2022) & (K Units)
- Table 64. Middle East & Africa Electric Soldering Iron Gun Sales Market Share by Type (2017-2022)
- Table 65. Middle East & Africa Electric Soldering Iron Gun Sales by Application (2017-2022) & (K Units)
- Table 66. Middle East & Africa Electric Soldering Iron Gun Sales Market Share by Application (2017-2022)



- Table 67. Key Market Drivers & Growth Opportunities of Electric Soldering Iron Gun
- Table 68. Key Market Challenges & Risks of Electric Soldering Iron Gun
- Table 69. Key Industry Trends of Electric Soldering Iron Gun
- Table 70. Electric Soldering Iron Gun Raw Material
- Table 71. Key Suppliers of Raw Materials
- Table 72. Electric Soldering Iron Gun Distributors List
- Table 73. Electric Soldering Iron Gun Customer List
- Table 74. Global Electric Soldering Iron Gun Sales Forecast by Region (2023-2028) & (K Units)
- Table 75. Global Electric Soldering Iron Gun Sales Market Forecast by Region
- Table 76. Global Electric Soldering Iron Gun Revenue Forecast by Region (2023-2028) & (\$ millions)
- Table 77. Global Electric Soldering Iron Gun Revenue Market Share Forecast by Region (2023-2028)
- Table 78. Americas Electric Soldering Iron Gun Sales Forecast by Country (2023-2028) & (K Units)
- Table 79. Americas Electric Soldering Iron Gun Revenue Forecast by Country (2023-2028) & (\$ millions)
- Table 80. APAC Electric Soldering Iron Gun Sales Forecast by Region (2023-2028) & (K Units)
- Table 81. APAC Electric Soldering Iron Gun Revenue Forecast by Region (2023-2028) & (\$ millions)
- Table 82. Europe Electric Soldering Iron Gun Sales Forecast by Country (2023-2028) & (K Units)
- Table 83. Europe Electric Soldering Iron Gun Revenue Forecast by Country (2023-2028) & (\$ millions)
- Table 84. Middle East & Africa Electric Soldering Iron Gun Sales Forecast by Country (2023-2028) & (K Units)
- Table 85. Middle East & Africa Electric Soldering Iron Gun Revenue Forecast by Country (2023-2028) & (\$ millions)
- Table 86. Global Electric Soldering Iron Gun Sales Forecast by Type (2023-2028) & (K Units)
- Table 87. Global Electric Soldering Iron Gun Sales Market Share Forecast by Type (2023-2028)
- Table 88. Global Electric Soldering Iron Gun Revenue Forecast by Type (2023-2028) & (\$ Millions)
- Table 89. Global Electric Soldering Iron Gun Revenue Market Share Forecast by Type (2023-2028)
- Table 90. Global Electric Soldering Iron Gun Sales Forecast by Application (2023-2028)



& (K Units)

Table 91. Global Electric Soldering Iron Gun Sales Market Share Forecast by Application (2023-2028)

Table 92. Global Electric Soldering Iron Gun Revenue Forecast by Application (2023-2028) & (\$ Millions)

Table 93. Global Electric Soldering Iron Gun Revenue Market Share Forecast by Application (2023-2028)

Table 94. ANBES Basic Information, Electric Soldering Iron Gun Manufacturing Base,

Sales Area and Its Competitors

Table 95. ANBES Electric Soldering Iron Gun Product Offered

Table 96. ANBES Electric Soldering Iron Gun Sales (K Units), Revenue (\$ Million),

Price (USD/Unit) and Gross Margin (2020-2022)

Table 97. ANBES Main Business

Table 98. ANBES Latest Developments

Table 99. TABIGER Basic Information, Electric Soldering Iron Gun Manufacturing Base,

Sales Area and Its Competitors

Table 100. TABIGER Electric Soldering Iron Gun Product Offered

Table 101. TABIGER Electric Soldering Iron Gun Sales (K Units), Revenue (\$ Million),

Price (USD/Unit) and Gross Margin (2020-2022)

Table 102. TABIGER Main Business

Table 103. TABIGER Latest Developments

Table 104. Hakko Basic Information, Electric Soldering Iron Gun Manufacturing Base,

Sales Area and Its Competitors

Table 105. Hakko Electric Soldering Iron Gun Product Offered

Table 106. Hakko Electric Soldering Iron Gun Sales (K Units), Revenue (\$ Million),

Price (USD/Unit) and Gross Margin (2020-2022)

Table 107. Hakko Main Business

Table 108. Hakko Latest Developments

Table 109. TasiHome Basic Information, Electric Soldering Iron Gun Manufacturing

Base, Sales Area and Its Competitors

Table 110. TasiHome Electric Soldering Iron Gun Product Offered

Table 111. TasiHome Electric Soldering Iron Gun Sales (K Units), Revenue (\$ Million),

Price (USD/Unit) and Gross Margin (2020-2022)

Table 112. TasiHome Main Business

Table 113. TasiHome Latest Developments

Table 114. SEALODY Basic Information, Electric Soldering Iron Gun Manufacturing

Base, Sales Area and Its Competitors

Table 115. SEALODY Electric Soldering Iron Gun Product Offered

Table 116. SEALODY Electric Soldering Iron Gun Sales (K Units), Revenue (\$ Million),



Price (USD/Unit) and Gross Margin (2020-2022)

Table 117. SEALODY Main Business

Table 118. SEALODY Latest Developments

Table 119. Weller Basic Information, Electric Soldering Iron Gun Manufacturing Base,

Sales Area and Its Competitors

Table 120. Weller Electric Soldering Iron Gun Product Offered

Table 121. Weller Electric Soldering Iron Gun Sales (K Units), Revenue (\$ Million),

Price (USD/Unit) and Gross Margin (2020-2022)

Table 122. Weller Main Business

Table 123. Weller Latest Developments

Table 124. Portasol Basic Information, Electric Soldering Iron Gun Manufacturing Base,

Sales Area and Its Competitors

Table 125. Portasol Electric Soldering Iron Gun Product Offered

Table 126. Portasol Electric Soldering Iron Gun Sales (K Units), Revenue (\$ Million),

Price (USD/Unit) and Gross Margin (2020-2022)

Table 127. Portasol Main Business

Table 128. Portasol Latest Developments

Table 129. X-Tronic Basic Information, Electric Soldering Iron Gun Manufacturing Base,

Sales Area and Its Competitors

Table 130. X-Tronic Electric Soldering Iron Gun Product Offered

Table 131. X-Tronic Electric Soldering Iron Gun Sales (K Units), Revenue (\$ Million),

Price (USD/Unit) and Gross Margin (2020-2022)

Table 132. X-Tronic Main Business

Table 133. X-Tronic Latest Developments

Table 134. Vastar Basic Information, Electric Soldering Iron Gun Manufacturing Base,

Sales Area and Its Competitors

Table 135. Vastar Electric Soldering Iron Gun Product Offered

Table 136. Vastar Electric Soldering Iron Gun Sales (K Units), Revenue (\$ Million),

Price (USD/Unit) and Gross Margin (2020-2022)

Table 137. Vastar Main Business

Table 138. Vastar Latest Developments



List Of Figures

LIST OF FIGURES

- Figure 1. Picture of Electric Soldering Iron Gun
- Figure 2. Electric Soldering Iron Gun Report Years Considered
- Figure 3. Research Objectives
- Figure 4. Research Methodology
- Figure 5. Research Process and Data Source
- Figure 6. Global Electric Soldering Iron Gun Sales Growth Rate 2017-2028 (K Units)
- Figure 7. Global Electric Soldering Iron Gun Revenue Growth Rate 2017-2028 (\$ Millions)
- Figure 8. Electric Soldering Iron Gun Sales by Region (2021 & 2028) & (\$ millions)
- Figure 9. Product Picture of 40 Watts Type
- Figure 10. Product Picture of 60 Watts Type
- Figure 11. Product Picture of 70 Watts Type
- Figure 12. Product Picture of Others
- Figure 13. Global Electric Soldering Iron Gun Sales Market Share by Type in 2021
- Figure 14. Global Electric Soldering Iron Gun Revenue Market Share by Type (2017-2022)
- Figure 15. Electric Soldering Iron Gun Consumed in Online Sales
- Figure 16. Global Electric Soldering Iron Gun Market: Online Sales (2017-2022) & (K Units)
- Figure 17. Electric Soldering Iron Gun Consumed in Offline Sales
- Figure 18. Global Electric Soldering Iron Gun Market: Offline Sales (2017-2022) & (K Units)
- Figure 19. Global Electric Soldering Iron Gun Sales Market Share by Application (2017-2022)
- Figure 20. Global Electric Soldering Iron Gun Revenue Market Share by Application in 2021
- Figure 21. Electric Soldering Iron Gun Revenue Market by Company in 2021 (\$ Million)
- Figure 22. Global Electric Soldering Iron Gun Revenue Market Share by Company in 2021
- Figure 23. Global Electric Soldering Iron Gun Sales Market Share by Geographic Region (2017-2022)
- Figure 24. Global Electric Soldering Iron Gun Revenue Market Share by Geographic Region in 2021
- Figure 25. Global Electric Soldering Iron Gun Sales Market Share by Region (2017-2022)



- Figure 26. Global Electric Soldering Iron Gun Revenue Market Share by Country/Region in 2021
- Figure 27. Americas Electric Soldering Iron Gun Sales 2017-2022 (K Units)
- Figure 28. Americas Electric Soldering Iron Gun Revenue 2017-2022 (\$ Millions)
- Figure 29. APAC Electric Soldering Iron Gun Sales 2017-2022 (K Units)
- Figure 30. APAC Electric Soldering Iron Gun Revenue 2017-2022 (\$ Millions)
- Figure 31. Europe Electric Soldering Iron Gun Sales 2017-2022 (K Units)
- Figure 32. Europe Electric Soldering Iron Gun Revenue 2017-2022 (\$ Millions)
- Figure 33. Middle East & Africa Electric Soldering Iron Gun Sales 2017-2022 (K Units)
- Figure 34. Middle East & Africa Electric Soldering Iron Gun Revenue 2017-2022 (\$ Millions)
- Figure 35. Americas Electric Soldering Iron Gun Sales Market Share by Country in 2021
- Figure 36. Americas Electric Soldering Iron Gun Revenue Market Share by Country in 2021
- Figure 37. United States Electric Soldering Iron Gun Revenue Growth 2017-2022 (\$ Millions)
- Figure 38. Canada Electric Soldering Iron Gun Revenue Growth 2017-2022 (\$ Millions)
- Figure 39. Mexico Electric Soldering Iron Gun Revenue Growth 2017-2022 (\$ Millions)
- Figure 40. Brazil Electric Soldering Iron Gun Revenue Growth 2017-2022 (\$ Millions)
- Figure 41. APAC Electric Soldering Iron Gun Sales Market Share by Region in 2021
- Figure 42. APAC Electric Soldering Iron Gun Revenue Market Share by Regions in 2021
- Figure 43. China Electric Soldering Iron Gun Revenue Growth 2017-2022 (\$ Millions)
- Figure 44. Japan Electric Soldering Iron Gun Revenue Growth 2017-2022 (\$ Millions)
- Figure 45. South Korea Electric Soldering Iron Gun Revenue Growth 2017-2022 (\$ Millions)
- Figure 46. Southeast Asia Electric Soldering Iron Gun Revenue Growth 2017-2022 (\$ Millions)
- Figure 47. India Electric Soldering Iron Gun Revenue Growth 2017-2022 (\$ Millions)
- Figure 48. Australia Electric Soldering Iron Gun Revenue Growth 2017-2022 (\$ Millions)
- Figure 49. Europe Electric Soldering Iron Gun Sales Market Share by Country in 2021
- Figure 50. Europe Electric Soldering Iron Gun Revenue Market Share by Country in 2021
- Figure 51. Germany Electric Soldering Iron Gun Revenue Growth 2017-2022 (\$ Millions)
- Figure 52. France Electric Soldering Iron Gun Revenue Growth 2017-2022 (\$ Millions)
- Figure 53. UK Electric Soldering Iron Gun Revenue Growth 2017-2022 (\$ Millions)
- Figure 54. Italy Electric Soldering Iron Gun Revenue Growth 2017-2022 (\$ Millions)
- Figure 55. Russia Electric Soldering Iron Gun Revenue Growth 2017-2022 (\$ Millions)



Figure 56. Middle East & Africa Electric Soldering Iron Gun Sales Market Share by Country in 2021

Figure 57. Middle East & Africa Electric Soldering Iron Gun Revenue Market Share by Country in 2021

Figure 58. Egypt Electric Soldering Iron Gun Revenue Growth 2017-2022 (\$ Millions)

Figure 59. South Africa Electric Soldering Iron Gun Revenue Growth 2017-2022 (\$ Millions)

Figure 60. Israel Electric Soldering Iron Gun Revenue Growth 2017-2022 (\$ Millions)

Figure 61. Turkey Electric Soldering Iron Gun Revenue Growth 2017-2022 (\$ Millions)

Figure 62. GCC Country Electric Soldering Iron Gun Revenue Growth 2017-2022 (\$ Millions)

Figure 63. Manufacturing Cost Structure Analysis of Electric Soldering Iron Gun in 2021

Figure 64. Manufacturing Process Analysis of Electric Soldering Iron Gun

Figure 65. Industry Chain Structure of Electric Soldering Iron Gun

Figure 66. Channels of Distribution

Figure 67. Distributors Profiles



I would like to order

Product name: Global Electric Soldering Iron Gun Market Growth 2022-2028

Product link: https://marketpublishers.com/r/G71DB2BF4F02EN.html

Price: US\$ 3,660.00 (Single User License / Electronic Delivery)

If you want to order Corporate License or Hard Copy, please, contact our Customer

Service:

info@marketpublishers.com

Payment

To pay by Credit Card (Visa, MasterCard, American Express, PayPal), please, click button on product page https://marketpublishers.com/r/G71DB2BF4F02EN.html

To pay by Wire Transfer, please, fill in your contact details in the form below:

First name:		
Last name:		
Email:		
Company:		
Address:		
City:		
Zip code:		
Country:		
Tel:		
Fax:		
Your message:		
	**All fields are required	
	Custumer signature	

Please, note that by ordering from marketpublishers.com you are agreeing to our Terms & Conditions at https://marketpublishers.com/docs/terms.html

To place an order via fax simply print this form, fill in the information below and fax the completed form to +44 20 7900 3970