

Global Electric Portable Baby Swing Market Growth 2023-2029

https://marketpublishers.com/r/G58A71CF6289EN.html

Date: October 2023

Pages: 103

Price: US\$ 3,660.00 (Single User License)

ID: G58A71CF6289EN

Abstracts

The report requires updating with new data and is sent in 48 hours after order is placed.

According to our LPI (LP Information) latest study, the global Electric Portable Baby Swing market size was valued at US\$ million in 2022. With growing demand in downstream market, the Electric Portable Baby Swing is forecast to a readjusted size of US\$ million by 2029 with a CAGR of % during review period.

The research report highlights the growth potential of the global Electric Portable Baby Swing market. Electric Portable Baby Swing are expected to show stable growth in the future market. However, product differentiation, reducing costs, and supply chain optimization remain crucial for the widespread adoption of Electric Portable Baby Swing. Market players need to invest in research and development, forge strategic partnerships, and align their offerings with evolving consumer preferences to capitalize on the immense opportunities presented by the Electric Portable Baby Swing market.

Key Features:

The report on Electric Portable Baby Swing market reflects various aspects and provide valuable insights into the industry.

Market Size and Growth: The research report provide an overview of the current size and growth of the Electric Portable Baby Swing market. It may include historical data, market segmentation by Type (e.g., Power Supply, Battery Powered), and regional breakdowns.

Market Drivers and Challenges: The report can identify and analyse the factors driving



the growth of the Electric Portable Baby Swing market, such as government regulations, environmental concerns, technological advancements, and changing consumer preferences. It can also highlight the challenges faced by the industry, including infrastructure limitations, range anxiety, and high upfront costs.

Competitive Landscape: The research report provides analysis of the competitive landscape within the Electric Portable Baby Swing market. It includes profiles of key players, their market share, strategies, and product offerings. The report can also highlight emerging players and their potential impact on the market.

Technological Developments: The research report can delve into the latest technological developments in the Electric Portable Baby Swing industry. This include advancements in Electric Portable Baby Swing technology, Electric Portable Baby Swing new entrants, Electric Portable Baby Swing new investment, and other innovations that are shaping the future of Electric Portable Baby Swing.

Downstream Procumbent Preference: The report can shed light on customer procumbent behaviour and adoption trends in the Electric Portable Baby Swing market. It includes factors influencing customer 'purchasing decisions, preferences for Electric Portable Baby Swing product.

Government Policies and Incentives: The research report analyse the impact of government policies and incentives on the Electric Portable Baby Swing market. This may include an assessment of regulatory frameworks, subsidies, tax incentives, and other measures aimed at promoting Electric Portable Baby Swing market. The report also evaluates the effectiveness of these policies in driving market growth.

Environmental Impact and Sustainability: The research report assess the environmental impact and sustainability aspects of the Electric Portable Baby Swing market.

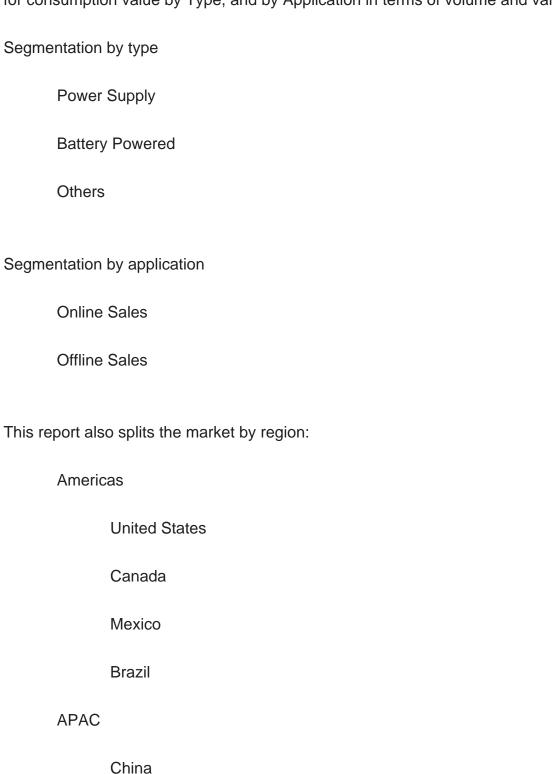
Market Forecasts and Future Outlook: Based on the analysis conducted, the research report provide market forecasts and outlook for the Electric Portable Baby Swing industry. This includes projections of market size, growth rates, regional trends, and predictions on technological advancements and policy developments.

Recommendations and Opportunities: The report conclude with recommendations for industry stakeholders, policymakers, and investors. It highlights potential opportunities for market players to capitalize on emerging trends, overcome challenges, and contribute to the growth and development of the Electric Portable Baby Swing market.

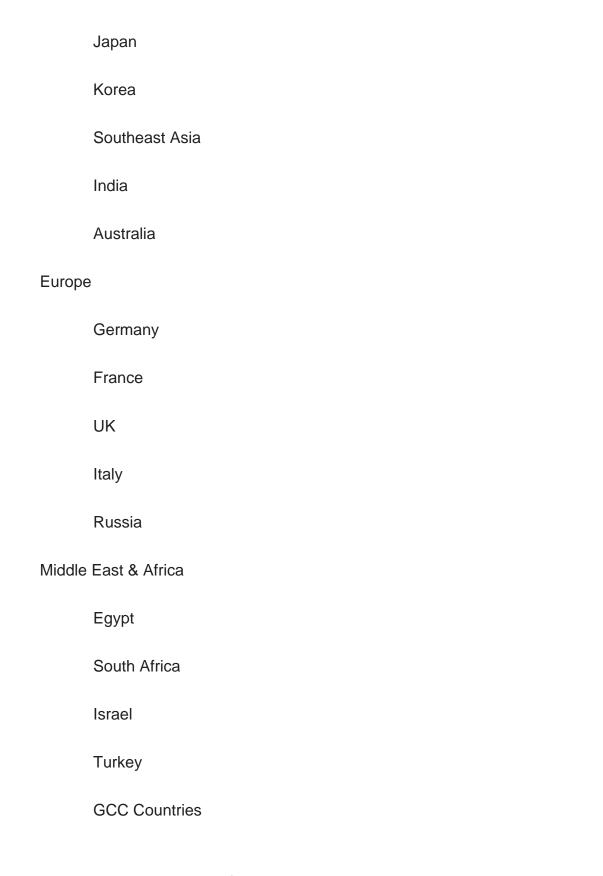


Market Segmentation:

Electric Portable Baby Swing market is split by Type and by Application. For the period 2018-2029, the growth among segments provides accurate calculations and forecasts for consumption value by Type, and by Application in terms of volume and value.

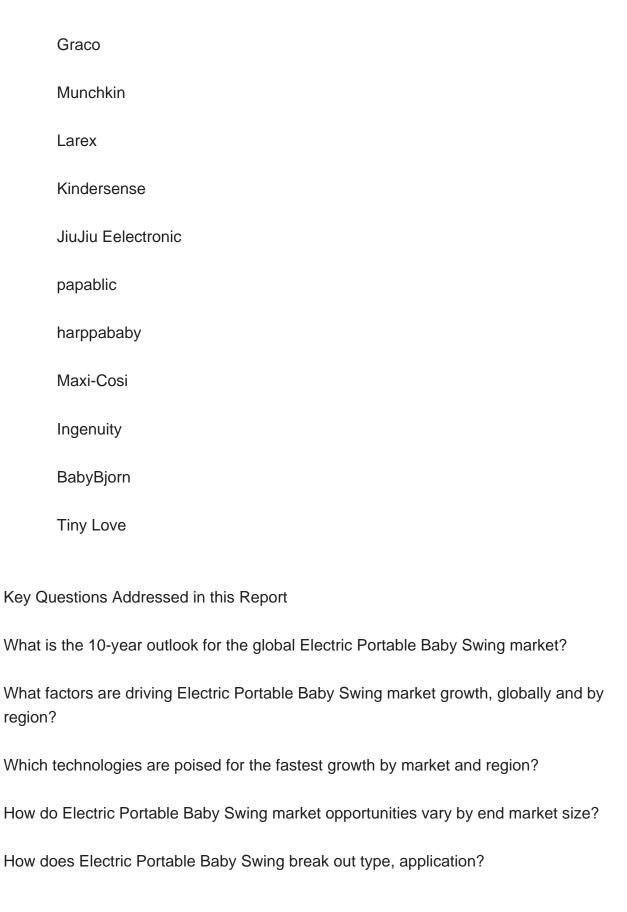






The below companies that are profiled have been selected based on inputs gathered from primary experts and analyzing the company's coverage, product portfolio, its market penetration.







Contents

1 SCOPE OF THE REPORT

- 1.1 Market Introduction
- 1.2 Years Considered
- 1.3 Research Objectives
- 1.4 Market Research Methodology
- 1.5 Research Process and Data Source
- 1.6 Economic Indicators
- 1.7 Currency Considered
- 1.8 Market Estimation Caveats

2 EXECUTIVE SUMMARY

- 2.1 World Market Overview
 - 2.1.1 Global Electric Portable Baby Swing Annual Sales 2018-2029
- 2.1.2 World Current & Future Analysis for Electric Portable Baby Swing by Geographic Region, 2018, 2022 & 2029
- 2.1.3 World Current & Future Analysis for Electric Portable Baby Swing by Country/Region, 2018, 2022 & 2029
- 2.2 Electric Portable Baby Swing Segment by Type
 - 2.2.1 Power Supply
 - 2.2.2 Battery Powered
 - 2.2.3 Others
- 2.3 Electric Portable Baby Swing Sales by Type
 - 2.3.1 Global Electric Portable Baby Swing Sales Market Share by Type (2018-2023)
- 2.3.2 Global Electric Portable Baby Swing Revenue and Market Share by Type (2018-2023)
- 2.3.3 Global Electric Portable Baby Swing Sale Price by Type (2018-2023)
- 2.4 Electric Portable Baby Swing Segment by Application
 - 2.4.1 Online Sales
 - 2.4.2 Offline Sales
- 2.5 Electric Portable Baby Swing Sales by Application
- 2.5.1 Global Electric Portable Baby Swing Sale Market Share by Application (2018-2023)
- 2.5.2 Global Electric Portable Baby Swing Revenue and Market Share by Application (2018-2023)
- 2.5.3 Global Electric Portable Baby Swing Sale Price by Application (2018-2023)



3 GLOBAL ELECTRIC PORTABLE BABY SWING BY COMPANY

- 3.1 Global Electric Portable Baby Swing Breakdown Data by Company
 - 3.1.1 Global Electric Portable Baby Swing Annual Sales by Company (2018-2023)
- 3.1.2 Global Electric Portable Baby Swing Sales Market Share by Company (2018-2023)
- 3.2 Global Electric Portable Baby Swing Annual Revenue by Company (2018-2023)
 - 3.2.1 Global Electric Portable Baby Swing Revenue by Company (2018-2023)
- 3.2.2 Global Electric Portable Baby Swing Revenue Market Share by Company (2018-2023)
- 3.3 Global Electric Portable Baby Swing Sale Price by Company
- 3.4 Key Manufacturers Electric Portable Baby Swing Producing Area Distribution, Sales Area, Product Type
 - 3.4.1 Key Manufacturers Electric Portable Baby Swing Product Location Distribution
- 3.4.2 Players Electric Portable Baby Swing Products Offered
- 3.5 Market Concentration Rate Analysis
 - 3.5.1 Competition Landscape Analysis
 - 3.5.2 Concentration Ratio (CR3, CR5 and CR10) & (2018-2023)
- 3.6 New Products and Potential Entrants
- 3.7 Mergers & Acquisitions, Expansion

4 WORLD HISTORIC REVIEW FOR ELECTRIC PORTABLE BABY SWING BY GEOGRAPHIC REGION

- 4.1 World Historic Electric Portable Baby Swing Market Size by Geographic Region (2018-2023)
- 4.1.1 Global Electric Portable Baby Swing Annual Sales by Geographic Region (2018-2023)
- 4.1.2 Global Electric Portable Baby Swing Annual Revenue by Geographic Region (2018-2023)
- 4.2 World Historic Electric Portable Baby Swing Market Size by Country/Region (2018-2023)
- 4.2.1 Global Electric Portable Baby Swing Annual Sales by Country/Region (2018-2023)
- 4.2.2 Global Electric Portable Baby Swing Annual Revenue by Country/Region (2018-2023)
- 4.3 Americas Electric Portable Baby Swing Sales Growth
- 4.4 APAC Electric Portable Baby Swing Sales Growth



- 4.5 Europe Electric Portable Baby Swing Sales Growth
- 4.6 Middle East & Africa Electric Portable Baby Swing Sales Growth

5 AMERICAS

- 5.1 Americas Electric Portable Baby Swing Sales by Country
 - 5.1.1 Americas Electric Portable Baby Swing Sales by Country (2018-2023)
- 5.1.2 Americas Electric Portable Baby Swing Revenue by Country (2018-2023)
- 5.2 Americas Electric Portable Baby Swing Sales by Type
- 5.3 Americas Electric Portable Baby Swing Sales by Application
- 5.4 United States
- 5.5 Canada
- 5.6 Mexico
- 5.7 Brazil

6 APAC

- 6.1 APAC Electric Portable Baby Swing Sales by Region
 - 6.1.1 APAC Electric Portable Baby Swing Sales by Region (2018-2023)
 - 6.1.2 APAC Electric Portable Baby Swing Revenue by Region (2018-2023)
- 6.2 APAC Electric Portable Baby Swing Sales by Type
- 6.3 APAC Electric Portable Baby Swing Sales by Application
- 6.4 China
- 6.5 Japan
- 6.6 South Korea
- 6.7 Southeast Asia
- 6.8 India
- 6.9 Australia
- 6.10 China Taiwan

7 EUROPE

- 7.1 Europe Electric Portable Baby Swing by Country
 - 7.1.1 Europe Electric Portable Baby Swing Sales by Country (2018-2023)
 - 7.1.2 Europe Electric Portable Baby Swing Revenue by Country (2018-2023)
- 7.2 Europe Electric Portable Baby Swing Sales by Type
- 7.3 Europe Electric Portable Baby Swing Sales by Application
- 7.4 Germany
- 7.5 France



- 7.6 UK
- 7.7 Italy
- 7.8 Russia

8 MIDDLE EAST & AFRICA

- 8.1 Middle East & Africa Electric Portable Baby Swing by Country
 - 8.1.1 Middle East & Africa Electric Portable Baby Swing Sales by Country (2018-2023)
- 8.1.2 Middle East & Africa Electric Portable Baby Swing Revenue by Country (2018-2023)
- 8.2 Middle East & Africa Electric Portable Baby Swing Sales by Type
- 8.3 Middle East & Africa Electric Portable Baby Swing Sales by Application
- 8.4 Egypt
- 8.5 South Africa
- 8.6 Israel
- 8.7 Turkey
- 8.8 GCC Countries

9 MARKET DRIVERS, CHALLENGES AND TRENDS

- 9.1 Market Drivers & Growth Opportunities
- 9.2 Market Challenges & Risks
- 9.3 Industry Trends

10 MANUFACTURING COST STRUCTURE ANALYSIS

- 10.1 Raw Material and Suppliers
- 10.2 Manufacturing Cost Structure Analysis of Electric Portable Baby Swing
- 10.3 Manufacturing Process Analysis of Electric Portable Baby Swing
- 10.4 Industry Chain Structure of Electric Portable Baby Swing

11 MARKETING, DISTRIBUTORS AND CUSTOMER

- 11.1 Sales Channel
 - 11.1.1 Direct Channels
 - 11.1.2 Indirect Channels
- 11.2 Electric Portable Baby Swing Distributors
- 11.3 Electric Portable Baby Swing Customer



12 WORLD FORECAST REVIEW FOR ELECTRIC PORTABLE BABY SWING BY GEOGRAPHIC REGION

- 12.1 Global Electric Portable Baby Swing Market Size Forecast by Region
- 12.1.1 Global Electric Portable Baby Swing Forecast by Region (2024-2029)
- 12.1.2 Global Electric Portable Baby Swing Annual Revenue Forecast by Region (2024-2029)
- 12.2 Americas Forecast by Country
- 12.3 APAC Forecast by Region
- 12.4 Europe Forecast by Country
- 12.5 Middle East & Africa Forecast by Country
- 12.6 Global Electric Portable Baby Swing Forecast by Type
- 12.7 Global Electric Portable Baby Swing Forecast by Application

13 KEY PLAYERS ANALYSIS

- 13.1 Graco
 - 13.1.1 Graco Company Information
 - 13.1.2 Graco Electric Portable Baby Swing Product Portfolios and Specifications
- 13.1.3 Graco Electric Portable Baby Swing Sales, Revenue, Price and Gross Margin (2018-2023)
 - 13.1.4 Graco Main Business Overview
 - 13.1.5 Graco Latest Developments
- 13.2 Munchkin
 - 13.2.1 Munchkin Company Information
 - 13.2.2 Munchkin Electric Portable Baby Swing Product Portfolios and Specifications
- 13.2.3 Munchkin Electric Portable Baby Swing Sales, Revenue, Price and Gross Margin (2018-2023)
 - 13.2.4 Munchkin Main Business Overview
 - 13.2.5 Munchkin Latest Developments
- 13.3 Larex
- 13.3.1 Larex Company Information
- 13.3.2 Larex Electric Portable Baby Swing Product Portfolios and Specifications
- 13.3.3 Larex Electric Portable Baby Swing Sales, Revenue, Price and Gross Margin (2018-2023)
 - 13.3.4 Larex Main Business Overview
 - 13.3.5 Larex Latest Developments
- 13.4 Kindersense
- 13.4.1 Kindersense Company Information



- 13.4.2 Kindersense Electric Portable Baby Swing Product Portfolios and Specifications
- 13.4.3 Kindersense Electric Portable Baby Swing Sales, Revenue, Price and Gross Margin (2018-2023)
 - 13.4.4 Kindersense Main Business Overview
 - 13.4.5 Kindersense Latest Developments
- 13.5 JiuJiu Eelectronic
 - 13.5.1 JiuJiu Eelectronic Company Information
- 13.5.2 JiuJiu Eelectronic Electric Portable Baby Swing Product Portfolios and Specifications
- 13.5.3 JiuJiu Eelectronic Electric Portable Baby Swing Sales, Revenue, Price and Gross Margin (2018-2023)
 - 13.5.4 JiuJiu Eelectronic Main Business Overview
 - 13.5.5 JiuJiu Eelectronic Latest Developments
- 13.6 papablic
 - 13.6.1 papablic Company Information
 - 13.6.2 papablic Electric Portable Baby Swing Product Portfolios and Specifications
- 13.6.3 papablic Electric Portable Baby Swing Sales, Revenue, Price and Gross Margin (2018-2023)
 - 13.6.4 papablic Main Business Overview
 - 13.6.5 papablic Latest Developments
- 13.7 harppababy
 - 13.7.1 harppababy Company Information
 - 13.7.2 harppababy Electric Portable Baby Swing Product Portfolios and Specifications
- 13.7.3 harppababy Electric Portable Baby Swing Sales, Revenue, Price and Gross Margin (2018-2023)
 - 13.7.4 harppababy Main Business Overview
 - 13.7.5 harppababy Latest Developments
- 13.8 Maxi-Cosi
 - 13.8.1 Maxi-Cosi Company Information
 - 13.8.2 Maxi-Cosi Electric Portable Baby Swing Product Portfolios and Specifications
- 13.8.3 Maxi-Cosi Electric Portable Baby Swing Sales, Revenue, Price and Gross Margin (2018-2023)
 - 13.8.4 Maxi-Cosi Main Business Overview
 - 13.8.5 Maxi-Cosi Latest Developments
- 13.9 Ingenuity
 - 13.9.1 Ingenuity Company Information
 - 13.9.2 Ingenuity Electric Portable Baby Swing Product Portfolios and Specifications
- 13.9.3 Ingenuity Electric Portable Baby Swing Sales, Revenue, Price and Gross Margin (2018-2023)



- 13.9.4 Ingenuity Main Business Overview
- 13.9.5 Ingenuity Latest Developments
- 13.10 BabyBjorn
 - 13.10.1 BabyBjorn Company Information
 - 13.10.2 BabyBjorn Electric Portable Baby Swing Product Portfolios and Specifications
- 13.10.3 BabyBjorn Electric Portable Baby Swing Sales, Revenue, Price and Gross
- Margin (2018-2023)
 - 13.10.4 BabyBjorn Main Business Overview
 - 13.10.5 BabyBjorn Latest Developments
- 13.11 Tiny Love
 - 13.11.1 Tiny Love Company Information
 - 13.11.2 Tiny Love Electric Portable Baby Swing Product Portfolios and Specifications
- 13.11.3 Tiny Love Electric Portable Baby Swing Sales, Revenue, Price and Gross
- Margin (2018-2023)
 - 13.11.4 Tiny Love Main Business Overview
 - 13.11.5 Tiny Love Latest Developments

14 RESEARCH FINDINGS AND CONCLUSION



List Of Tables

LIST OF TABLES

- Table 1. Electric Portable Baby Swing Annual Sales CAGR by Geographic Region (2018, 2022 & 2029) & (\$ millions)
- Table 2. Electric Portable Baby Swing Annual Sales CAGR by Country/Region (2018, 2022 & 2029) & (\$ millions)
- Table 3. Major Players of Power Supply
- Table 4. Major Players of Battery Powered
- Table 5. Major Players of Others
- Table 6. Global Electric Portable Baby Swing Sales by Type (2018-2023) & (K Units)
- Table 7. Global Electric Portable Baby Swing Sales Market Share by Type (2018-2023)
- Table 8. Global Electric Portable Baby Swing Revenue by Type (2018-2023) & (\$ million)
- Table 9. Global Electric Portable Baby Swing Revenue Market Share by Type (2018-2023)
- Table 10. Global Electric Portable Baby Swing Sale Price by Type (2018-2023) & (US\$/Unit)
- Table 11. Global Electric Portable Baby Swing Sales by Application (2018-2023) & (K Units)
- Table 12. Global Electric Portable Baby Swing Sales Market Share by Application (2018-2023)
- Table 13. Global Electric Portable Baby Swing Revenue by Application (2018-2023)
- Table 14. Global Electric Portable Baby Swing Revenue Market Share by Application (2018-2023)
- Table 15. Global Electric Portable Baby Swing Sale Price by Application (2018-2023) & (US\$/Unit)
- Table 16. Global Electric Portable Baby Swing Sales by Company (2018-2023) & (K Units)
- Table 17. Global Electric Portable Baby Swing Sales Market Share by Company (2018-2023)
- Table 18. Global Electric Portable Baby Swing Revenue by Company (2018-2023) (\$ Millions)
- Table 19. Global Electric Portable Baby Swing Revenue Market Share by Company (2018-2023)
- Table 20. Global Electric Portable Baby Swing Sale Price by Company (2018-2023) & (US\$/Unit)
- Table 21. Key Manufacturers Electric Portable Baby Swing Producing Area Distribution



and Sales Area

Table 22. Players Electric Portable Baby Swing Products Offered

Table 23. Electric Portable Baby Swing Concentration Ratio (CR3, CR5 and CR10) & (2018-2023)

Table 24. New Products and Potential Entrants

Table 25. Mergers & Acquisitions, Expansion

Table 26. Global Electric Portable Baby Swing Sales by Geographic Region (2018-2023) & (K Units)

Table 27. Global Electric Portable Baby Swing Sales Market Share Geographic Region (2018-2023)

Table 28. Global Electric Portable Baby Swing Revenue by Geographic Region (2018-2023) & (\$ millions)

Table 29. Global Electric Portable Baby Swing Revenue Market Share by Geographic Region (2018-2023)

Table 30. Global Electric Portable Baby Swing Sales by Country/Region (2018-2023) & (K Units)

Table 31. Global Electric Portable Baby Swing Sales Market Share by Country/Region (2018-2023)

Table 32. Global Electric Portable Baby Swing Revenue by Country/Region (2018-2023) & (\$ millions)

Table 33. Global Electric Portable Baby Swing Revenue Market Share by Country/Region (2018-2023)

Table 34. Americas Electric Portable Baby Swing Sales by Country (2018-2023) & (K Units)

Table 35. Americas Electric Portable Baby Swing Sales Market Share by Country (2018-2023)

Table 36. Americas Electric Portable Baby Swing Revenue by Country (2018-2023) & (\$ Millions)

Table 37. Americas Electric Portable Baby Swing Revenue Market Share by Country (2018-2023)

Table 38. Americas Electric Portable Baby Swing Sales by Type (2018-2023) & (K Units)

Table 39. Americas Electric Portable Baby Swing Sales by Application (2018-2023) & (K Units)

Table 40. APAC Electric Portable Baby Swing Sales by Region (2018-2023) & (K Units)

Table 41. APAC Electric Portable Baby Swing Sales Market Share by Region (2018-2023)

Table 42. APAC Electric Portable Baby Swing Revenue by Region (2018-2023) & (\$ Millions)



- Table 43. APAC Electric Portable Baby Swing Revenue Market Share by Region (2018-2023)
- Table 44. APAC Electric Portable Baby Swing Sales by Type (2018-2023) & (K Units)
- Table 45. APAC Electric Portable Baby Swing Sales by Application (2018-2023) & (K Units)
- Table 46. Europe Electric Portable Baby Swing Sales by Country (2018-2023) & (K Units)
- Table 47. Europe Electric Portable Baby Swing Sales Market Share by Country (2018-2023)
- Table 48. Europe Electric Portable Baby Swing Revenue by Country (2018-2023) & (\$ Millions)
- Table 49. Europe Electric Portable Baby Swing Revenue Market Share by Country (2018-2023)
- Table 50. Europe Electric Portable Baby Swing Sales by Type (2018-2023) & (K Units)
- Table 51. Europe Electric Portable Baby Swing Sales by Application (2018-2023) & (K Units)
- Table 52. Middle East & Africa Electric Portable Baby Swing Sales by Country (2018-2023) & (K Units)
- Table 53. Middle East & Africa Electric Portable Baby Swing Sales Market Share by Country (2018-2023)
- Table 54. Middle East & Africa Electric Portable Baby Swing Revenue by Country (2018-2023) & (\$ Millions)
- Table 55. Middle East & Africa Electric Portable Baby Swing Revenue Market Share by Country (2018-2023)
- Table 56. Middle East & Africa Electric Portable Baby Swing Sales by Type (2018-2023) & (K Units)
- Table 57. Middle East & Africa Electric Portable Baby Swing Sales by Application (2018-2023) & (K Units)
- Table 58. Key Market Drivers & Growth Opportunities of Electric Portable Baby Swing
- Table 59. Key Market Challenges & Risks of Electric Portable Baby Swing
- Table 60. Key Industry Trends of Electric Portable Baby Swing
- Table 61. Electric Portable Baby Swing Raw Material
- Table 62. Key Suppliers of Raw Materials
- Table 63. Electric Portable Baby Swing Distributors List
- Table 64. Electric Portable Baby Swing Customer List
- Table 65. Global Electric Portable Baby Swing Sales Forecast by Region (2024-2029) & (K Units)
- Table 66. Global Electric Portable Baby Swing Revenue Forecast by Region (2024-2029) & (\$ millions)



Table 67. Americas Electric Portable Baby Swing Sales Forecast by Country (2024-2029) & (K Units)

Table 68. Americas Electric Portable Baby Swing Revenue Forecast by Country (2024-2029) & (\$ millions)

Table 69. APAC Electric Portable Baby Swing Sales Forecast by Region (2024-2029) & (K Units)

Table 70. APAC Electric Portable Baby Swing Revenue Forecast by Region (2024-2029) & (\$ millions)

Table 71. Europe Electric Portable Baby Swing Sales Forecast by Country (2024-2029) & (K Units)

Table 72. Europe Electric Portable Baby Swing Revenue Forecast by Country (2024-2029) & (\$ millions)

Table 73. Middle East & Africa Electric Portable Baby Swing Sales Forecast by Country (2024-2029) & (K Units)

Table 74. Middle East & Africa Electric Portable Baby Swing Revenue Forecast by Country (2024-2029) & (\$ millions)

Table 75. Global Electric Portable Baby Swing Sales Forecast by Type (2024-2029) & (K Units)

Table 76. Global Electric Portable Baby Swing Revenue Forecast by Type (2024-2029) & (\$ Millions)

Table 77. Global Electric Portable Baby Swing Sales Forecast by Application (2024-2029) & (K Units)

Table 78. Global Electric Portable Baby Swing Revenue Forecast by Application (2024-2029) & (\$ Millions)

Table 79. Graco Basic Information, Electric Portable Baby Swing Manufacturing Base, Sales Area and Its Competitors

Table 80. Graco Electric Portable Baby Swing Product Portfolios and Specifications

Table 81. Graco Electric Portable Baby Swing Sales (K Units), Revenue (\$ Million),

Price (US\$/Unit) and Gross Margin (2018-2023)

Table 82. Graco Main Business

Table 83. Graco Latest Developments

Table 84. Munchkin Basic Information, Electric Portable Baby Swing Manufacturing Base, Sales Area and Its Competitors

Table 85. Munchkin Electric Portable Baby Swing Product Portfolios and Specifications

Table 86. Munchkin Electric Portable Baby Swing Sales (K Units), Revenue (\$ Million),

Price (US\$/Unit) and Gross Margin (2018-2023)

Table 87. Munchkin Main Business

Table 88. Munchkin Latest Developments

Table 89. Larex Basic Information, Electric Portable Baby Swing Manufacturing Base,



Sales Area and Its Competitors

Table 90. Larex Electric Portable Baby Swing Product Portfolios and Specifications

Table 91. Larex Electric Portable Baby Swing Sales (K Units), Revenue (\$ Million),

Price (US\$/Unit) and Gross Margin (2018-2023)

Table 92. Larex Main Business

Table 93. Larex Latest Developments

Table 94. Kindersense Basic Information, Electric Portable Baby Swing Manufacturing

Base, Sales Area and Its Competitors

Table 95. Kindersense Electric Portable Baby Swing Product Portfolios and

Specifications

Table 96. Kindersense Electric Portable Baby Swing Sales (K Units), Revenue (\$

Million), Price (US\$/Unit) and Gross Margin (2018-2023)

Table 97. Kindersense Main Business

Table 98. Kindersense Latest Developments

Table 99. JiuJiu Eelectronic Basic Information, Electric Portable Baby Swing

Manufacturing Base, Sales Area and Its Competitors

Table 100. JiuJiu Eelectronic Electric Portable Baby Swing Product Portfolios and Specifications

Table 101. JiuJiu Eelectronic Electric Portable Baby Swing Sales (K Units), Revenue (\$

Million), Price (US\$/Unit) and Gross Margin (2018-2023)

Table 102. JiuJiu Eelectronic Main Business

Table 103. JiuJiu Eelectronic Latest Developments

Table 104. papablic Basic Information, Electric Portable Baby Swing Manufacturing

Base, Sales Area and Its Competitors

Table 105. papablic Electric Portable Baby Swing Product Portfolios and Specifications

Table 106. papablic Electric Portable Baby Swing Sales (K Units), Revenue (\$ Million),

Price (US\$/Unit) and Gross Margin (2018-2023)

Table 107. papablic Main Business

Table 108. papablic Latest Developments

Table 109. harppababy Basic Information, Electric Portable Baby Swing Manufacturing

Base, Sales Area and Its Competitors

Table 110. harppababy Electric Portable Baby Swing Product Portfolios and

Specifications

Table 111. harppababy Electric Portable Baby Swing Sales (K Units), Revenue (\$

Million), Price (US\$/Unit) and Gross Margin (2018-2023)

Table 112. harppababy Main Business

Table 113. harppababy Latest Developments

Table 114. Maxi-Cosi Basic Information, Electric Portable Baby Swing Manufacturing

Base, Sales Area and Its Competitors



Table 115. Maxi-Cosi Electric Portable Baby Swing Product Portfolios and Specifications

Table 116. Maxi-Cosi Electric Portable Baby Swing Sales (K Units), Revenue (\$ Million),

Price (US\$/Unit) and Gross Margin (2018-2023)

Table 117. Maxi-Cosi Main Business

Table 118. Maxi-Cosi Latest Developments

Table 119. Ingenuity Basic Information, Electric Portable Baby Swing Manufacturing

Base, Sales Area and Its Competitors

Table 120. Ingenuity Electric Portable Baby Swing Product Portfolios and Specifications

Table 121. Ingenuity Electric Portable Baby Swing Sales (K Units), Revenue (\$ Million),

Price (US\$/Unit) and Gross Margin (2018-2023)

Table 122. Ingenuity Main Business

Table 123. Ingenuity Latest Developments

Table 124. BabyBjorn Basic Information, Electric Portable Baby Swing Manufacturing

Base, Sales Area and Its Competitors

Table 125. BabyBjorn Electric Portable Baby Swing Product Portfolios and

Specifications

Table 126. BabyBjorn Electric Portable Baby Swing Sales (K Units), Revenue (\$

Million), Price (US\$/Unit) and Gross Margin (2018-2023)

Table 127. BabyBjorn Main Business

Table 128. BabyBjorn Latest Developments

Table 129. Tiny Love Basic Information, Electric Portable Baby Swing Manufacturing

Base, Sales Area and Its Competitors

Table 130. Tiny Love Electric Portable Baby Swing Product Portfolios and

Specifications

Table 131. Tiny Love Electric Portable Baby Swing Sales (K Units), Revenue (\$ Million),

Price (US\$/Unit) and Gross Margin (2018-2023)

Table 132. Tiny Love Main Business

Table 133. Tiny Love Latest Developments



List Of Figures

LIST OF FIGURES

- Figure 1. Picture of Electric Portable Baby Swing
- Figure 2. Electric Portable Baby Swing Report Years Considered
- Figure 3. Research Objectives
- Figure 4. Research Methodology
- Figure 5. Research Process and Data Source
- Figure 6. Global Electric Portable Baby Swing Sales Growth Rate 2018-2029 (K Units)
- Figure 7. Global Electric Portable Baby Swing Revenue Growth Rate 2018-2029 (\$ Millions)
- Figure 8. Electric Portable Baby Swing Sales by Region (2018, 2022 & 2029) & (\$ Millions)
- Figure 9. Product Picture of Power Supply
- Figure 10. Product Picture of Battery Powered
- Figure 11. Product Picture of Others
- Figure 12. Global Electric Portable Baby Swing Sales Market Share by Type in 2022
- Figure 13. Global Electric Portable Baby Swing Revenue Market Share by Type (2018-2023)
- Figure 14. Electric Portable Baby Swing Consumed in Online Sales
- Figure 15. Global Electric Portable Baby Swing Market: Online Sales (2018-2023) & (K Units)
- Figure 16. Electric Portable Baby Swing Consumed in Offline Sales
- Figure 17. Global Electric Portable Baby Swing Market: Offline Sales (2018-2023) & (K Units)
- Figure 18. Global Electric Portable Baby Swing Sales Market Share by Application (2022)
- Figure 19. Global Electric Portable Baby Swing Revenue Market Share by Application in 2022
- Figure 20. Electric Portable Baby Swing Sales Market by Company in 2022 (K Units)
- Figure 21. Global Electric Portable Baby Swing Sales Market Share by Company in 2022
- Figure 22. Electric Portable Baby Swing Revenue Market by Company in 2022 (\$ Million)
- Figure 23. Global Electric Portable Baby Swing Revenue Market Share by Company in 2022
- Figure 24. Global Electric Portable Baby Swing Sales Market Share by Geographic Region (2018-2023)



- Figure 25. Global Electric Portable Baby Swing Revenue Market Share by Geographic Region in 2022
- Figure 26. Americas Electric Portable Baby Swing Sales 2018-2023 (K Units)
- Figure 27. Americas Electric Portable Baby Swing Revenue 2018-2023 (\$ Millions)
- Figure 28. APAC Electric Portable Baby Swing Sales 2018-2023 (K Units)
- Figure 29. APAC Electric Portable Baby Swing Revenue 2018-2023 (\$ Millions)
- Figure 30. Europe Electric Portable Baby Swing Sales 2018-2023 (K Units)
- Figure 31. Europe Electric Portable Baby Swing Revenue 2018-2023 (\$ Millions)
- Figure 32. Middle East & Africa Electric Portable Baby Swing Sales 2018-2023 (K Units)
- Figure 33. Middle East & Africa Electric Portable Baby Swing Revenue 2018-2023 (\$ Millions)
- Figure 34. Americas Electric Portable Baby Swing Sales Market Share by Country in 2022
- Figure 35. Americas Electric Portable Baby Swing Revenue Market Share by Country in 2022
- Figure 36. Americas Electric Portable Baby Swing Sales Market Share by Type (2018-2023)
- Figure 37. Americas Electric Portable Baby Swing Sales Market Share by Application (2018-2023)
- Figure 38. United States Electric Portable Baby Swing Revenue Growth 2018-2023 (\$ Millions)
- Figure 39. Canada Electric Portable Baby Swing Revenue Growth 2018-2023 (\$ Millions)
- Figure 40. Mexico Electric Portable Baby Swing Revenue Growth 2018-2023 (\$ Millions)
- Figure 41. Brazil Electric Portable Baby Swing Revenue Growth 2018-2023 (\$ Millions)
- Figure 42. APAC Electric Portable Baby Swing Sales Market Share by Region in 2022
- Figure 43. APAC Electric Portable Baby Swing Revenue Market Share by Regions in 2022
- Figure 44. APAC Electric Portable Baby Swing Sales Market Share by Type (2018-2023)
- Figure 45. APAC Electric Portable Baby Swing Sales Market Share by Application (2018-2023)
- Figure 46. China Electric Portable Baby Swing Revenue Growth 2018-2023 (\$ Millions)
- Figure 47. Japan Electric Portable Baby Swing Revenue Growth 2018-2023 (\$ Millions)
- Figure 48. South Korea Electric Portable Baby Swing Revenue Growth 2018-2023 (\$ Millions)
- Figure 49. Southeast Asia Electric Portable Baby Swing Revenue Growth 2018-2023 (\$ Millions)



- Figure 50. India Electric Portable Baby Swing Revenue Growth 2018-2023 (\$ Millions)
- Figure 51. Australia Electric Portable Baby Swing Revenue Growth 2018-2023 (\$ Millions)
- Figure 52. China Taiwan Electric Portable Baby Swing Revenue Growth 2018-2023 (\$ Millions)
- Figure 53. Europe Electric Portable Baby Swing Sales Market Share by Country in 2022
- Figure 54. Europe Electric Portable Baby Swing Revenue Market Share by Country in 2022
- Figure 55. Europe Electric Portable Baby Swing Sales Market Share by Type (2018-2023)
- Figure 56. Europe Electric Portable Baby Swing Sales Market Share by Application (2018-2023)
- Figure 57. Germany Electric Portable Baby Swing Revenue Growth 2018-2023 (\$ Millions)
- Figure 58. France Electric Portable Baby Swing Revenue Growth 2018-2023 (\$ Millions)
- Figure 59. UK Electric Portable Baby Swing Revenue Growth 2018-2023 (\$ Millions)
- Figure 60. Italy Electric Portable Baby Swing Revenue Growth 2018-2023 (\$ Millions)
- Figure 61. Russia Electric Portable Baby Swing Revenue Growth 2018-2023 (\$ Millions)
- Figure 62. Middle East & Africa Electric Portable Baby Swing Sales Market Share by Country in 2022
- Figure 63. Middle East & Africa Electric Portable Baby Swing Revenue Market Share by Country in 2022
- Figure 64. Middle East & Africa Electric Portable Baby Swing Sales Market Share by Type (2018-2023)
- Figure 65. Middle East & Africa Electric Portable Baby Swing Sales Market Share by Application (2018-2023)
- Figure 66. Egypt Electric Portable Baby Swing Revenue Growth 2018-2023 (\$ Millions)
- Figure 67. South Africa Electric Portable Baby Swing Revenue Growth 2018-2023 (\$ Millions)
- Figure 68. Israel Electric Portable Baby Swing Revenue Growth 2018-2023 (\$ Millions)
- Figure 69. Turkey Electric Portable Baby Swing Revenue Growth 2018-2023 (\$ Millions)
- Figure 70. GCC Country Electric Portable Baby Swing Revenue Growth 2018-2023 (\$ Millions)
- Figure 71. Manufacturing Cost Structure Analysis of Electric Portable Baby Swing in 2022
- Figure 72. Manufacturing Process Analysis of Electric Portable Baby Swing
- Figure 73. Industry Chain Structure of Electric Portable Baby Swing
- Figure 74. Channels of Distribution
- Figure 75. Global Electric Portable Baby Swing Sales Market Forecast by Region



(2024-2029)

Figure 76. Global Electric Portable Baby Swing Revenue Market Share Forecast by Region (2024-2029)

Figure 77. Global Electric Portable Baby Swing Sales Market Share Forecast by Type (2024-2029)

Figure 78. Global Electric Portable Baby Swing Revenue Market Share Forecast by Type (2024-2029)

Figure 79. Global Electric Portable Baby Swing Sales Market Share Forecast by Application (2024-2029)

Figure 80. Global Electric Portable Baby Swing Revenue Market Share Forecast by Application (2024-2029)



I would like to order

Product name: Global Electric Portable Baby Swing Market Growth 2023-2029

Product link: https://marketpublishers.com/r/G58A71CF6289EN.html

Price: US\$ 3,660.00 (Single User License / Electronic Delivery)

If you want to order Corporate License or Hard Copy, please, contact our Customer

Service:

info@marketpublishers.com

Payment

To pay by Credit Card (Visa, MasterCard, American Express, PayPal), please, click button on product page https://marketpublishers.com/r/G58A71CF6289EN.html

To pay by Wire Transfer, please, fill in your contact details in the form below:

First name:		
Last name:		
Email:		
Company:		
Address:		
City:		
Zip code:		
Country:		
Tel:		
Fax:		
Your message:		
	**All fields are required	
	Custumer signature	

Please, note that by ordering from marketpublishers.com you are agreeing to our Terms & Conditions at https://marketpublishers.com/docs/terms.html

To place an order via fax simply print this form, fill in the information below and fax the completed form to +44 20 7900 3970