

Global Electric Panini Press Grill Market Growth 2024-2030

https://marketpublishers.com/r/GB50B3719001EN.html

Date: August 2024

Pages: 119

Price: US\$ 3,660.00 (Single User License)

ID: GB50B3719001EN

Abstracts

The report requires updating with new data and is sent in 48 hours after order is placed.

According to our LPI (LP Information) latest study, the global Electric Panini Press Grill market size was valued at US\$ million in 2023. With growing demand in downstream market, the Electric Panini Press Grill is forecast to a readjusted size of US\$ million by 2030 with a CAGR of % during review period.

The research report highlights the growth potential of the global Electric Panini Press Grill market. Electric Panini Press Grill are expected to show stable growth in the future market. However, product differentiation, reducing costs, and supply chain optimization remain crucial for the widespread adoption of Electric Panini Press Grill. Market players need to invest in research and development, forge strategic partnerships, and align their offerings with evolving consumer preferences to capitalize on the immense opportunities presented by the Electric Panini Press Grill market.

Key Features:

The report on Electric Panini Press Grill market reflects various aspects and provide valuable insights into the industry.

Market Size and Growth: The research report provide an overview of the current size and growth of the Electric Panini Press Grill market. It may include historical data, market segmentation by Type (e.g., Flat Plate, Ribbed Plate), and regional breakdowns.

Market Drivers and Challenges: The report can identify and analyse the factors driving the growth of the Electric Panini Press Grill market, such as government regulations,



environmental concerns, technological advancements, and changing consumer preferences. It can also highlight the challenges faced by the industry, including infrastructure limitations, range anxiety, and high upfront costs.

Competitive Landscape: The research report provides analysis of the competitive landscape within the Electric Panini Press Grill market. It includes profiles of key players, their market share, strategies, and product offerings. The report can also highlight emerging players and their potential impact on the market.

Technological Developments: The research report can delve into the latest technological developments in the Electric Panini Press Grill industry. This include advancements in Electric Panini Press Grill technology, Electric Panini Press Grill new entrants, Electric Panini Press Grill new investment, and other innovations that are shaping the future of Electric Panini Press Grill.

Downstream Procumbent Preference: The report can shed light on customer procumbent behaviour and adoption trends in the Electric Panini Press Grill market. It includes factors influencing customer 'purchasing decisions, preferences for Electric Panini Press Grill product.

Government Policies and Incentives: The research report analyse the impact of government policies and incentives on the Electric Panini Press Grill market. This may include an assessment of regulatory frameworks, subsidies, tax incentives, and other measures aimed at promoting Electric Panini Press Grill market. The report also evaluates the effectiveness of these policies in driving market growth.

Environmental Impact and Sustainability: The research report assess the environmental impact and sustainability aspects of the Electric Panini Press Grill market.

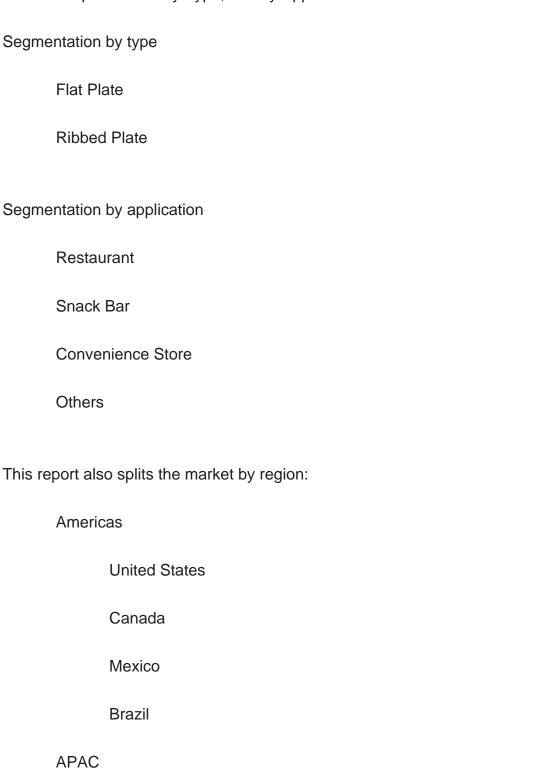
Market Forecasts and Future Outlook: Based on the analysis conducted, the research report provide market forecasts and outlook for the Electric Panini Press Grill industry. This includes projections of market size, growth rates, regional trends, and predictions on technological advancements and policy developments.

Recommendations and Opportunities: The report conclude with recommendations for industry stakeholders, policymakers, and investors. It highlights potential opportunities for market players to capitalize on emerging trends, overcome challenges, and contribute to the growth and development of the Electric Panini Press Grill market.



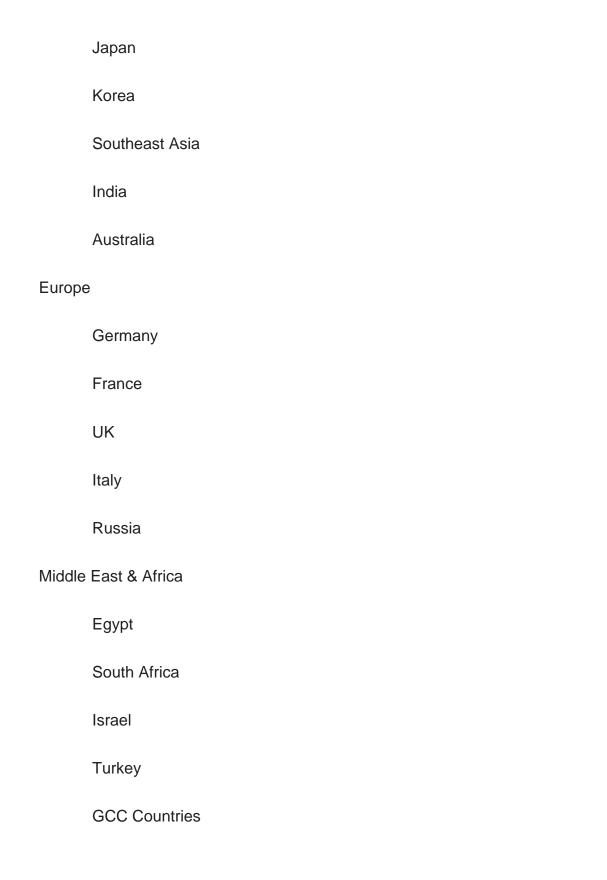
Market Segmentation:

Electric Panini Press Grill market is split by Type and by Application. For the period 2019-2030, the growth among segments provides accurate calculations and forecasts for consumption value by Type, and by Application in terms of volume and value.



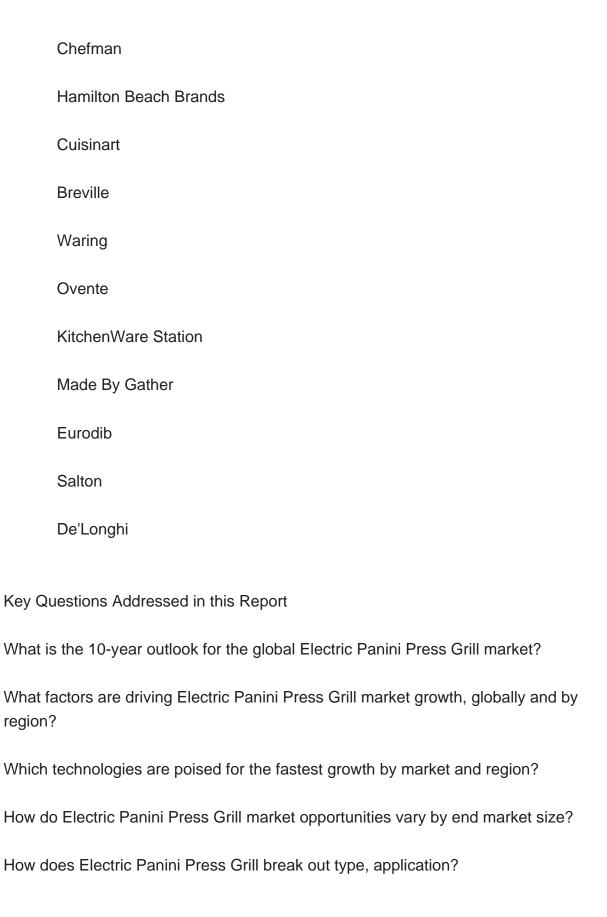
China





The below companies that are profiled have been selected based on inputs gathered from primary experts and analyzing the company's coverage, product portfolio, its market penetration.







Contents

1 SCOPE OF THE REPORT

- 1.1 Market Introduction
- 1.2 Years Considered
- 1.3 Research Objectives
- 1.4 Market Research Methodology
- 1.5 Research Process and Data Source
- 1.6 Economic Indicators
- 1.7 Currency Considered
- 1.8 Market Estimation Caveats

2 EXECUTIVE SUMMARY

- 2.1 World Market Overview
 - 2.1.1 Global Electric Panini Press Grill Annual Sales 2019-2030
- 2.1.2 World Current & Future Analysis for Electric Panini Press Grill by Geographic Region, 2019, 2023 & 2030
- 2.1.3 World Current & Future Analysis for Electric Panini Press Grill by Country/Region, 2019, 2023 & 2030
- 2.2 Electric Panini Press Grill Segment by Type
 - 2.2.1 Flat Plate
 - 2.2.2 Ribbed Plate
- 2.3 Electric Panini Press Grill Sales by Type
 - 2.3.1 Global Electric Panini Press Grill Sales Market Share by Type (2019-2024)
- 2.3.2 Global Electric Panini Press Grill Revenue and Market Share by Type (2019-2024)
- 2.3.3 Global Electric Panini Press Grill Sale Price by Type (2019-2024)
- 2.4 Electric Panini Press Grill Segment by Application
 - 2.4.1 Restaurant
 - 2.4.2 Snack Bar
 - 2.4.3 Convenience Store
 - 2.4.4 Others
- 2.5 Electric Panini Press Grill Sales by Application
 - 2.5.1 Global Electric Panini Press Grill Sale Market Share by Application (2019-2024)
- 2.5.2 Global Electric Panini Press Grill Revenue and Market Share by Application (2019-2024)
 - 2.5.3 Global Electric Panini Press Grill Sale Price by Application (2019-2024)



3 GLOBAL ELECTRIC PANINI PRESS GRILL BY COMPANY

- 3.1 Global Electric Panini Press Grill Breakdown Data by Company
 - 3.1.1 Global Electric Panini Press Grill Annual Sales by Company (2019-2024)
 - 3.1.2 Global Electric Panini Press Grill Sales Market Share by Company (2019-2024)
- 3.2 Global Electric Panini Press Grill Annual Revenue by Company (2019-2024)
 - 3.2.1 Global Electric Panini Press Grill Revenue by Company (2019-2024)
- 3.2.2 Global Electric Panini Press Grill Revenue Market Share by Company (2019-2024)
- 3.3 Global Electric Panini Press Grill Sale Price by Company
- 3.4 Key Manufacturers Electric Panini Press Grill Producing Area Distribution, Sales Area, Product Type
 - 3.4.1 Key Manufacturers Electric Panini Press Grill Product Location Distribution
 - 3.4.2 Players Electric Panini Press Grill Products Offered
- 3.5 Market Concentration Rate Analysis
 - 3.5.1 Competition Landscape Analysis
 - 3.5.2 Concentration Ratio (CR3, CR5 and CR10) & (2019-2024)
- 3.6 New Products and Potential Entrants
- 3.7 Mergers & Acquisitions, Expansion

4 WORLD HISTORIC REVIEW FOR ELECTRIC PANINI PRESS GRILL BY GEOGRAPHIC REGION

- 4.1 World Historic Electric Panini Press Grill Market Size by Geographic Region (2019-2024)
- 4.1.1 Global Electric Panini Press Grill Annual Sales by Geographic Region (2019-2024)
- 4.1.2 Global Electric Panini Press Grill Annual Revenue by Geographic Region (2019-2024)
- 4.2 World Historic Electric Panini Press Grill Market Size by Country/Region (2019-2024)
 - 4.2.1 Global Electric Panini Press Grill Annual Sales by Country/Region (2019-2024)
- 4.2.2 Global Electric Panini Press Grill Annual Revenue by Country/Region (2019-2024)
- 4.3 Americas Electric Panini Press Grill Sales Growth
- 4.4 APAC Electric Panini Press Grill Sales Growth
- 4.5 Europe Electric Panini Press Grill Sales Growth
- 4.6 Middle East & Africa Electric Panini Press Grill Sales Growth



5 AMERICAS

- 5.1 Americas Electric Panini Press Grill Sales by Country
 - 5.1.1 Americas Electric Panini Press Grill Sales by Country (2019-2024)
 - 5.1.2 Americas Electric Panini Press Grill Revenue by Country (2019-2024)
- 5.2 Americas Electric Panini Press Grill Sales by Type
- 5.3 Americas Electric Panini Press Grill Sales by Application
- 5.4 United States
- 5.5 Canada
- 5.6 Mexico
- 5.7 Brazil

6 APAC

- 6.1 APAC Electric Panini Press Grill Sales by Region
 - 6.1.1 APAC Electric Panini Press Grill Sales by Region (2019-2024)
 - 6.1.2 APAC Electric Panini Press Grill Revenue by Region (2019-2024)
- 6.2 APAC Electric Panini Press Grill Sales by Type
- 6.3 APAC Electric Panini Press Grill Sales by Application
- 6.4 China
- 6.5 Japan
- 6.6 South Korea
- 6.7 Southeast Asia
- 6.8 India
- 6.9 Australia
- 6.10 China Taiwan

7 EUROPE

- 7.1 Europe Electric Panini Press Grill by Country
 - 7.1.1 Europe Electric Panini Press Grill Sales by Country (2019-2024)
 - 7.1.2 Europe Electric Panini Press Grill Revenue by Country (2019-2024)
- 7.2 Europe Electric Panini Press Grill Sales by Type
- 7.3 Europe Electric Panini Press Grill Sales by Application
- 7.4 Germany
- 7.5 France
- 7.6 UK
- 7.7 Italy



7.8 Russia

8 MIDDLE EAST & AFRICA

- 8.1 Middle East & Africa Electric Panini Press Grill by Country
 - 8.1.1 Middle East & Africa Electric Panini Press Grill Sales by Country (2019-2024)
- 8.1.2 Middle East & Africa Electric Panini Press Grill Revenue by Country (2019-2024)
- 8.2 Middle East & Africa Electric Panini Press Grill Sales by Type
- 8.3 Middle East & Africa Electric Panini Press Grill Sales by Application
- 8.4 Egypt
- 8.5 South Africa
- 8.6 Israel
- 8.7 Turkey
- 8.8 GCC Countries

9 MARKET DRIVERS, CHALLENGES AND TRENDS

- 9.1 Market Drivers & Growth Opportunities
- 9.2 Market Challenges & Risks
- 9.3 Industry Trends

10 MANUFACTURING COST STRUCTURE ANALYSIS

- 10.1 Raw Material and Suppliers
- 10.2 Manufacturing Cost Structure Analysis of Electric Panini Press Grill
- 10.3 Manufacturing Process Analysis of Electric Panini Press Grill
- 10.4 Industry Chain Structure of Electric Panini Press Grill

11 MARKETING, DISTRIBUTORS AND CUSTOMER

- 11.1 Sales Channel
 - 11.1.1 Direct Channels
 - 11.1.2 Indirect Channels
- 11.2 Electric Panini Press Grill Distributors
- 11.3 Electric Panini Press Grill Customer

12 WORLD FORECAST REVIEW FOR ELECTRIC PANINI PRESS GRILL BY GEOGRAPHIC REGION



- 12.1 Global Electric Panini Press Grill Market Size Forecast by Region
 - 12.1.1 Global Electric Panini Press Grill Forecast by Region (2025-2030)
- 12.1.2 Global Electric Panini Press Grill Annual Revenue Forecast by Region (2025-2030)
- 12.2 Americas Forecast by Country
- 12.3 APAC Forecast by Region
- 12.4 Europe Forecast by Country
- 12.5 Middle East & Africa Forecast by Country
- 12.6 Global Electric Panini Press Grill Forecast by Type
- 12.7 Global Electric Panini Press Grill Forecast by Application

13 KEY PLAYERS ANALYSIS

- 13.1 Chefman
 - 13.1.1 Chefman Company Information
 - 13.1.2 Chefman Electric Panini Press Grill Product Portfolios and Specifications
- 13.1.3 Chefman Electric Panini Press Grill Sales, Revenue, Price and Gross Margin (2019-2024)
- 13.1.4 Chefman Main Business Overview
- 13.1.5 Chefman Latest Developments
- 13.2 Hamilton Beach Brands
 - 13.2.1 Hamilton Beach Brands Company Information
- 13.2.2 Hamilton Beach Brands Electric Panini Press Grill Product Portfolios and Specifications
- 13.2.3 Hamilton Beach Brands Electric Panini Press Grill Sales, Revenue, Price and Gross Margin (2019-2024)
 - 13.2.4 Hamilton Beach Brands Main Business Overview
 - 13.2.5 Hamilton Beach Brands Latest Developments
- 13.3 Cuisinart
 - 13.3.1 Cuisinart Company Information
- 13.3.2 Cuisinart Electric Panini Press Grill Product Portfolios and Specifications
- 13.3.3 Cuisinart Electric Panini Press Grill Sales, Revenue, Price and Gross Margin (2019-2024)
 - 13.3.4 Cuisinart Main Business Overview
 - 13.3.5 Cuisinart Latest Developments
- 13.4 Breville
 - 13.4.1 Breville Company Information
 - 13.4.2 Breville Electric Panini Press Grill Product Portfolios and Specifications
 - 13.4.3 Breville Electric Panini Press Grill Sales, Revenue, Price and Gross Margin



(2019-2024)

- 13.4.4 Breville Main Business Overview
- 13.4.5 Breville Latest Developments
- 13.5 Waring
 - 13.5.1 Waring Company Information
 - 13.5.2 Waring Electric Panini Press Grill Product Portfolios and Specifications
- 13.5.3 Waring Electric Panini Press Grill Sales, Revenue, Price and Gross Margin (2019-2024)
 - 13.5.4 Waring Main Business Overview
 - 13.5.5 Waring Latest Developments
- 13.6 Ovente
 - 13.6.1 Ovente Company Information
 - 13.6.2 Ovente Electric Panini Press Grill Product Portfolios and Specifications
- 13.6.3 Ovente Electric Panini Press Grill Sales, Revenue, Price and Gross Margin (2019-2024)
 - 13.6.4 Ovente Main Business Overview
 - 13.6.5 Ovente Latest Developments
- 13.7 KitchenWare Station
 - 13.7.1 KitchenWare Station Company Information
- 13.7.2 KitchenWare Station Electric Panini Press Grill Product Portfolios and Specifications
- 13.7.3 KitchenWare Station Electric Panini Press Grill Sales, Revenue, Price and Gross Margin (2019-2024)
 - 13.7.4 KitchenWare Station Main Business Overview
 - 13.7.5 KitchenWare Station Latest Developments
- 13.8 Made By Gather
 - 13.8.1 Made By Gather Company Information
 - 13.8.2 Made By Gather Electric Panini Press Grill Product Portfolios and Specifications
- 13.8.3 Made By Gather Electric Panini Press Grill Sales, Revenue, Price and Gross Margin (2019-2024)
 - 13.8.4 Made By Gather Main Business Overview
 - 13.8.5 Made By Gather Latest Developments
- 13.9 Eurodib
 - 13.9.1 Eurodib Company Information
 - 13.9.2 Eurodib Electric Panini Press Grill Product Portfolios and Specifications
- 13.9.3 Eurodib Electric Panini Press Grill Sales, Revenue, Price and Gross Margin (2019-2024)
 - 13.9.4 Eurodib Main Business Overview
 - 13.9.5 Eurodib Latest Developments



- 13.10 Salton
 - 13.10.1 Salton Company Information
 - 13.10.2 Salton Electric Panini Press Grill Product Portfolios and Specifications
- 13.10.3 Salton Electric Panini Press Grill Sales, Revenue, Price and Gross Margin (2019-2024)
 - 13.10.4 Salton Main Business Overview
 - 13.10.5 Salton Latest Developments
- 13.11 De'Longhi
 - 13.11.1 De'Longhi Company Information
 - 13.11.2 De'Longhi Electric Panini Press Grill Product Portfolios and Specifications
- 13.11.3 De'Longhi Electric Panini Press Grill Sales, Revenue, Price and Gross Margin (2019-2024)
 - 13.11.4 De'Longhi Main Business Overview
 - 13.11.5 De'Longhi Latest Developments

14 RESEARCH FINDINGS AND CONCLUSION

LIST OFTABLES

- Table 1. Electric Panini Press Grill Annual Sales CAGR by Geographic Region (2019, 2023 & 2030) & (\$ millions)
- Table 2. Electric Panini Press Grill Annual Sales CAGR by Country/Region (2019, 2023 & 2030) & (\$ millions)
- Table 3. Major Players of Flat Plate
- Table 4. Major Players of Ribbed Plate
- Table 5. Global Electric Panini Press Grill Sales by Type (2019-2024) & (K Units)
- Table 6. Global Electric Panini Press Grill Sales Market Share by Type (2019-2024)
- Table 7. Global Electric Panini Press Grill Revenue by Type (2019-2024) & (\$ million)
- Table 8. Global Electric Panini Press Grill Revenue Market Share byType (2019-2024)
- Table 9. Global Electric Panini Press Grill Sale Price byType (2019-2024) & (US\$/Unit)
- Table 10. Global Electric Panini Press Grill Sales by Application (2019-2024) & (K Units)
- Table 11. Global Electric Panini Press Grill Sales Market Share by Application (2019-2024)
- Table 12. Global Electric Panini Press Grill Revenue by Application (2019-2024)
- Table 13. Global Electric Panini Press Grill Revenue Market Share by Application (2019-2024)
- Table 14. Global Electric Panini Press Grill Sale Price by Application (2019-2024) & (US\$/Unit)



- Table 15. Global Electric Panini Press Grill Sales by Company (2019-2024) & (K Units)
- Table 16. Global Electric Panini Press Grill Sales Market Share by Company (2019-2024)
- Table 17. Global Electric Panini Press Grill Revenue by Company (2019-2024) (\$ Millions)
- Table 18. Global Electric Panini Press Grill Revenue Market Share by Company (2019-2024)
- Table 19. Global Electric Panini Press Grill Sale Price by Company (2019-2024) & (US\$/Unit)
- Table 20. Key Manufacturers Electric Panini Press Grill Producing Area Distribution and Sales Area
- Table 21. Players Electric Panini Press Grill Products Offered
- Table 22. Electric Panini Press Grill Concentration Ratio (CR3, CR5 and CR10) & (2019-2024)
- Table 23. New Products and Potential Entrants
- Table 24. Mergers & Acquisitions, Expansion
- Table 25. Global Electric Panini Press Grill Sales by Geographic Region (2019-2024) & (K Units)
- Table 26. Global Electric Panini Press Grill Sales Market Share Geographic Region (2019-2024)
- Table 27. Global Electric Panini Press Grill Revenue by Geographic Region (2019-2024) & (\$ millions)
- Table 28. Global Electric Panini Press Grill Revenue Market Share by Geographic Region (2019-2024)
- Table 29. Global Electric Panini Press Grill Sales by Country/Region (2019-2024) & (K Units)
- Table 30. Global Electric Panini Press Grill Sales Market Share by Country/Region (2019-2024)
- Table 31. Global Electric Panini Press Grill Revenue by Country/Region (2019-2024) & (\$ millions)
- Table 32. Global Electric Panini Press Grill Revenue Market Share by Country/Region (2019-2024)
- Table 33. Americas Electric Panini Press Grill Sales by Country (2019-2024) & (K Units)
- Table 34. Americas Electric Panini Press Grill Sales Market Share by Country (2019-2024)
- Table 35. Americas Electric Panini Press Grill Revenue by Country (2019-2024) & (\$ Millions)
- Table 36. Americas Electric Panini Press Grill Revenue Market Share by Country (2019-2024)



- Table 37. Americas Electric Panini Press Grill Sales byType (2019-2024) & (K Units)
- Table 38. Americas Electric Panini Press Grill Sales by Application (2019-2024) & (K Units)
- Table 39. APAC Electric Panini Press Grill Sales by Region (2019-2024) & (K Units)
- Table 40. APAC Electric Panini Press Grill Sales Market Share by Region (2019-2024)
- Table 41. APAC Electric Panini Press Grill Revenue by Region (2019-2024) & (\$ Millions)
- Table 42. APAC Electric Panini Press Grill Revenue Market Share by Region (2019-2024)
- Table 43. APAC Electric Panini Press Grill Sales byType (2019-2024) & (K Units)
- Table 44. APAC Electric Panini Press Grill Sales by Application (2019-2024) & (K Units)
- Table 45. Europe Electric Panini Press Grill Sales by Country (2019-2024) & (K Units)
- Table 46. Europe Electric Panini Press Grill Sales Market Share by Country (2019-2024)
- Table 47. Europe Electric Panini Press Grill Revenue by Country (2019-2024) & (\$ Millions)
- Table 48. Europe Electric Panini Press Grill Revenue Market Share by Country (2019-2024)
- Table 49. Europe Electric Panini Press Grill Sales byType (2019-2024) & (K Units)
- Table 50. Europe Electric Panini Press Grill Sales by Application (2019-2024) & (K Units)
- Table 51. Middle East & Africa Electric Panini Press Grill Sales by Country (2019-2024) & (K Units)
- Table 52. Middle East & Africa Electric Panini Press Grill Sales Market Share by Country (2019-2024)
- Table 53. Middle East & Africa Electric Panini Press Grill Revenue by Country (2019-2024) & (\$ Millions)
- Table 54. Middle East & Africa Electric Panini Press Grill Revenue Market Share by Country (2019-2024)
- Table 55. Middle East & Africa Electric Panini Press Grill Sales byType (2019-2024) & (K Units)
- Table 56. Middle East & Africa Electric Panini Press Grill Sales by Application (2019-2024) & (K Units)
- Table 57. Key Market Drivers & Growth Opportunities of Electric Panini Press Grill
- Table 58. Key Market Challenges & Risks of Electric Panini Press Grill
- Table 59. Key IndustryTrends of Electric Panini Press Grill
- Table 60. Electric Panini Press Grill Raw Material
- Table 61. Key Suppliers of Raw Materials
- Table 62. Electric Panini Press Grill Distributors List



- Table 63. Electric Panini Press Grill Customer List
- Table 64. Global Electric Panini Press Grill SalesForecast by Region (2025-2030) & (K Units)
- Table 65. Global Electric Panini Press Grill RevenueForecast by Region (2025-2030) & (\$ millions)
- Table 66. Americas Electric Panini Press Grill SalesForecast by Country (2025-2030) & (K Units)
- Table 67. Americas Electric Panini Press Grill RevenueForecast by Country (2025-2030) & (\$ millions)
- Table 68. APAC Electric Panini Press Grill SalesForecast by Region (2025-2030) & (K Units)
- Table 69. APAC Electric Panini Press Grill RevenueForecast by Region (2025-2030) & (\$ millions)
- Table 70. Europe Electric Panini Press Grill SalesForecast by Country (2025-2030) & (K Units)
- Table 71. Europe Electric Panini Press Grill RevenueForecast by Country (2025-2030) & (\$ millions)
- Table 72. Middle East & Africa Electric Panini Press Grill SalesForecast by Country (2025-2030) & (K Units)
- Table 73. Middle East & Africa Electric Panini Press Grill RevenueForecast by Country (2025-2030) & (\$ millions)
- Table 74. Global Electric Panini Press Grill SalesForecast byType (2025-2030) & (K Units)
- Table 75. Global Electric Panini Press Grill RevenueForecast byType (2025-2030) & (\$ Millions)
- Table 76. Global Electric Panini Press Grill SalesForecast by Application (2025-2030) & (K Units)
- Table 77. Global Electric Panini Press Grill RevenueForecast by Application (2025-2030) & (\$ Millions)
- Table 78. Chefman Basic Information, Electric Panini Press Grill Manufacturing Base, Sales Area and Its Competitors
- Table 79. Chefman Electric Panini Press Grill Product Portfolios and Specifications
- Table 80. Chefman Electric Panini Press Grill Sales (K Units), Revenue (\$ Million), Price (US\$/Unit) and Gross Margin (2019-2024)
- Table 81. Chefman Main Business
- Table 82. Chefman Latest Developments
- Table 83. Hamilton Beach Brands Basic Information, Electric Panini Press Grill Manufacturing Base, Sales Area and Its Competitors
- Table 84. Hamilton Beach Brands Electric Panini Press Grill Product Portfolios and



Specifications

Table 85. Hamilton Beach Brands Electric Panini Press Grill Sales (K Units), Revenue (\$ Million), Price (US\$/Unit) and Gross Margin (2019-2024)

Table 86. Hamilton Beach Brands Main Business

Table 87. Hamilton Beach Brands Latest Developments

Table 88. Cuisinart Basic Information, Electric Panini Press Grill Manufacturing Base, Sales Area and Its Competitors

Table 89. Cuisinart Electric Panini Press Grill Product Portfolios and Specifications

Table 90. Cuisinart Electric Panini Press Grill Sales (K Units), Revenue (\$ Million), Price (US\$/Unit) and Gross Margin (2019-2024)

Table 91. Cuisinart Main Business

Table 92. Cuisinart Latest Developments

Table 93. Breville Basic Information, Electric Panini Press Grill Manufacturing Base,

Sales Area and Its Competitors

Table 94. Breville Electric Panini Press Grill Product Portfolios and Specifications

Table 95. Breville Electric Panini Press Grill Sales (K Units), Revenue (\$ Million), Price (US\$/Unit) and Gross Margin (2019-2024)

Table 96. Breville Main Business

Table 97. Breville Latest Developments

Table 98. Waring Basic Information, Electric Panini Press Grill Manufacturing Base,

Sales Area and Its Competitors

Table 99. Waring Electric Panini Press Grill Product Portfolios and Specifications

Table 100. Waring Electric Panini Press Grill Sales (K Units), Revenue (\$ Million), Price (US\$/Unit) and Gross Margin (2019-2024)

Table 101. Waring Main Business

Table 102. Waring Latest Developments

Table 103. Ovente Basic Information, Electric Panini Press Grill Manufacturing Base,

Sales Area and Its Competitors

Table 104. Ovente Electric Panini Press Grill Product Portfolios and Specifications

Table 105. Ovente Electric Panini Press Grill Sales (K Units), Revenue (\$ Million), Price (US\$/Unit) and Gross Margin (2019-2024)

Table 106. Ovente Main Business

Table 107. Ovente Latest Developments

Table 108. KitchenWare Station Basic Information, Electric Panini Press Grill

Manufacturing Base, Sales Area and Its Competitors

Table 109. KitchenWare Station Electric Panini Press Grill Product Portfolios and Specifications

Table 110. KitchenWare Station Electric Panini Press Grill Sales (K Units), Revenue (\$ Million), Price (US\$/Unit) and Gross Margin (2019-2024)



- Table 111. KitchenWare Station Main Business
- Table 112. KitchenWare Station Latest Developments
- Table 113. Made By Gather Basic Information, Electric Panini Press Grill Manufacturing

Base, Sales Area and Its Competitors

Table 114. Made By Gather Electric Panini Press Grill Product Portfolios and Specifications

Table 115. Made By Gather Electric Panini Press Grill Sales (K Units), Revenue (\$

Million), Price (US\$/Unit) and Gross Margin (2019-2024)

- Table 116. Made By Gather Main Business
- Table 117. Made By Gather Latest Developments
- Table 118. Eurodib Basic Information, Electric Panini Press Grill Manufacturing Base,

Sales Area and Its Competitors

- Table 119. Eurodib Electric Panini Press Grill Product Portfolios and Specifications
- Table 120. Eurodib Electric Panini Press Grill Sales (K Units), Revenue (\$ Million), Price

(US\$/Unit) and Gross Margin (2019-2024)

- Table 121. Eurodib Main Business
- Table 122. Eurodib Latest Developments
- Table 123. Salton Basic Information, Electric Panini Press Grill Manufacturing Base,

Sales Area and Its Competitors

- Table 124. Salton Electric Panini Press Grill Product Portfolios and Specifications
- Table 125. Salton Electric Panini Press Grill Sales (K Units), Revenue (\$ Million), Price

(US\$/Unit) and Gross Margin (2019-2024)

- Table 126. Salton Main Business
- Table 127. Salton Latest Developments
- Table 128. De'Longhi Basic Information, Electric Panini Press Grill Manufacturing Base,

Sales Area and Its Competitors

- Table 129. De'Longhi Electric Panini Press Grill Product Portfolios and Specifications
- Table 130. De'Longhi Electric Panini Press Grill Sales (K Units), Revenue (\$ Million),

Price (US\$/Unit) and Gross Margin (2019-2024)

- Table 131. De'Longhi Main Business
- Table 132. De'Longhi Latest Developments

LIST OFFIGURES

- Figure 1. Picture of Electric Panini Press Grill
- Figure 2. Electric Panini Press Grill Report Years Considered
- Figure 3. Research Objectives
- Figure 4. Research Methodology
- Figure 5. Research Process and Data Source



- Figure 6. Global Electric Panini Press Grill Sales Growth Rate 2019-2030 (K Units)
- Figure 7. Global Electric Panini Press Grill Revenue Growth Rate 2019-2030 (\$ Millions)
- Figure 8. Electric Panini Press Grill Sales by Region (2019, 2023 & 2030) & (\$ Millions)
- Figure 9. Product Picture of Flat Plate
- Figure 10. Product Picture of Ribbed Plate
- Figure 11. Global Electric Panini Press Grill Sales Market Share by Type in 2023
- Figure 12. Global Electric Panini Press Grill Revenue Market Share byType (2019-2024)
- Figure 13. Electric Panini Press Grill Consumed in Restaurant
- Figure 14. Global Electric Panini Press Grill Market: Restaurant (2019-2024) & (K Units)
- Figure 15. Electric Panini Press Grill Consumed in Snack Bar
- Figure 16. Global Electric Panini Press Grill Market: Snack Bar (2019-2024) & (K Units)
- Figure 17. Electric Panini Press Grill Consumed in Convenience Store
- Figure 18. Global Electric Panini Press Grill Market: Convenience Store (2019-2024) & (K Units)
- Figure 19. Electric Panini Press Grill Consumed in Others
- Figure 20. Global Electric Panini Press Grill Market: Others (2019-2024) & (K Units)
- Figure 21. Global Electric Panini Press Grill Sales Market Share by Application (2023)
- Figure 22. Global Electric Panini Press Grill Revenue Market Share by Application in 2023
- Figure 23. Electric Panini Press Grill Sales Market by Company in 2023 (K Units)
- Figure 24. Global Electric Panini Press Grill Sales Market Share by Company in 2023
- Figure 25. Electric Panini Press Grill Revenue Market by Company in 2023 (\$ Million)
- Figure 26. Global Electric Panini Press Grill Revenue Market Share by Company in 2023
- Figure 27. Global Electric Panini Press Grill Sales Market Share by Geographic Region (2019-2024)
- Figure 28. Global Electric Panini Press Grill Revenue Market Share by Geographic Region in 2023
- Figure 29. Americas Electric Panini Press Grill Sales 2019-2024 (K Units)
- Figure 30. Americas Electric Panini Press Grill Revenue 2019-2024 (\$ Millions)
- Figure 31. APAC Electric Panini Press Grill Sales 2019-2024 (K Units)
- Figure 32. APAC Electric Panini Press Grill Revenue 2019-2024 (\$ Millions)
- Figure 33. Europe Electric Panini Press Grill Sales 2019-2024 (K Units)
- Figure 34. Europe Electric Panini Press Grill Revenue 2019-2024 (\$ Millions)
- Figure 35. Middle East & Africa Electric Panini Press Grill Sales 2019-2024 (K Units)
- Figure 36. Middle East & Africa Electric Panini Press Grill Revenue 2019-2024 (\$ Millions)
- Figure 37. Americas Electric Panini Press Grill Sales Market Share by Country in 2023



- Figure 38. Americas Electric Panini Press Grill Revenue Market Share by Country in 2023
- Figure 39. Americas Electric Panini Press Grill Sales Market Share byType (2019-2024)
- Figure 40. Americas Electric Panini Press Grill Sales Market Share by Application (2019-2024)
- Figure 41. United States Electric Panini Press Grill Revenue Growth 2019-2024 (\$ Millions)
- Figure 42. Canada Electric Panini Press Grill Revenue Growth 2019-2024 (\$ Millions)
- Figure 43. Mexico Electric Panini Press Grill Revenue Growth 2019-2024 (\$ Millions)
- Figure 44. Brazil Electric Panini Press Grill Revenue Growth 2019-2024 (\$ Millions)
- Figure 45. APAC Electric Panini Press Grill Sales Market Share by Region in 2023
- Figure 46. APAC Electric Panini Press Grill Revenue Market Share by Regions in 2023
- Figure 47. APAC Electric Panini Press Grill Sales Market Share byType (2019-2024)
- Figure 48. APAC Electric Panini Press Grill Sales Market Share by Application (2019-2024)
- Figure 49. China Electric Panini Press Grill Revenue Growth 2019-2024 (\$ Millions)
- Figure 50. Japan Electric Panini Press Grill Revenue Growth 2019-2024 (\$ Millions)
- Figure 51. South Korea Electric Panini Press Grill Revenue Growth 2019-2024 (\$ Millions)
- Figure 52. Southeast Asia Electric Panini Press Grill Revenue Growth 2019-2024 (\$ Millions)
- Figure 53. India Electric Panini Press Grill Revenue Growth 2019-2024 (\$ Millions)
- Figure 54. Australia Electric Panini Press Grill Revenue Growth 2019-2024 (\$ Millions)
- Figure 55. ChinaTaiwan Electric Panini Press Grill Revenue Growth 2019-2024 (\$ Millions)
- Figure 56. Europe Electric Panini Press Grill Sales Market Share by Country in 2023
- Figure 57. Europe Electric Panini Press Grill Revenue Market Share by Country in 2023
- Figure 58. Europe Electric Panini Press Grill Sales Market Share by Type (2019-2024)
- Figure 59. Europe Electric Panini Press Grill Sales Market Share by Application (2019-2024)
- Figure 60. Germany Electric Panini Press Grill Revenue Growth 2019-2024 (\$ Millions)
- Figure 61. France Electric Panini Press Grill Revenue Growth 2019-2024 (\$ Millions)
- Figure 62. UK Electric Panini Press Grill Revenue Growth 2019-2024 (\$ Millions)
- Figure 63. Italy Electric Panini Press Grill Revenue Growth 2019-2024 (\$ Millions)
- Figure 64. Russia Electric Panini Press Grill Revenue Growth 2019-2024 (\$ Millions)
- Figure 65. Middle East & Africa Electric Panini Press Grill Sales Market Share by Country in 2023
- Figure 66. Middle East & Africa Electric Panini Press Grill Revenue Market Share by Country in 2023



Figure 67. Middle East & Africa Electric Panini Press Grill Sales Market Share byType (2019-2024)

Figure 68. Middle East & Africa Electric Panini Press Grill Sales Market Share by Application (2019-2024)

Figure 69. Egypt Electric Panini Press Grill Revenue Growth 2019-2024 (\$ Millions)

Figure 70. South Africa Electric Panini Press Grill Revenue Growth 2019-2024 (\$ Millions)

Figure 71. Israel Electric Panini Press Grill Revenue Growth 2019-2024 (\$ Millions)

Figure 72. Turkey Electric Panini Press Grill Revenue Growth 2019-2024 (\$ Millions)

Figure 73. GCC Country Electric Panini Press Grill Revenue Growth 2019-2024 (\$ Millions)

Figure 74. Manufacturing Cost Structure Analysis of Electric Panini Press Grill in 2023

Figure 75. Manufacturing Process Analysis of Electric Panini Press Grill

Figure 76. Industry Chain Structure of Electric Panini Press Grill

Figure 77. Channels of Distribution

Figure 78. Global Electric Panini Press Grill Sales MarketForecast by Region (2025-2030)

Figure 79. Global Electric Panini Press Grill Revenue Market ShareForecast by Region (2025-2030)

Figure 80. Global Electric Panini Press Grill Sales Market ShareForecast byType (2025-2030)

Figure 81. Global Electric Panini Press Grill Revenue Market ShareForecast byType (2025-2030)

Figure 82. Global Electric Panini Press Grill Sales Market ShareForecast by Application (2025-2030)

Figure 83. Global Electric Panini Press Grill Revenue Market ShareForecast by Application (2025-2030)



I would like to order

Product name: Global Electric Panini Press Grill Market Growth 2024-2030

Product link: https://marketpublishers.com/r/GB50B3719001EN.html

Price: US\$ 3,660.00 (Single User License / Electronic Delivery)

If you want to order Corporate License or Hard Copy, please, contact our Customer

Service:

info@marketpublishers.com

Payment

To pay by Credit Card (Visa, MasterCard, American Express, PayPal), please, click button on product page https://marketpublishers.com/r/GB50B3719001EN.html

To pay by Wire Transfer, please, fill in your contact details in the form below:

First name:	
Last name:	
Email:	
Company:	
Address:	
City:	
Zip code:	
Country:	
Tel:	
Fax:	
Your message:	
	**All fields are required
	Custumer signature

Please, note that by ordering from marketpublishers.com you are agreeing to our Terms & Conditions at https://marketpublishers.com/docs/terms.html

To place an order via fax simply print this form, fill in the information below and fax the completed form to +44 20 7900 3970