

Global Electric Moped Market Growth 2024-2030

https://marketpublishers.com/r/G70C05740EC5EN.html

Date: June 2024

Pages: 107

Price: US\$ 3,660.00 (Single User License)

ID: G70C05740EC5EN

Abstracts

The report requires updating with new data and is sent in 48 hours after order is placed.

According to our LPI (LP Information) latest study, the global Electric Moped market size was valued at US\$ million in 2023. With growing demand in downstream market, the Electric Moped is forecast to a readjusted size of US\$ million by 2030 with a CAGR of % during review period.

The research report highlights the growth potential of the global Electric Moped market. Electric Moped are expected to show stable growth in the future market. However, product differentiation, reducing costs, and supply chain optimization remain crucial for the widespread adoption of Electric Moped. Market players need to invest in research and development, forge strategic partnerships, and align their offerings with evolving consumer preferences to capitalize on the immense opportunities presented by the Electric Moped market.

An electric moped has two or three wheels and an electric motor with an automatic transmission that generates less than four gross brake horsepower.

Key Features:

The report on Electric Moped market reflects various aspects and provide valuable insights into the industry.

Market Size and Growth: The research report provide an overview of the current size and growth of the Electric Moped market. It may include historical data, market segmentation by Type (e.g., Sealed Lead Acid Battery, Lithium Battery), and regional breakdowns.



Market Drivers and Challenges: The report can identify and analyse the factors driving the growth of the Electric Moped market, such as government regulations, environmental concerns, technological advancements, and changing consumer preferences. It can also highlight the challenges faced by the industry, including infrastructure limitations, range anxiety, and high upfront costs.

Competitive Landscape: The research report provides analysis of the competitive landscape within the Electric Moped market. It includes profiles of key players, their market share, strategies, and product offerings. The report can also highlight emerging players and their potential impact on the market.

Technological Developments: The research report can delve into the latest technological developments in the Electric Moped industry. This include advancements in Electric Moped technology, Electric Moped new entrants, Electric Moped new investment, and other innovations that are shaping the future of Electric Moped.

Downstream Procumbent Preference: The report can shed light on customer procumbent behaviour and adoption trends in the Electric Moped market. It includes factors influencing customer 'purchasing decisions, preferences for Electric Moped product.

Government Policies and Incentives: The research report analyse the impact of government policies and incentives on the Electric Moped market. This may include an assessment of regulatory frameworks, subsidies, tax incentives, and other measures aimed at promoting Electric Moped market. The report also evaluates the effectiveness of these policies in driving market growth.

Environmental Impact and Sustainability: The research report assess the environmental impact and sustainability aspects of the Electric Moped market.

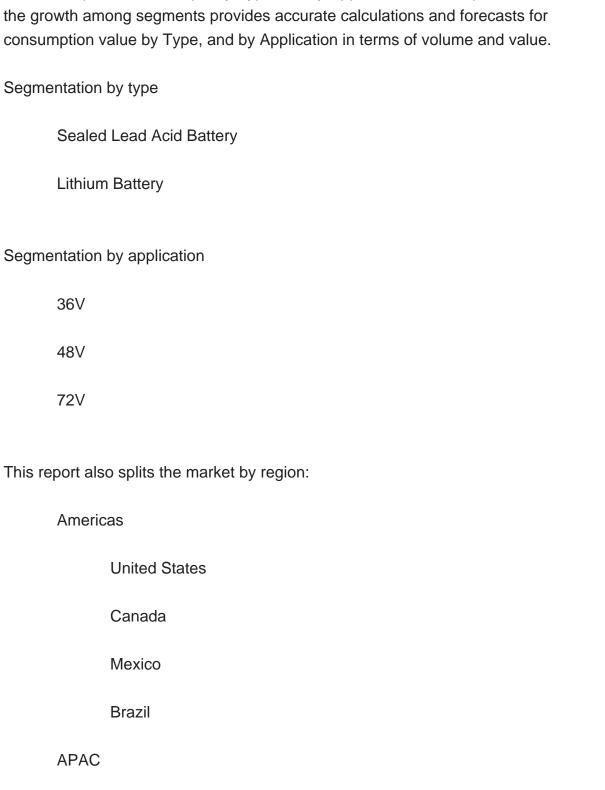
Market Forecasts and Future Outlook: Based on the analysis conducted, the research report provide market forecasts and outlook for the Electric Moped industry. This includes projections of market size, growth rates, regional trends, and predictions on technological advancements and policy developments.

Recommendations and Opportunities: The report conclude with recommendations for industry stakeholders, policymakers, and investors. It highlights potential opportunities for market players to capitalize on emerging trends, overcome challenges, and contribute to the growth and development of the Electric Moped market.



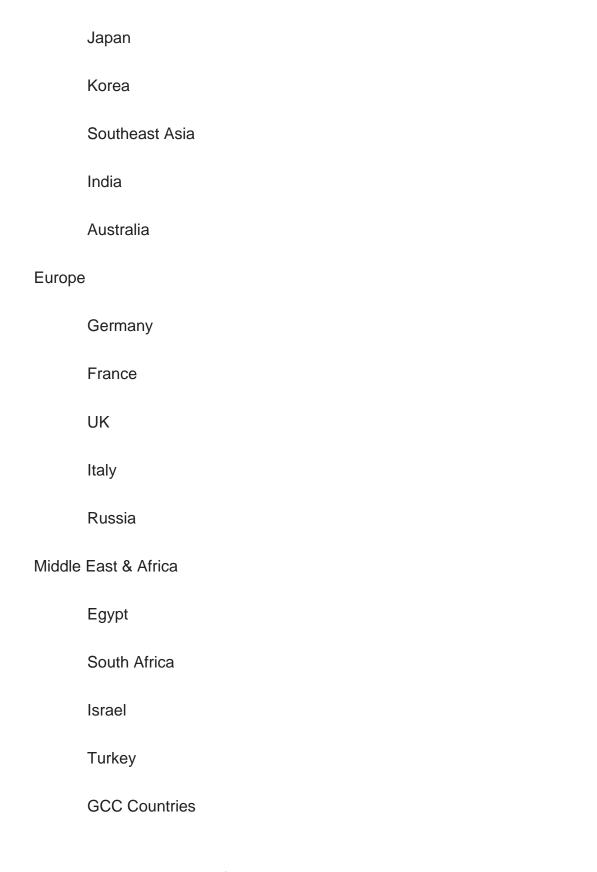
Market Segmentation:

Electric Moped market is split by Type and by Application. For the period 2019-2030,



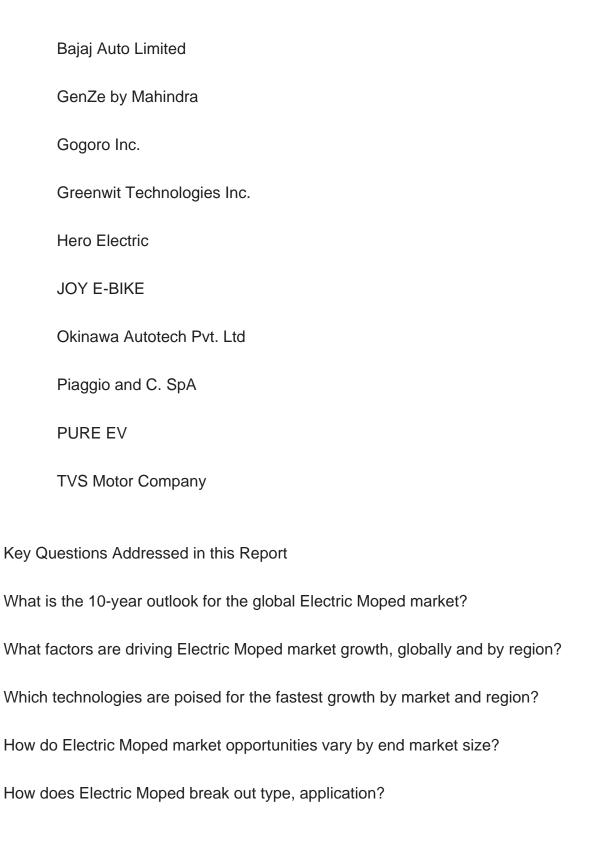
China





The below companies that are profiled have been selected based on inputs gathered from primary experts and analyzing the company's coverage, product portfolio, its market penetration.







Contents

1 SCOPE OF THE REPORT

- 1.1 Market Introduction
- 1.2 Years Considered
- 1.3 Research Objectives
- 1.4 Market Research Methodology
- 1.5 Research Process and Data Source
- 1.6 Economic Indicators
- 1.7 Currency Considered
- 1.8 Market Estimation Caveats

2 EXECUTIVE SUMMARY

- 2.1 World Market Overview
 - 2.1.1 Global Electric Moped Annual Sales 2019-2030
- 2.1.2 World Current & Future Analysis for Electric Moped by Geographic Region, 2019, 2023 & 2030
- 2.1.3 World Current & Future Analysis for Electric Moped by Country/Region, 2019, 2023 & 2030
- 2.2 Electric Moped Segment by Type
 - 2.2.1 Sealed Lead Acid Battery
 - 2.2.2 Lithium Battery
- 2.3 Electric Moped Sales by Type
 - 2.3.1 Global Electric Moped Sales Market Share by Type (2019-2024)
 - 2.3.2 Global Electric Moped Revenue and Market Share by Type (2019-2024)
 - 2.3.3 Global Electric Moped Sale Price by Type (2019-2024)
- 2.4 Electric Moped Segment by Application
 - 2.4.1 36V
 - 2.4.2 48V
 - 2.4.3 72V
- 2.5 Electric Moped Sales by Application
 - 2.5.1 Global Electric Moped Sale Market Share by Application (2019-2024)
 - 2.5.2 Global Electric Moped Revenue and Market Share by Application (2019-2024)
 - 2.5.3 Global Electric Moped Sale Price by Application (2019-2024)

3 GLOBAL ELECTRIC MOPED BY COMPANY



- 3.1 Global Electric Moped Breakdown Data by Company
 - 3.1.1 Global Electric Moped Annual Sales by Company (2019-2024)
 - 3.1.2 Global Electric Moped Sales Market Share by Company (2019-2024)
- 3.2 Global Electric Moped Annual Revenue by Company (2019-2024)
 - 3.2.1 Global Electric Moped Revenue by Company (2019-2024)
 - 3.2.2 Global Electric Moped Revenue Market Share by Company (2019-2024)
- 3.3 Global Electric Moped Sale Price by Company
- 3.4 Key Manufacturers Electric Moped Producing Area Distribution, Sales Area, Product Type
 - 3.4.1 Key Manufacturers Electric Moped Product Location Distribution
 - 3.4.2 Players Electric Moped Products Offered
- 3.5 Market Concentration Rate Analysis
 - 3.5.1 Competition Landscape Analysis
 - 3.5.2 Concentration Ratio (CR3, CR5 and CR10) & (2019-2024)
- 3.6 New Products and Potential Entrants
- 3.7 Mergers & Acquisitions, Expansion

4 WORLD HISTORIC REVIEW FOR ELECTRIC MOPED BY GEOGRAPHIC REGION

- 4.1 World Historic Electric Moped Market Size by Geographic Region (2019-2024)
 - 4.1.1 Global Electric Moped Annual Sales by Geographic Region (2019-2024)
- 4.1.2 Global Electric Moped Annual Revenue by Geographic Region (2019-2024)
- 4.2 World Historic Electric Moped Market Size by Country/Region (2019-2024)
- 4.2.1 Global Electric Moped Annual Sales by Country/Region (2019-2024)
- 4.2.2 Global Electric Moped Annual Revenue by Country/Region (2019-2024)
- 4.3 Americas Electric Moped Sales Growth
- 4.4 APAC Electric Moped Sales Growth
- 4.5 Europe Electric Moped Sales Growth
- 4.6 Middle East & Africa Electric Moped Sales Growth

5 AMERICAS

- 5.1 Americas Electric Moped Sales by Country
 - 5.1.1 Americas Electric Moped Sales by Country (2019-2024)
 - 5.1.2 Americas Electric Moped Revenue by Country (2019-2024)
- 5.2 Americas Electric Moped Sales by Type
- 5.3 Americas Electric Moped Sales by Application
- 5.4 United States
- 5.5 Canada



- 5.6 Mexico
- 5.7 Brazil

6 APAC

- 6.1 APAC Electric Moped Sales by Region
 - 6.1.1 APAC Electric Moped Sales by Region (2019-2024)
 - 6.1.2 APAC Electric Moped Revenue by Region (2019-2024)
- 6.2 APAC Electric Moped Sales by Type
- 6.3 APAC Electric Moped Sales by Application
- 6.4 China
- 6.5 Japan
- 6.6 South Korea
- 6.7 Southeast Asia
- 6.8 India
- 6.9 Australia
- 6.10 China Taiwan

7 EUROPE

- 7.1 Europe Electric Moped by Country
 - 7.1.1 Europe Electric Moped Sales by Country (2019-2024)
 - 7.1.2 Europe Electric Moped Revenue by Country (2019-2024)
- 7.2 Europe Electric Moped Sales by Type
- 7.3 Europe Electric Moped Sales by Application
- 7.4 Germany
- 7.5 France
- 7.6 UK
- 7.7 Italy
- 7.8 Russia

8 MIDDLE EAST & AFRICA

- 8.1 Middle East & Africa Electric Moped by Country
 - 8.1.1 Middle East & Africa Electric Moped Sales by Country (2019-2024)
 - 8.1.2 Middle East & Africa Electric Moped Revenue by Country (2019-2024)
- 8.2 Middle East & Africa Electric Moped Sales by Type
- 8.3 Middle East & Africa Electric Moped Sales by Application
- 8.4 Egypt



- 8.5 South Africa
- 8.6 Israel
- 8.7 Turkey
- 8.8 GCC Countries

9 MARKET DRIVERS, CHALLENGES AND TRENDS

- 9.1 Market Drivers & Growth Opportunities
- 9.2 Market Challenges & Risks
- 9.3 Industry Trends

10 MANUFACTURING COST STRUCTURE ANALYSIS

- 10.1 Raw Material and Suppliers
- 10.2 Manufacturing Cost Structure Analysis of Electric Moped
- 10.3 Manufacturing Process Analysis of Electric Moped
- 10.4 Industry Chain Structure of Electric Moped

11 MARKETING, DISTRIBUTORS AND CUSTOMER

- 11.1 Sales Channel
 - 11.1.1 Direct Channels
 - 11.1.2 Indirect Channels
- 11.2 Electric Moped Distributors
- 11.3 Electric Moped Customer

12 WORLD FORECAST REVIEW FOR ELECTRIC MOPED BY GEOGRAPHIC REGION

- 12.1 Global Electric Moped Market Size Forecast by Region
- 12.1.1 Global Electric Moped Forecast by Region (2025-2030)
- 12.1.2 Global Electric Moped Annual Revenue Forecast by Region (2025-2030)
- 12.2 Americas Forecast by Country
- 12.3 APAC Forecast by Region
- 12.4 Europe Forecast by Country
- 12.5 Middle East & Africa Forecast by Country
- 12.6 Global Electric Moped Forecast by Type
- 12.7 Global Electric Moped Forecast by Application



13 KEY PLAYERS ANALYSIS

- 13.1 Bajaj Auto Limited
 - 13.1.1 Bajaj Auto Limited Company Information
 - 13.1.2 Bajaj Auto Limited Electric Moped Product Portfolios and Specifications
- 13.1.3 Bajaj Auto Limited Electric Moped Sales, Revenue, Price and Gross Margin (2019-2024)
 - 13.1.4 Bajaj Auto Limited Main Business Overview
 - 13.1.5 Bajaj Auto Limited Latest Developments
- 13.2 GenZe by Mahindra
 - 13.2.1 GenZe by Mahindra Company Information
 - 13.2.2 GenZe by Mahindra Electric Moped Product Portfolios and Specifications
- 13.2.3 GenZe by Mahindra Electric Moped Sales, Revenue, Price and Gross Margin (2019-2024)
 - 13.2.4 GenZe by Mahindra Main Business Overview
- 13.2.5 GenZe by Mahindra Latest Developments
- 13.3 Gogoro Inc.
 - 13.3.1 Gogoro Inc. Company Information
 - 13.3.2 Gogoro Inc. Electric Moped Product Portfolios and Specifications
- 13.3.3 Gogoro Inc. Electric Moped Sales, Revenue, Price and Gross Margin (2019-2024)
 - 13.3.4 Gogoro Inc. Main Business Overview
 - 13.3.5 Gogoro Inc. Latest Developments
- 13.4 Greenwit Technologies Inc.
 - 13.4.1 Greenwit Technologies Inc. Company Information
- 13.4.2 Greenwit Technologies Inc. Electric Moped Product Portfolios and Specifications
- 13.4.3 Greenwit Technologies Inc. Electric Moped Sales, Revenue, Price and Gross Margin (2019-2024)
 - 13.4.4 Greenwit Technologies Inc. Main Business Overview
 - 13.4.5 Greenwit Technologies Inc. Latest Developments
- 13.5 Hero Electric
 - 13.5.1 Hero Electric Company Information
 - 13.5.2 Hero Electric Electric Moped Product Portfolios and Specifications
- 13.5.3 Hero Electric Electric Moped Sales, Revenue, Price and Gross Margin (2019-2024)
 - 13.5.4 Hero Electric Main Business Overview
 - 13.5.5 Hero Electric Latest Developments
- 13.6 JOY E-BIKE



- 13.6.1 JOY E-BIKE Company Information
- 13.6.2 JOY E-BIKE Electric Moped Product Portfolios and Specifications
- 13.6.3 JOY E-BIKE Electric Moped Sales, Revenue, Price and Gross Margin (2019-2024)
 - 13.6.4 JOY E-BIKE Main Business Overview
 - 13.6.5 JOY E-BIKE Latest Developments
- 13.7 Okinawa Autotech Pvt. Ltd
 - 13.7.1 Okinawa Autotech Pvt. Ltd Company Information
 - 13.7.2 Okinawa Autotech Pvt. Ltd Electric Moped Product Portfolios and Specifications
- 13.7.3 Okinawa Autotech Pvt. Ltd Electric Moped Sales, Revenue, Price and Gross Margin (2019-2024)
 - 13.7.4 Okinawa Autotech Pvt. Ltd Main Business Overview
 - 13.7.5 Okinawa Autotech Pvt. Ltd Latest Developments
- 13.8 Piaggio and C. SpA
 - 13.8.1 Piaggio and C. SpA Company Information
 - 13.8.2 Piaggio and C. SpA Electric Moped Product Portfolios and Specifications
- 13.8.3 Piaggio and C. SpA Electric Moped Sales, Revenue, Price and Gross Margin (2019-2024)
 - 13.8.4 Piaggio and C. SpA Main Business Overview
 - 13.8.5 Piaggio and C. SpA Latest Developments
- 13.9 PURE EV
 - 13.9.1 PURE EV Company Information
 - 13.9.2 PURE EV Electric Moped Product Portfolios and Specifications
- 13.9.3 PURE EV Electric Moped Sales, Revenue, Price and Gross Margin (2019-2024)
 - 13.9.4 PURE EV Main Business Overview
 - 13.9.5 PURE EV Latest Developments
- 13.10 TVS Motor Company
- 13.10.1 TVS Motor Company Company Information
- 13.10.2 TVS Motor Company Electric Moped Product Portfolios and Specifications
- 13.10.3 TVS Motor Company Electric Moped Sales, Revenue, Price and Gross Margin (2019-2024)
 - 13.10.4 TVS Motor Company Main Business Overview
 - 13.10.5 TVS Motor Company Latest Developments

14 RESEARCH FINDINGS AND CONCLUSION



List Of Tables

LIST OF TABLES

- Table 1. Electric Moped Annual Sales CAGR by Geographic Region (2019, 2023 &
- 2030) & (\$ millions)
- Table 2. Electric Moped Annual Sales CAGR by Country/Region (2019, 2023 & 2030) & (\$ millions)
- Table 3. Major Players of Sealed Lead Acid Battery
- Table 4. Major Players of Lithium Battery
- Table 5. Global Electric Moped Sales by Type (2019-2024) & (K Units)
- Table 6. Global Electric Moped Sales Market Share by Type (2019-2024)
- Table 7. Global Electric Moped Revenue by Type (2019-2024) & (\$ million)
- Table 8. Global Electric Moped Revenue Market Share by Type (2019-2024)
- Table 9. Global Electric Moped Sale Price by Type (2019-2024) & (US\$/Unit)
- Table 10. Global Electric Moped Sales by Application (2019-2024) & (K Units)
- Table 11. Global Electric Moped Sales Market Share by Application (2019-2024)
- Table 12. Global Electric Moped Revenue by Application (2019-2024)
- Table 13. Global Electric Moped Revenue Market Share by Application (2019-2024)
- Table 14. Global Electric Moped Sale Price by Application (2019-2024) & (US\$/Unit)
- Table 15. Global Electric Moped Sales by Company (2019-2024) & (K Units)
- Table 16. Global Electric Moped Sales Market Share by Company (2019-2024)
- Table 17. Global Electric Moped Revenue by Company (2019-2024) (\$ Millions)
- Table 18. Global Electric Moped Revenue Market Share by Company (2019-2024)
- Table 19. Global Electric Moped Sale Price by Company (2019-2024) & (US\$/Unit)
- Table 20. Key Manufacturers Electric Moped Producing Area Distribution and Sales Area
- Table 21. Players Electric Moped Products Offered
- Table 22. Electric Moped Concentration Ratio (CR3, CR5 and CR10) & (2019-2024)
- Table 23. New Products and Potential Entrants
- Table 24. Mergers & Acquisitions, Expansion
- Table 25. Global Electric Moped Sales by Geographic Region (2019-2024) & (K Units)
- Table 26. Global Electric Moped Sales Market Share Geographic Region (2019-2024)
- Table 27. Global Electric Moped Revenue by Geographic Region (2019-2024) & (\$ millions)
- Table 28. Global Electric Moped Revenue Market Share by Geographic Region (2019-2024)
- Table 29. Global Electric Moped Sales by Country/Region (2019-2024) & (K Units)
- Table 30. Global Electric Moped Sales Market Share by Country/Region (2019-2024)



- Table 31. Global Electric Moped Revenue by Country/Region (2019-2024) & (\$ millions)
- Table 32. Global Electric Moped Revenue Market Share by Country/Region (2019-2024)
- Table 33. Americas Electric Moped Sales by Country (2019-2024) & (K Units)
- Table 34. Americas Electric Moped Sales Market Share by Country (2019-2024)
- Table 35. Americas Electric Moped Revenue by Country (2019-2024) & (\$ Millions)
- Table 36. Americas Electric Moped Revenue Market Share by Country (2019-2024)
- Table 37. Americas Electric Moped Sales by Type (2019-2024) & (K Units)
- Table 38. Americas Electric Moped Sales by Application (2019-2024) & (K Units)
- Table 39. APAC Electric Moped Sales by Region (2019-2024) & (K Units)
- Table 40. APAC Electric Moped Sales Market Share by Region (2019-2024)
- Table 41. APAC Electric Moped Revenue by Region (2019-2024) & (\$ Millions)
- Table 42. APAC Electric Moped Revenue Market Share by Region (2019-2024)
- Table 43. APAC Electric Moped Sales by Type (2019-2024) & (K Units)
- Table 44. APAC Electric Moped Sales by Application (2019-2024) & (K Units)
- Table 45. Europe Electric Moped Sales by Country (2019-2024) & (K Units)
- Table 46. Europe Electric Moped Sales Market Share by Country (2019-2024)
- Table 47. Europe Electric Moped Revenue by Country (2019-2024) & (\$ Millions)
- Table 48. Europe Electric Moped Revenue Market Share by Country (2019-2024)
- Table 49. Europe Electric Moped Sales by Type (2019-2024) & (K Units)
- Table 50. Europe Electric Moped Sales by Application (2019-2024) & (K Units)
- Table 51. Middle East & Africa Electric Moped Sales by Country (2019-2024) & (K Units)
- Table 52. Middle East & Africa Electric Moped Sales Market Share by Country (2019-2024)
- Table 53. Middle East & Africa Electric Moped Revenue by Country (2019-2024) & (\$ Millions)
- Table 54. Middle East & Africa Electric Moped Revenue Market Share by Country (2019-2024)
- Table 55. Middle East & Africa Electric Moped Sales by Type (2019-2024) & (K Units)
- Table 56. Middle East & Africa Electric Moped Sales by Application (2019-2024) & (K Units)
- Table 57. Key Market Drivers & Growth Opportunities of Electric Moped
- Table 58. Key Market Challenges & Risks of Electric Moped
- Table 59. Key Industry Trends of Electric Moped
- Table 60. Electric Moped Raw Material
- Table 61. Key Suppliers of Raw Materials
- Table 62. Electric Moped Distributors List
- Table 63. Electric Moped Customer List



- Table 64. Global Electric Moped Sales Forecast by Region (2025-2030) & (K Units)
- Table 65. Global Electric Moped Revenue Forecast by Region (2025-2030) & (\$ millions)
- Table 66. Americas Electric Moped Sales Forecast by Country (2025-2030) & (K Units)
- Table 67. Americas Electric Moped Revenue Forecast by Country (2025-2030) & (\$ millions)
- Table 68. APAC Electric Moped Sales Forecast by Region (2025-2030) & (K Units)
- Table 69. APAC Electric Moped Revenue Forecast by Region (2025-2030) & (\$ millions)
- Table 70. Europe Electric Moped Sales Forecast by Country (2025-2030) & (K Units)
- Table 71. Europe Electric Moped Revenue Forecast by Country (2025-2030) & (\$ millions)
- Table 72. Middle East & Africa Electric Moped Sales Forecast by Country (2025-2030) & (K Units)
- Table 73. Middle East & Africa Electric Moped Revenue Forecast by Country (2025-2030) & (\$ millions)
- Table 74. Global Electric Moped Sales Forecast by Type (2025-2030) & (K Units)
- Table 75. Global Electric Moped Revenue Forecast by Type (2025-2030) & (\$ Millions)
- Table 76. Global Electric Moped Sales Forecast by Application (2025-2030) & (K Units)
- Table 77. Global Electric Moped Revenue Forecast by Application (2025-2030) & (\$ Millions)
- Table 78. Bajaj Auto Limited Basic Information, Electric Moped Manufacturing Base, Sales Area and Its Competitors
- Table 79. Bajaj Auto Limited Electric Moped Product Portfolios and Specifications
- Table 80. Bajaj Auto Limited Electric Moped Sales (K Units), Revenue (\$ Million), Price (US\$/Unit) and Gross Margin (2019-2024)
- Table 81. Bajaj Auto Limited Main Business
- Table 82. Bajaj Auto Limited Latest Developments
- Table 83. GenZe by Mahindra Basic Information, Electric Moped Manufacturing Base, Sales Area and Its Competitors
- Table 84. GenZe by Mahindra Electric Moped Product Portfolios and Specifications
- Table 85. GenZe by Mahindra Electric Moped Sales (K Units), Revenue (\$ Million),
- Price (US\$/Unit) and Gross Margin (2019-2024)
- Table 86. GenZe by Mahindra Main Business
- Table 87. GenZe by Mahindra Latest Developments
- Table 88. Gogoro Inc. Basic Information, Electric Moped Manufacturing Base, Sales Area and Its Competitors
- Table 89. Gogoro Inc. Electric Moped Product Portfolios and Specifications
- Table 90. Gogoro Inc. Electric Moped Sales (K Units), Revenue (\$ Million), Price



(US\$/Unit) and Gross Margin (2019-2024)

Table 91. Gogoro Inc. Main Business

Table 92. Gogoro Inc. Latest Developments

Table 93. Greenwit Technologies Inc. Basic Information, Electric Moped Manufacturing

Base, Sales Area and Its Competitors

Table 94. Greenwit Technologies Inc. Electric Moped Product Portfolios and Specifications

Table 95. Greenwit Technologies Inc. Electric Moped Sales (K Units), Revenue (\$

Million), Price (US\$/Unit) and Gross Margin (2019-2024)

Table 96. Greenwit Technologies Inc. Main Business

Table 97. Greenwit Technologies Inc. Latest Developments

Table 98. Hero Electric Basic Information, Electric Moped Manufacturing Base, Sales Area and Its Competitors

Table 99. Hero Electric Electric Moped Product Portfolios and Specifications

Table 100. Hero Electric Electric Moped Sales (K Units), Revenue (\$ Million), Price

(US\$/Unit) and Gross Margin (2019-2024)

Table 101. Hero Electric Main Business

Table 102. Hero Electric Latest Developments

Table 103. JOY E-BIKE Basic Information, Electric Moped Manufacturing Base, Sales

Area and Its Competitors

Table 104. JOY E-BIKE Electric Moped Product Portfolios and Specifications

Table 105. JOY E-BIKE Electric Moped Sales (K Units), Revenue (\$ Million), Price

(US\$/Unit) and Gross Margin (2019-2024)

Table 106. JOY E-BIKE Main Business

Table 107. JOY E-BIKE Latest Developments

Table 108. Okinawa Autotech Pvt. Ltd Basic Information, Electric Moped Manufacturing

Base, Sales Area and Its Competitors

Table 109. Okinawa Autotech Pvt. Ltd Electric Moped Product Portfolios and

Specifications

Table 110. Okinawa Autotech Pvt. Ltd Electric Moped Sales (K Units), Revenue (\$

Million), Price (US\$/Unit) and Gross Margin (2019-2024)

Table 111. Okinawa Autotech Pvt. Ltd Main Business

Table 112. Okinawa Autotech Pvt. Ltd Latest Developments

Table 113. Piaggio and C. SpA Basic Information, Electric Moped Manufacturing Base,

Sales Area and Its Competitors

Table 114. Piaggio and C. SpA Electric Moped Product Portfolios and Specifications

Table 115. Piaggio and C. SpA Electric Moped Sales (K Units), Revenue (\$ Million),

Price (US\$/Unit) and Gross Margin (2019-2024)

Table 116. Piaggio and C. SpA Main Business



Table 117. Piaggio and C. SpA Latest Developments

Table 118. PURE EV Basic Information, Electric Moped Manufacturing Base, Sales Area and Its Competitors

Table 119. PURE EV Electric Moped Product Portfolios and Specifications

Table 120. PURE EV Electric Moped Sales (K Units), Revenue (\$ Million), Price

(US\$/Unit) and Gross Margin (2019-2024)

Table 121. PURE EV Main Business

Table 122. PURE EV Latest Developments

Table 123. TVS Motor Company Basic Information, Electric Moped Manufacturing Base,

Sales Area and Its Competitors

Table 124. TVS Motor Company Electric Moped Product Portfolios and Specifications

Table 125. TVS Motor Company Electric Moped Sales (K Units), Revenue (\$ Million),

Price (US\$/Unit) and Gross Margin (2019-2024)

Table 126. TVS Motor Company Main Business

Table 127. TVS Motor Company Latest Developments



List Of Figures

LIST OF FIGURES

- Figure 1. Picture of Electric Moped
- Figure 2. Electric Moped Report Years Considered
- Figure 3. Research Objectives
- Figure 4. Research Methodology
- Figure 5. Research Process and Data Source
- Figure 6. Global Electric Moped Sales Growth Rate 2019-2030 (K Units)
- Figure 7. Global Electric Moped Revenue Growth Rate 2019-2030 (\$ Millions)
- Figure 8. Electric Moped Sales by Region (2019, 2023 & 2030) & (\$ Millions)
- Figure 9. Product Picture of Sealed Lead Acid Battery
- Figure 10. Product Picture of Lithium Battery
- Figure 11. Global Electric Moped Sales Market Share by Type in 2023
- Figure 12. Global Electric Moped Revenue Market Share by Type (2019-2024)
- Figure 13. Electric Moped Consumed in 36V
- Figure 14. Global Electric Moped Market: 36V (2019-2024) & (K Units)
- Figure 15. Electric Moped Consumed in 48V
- Figure 16. Global Electric Moped Market: 48V (2019-2024) & (K Units)
- Figure 17. Electric Moped Consumed in 72V
- Figure 18. Global Electric Moped Market: 72V (2019-2024) & (K Units)
- Figure 19. Global Electric Moped Sales Market Share by Application (2023)
- Figure 20. Global Electric Moped Revenue Market Share by Application in 2023
- Figure 21. Electric Moped Sales Market by Company in 2023 (K Units)
- Figure 22. Global Electric Moped Sales Market Share by Company in 2023
- Figure 23. Electric Moped Revenue Market by Company in 2023 (\$ Million)
- Figure 24. Global Electric Moped Revenue Market Share by Company in 2023
- Figure 25. Global Electric Moped Sales Market Share by Geographic Region (2019-2024)
- Figure 26. Global Electric Moped Revenue Market Share by Geographic Region in 2023
- Figure 27. Americas Electric Moped Sales 2019-2024 (K Units)
- Figure 28. Americas Electric Moped Revenue 2019-2024 (\$ Millions)
- Figure 29. APAC Electric Moped Sales 2019-2024 (K Units)
- Figure 30. APAC Electric Moped Revenue 2019-2024 (\$ Millions)
- Figure 31. Europe Electric Moped Sales 2019-2024 (K Units)
- Figure 32. Europe Electric Moped Revenue 2019-2024 (\$ Millions)
- Figure 33. Middle East & Africa Electric Moped Sales 2019-2024 (K Units)
- Figure 34. Middle East & Africa Electric Moped Revenue 2019-2024 (\$ Millions)



- Figure 35. Americas Electric Moped Sales Market Share by Country in 2023
- Figure 36. Americas Electric Moped Revenue Market Share by Country in 2023
- Figure 37. Americas Electric Moped Sales Market Share by Type (2019-2024)
- Figure 38. Americas Electric Moped Sales Market Share by Application (2019-2024)
- Figure 39. United States Electric Moped Revenue Growth 2019-2024 (\$ Millions)
- Figure 40. Canada Electric Moped Revenue Growth 2019-2024 (\$ Millions)
- Figure 41. Mexico Electric Moped Revenue Growth 2019-2024 (\$ Millions)
- Figure 42. Brazil Electric Moped Revenue Growth 2019-2024 (\$ Millions)
- Figure 43. APAC Electric Moped Sales Market Share by Region in 2023
- Figure 44. APAC Electric Moped Revenue Market Share by Regions in 2023
- Figure 45. APAC Electric Moped Sales Market Share by Type (2019-2024)
- Figure 46. APAC Electric Moped Sales Market Share by Application (2019-2024)
- Figure 47. China Electric Moped Revenue Growth 2019-2024 (\$ Millions)
- Figure 48. Japan Electric Moped Revenue Growth 2019-2024 (\$ Millions)
- Figure 49. South Korea Electric Moped Revenue Growth 2019-2024 (\$ Millions)
- Figure 50. Southeast Asia Electric Moped Revenue Growth 2019-2024 (\$ Millions)
- Figure 51. India Electric Moped Revenue Growth 2019-2024 (\$ Millions)
- Figure 52. Australia Electric Moped Revenue Growth 2019-2024 (\$ Millions)
- Figure 53. China Taiwan Electric Moped Revenue Growth 2019-2024 (\$ Millions)
- Figure 54. Europe Electric Moped Sales Market Share by Country in 2023
- Figure 55. Europe Electric Moped Revenue Market Share by Country in 2023
- Figure 56. Europe Electric Moped Sales Market Share by Type (2019-2024)
- Figure 57. Europe Electric Moped Sales Market Share by Application (2019-2024)
- Figure 58. Germany Electric Moped Revenue Growth 2019-2024 (\$ Millions)
- Figure 59. France Electric Moped Revenue Growth 2019-2024 (\$ Millions)
- Figure 60. UK Electric Moped Revenue Growth 2019-2024 (\$ Millions)
- Figure 61. Italy Electric Moped Revenue Growth 2019-2024 (\$ Millions)
- Figure 62. Russia Electric Moped Revenue Growth 2019-2024 (\$ Millions)
- Figure 63. Middle East & Africa Electric Moped Sales Market Share by Country in 2023
- Figure 64. Middle East & Africa Electric Moped Revenue Market Share by Country in 2023
- Figure 65. Middle East & Africa Electric Moped Sales Market Share by Type (2019-2024)
- Figure 66. Middle East & Africa Electric Moped Sales Market Share by Application (2019-2024)
- Figure 67. Egypt Electric Moped Revenue Growth 2019-2024 (\$ Millions)
- Figure 68. South Africa Electric Moped Revenue Growth 2019-2024 (\$ Millions)
- Figure 69. Israel Electric Moped Revenue Growth 2019-2024 (\$ Millions)
- Figure 70. Turkey Electric Moped Revenue Growth 2019-2024 (\$ Millions)



- Figure 71. GCC Country Electric Moped Revenue Growth 2019-2024 (\$ Millions)
- Figure 72. Manufacturing Cost Structure Analysis of Electric Moped in 2023
- Figure 73. Manufacturing Process Analysis of Electric Moped
- Figure 74. Industry Chain Structure of Electric Moped
- Figure 75. Channels of Distribution
- Figure 76. Global Electric Moped Sales Market Forecast by Region (2025-2030)
- Figure 77. Global Electric Moped Revenue Market Share Forecast by Region (2025-2030)
- Figure 78. Global Electric Moped Sales Market Share Forecast by Type (2025-2030)
- Figure 79. Global Electric Moped Revenue Market Share Forecast by Type (2025-2030)
- Figure 80. Global Electric Moped Sales Market Share Forecast by Application (2025-2030)
- Figure 81. Global Electric Moped Revenue Market Share Forecast by Application (2025-2030)



I would like to order

Product name: Global Electric Moped Market Growth 2024-2030

Product link: https://marketpublishers.com/r/G70C05740EC5EN.html

Price: US\$ 3,660.00 (Single User License / Electronic Delivery)

If you want to order Corporate License or Hard Copy, please, contact our Customer

Service:

info@marketpublishers.com

Payment

To pay by Credit Card (Visa, MasterCard, American Express, PayPal), please, click button on product page https://marketpublishers.com/r/G70C05740EC5EN.html

To pay by Wire Transfer, please, fill in your contact details in the form below:

First name:		
Last name:		
Email:		
Company:		
Address:		
City:		
Zip code:		
Country:		
Tel:		
Fax:		
Your message:		
	**All fields are required	
	Custumer signature	

Please, note that by ordering from marketpublishers.com you are agreeing to our Terms & Conditions at https://marketpublishers.com/docs/terms.html

To place an order via fax simply print this form, fill in the information below and fax the completed form to +44 20 7900 3970