

Global Electric Inboard Boat Motors Market Growth 2024-2030

https://marketpublishers.com/r/G1079852B669EN.html

Date: June 2024

Pages: 140

Price: US\$ 3,660.00 (Single User License)

ID: G1079852B669EN

Abstracts

The report requires updating with new data and is sent in 48 hours after order is placed.

According to our LPI (LP Information) latest study, the global Electric Inboard Boat Motors market size was valued at US\$ million in 2023. With growing demand in downstream market, the Electric Inboard Boat Motors is forecast to a readjusted size of US\$ million by 2030 with a CAGR of % during review period.

The research report highlights the growth potential of the global Electric Inboard Boat Motors market. Electric Inboard Boat Motors are expected to show stable growth in the future market. However, product differentiation, reducing costs, and supply chain optimization remain crucial for the widespread adoption of Electric Inboard Boat Motors. Market players need to invest in research and development, forge strategic partnerships, and align their offerings with evolving consumer preferences to capitalize on the immense opportunities presented by the Electric Inboard Boat Motors market.

Electric Inboard Boat Motors

Key Features:

The report on Electric Inboard Boat Motors market reflects various aspects and provide valuable insights into the industry.

Market Size and Growth: The research report provide an overview of the current size and growth of the Electric Inboard Boat Motors market. It may include historical data, market segmentation by Type (e.g., Air-Cooled, Water-Cooled), and regional breakdowns.



Market Drivers and Challenges: The report can identify and analyse the factors driving the growth of the Electric Inboard Boat Motors market, such as government regulations, environmental concerns, technological advancements, and changing consumer preferences. It can also highlight the challenges faced by the industry, including infrastructure limitations, range anxiety, and high upfront costs.

Competitive Landscape: The research report provides analysis of the competitive landscape within the Electric Inboard Boat Motors market. It includes profiles of key players, their market share, strategies, and product offerings. The report can also highlight emerging players and their potential impact on the market.

Technological Developments: The research report can delve into the latest technological developments in the Electric Inboard Boat Motors industry. This include advancements in Electric Inboard Boat Motors technology, Electric Inboard Boat Motors new entrants, Electric Inboard Boat Motors new investment, and other innovations that are shaping the future of Electric Inboard Boat Motors.

Downstream Procumbent Preference: The report can shed light on customer procumbent behaviour and adoption trends in the Electric Inboard Boat Motors market. It includes factors influencing customer 'purchasing decisions, preferences for Electric Inboard Boat Motors product.

Government Policies and Incentives: The research report analyse the impact of government policies and incentives on the Electric Inboard Boat Motors market. This may include an assessment of regulatory frameworks, subsidies, tax incentives, and other measures aimed at promoting Electric Inboard Boat Motors market. The report also evaluates the effectiveness of these policies in driving market growth.

Environmental Impact and Sustainability: The research report assess the environmental impact and sustainability aspects of the Electric Inboard Boat Motors market.

Market Forecasts and Future Outlook: Based on the analysis conducted, the research report provide market forecasts and outlook for the Electric Inboard Boat Motors industry. This includes projections of market size, growth rates, regional trends, and predictions on technological advancements and policy developments.

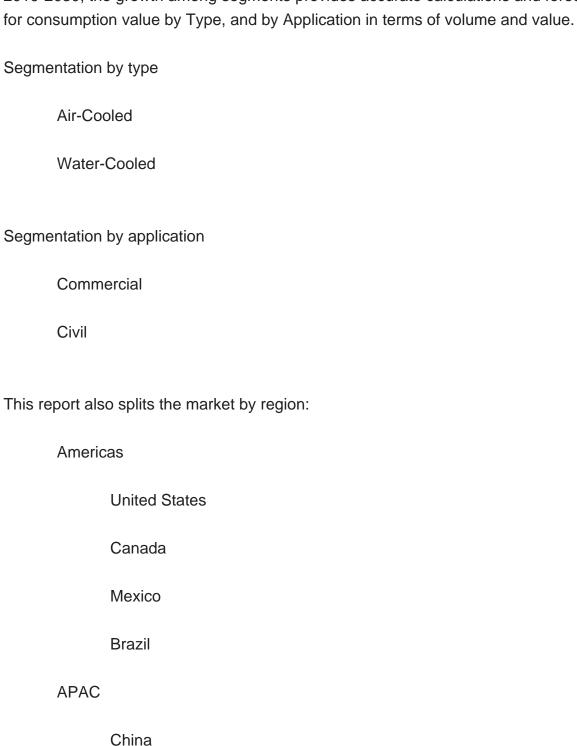
Recommendations and Opportunities: The report conclude with recommendations for industry stakeholders, policymakers, and investors. It highlights potential opportunities



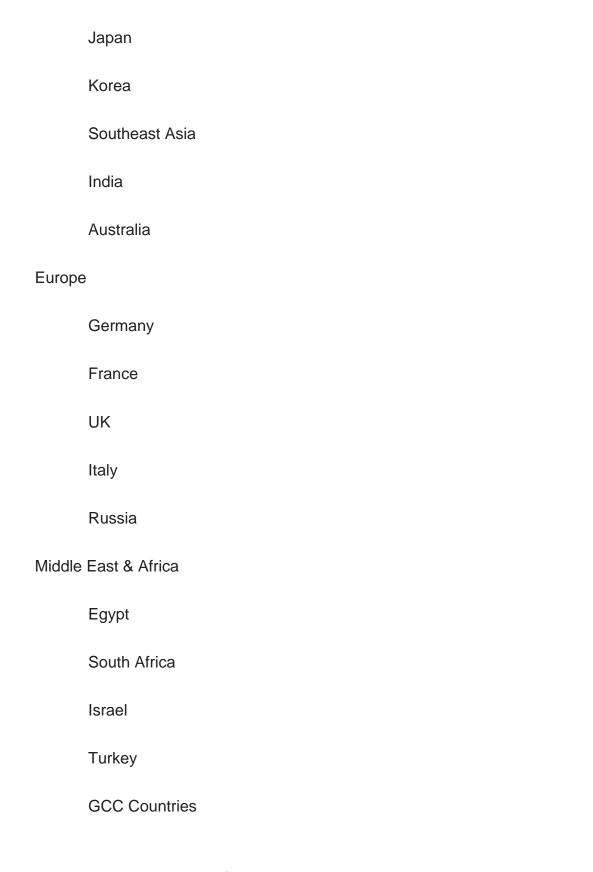
for market players to capitalize on emerging trends, overcome challenges, and contribute to the growth and development of the Electric Inboard Boat Motors market.

Market Segmentation:

Electric Inboard Boat Motors market is split by Type and by Application. For the period 2019-2030, the growth among segments provides accurate calculations and forecasts for consumption value by Type, and by Application in terms of volume and value.

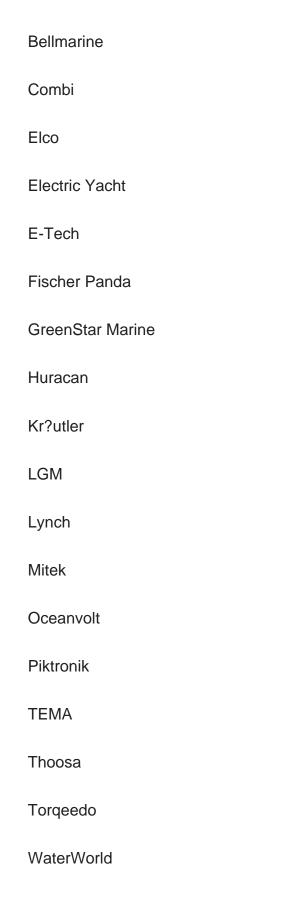






The below companies that are profiled have been selected based on inputs gathered from primary experts and analyzing the company's coverage, product portfolio, its market penetration.





Key Questions Addressed in this Report



What is the 10-year outlook for the global Electric Inboard Boat Motors market?

What factors are driving Electric Inboard Boat Motors market growth, globally and by region?

Which technologies are poised for the fastest growth by market and region?

How do Electric Inboard Boat Motors market opportunities vary by end market size?

How does Electric Inboard Boat Motors break out type, application?



Contents

1 SCOPE OF THE REPORT

- 1.1 Market Introduction
- 1.2 Years Considered
- 1.3 Research Objectives
- 1.4 Market Research Methodology
- 1.5 Research Process and Data Source
- 1.6 Economic Indicators
- 1.7 Currency Considered
- 1.8 Market Estimation Caveats

2 EXECUTIVE SUMMARY

- 2.1 World Market Overview
 - 2.1.1 Global Electric Inboard Boat Motors Annual Sales 2019-2030
- 2.1.2 World Current & Future Analysis for Electric Inboard Boat Motors by Geographic Region, 2019, 2023 & 2030
- 2.1.3 World Current & Future Analysis for Electric Inboard Boat Motors by Country/Region, 2019, 2023 & 2030
- 2.2 Electric Inboard Boat Motors Segment by Type
 - 2.2.1 Air-Cooled
 - 2.2.2 Water-Cooled
- 2.3 Electric Inboard Boat Motors Sales by Type
 - 2.3.1 Global Electric Inboard Boat Motors Sales Market Share by Type (2019-2024)
- 2.3.2 Global Electric Inboard Boat Motors Revenue and Market Share by Type (2019-2024)
- 2.3.3 Global Electric Inboard Boat Motors Sale Price by Type (2019-2024)
- 2.4 Electric Inboard Boat Motors Segment by Application
 - 2.4.1 Commercial
 - 2.4.2 Civil
- 2.5 Electric Inboard Boat Motors Sales by Application
- 2.5.1 Global Electric Inboard Boat Motors Sale Market Share by Application (2019-2024)
- 2.5.2 Global Electric Inboard Boat Motors Revenue and Market Share by Application (2019-2024)
 - 2.5.3 Global Electric Inboard Boat Motors Sale Price by Application (2019-2024)



3 GLOBAL ELECTRIC INBOARD BOAT MOTORS BY COMPANY

- 3.1 Global Electric Inboard Boat Motors Breakdown Data by Company
 - 3.1.1 Global Electric Inboard Boat Motors Annual Sales by Company (2019-2024)
- 3.1.2 Global Electric Inboard Boat Motors Sales Market Share by Company (2019-2024)
- 3.2 Global Electric Inboard Boat Motors Annual Revenue by Company (2019-2024)
- 3.2.1 Global Electric Inboard Boat Motors Revenue by Company (2019-2024)
- 3.2.2 Global Electric Inboard Boat Motors Revenue Market Share by Company (2019-2024)
- 3.3 Global Electric Inboard Boat Motors Sale Price by Company
- 3.4 Key Manufacturers Electric Inboard Boat Motors Producing Area Distribution, Sales Area, Product Type
 - 3.4.1 Key Manufacturers Electric Inboard Boat Motors Product Location Distribution
 - 3.4.2 Players Electric Inboard Boat Motors Products Offered
- 3.5 Market Concentration Rate Analysis
 - 3.5.1 Competition Landscape Analysis
 - 3.5.2 Concentration Ratio (CR3, CR5 and CR10) & (2019-2024)
- 3.6 New Products and Potential Entrants
- 3.7 Mergers & Acquisitions, Expansion

4 WORLD HISTORIC REVIEW FOR ELECTRIC INBOARD BOAT MOTORS BY GEOGRAPHIC REGION

- 4.1 World Historic Electric Inboard Boat Motors Market Size by Geographic Region (2019-2024)
- 4.1.1 Global Electric Inboard Boat Motors Annual Sales by Geographic Region (2019-2024)
- 4.1.2 Global Electric Inboard Boat Motors Annual Revenue by Geographic Region (2019-2024)
- 4.2 World Historic Electric Inboard Boat Motors Market Size by Country/Region (2019-2024)
- 4.2.1 Global Electric Inboard Boat Motors Annual Sales by Country/Region (2019-2024)
- 4.2.2 Global Electric Inboard Boat Motors Annual Revenue by Country/Region (2019-2024)
- 4.3 Americas Electric Inboard Boat Motors Sales Growth
- 4.4 APAC Electric Inboard Boat Motors Sales Growth
- 4.5 Europe Electric Inboard Boat Motors Sales Growth



4.6 Middle East & Africa Electric Inboard Boat Motors Sales Growth

5 AMERICAS

- 5.1 Americas Electric Inboard Boat Motors Sales by Country
 - 5.1.1 Americas Electric Inboard Boat Motors Sales by Country (2019-2024)
- 5.1.2 Americas Electric Inboard Boat Motors Revenue by Country (2019-2024)
- 5.2 Americas Electric Inboard Boat Motors Sales by Type
- 5.3 Americas Electric Inboard Boat Motors Sales by Application
- 5.4 United States
- 5.5 Canada
- 5.6 Mexico
- 5.7 Brazil

6 APAC

- 6.1 APAC Electric Inboard Boat Motors Sales by Region
 - 6.1.1 APAC Electric Inboard Boat Motors Sales by Region (2019-2024)
 - 6.1.2 APAC Electric Inboard Boat Motors Revenue by Region (2019-2024)
- 6.2 APAC Electric Inboard Boat Motors Sales by Type
- 6.3 APAC Electric Inboard Boat Motors Sales by Application
- 6.4 China
- 6.5 Japan
- 6.6 South Korea
- 6.7 Southeast Asia
- 6.8 India
- 6.9 Australia
- 6.10 China Taiwan

7 EUROPE

- 7.1 Europe Electric Inboard Boat Motors by Country
 - 7.1.1 Europe Electric Inboard Boat Motors Sales by Country (2019-2024)
 - 7.1.2 Europe Electric Inboard Boat Motors Revenue by Country (2019-2024)
- 7.2 Europe Electric Inboard Boat Motors Sales by Type
- 7.3 Europe Electric Inboard Boat Motors Sales by Application
- 7.4 Germany
- 7.5 France
- 7.6 UK



- 7.7 Italy
- 7.8 Russia

8 MIDDLE EAST & AFRICA

- 8.1 Middle East & Africa Electric Inboard Boat Motors by Country
 - 8.1.1 Middle East & Africa Electric Inboard Boat Motors Sales by Country (2019-2024)
- 8.1.2 Middle East & Africa Electric Inboard Boat Motors Revenue by Country (2019-2024)
- 8.2 Middle East & Africa Electric Inboard Boat Motors Sales by Type
- 8.3 Middle East & Africa Electric Inboard Boat Motors Sales by Application
- 8.4 Egypt
- 8.5 South Africa
- 8.6 Israel
- 8.7 Turkey
- 8.8 GCC Countries

9 MARKET DRIVERS, CHALLENGES AND TRENDS

- 9.1 Market Drivers & Growth Opportunities
- 9.2 Market Challenges & Risks
- 9.3 Industry Trends

10 MANUFACTURING COST STRUCTURE ANALYSIS

- 10.1 Raw Material and Suppliers
- 10.2 Manufacturing Cost Structure Analysis of Electric Inboard Boat Motors
- 10.3 Manufacturing Process Analysis of Electric Inboard Boat Motors
- 10.4 Industry Chain Structure of Electric Inboard Boat Motors

11 MARKETING, DISTRIBUTORS AND CUSTOMER

- 11.1 Sales Channel
 - 11.1.1 Direct Channels
 - 11.1.2 Indirect Channels
- 11.2 Electric Inboard Boat Motors Distributors
- 11.3 Electric Inboard Boat Motors Customer

12 WORLD FORECAST REVIEW FOR ELECTRIC INBOARD BOAT MOTORS BY



GEOGRAPHIC REGION

- 12.1 Global Electric Inboard Boat Motors Market Size Forecast by Region
 - 12.1.1 Global Electric Inboard Boat Motors Forecast by Region (2025-2030)
- 12.1.2 Global Electric Inboard Boat Motors Annual Revenue Forecast by Region (2025-2030)
- 12.2 Americas Forecast by Country
- 12.3 APAC Forecast by Region
- 12.4 Europe Forecast by Country
- 12.5 Middle East & Africa Forecast by Country
- 12.6 Global Electric Inboard Boat Motors Forecast by Type
- 12.7 Global Electric Inboard Boat Motors Forecast by Application

13 KEY PLAYERS ANALYSIS

- 13.1 Bellmarine
 - 13.1.1 Bellmarine Company Information
 - 13.1.2 Bellmarine Electric Inboard Boat Motors Product Portfolios and Specifications
- 13.1.3 Bellmarine Electric Inboard Boat Motors Sales, Revenue, Price and Gross Margin (2019-2024)
 - 13.1.4 Bellmarine Main Business Overview
 - 13.1.5 Bellmarine Latest Developments
- 13.2 Combi
 - 13.2.1 Combi Company Information
 - 13.2.2 Combi Electric Inboard Boat Motors Product Portfolios and Specifications
- 13.2.3 Combi Electric Inboard Boat Motors Sales, Revenue, Price and Gross Margin (2019-2024)
- 13.2.4 Combi Main Business Overview
- 13.2.5 Combi Latest Developments
- 13.3 Elco
 - 13.3.1 Elco Company Information
 - 13.3.2 Elco Electric Inboard Boat Motors Product Portfolios and Specifications
- 13.3.3 Elco Electric Inboard Boat Motors Sales, Revenue, Price and Gross Margin (2019-2024)
 - 13.3.4 Elco Main Business Overview
 - 13.3.5 Elco Latest Developments
- 13.4 Electric Yacht
 - 13.4.1 Electric Yacht Company Information
 - 13.4.2 Electric Yacht Electric Inboard Boat Motors Product Portfolios and



Specifications

- 13.4.3 Electric Yacht Electric Inboard Boat Motors Sales, Revenue, Price and Gross Margin (2019-2024)
 - 13.4.4 Electric Yacht Main Business Overview
 - 13.4.5 Electric Yacht Latest Developments
- 13.5 E-Tech
 - 13.5.1 E-Tech Company Information
 - 13.5.2 E-Tech Electric Inboard Boat Motors Product Portfolios and Specifications
- 13.5.3 E-Tech Electric Inboard Boat Motors Sales, Revenue, Price and Gross Margin (2019-2024)
 - 13.5.4 E-Tech Main Business Overview
 - 13.5.5 E-Tech Latest Developments
- 13.6 Fischer Panda
 - 13.6.1 Fischer Panda Company Information
- 13.6.2 Fischer Panda Electric Inboard Boat Motors Product Portfolios and

Specifications

- 13.6.3 Fischer Panda Electric Inboard Boat Motors Sales, Revenue, Price and Gross Margin (2019-2024)
 - 13.6.4 Fischer Panda Main Business Overview
 - 13.6.5 Fischer Panda Latest Developments
- 13.7 GreenStar Marine
 - 13.7.1 GreenStar Marine Company Information
- 13.7.2 GreenStar Marine Electric Inboard Boat Motors Product Portfolios and Specifications
- 13.7.3 GreenStar Marine Electric Inboard Boat Motors Sales, Revenue, Price and Gross Margin (2019-2024)
 - 13.7.4 GreenStar Marine Main Business Overview
 - 13.7.5 GreenStar Marine Latest Developments
- 13.8 Huracan
 - 13.8.1 Huracan Company Information
 - 13.8.2 Huracan Electric Inboard Boat Motors Product Portfolios and Specifications
- 13.8.3 Huracan Electric Inboard Boat Motors Sales, Revenue, Price and Gross Margin (2019-2024)
 - 13.8.4 Huracan Main Business Overview
 - 13.8.5 Huracan Latest Developments
- 13.9 Kr?utler
 - 13.9.1 Kr?utler Company Information
 - 13.9.2 Kr?utler Electric Inboard Boat Motors Product Portfolios and Specifications
- 13.9.3 Kr?utler Electric Inboard Boat Motors Sales, Revenue, Price and Gross Margin



(2019-2024)

- 13.9.4 Kr?utler Main Business Overview
- 13.9.5 Kr?utler Latest Developments
- 13.10 LGM
 - 13.10.1 LGM Company Information
- 13.10.2 LGM Electric Inboard Boat Motors Product Portfolios and Specifications
- 13.10.3 LGM Electric Inboard Boat Motors Sales, Revenue, Price and Gross Margin (2019-2024)
 - 13.10.4 LGM Main Business Overview
 - 13.10.5 LGM Latest Developments
- 13.11 Lynch
 - 13.11.1 Lynch Company Information
- 13.11.2 Lynch Electric Inboard Boat Motors Product Portfolios and Specifications
- 13.11.3 Lynch Electric Inboard Boat Motors Sales, Revenue, Price and Gross Margin (2019-2024)
 - 13.11.4 Lynch Main Business Overview
 - 13.11.5 Lynch Latest Developments
- 13.12 Mitek
 - 13.12.1 Mitek Company Information
 - 13.12.2 Mitek Electric Inboard Boat Motors Product Portfolios and Specifications
- 13.12.3 Mitek Electric Inboard Boat Motors Sales, Revenue, Price and Gross Margin (2019-2024)
 - 13.12.4 Mitek Main Business Overview
 - 13.12.5 Mitek Latest Developments
- 13.13 Oceanvolt
 - 13.13.1 Oceanvolt Company Information
 - 13.13.2 Oceanvolt Electric Inboard Boat Motors Product Portfolios and Specifications
- 13.13.3 Oceanvolt Electric Inboard Boat Motors Sales, Revenue, Price and Gross Margin (2019-2024)
 - 13.13.4 Oceanvolt Main Business Overview
 - 13.13.5 Oceanvolt Latest Developments
- 13.14 Piktronik
 - 13.14.1 Piktronik Company Information
 - 13.14.2 Piktronik Electric Inboard Boat Motors Product Portfolios and Specifications
- 13.14.3 Piktronik Electric Inboard Boat Motors Sales, Revenue, Price and Gross
- Margin (2019-2024)
 - 13.14.4 Piktronik Main Business Overview
 - 13.14.5 Piktronik Latest Developments
- 13.15 TEMA



- 13.15.1 TEMA Company Information
- 13.15.2 TEMA Electric Inboard Boat Motors Product Portfolios and Specifications
- 13.15.3 TEMA Electric Inboard Boat Motors Sales, Revenue, Price and Gross Margin (2019-2024)
 - 13.15.4 TEMA Main Business Overview
 - 13.15.5 TEMA Latest Developments
- 13.16 Thoosa
 - 13.16.1 Thoosa Company Information
 - 13.16.2 Thoosa Electric Inboard Boat Motors Product Portfolios and Specifications
- 13.16.3 Thoosa Electric Inboard Boat Motors Sales, Revenue, Price and Gross Margin (2019-2024)
 - 13.16.4 Thoosa Main Business Overview
 - 13.16.5 Thoosa Latest Developments
- 13.17 Torqeedo
 - 13.17.1 Torqeedo Company Information
- 13.17.2 Torqeedo Electric Inboard Boat Motors Product Portfolios and Specifications
- 13.17.3 Torqeedo Electric Inboard Boat Motors Sales, Revenue, Price and Gross Margin (2019-2024)
 - 13.17.4 Torqeedo Main Business Overview
 - 13.17.5 Torqeedo Latest Developments
- 13.18 WaterWorld
 - 13.18.1 WaterWorld Company Information
 - 13.18.2 WaterWorld Electric Inboard Boat Motors Product Portfolios and Specifications
- 13.18.3 WaterWorld Electric Inboard Boat Motors Sales, Revenue, Price and Gross Margin (2019-2024)
 - 13.18.4 WaterWorld Main Business Overview
 - 13.18.5 WaterWorld Latest Developments

14 RESEARCH FINDINGS AND CONCLUSION



List Of Tables

LIST OF TABLES

- Table 1. Electric Inboard Boat Motors Annual Sales CAGR by Geographic Region (2019, 2023 & 2030) & (\$ millions)
- Table 2. Electric Inboard Boat Motors Annual Sales CAGR by Country/Region (2019, 2023 & 2030) & (\$ millions)
- Table 3. Major Players of Air-Cooled
- Table 4. Major Players of Water-Cooled
- Table 5. Global Electric Inboard Boat Motors Sales by Type (2019-2024) & (K Units)
- Table 6. Global Electric Inboard Boat Motors Sales Market Share by Type (2019-2024)
- Table 7. Global Electric Inboard Boat Motors Revenue by Type (2019-2024) & (\$ million)
- Table 8. Global Electric Inboard Boat Motors Revenue Market Share by Type (2019-2024)
- Table 9. Global Electric Inboard Boat Motors Sale Price by Type (2019-2024) & (USD/Unit)
- Table 10. Global Electric Inboard Boat Motors Sales by Application (2019-2024) & (K Units)
- Table 11. Global Electric Inboard Boat Motors Sales Market Share by Application (2019-2024)
- Table 12. Global Electric Inboard Boat Motors Revenue by Application (2019-2024)
- Table 13. Global Electric Inboard Boat Motors Revenue Market Share by Application (2019-2024)
- Table 14. Global Electric Inboard Boat Motors Sale Price by Application (2019-2024) & (USD/Unit)
- Table 15. Global Electric Inboard Boat Motors Sales by Company (2019-2024) & (K Units)
- Table 16. Global Electric Inboard Boat Motors Sales Market Share by Company (2019-2024)
- Table 17. Global Electric Inboard Boat Motors Revenue by Company (2019-2024) (\$ Millions)
- Table 18. Global Electric Inboard Boat Motors Revenue Market Share by Company (2019-2024)
- Table 19. Global Electric Inboard Boat Motors Sale Price by Company (2019-2024) & (USD/Unit)
- Table 20. Key Manufacturers Electric Inboard Boat Motors Producing Area Distribution and Sales Area



- Table 21. Players Electric Inboard Boat Motors Products Offered
- Table 22. Electric Inboard Boat Motors Concentration Ratio (CR3, CR5 and CR10) & (2019-2024)
- Table 23. New Products and Potential Entrants
- Table 24. Mergers & Acquisitions, Expansion
- Table 25. Global Electric Inboard Boat Motors Sales by Geographic Region (2019-2024) & (K Units)
- Table 26. Global Electric Inboard Boat Motors Sales Market Share Geographic Region (2019-2024)
- Table 27. Global Electric Inboard Boat Motors Revenue by Geographic Region (2019-2024) & (\$ millions)
- Table 28. Global Electric Inboard Boat Motors Revenue Market Share by Geographic Region (2019-2024)
- Table 29. Global Electric Inboard Boat Motors Sales by Country/Region (2019-2024) & (K Units)
- Table 30. Global Electric Inboard Boat Motors Sales Market Share by Country/Region (2019-2024)
- Table 31. Global Electric Inboard Boat Motors Revenue by Country/Region (2019-2024) & (\$ millions)
- Table 32. Global Electric Inboard Boat Motors Revenue Market Share by Country/Region (2019-2024)
- Table 33. Americas Electric Inboard Boat Motors Sales by Country (2019-2024) & (K Units)
- Table 34. Americas Electric Inboard Boat Motors Sales Market Share by Country (2019-2024)
- Table 35. Americas Electric Inboard Boat Motors Revenue by Country (2019-2024) & (\$ Millions)
- Table 36. Americas Electric Inboard Boat Motors Revenue Market Share by Country (2019-2024)
- Table 37. Americas Electric Inboard Boat Motors Sales by Type (2019-2024) & (K Units)
- Table 38. Americas Electric Inboard Boat Motors Sales by Application (2019-2024) & (K Units)
- Table 39. APAC Electric Inboard Boat Motors Sales by Region (2019-2024) & (K Units)
- Table 40. APAC Electric Inboard Boat Motors Sales Market Share by Region (2019-2024)
- Table 41. APAC Electric Inboard Boat Motors Revenue by Region (2019-2024) & (\$ Millions)
- Table 42. APAC Electric Inboard Boat Motors Revenue Market Share by Region (2019-2024)



- Table 43. APAC Electric Inboard Boat Motors Sales by Type (2019-2024) & (K Units)
- Table 44. APAC Electric Inboard Boat Motors Sales by Application (2019-2024) & (K Units)
- Table 45. Europe Electric Inboard Boat Motors Sales by Country (2019-2024) & (K Units)
- Table 46. Europe Electric Inboard Boat Motors Sales Market Share by Country (2019-2024)
- Table 47. Europe Electric Inboard Boat Motors Revenue by Country (2019-2024) & (\$ Millions)
- Table 48. Europe Electric Inboard Boat Motors Revenue Market Share by Country (2019-2024)
- Table 49. Europe Electric Inboard Boat Motors Sales by Type (2019-2024) & (K Units)
- Table 50. Europe Electric Inboard Boat Motors Sales by Application (2019-2024) & (K Units)
- Table 51. Middle East & Africa Electric Inboard Boat Motors Sales by Country (2019-2024) & (K Units)
- Table 52. Middle East & Africa Electric Inboard Boat Motors Sales Market Share by Country (2019-2024)
- Table 53. Middle East & Africa Electric Inboard Boat Motors Revenue by Country (2019-2024) & (\$ Millions)
- Table 54. Middle East & Africa Electric Inboard Boat Motors Revenue Market Share by Country (2019-2024)
- Table 55. Middle East & Africa Electric Inboard Boat Motors Sales by Type (2019-2024) & (K Units)
- Table 56. Middle East & Africa Electric Inboard Boat Motors Sales by Application (2019-2024) & (K Units)
- Table 57. Key Market Drivers & Growth Opportunities of Electric Inboard Boat Motors
- Table 58. Key Market Challenges & Risks of Electric Inboard Boat Motors
- Table 59. Key Industry Trends of Electric Inboard Boat Motors
- Table 60. Electric Inboard Boat Motors Raw Material
- Table 61. Key Suppliers of Raw Materials
- Table 62. Electric Inboard Boat Motors Distributors List
- Table 63. Electric Inboard Boat Motors Customer List
- Table 64. Global Electric Inboard Boat Motors Sales Forecast by Region (2025-2030) & (K Units)
- Table 65. Global Electric Inboard Boat Motors Revenue Forecast by Region (2025-2030) & (\$ millions)
- Table 66. Americas Electric Inboard Boat Motors Sales Forecast by Country (2025-2030) & (K Units)



Table 67. Americas Electric Inboard Boat Motors Revenue Forecast by Country (2025-2030) & (\$ millions)

Table 68. APAC Electric Inboard Boat Motors Sales Forecast by Region (2025-2030) & (K Units)

Table 69. APAC Electric Inboard Boat Motors Revenue Forecast by Region (2025-2030) & (\$ millions)

Table 70. Europe Electric Inboard Boat Motors Sales Forecast by Country (2025-2030) & (K Units)

Table 71. Europe Electric Inboard Boat Motors Revenue Forecast by Country (2025-2030) & (\$ millions)

Table 72. Middle East & Africa Electric Inboard Boat Motors Sales Forecast by Country (2025-2030) & (K Units)

Table 73. Middle East & Africa Electric Inboard Boat Motors Revenue Forecast by Country (2025-2030) & (\$ millions)

Table 74. Global Electric Inboard Boat Motors Sales Forecast by Type (2025-2030) & (K Units)

Table 75. Global Electric Inboard Boat Motors Revenue Forecast by Type (2025-2030) & (\$ Millions)

Table 76. Global Electric Inboard Boat Motors Sales Forecast by Application (2025-2030) & (K Units)

Table 77. Global Electric Inboard Boat Motors Revenue Forecast by Application (2025-2030) & (\$ Millions)

Table 78. Bellmarine Basic Information, Electric Inboard Boat Motors Manufacturing Base, Sales Area and Its Competitors

Table 79. Bellmarine Electric Inboard Boat Motors Product Portfolios and Specifications

Table 80. Bellmarine Electric Inboard Boat Motors Sales (K Units), Revenue (\$ Million),

Price (USD/Unit) and Gross Margin (2019-2024)

Table 81. Bellmarine Main Business

Table 82. Bellmarine Latest Developments

Table 83. Combi Basic Information, Electric Inboard Boat Motors Manufacturing Base, Sales Area and Its Competitors

Table 84. Combi Electric Inboard Boat Motors Product Portfolios and Specifications

Table 85. Combi Electric Inboard Boat Motors Sales (K Units), Revenue (\$ Million),

Price (USD/Unit) and Gross Margin (2019-2024)

Table 86. Combi Main Business

Table 87. Combi Latest Developments

Table 88. Elco Basic Information, Electric Inboard Boat Motors Manufacturing Base,

Sales Area and Its Competitors

Table 89. Elco Electric Inboard Boat Motors Product Portfolios and Specifications



Table 90. Elco Electric Inboard Boat Motors Sales (K Units), Revenue (\$ Million), Price (USD/Unit) and Gross Margin (2019-2024)

Table 91. Elco Main Business

Table 92. Elco Latest Developments

Table 93. Electric Yacht Basic Information, Electric Inboard Boat Motors Manufacturing

Base, Sales Area and Its Competitors

Table 94. Electric Yacht Electric Inboard Boat Motors Product Portfolios and Specifications

Table 95. Electric Yacht Electric Inboard Boat Motors Sales (K Units), Revenue (\$

Million), Price (USD/Unit) and Gross Margin (2019-2024)

Table 96. Electric Yacht Main Business

Table 97. Electric Yacht Latest Developments

Table 98. E-Tech Basic Information, Electric Inboard Boat Motors Manufacturing Base,

Sales Area and Its Competitors

Table 99. E-Tech Electric Inboard Boat Motors Product Portfolios and Specifications

Table 100. E-Tech Electric Inboard Boat Motors Sales (K Units), Revenue (\$ Million),

Price (USD/Unit) and Gross Margin (2019-2024)

Table 101. E-Tech Main Business

Table 102. E-Tech Latest Developments

Table 103. Fischer Panda Basic Information, Electric Inboard Boat Motors

Manufacturing Base, Sales Area and Its Competitors

Table 104. Fischer Panda Electric Inboard Boat Motors Product Portfolios and Specifications

Table 105. Fischer Panda Electric Inboard Boat Motors Sales (K Units), Revenue (\$

Million), Price (USD/Unit) and Gross Margin (2019-2024)

Table 106. Fischer Panda Main Business

Table 107. Fischer Panda Latest Developments

Table 108. GreenStar Marine Basic Information, Electric Inboard Boat Motors

Manufacturing Base, Sales Area and Its Competitors

Table 109. GreenStar Marine Electric Inboard Boat Motors Product Portfolios and Specifications

Table 110. GreenStar Marine Electric Inboard Boat Motors Sales (K Units), Revenue (\$

Million), Price (USD/Unit) and Gross Margin (2019-2024)

Table 111. GreenStar Marine Main Business

Table 112. GreenStar Marine Latest Developments

Table 113. Huracan Basic Information, Electric Inboard Boat Motors Manufacturing

Base, Sales Area and Its Competitors

Table 114. Huracan Electric Inboard Boat Motors Product Portfolios and Specifications

Table 115. Huracan Electric Inboard Boat Motors Sales (K Units), Revenue (\$ Million),



Price (USD/Unit) and Gross Margin (2019-2024)

Table 116. Huracan Main Business

Table 117. Huracan Latest Developments

Table 118. Kr?utler Basic Information, Electric Inboard Boat Motors Manufacturing

Base, Sales Area and Its Competitors

Table 119. Kr?utler Electric Inboard Boat Motors Product Portfolios and Specifications

Table 120. Kr?utler Electric Inboard Boat Motors Sales (K Units), Revenue (\$ Million),

Price (USD/Unit) and Gross Margin (2019-2024)

Table 121. Kr?utler Main Business

Table 122. Kr?utler Latest Developments

Table 123. LGM Basic Information, Electric Inboard Boat Motors Manufacturing Base,

Sales Area and Its Competitors

Table 124. LGM Electric Inboard Boat Motors Product Portfolios and Specifications

Table 125. LGM Electric Inboard Boat Motors Sales (K Units), Revenue (\$ Million),

Price (USD/Unit) and Gross Margin (2019-2024)

Table 126. LGM Main Business

Table 127. LGM Latest Developments

Table 128. Lynch Basic Information, Electric Inboard Boat Motors Manufacturing Base,

Sales Area and Its Competitors

Table 129. Lynch Electric Inboard Boat Motors Product Portfolios and Specifications

Table 130. Lynch Electric Inboard Boat Motors Sales (K Units), Revenue (\$ Million),

Price (USD/Unit) and Gross Margin (2019-2024)

Table 131. Lynch Main Business

Table 132. Lynch Latest Developments

Table 133. Mitek Basic Information, Electric Inboard Boat Motors Manufacturing Base,

Sales Area and Its Competitors

Table 134. Mitek Electric Inboard Boat Motors Product Portfolios and Specifications

Table 135. Mitek Electric Inboard Boat Motors Sales (K Units), Revenue (\$ Million),

Price (USD/Unit) and Gross Margin (2019-2024)

Table 136. Mitek Main Business

Table 137. Mitek Latest Developments

Table 138. Oceanvolt Basic Information, Electric Inboard Boat Motors Manufacturing

Base, Sales Area and Its Competitors

Table 139. Oceanvolt Electric Inboard Boat Motors Product Portfolios and Specifications

Table 140. Oceanvolt Electric Inboard Boat Motors Sales (K Units), Revenue (\$ Million),

Price (USD/Unit) and Gross Margin (2019-2024)

Table 141. Oceanvolt Main Business

Table 142. Oceanvolt Latest Developments

Table 143. Piktronik Basic Information, Electric Inboard Boat Motors Manufacturing



Base, Sales Area and Its Competitors

Table 144. Piktronik Electric Inboard Boat Motors Product Portfolios and Specifications

Table 145. Piktronik Electric Inboard Boat Motors Sales (K Units), Revenue (\$ Million),

Price (USD/Unit) and Gross Margin (2019-2024)

Table 146. Piktronik Main Business

Table 147. Piktronik Latest Developments

Table 148. TEMA Basic Information, Electric Inboard Boat Motors Manufacturing Base,

Sales Area and Its Competitors

Table 149. TEMA Electric Inboard Boat Motors Product Portfolios and Specifications

Table 150. TEMA Electric Inboard Boat Motors Sales (K Units), Revenue (\$ Million),

Price (USD/Unit) and Gross Margin (2019-2024)

Table 151. TEMA Main Business

Table 152. TEMA Latest Developments

Table 153. Thoosa Basic Information, Electric Inboard Boat Motors Manufacturing Base,

Sales Area and Its Competitors

Table 154. Thoosa Electric Inboard Boat Motors Product Portfolios and Specifications

Table 155. Thoosa Electric Inboard Boat Motors Sales (K Units), Revenue (\$ Million),

Price (USD/Unit) and Gross Margin (2019-2024)

Table 156. Thoosa Main Business

Table 157. Thoosa Latest Developments

Table 158. Torqeedo Basic Information, Electric Inboard Boat Motors Manufacturing

Base, Sales Area and Its Competitors

Table 159. Torqeedo Electric Inboard Boat Motors Product Portfolios and Specifications

Table 160. Torqeedo Electric Inboard Boat Motors Sales (K Units), Revenue (\$ Million),

Price (USD/Unit) and Gross Margin (2019-2024)

Table 161. Torqeedo Main Business

Table 162. Torqeedo Latest Developments

Table 163. WaterWorld Basic Information, Electric Inboard Boat Motors Manufacturing

Base, Sales Area and Its Competitors

Table 164. WaterWorld Electric Inboard Boat Motors Product Portfolios and

Specifications

Table 165. WaterWorld Electric Inboard Boat Motors Sales (K Units), Revenue (\$

Million), Price (USD/Unit) and Gross Margin (2019-2024)

Table 166. WaterWorld Main Business

Table 167. WaterWorld Latest Developments



List Of Figures

LIST OF FIGURES

- Figure 1. Picture of Electric Inboard Boat Motors
- Figure 2. Electric Inboard Boat Motors Report Years Considered
- Figure 3. Research Objectives
- Figure 4. Research Methodology
- Figure 5. Research Process and Data Source
- Figure 6. Global Electric Inboard Boat Motors Sales Growth Rate 2019-2030 (K Units)
- Figure 7. Global Electric Inboard Boat Motors Revenue Growth Rate 2019-2030 (\$ Millions)
- Figure 8. Electric Inboard Boat Motors Sales by Region (2019, 2023 & 2030) & (\$ Millions)
- Figure 9. Product Picture of Air-Cooled
- Figure 10. Product Picture of Water-Cooled
- Figure 11. Global Electric Inboard Boat Motors Sales Market Share by Type in 2023
- Figure 12. Global Electric Inboard Boat Motors Revenue Market Share by Type (2019-2024)
- Figure 13. Electric Inboard Boat Motors Consumed in Commercial
- Figure 14. Global Electric Inboard Boat Motors Market: Commercial (2019-2024) & (K Units)
- Figure 15. Electric Inboard Boat Motors Consumed in Civil
- Figure 16. Global Electric Inboard Boat Motors Market: Civil (2019-2024) & (K Units)
- Figure 17. Global Electric Inboard Boat Motors Sales Market Share by Application (2023)
- Figure 18. Global Electric Inboard Boat Motors Revenue Market Share by Application in 2023
- Figure 19. Electric Inboard Boat Motors Sales Market by Company in 2023 (K Units)
- Figure 20. Global Electric Inboard Boat Motors Sales Market Share by Company in 2023
- Figure 21. Electric Inboard Boat Motors Revenue Market by Company in 2023 (\$ Million)
- Figure 22. Global Electric Inboard Boat Motors Revenue Market Share by Company in 2023
- Figure 23. Global Electric Inboard Boat Motors Sales Market Share by Geographic Region (2019-2024)
- Figure 24. Global Electric Inboard Boat Motors Revenue Market Share by Geographic Region in 2023



- Figure 25. Americas Electric Inboard Boat Motors Sales 2019-2024 (K Units)
- Figure 26. Americas Electric Inboard Boat Motors Revenue 2019-2024 (\$ Millions)
- Figure 27. APAC Electric Inboard Boat Motors Sales 2019-2024 (K Units)
- Figure 28. APAC Electric Inboard Boat Motors Revenue 2019-2024 (\$ Millions)
- Figure 29. Europe Electric Inboard Boat Motors Sales 2019-2024 (K Units)
- Figure 30. Europe Electric Inboard Boat Motors Revenue 2019-2024 (\$ Millions)
- Figure 31. Middle East & Africa Electric Inboard Boat Motors Sales 2019-2024 (K Units)
- Figure 32. Middle East & Africa Electric Inboard Boat Motors Revenue 2019-2024 (\$ Millions)
- Figure 33. Americas Electric Inboard Boat Motors Sales Market Share by Country in 2023
- Figure 34. Americas Electric Inboard Boat Motors Revenue Market Share by Country in 2023
- Figure 35. Americas Electric Inboard Boat Motors Sales Market Share by Type (2019-2024)
- Figure 36. Americas Electric Inboard Boat Motors Sales Market Share by Application (2019-2024)
- Figure 37. United States Electric Inboard Boat Motors Revenue Growth 2019-2024 (\$ Millions)
- Figure 38. Canada Electric Inboard Boat Motors Revenue Growth 2019-2024 (\$ Millions)
- Figure 39. Mexico Electric Inboard Boat Motors Revenue Growth 2019-2024 (\$ Millions)
- Figure 40. Brazil Electric Inboard Boat Motors Revenue Growth 2019-2024 (\$ Millions)
- Figure 41. APAC Electric Inboard Boat Motors Sales Market Share by Region in 2023
- Figure 42. APAC Electric Inboard Boat Motors Revenue Market Share by Regions in 2023
- Figure 43. APAC Electric Inboard Boat Motors Sales Market Share by Type (2019-2024)
- Figure 44. APAC Electric Inboard Boat Motors Sales Market Share by Application (2019-2024)
- Figure 45. China Electric Inboard Boat Motors Revenue Growth 2019-2024 (\$ Millions)
- Figure 46. Japan Electric Inboard Boat Motors Revenue Growth 2019-2024 (\$ Millions)
- Figure 47. South Korea Electric Inboard Boat Motors Revenue Growth 2019-2024 (\$ Millions)
- Figure 48. Southeast Asia Electric Inboard Boat Motors Revenue Growth 2019-2024 (\$ Millions)
- Figure 49. India Electric Inboard Boat Motors Revenue Growth 2019-2024 (\$ Millions)
- Figure 50. Australia Electric Inboard Boat Motors Revenue Growth 2019-2024 (\$ Millions)



- Figure 51. China Taiwan Electric Inboard Boat Motors Revenue Growth 2019-2024 (\$ Millions)
- Figure 52. Europe Electric Inboard Boat Motors Sales Market Share by Country in 2023
- Figure 53. Europe Electric Inboard Boat Motors Revenue Market Share by Country in 2023
- Figure 54. Europe Electric Inboard Boat Motors Sales Market Share by Type (2019-2024)
- Figure 55. Europe Electric Inboard Boat Motors Sales Market Share by Application (2019-2024)
- Figure 56. Germany Electric Inboard Boat Motors Revenue Growth 2019-2024 (\$ Millions)
- Figure 57. France Electric Inboard Boat Motors Revenue Growth 2019-2024 (\$ Millions)
- Figure 58. UK Electric Inboard Boat Motors Revenue Growth 2019-2024 (\$ Millions)
- Figure 59. Italy Electric Inboard Boat Motors Revenue Growth 2019-2024 (\$ Millions)
- Figure 60. Russia Electric Inboard Boat Motors Revenue Growth 2019-2024 (\$ Millions)
- Figure 61. Middle East & Africa Electric Inboard Boat Motors Sales Market Share by Country in 2023
- Figure 62. Middle East & Africa Electric Inboard Boat Motors Revenue Market Share by Country in 2023
- Figure 63. Middle East & Africa Electric Inboard Boat Motors Sales Market Share by Type (2019-2024)
- Figure 64. Middle East & Africa Electric Inboard Boat Motors Sales Market Share by Application (2019-2024)
- Figure 65. Egypt Electric Inboard Boat Motors Revenue Growth 2019-2024 (\$ Millions)
- Figure 66. South Africa Electric Inboard Boat Motors Revenue Growth 2019-2024 (\$ Millions)
- Figure 67. Israel Electric Inboard Boat Motors Revenue Growth 2019-2024 (\$ Millions)
- Figure 68. Turkey Electric Inboard Boat Motors Revenue Growth 2019-2024 (\$ Millions)
- Figure 69. GCC Country Electric Inboard Boat Motors Revenue Growth 2019-2024 (\$ Millions)
- Figure 70. Manufacturing Cost Structure Analysis of Electric Inboard Boat Motors in 2023
- Figure 71. Manufacturing Process Analysis of Electric Inboard Boat Motors
- Figure 72. Industry Chain Structure of Electric Inboard Boat Motors
- Figure 73. Channels of Distribution
- Figure 74. Global Electric Inboard Boat Motors Sales Market Forecast by Region (2025-2030)
- Figure 75. Global Electric Inboard Boat Motors Revenue Market Share Forecast by Region (2025-2030)



Figure 76. Global Electric Inboard Boat Motors Sales Market Share Forecast by Type (2025-2030)

Figure 77. Global Electric Inboard Boat Motors Revenue Market Share Forecast by Type (2025-2030)

Figure 78. Global Electric Inboard Boat Motors Sales Market Share Forecast by Application (2025-2030)

Figure 79. Global Electric Inboard Boat Motors Revenue Market Share Forecast by Application (2025-2030)



I would like to order

Product name: Global Electric Inboard Boat Motors Market Growth 2024-2030

Product link: https://marketpublishers.com/r/G1079852B669EN.html

Price: US\$ 3,660.00 (Single User License / Electronic Delivery)

If you want to order Corporate License or Hard Copy, please, contact our Customer

Service:

info@marketpublishers.com

Payment

First name: Last name:

To pay by Credit Card (Visa, MasterCard, American Express, PayPal), please, click button on product page https://marketpublishers.com/r/G1079852B669EN.html

To pay by Wire Transfer, please, fill in your contact details in the form below:

Email:	
Company:	
Address:	
City:	
Zip code:	
Country:	
Tel:	
Fax:	
Your message:	
	**All fields are required
	Custumer signature

To place an order via fax simply print this form, fill in the information below and fax the completed form to +44 20 7900 3970

& Conditions at https://marketpublishers.com/docs/terms.html

Please, note that by ordering from marketpublishers.com you are agreeing to our Terms