

## Global Electric Hand Drill Market Growth 2022-2028

https://marketpublishers.com/r/G0C3910B803EN.html

Date: January 2022

Pages: 101

Price: US\$ 3,660.00 (Single User License)

ID: G0C3910B803EN

## **Abstracts**

The report requires updating with new data and is sent in 48 hours after order is placed.

As the global economy mends, the 2021 growth of Electric Hand Drill will have significant change from previous year. According to our (LP Information) latest study, the global Electric Hand Drill market size is USD million in 2022 from USD million in 2021, with a change of % between 2021 and 2022. The global Electric Hand Drill market size will reach USD million in 2028, growing at a CAGR of % over the analysis period.

The United States Electric Hand Drill market is expected at value of US\$ million in 2021 and grow at approximately % CAGR during review period. China constitutes a % market for the global Electric Hand Drill market, reaching US\$ million by the year 2028. As for the Europe Electric Hand Drill landscape, Germany is projected to reach US\$ million by 2028 trailing a CAGR of % over the forecast period. In APAC, the growth rates of other notable markets (Japan and South Korea) are projected to be at % and % respectively for the next 5-year period.

Global main Electric Hand Drill players cover Black & Decker, Bosch, Craftsman, and DEWALT, etc. In terms of revenue, the global largest two companies occupy a share nearly % in 2021.

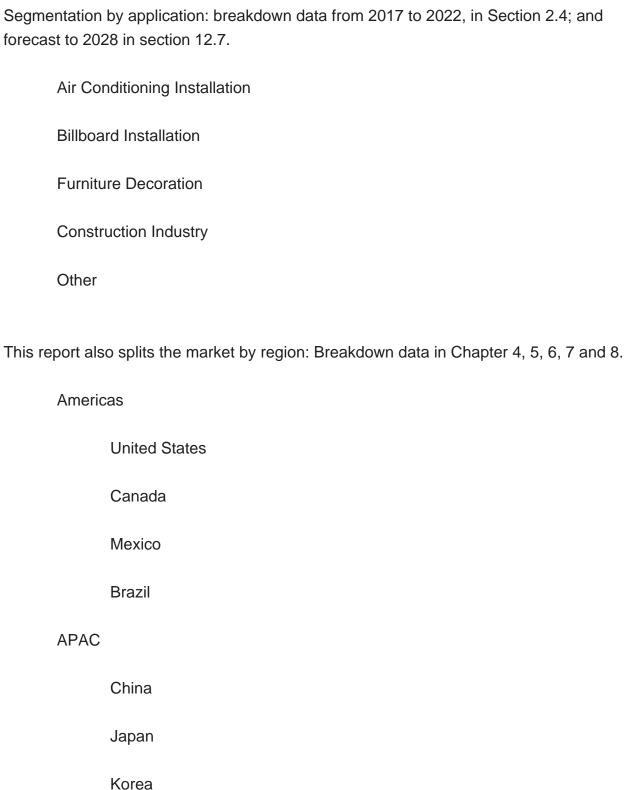
This report presents a comprehensive overview, market shares, and growth opportunities of Electric Hand Drill market by product type, application, key manufacturers and key regions and countries.

Segmentation by type: breakdown data from 2017 to 2022, in Section 2.3; and forecast to 2028 in section 12.6

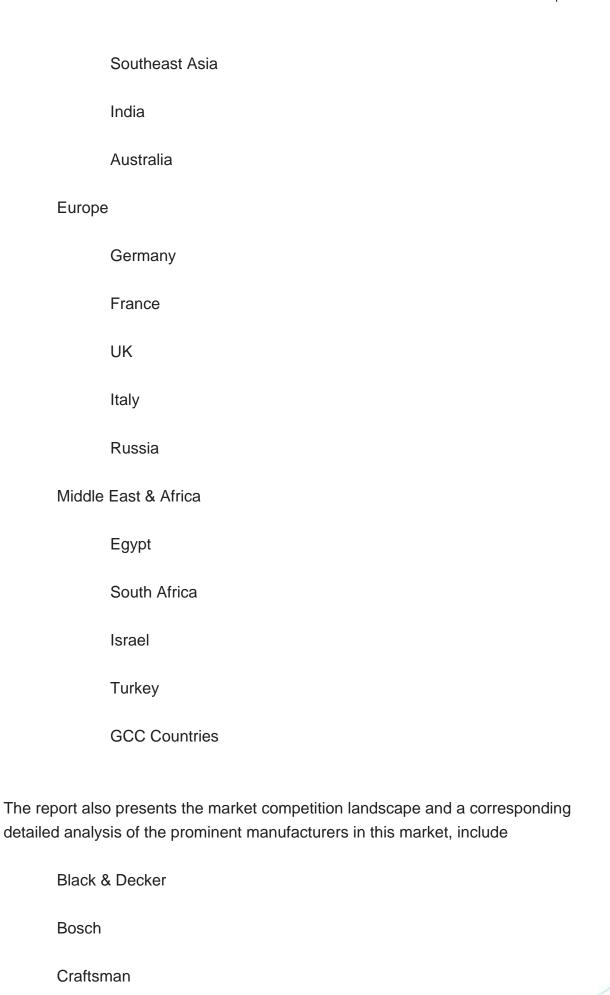


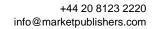
Cable Type	Electric	Hand	Drill
------------	----------	------	-------

Wireless Type Electric Hand Drill











DEWALT
Hilti
Hitachi
Makita
Metabo
Milwaukee
Panasonic
PORTER-CABLE
RIDGID
RYOBI
SKIL



## **Contents**

#### 1 SCOPE OF THE REPORT

- 1.1 Market Introduction
- 1.2 Years Considered
- 1.3 Research Objectives
- 1.4 Market Research Methodology
- 1.5 Research Process and Data Source
- 1.6 Economic Indicators
- 1.7 Currency Considered

#### **2 EXECUTIVE SUMMARY**

- 2.1 World Market Overview
  - 2.1.1 Global Electric Hand Drill Annual Sales 2017-2028
- 2.1.2 World Current & Future Analysis for Electric Hand Drill by Geographic Region, 2017, 2022 & 2028
- 2.1.3 World Current & Future Analysis for Electric Hand Drill by Country/Region, 2017, 2022 & 2028
- 2.2 Electric Hand Drill Segment by Type
  - 2.2.1 Cable Type Electric Hand Drill
  - 2.2.2 Wireless Type Electric Hand Drill
- 2.3 Electric Hand Drill Sales by Type
  - 2.3.1 Global Electric Hand Drill Sales Market Share by Type (2017-2022)
  - 2.3.2 Global Electric Hand Drill Revenue and Market Share by Type (2017-2022)
  - 2.3.3 Global Electric Hand Drill Sale Price by Type (2017-2022)
- 2.4 Electric Hand Drill Segment by Application
  - 2.4.1 Air Conditioning Installation
  - 2.4.2 Billboard Installation
  - 2.4.3 Furniture Decoration
  - 2.4.4 Construction Industry
  - 2.4.5 Other
- 2.5 Electric Hand Drill Sales by Application
  - 2.5.1 Global Electric Hand Drill Sale Market Share by Application (2017-2022)
  - 2.5.2 Global Electric Hand Drill Revenue and Market Share by Application (2017-2022)
  - 2.5.3 Global Electric Hand Drill Sale Price by Application (2017-2022)

## 3 GLOBAL ELECTRIC HAND DRILL BY COMPANY



- 3.1 Global Electric Hand Drill Breakdown Data by Company
  - 3.1.1 Global Electric Hand Drill Annual Sales by Company (2020-2022)
  - 3.1.2 Global Electric Hand Drill Sales Market Share by Company (2020-2022)
- 3.2 Global Electric Hand Drill Annual Revenue by Company (2020-2022)
  - 3.2.1 Global Electric Hand Drill Revenue by Company (2020-2022)
  - 3.2.2 Global Electric Hand Drill Revenue Market Share by Company (2020-2022)
- 3.3 Global Electric Hand Drill Sale Price by Company
- 3.4 Key Manufacturers Electric Hand Drill Producing Area Distribution, Sales Area, Product Type
  - 3.4.1 Key Manufacturers Electric Hand Drill Product Location Distribution
  - 3.4.2 Players Electric Hand Drill Products Offered
- 3.5 Market Concentration Rate Analysis
  - 3.5.1 Competition Landscape Analysis
  - 3.5.2 Concentration Ratio (CR3, CR5 and CR10) & (2020-2022)
- 3.6 New Products and Potential Entrants
- 3.7 Mergers & Acquisitions, Expansion

# 4 WORLD HISTORIC REVIEW FOR ELECTRIC HAND DRILL BY GEOGRAPHIC REGION

- 4.1 World Historic Electric Hand Drill Market Size by Geographic Region (2017-2022)
  - 4.1.1 Global Electric Hand Drill Annual Sales by Geographic Region (2017-2022)
- 4.1.2 Global Electric Hand Drill Annual Revenue by Geographic Region
- 4.2 World Historic Electric Hand Drill Market Size by Country/Region (2017-2022)
  - 4.2.1 Global Electric Hand Drill Annual Sales by Country/Region (2017-2022)
  - 4.2.2 Global Electric Hand Drill Annual Revenue by Country/Region
- 4.3 Americas Electric Hand Drill Sales Growth
- 4.4 APAC Electric Hand Drill Sales Growth
- 4.5 Europe Electric Hand Drill Sales Growth
- 4.6 Middle East & Africa Electric Hand Drill Sales Growth

#### **5 AMERICAS**

- 5.1 Americas Electric Hand Drill Sales by Country
  - 5.1.1 Americas Electric Hand Drill Sales by Country (2017-2022)
  - 5.1.2 Americas Electric Hand Drill Revenue by Country (2017-2022)
- 5.2 Americas Electric Hand Drill Sales by Type
- 5.3 Americas Electric Hand Drill Sales by Application



- 5.4 United States
- 5.5 Canada
- 5.6 Mexico
- 5.7 Brazil

#### 6 APAC

- 6.1 APAC Electric Hand Drill Sales by Region
  - 6.1.1 APAC Electric Hand Drill Sales by Region (2017-2022)
  - 6.1.2 APAC Electric Hand Drill Revenue by Region (2017-2022)
- 6.2 APAC Electric Hand Drill Sales by Type
- 6.3 APAC Electric Hand Drill Sales by Application
- 6.4 China
- 6.5 Japan
- 6.6 South Korea
- 6.7 Southeast Asia
- 6.8 India
- 6.9 Australia
- 6.10 China Taiwan

#### **7 EUROPE**

- 7.1 Europe Electric Hand Drill by Country
  - 7.1.1 Europe Electric Hand Drill Sales by Country (2017-2022)
  - 7.1.2 Europe Electric Hand Drill Revenue by Country (2017-2022)
- 7.2 Europe Electric Hand Drill Sales by Type
- 7.3 Europe Electric Hand Drill Sales by Application
- 7.4 Germany
- 7.5 France
- 7.6 UK
- 7.7 Italy
- 7.8 Russia

#### **8 MIDDLE EAST & AFRICA**

- 8.1 Middle East & Africa Electric Hand Drill by Country
  - 8.1.1 Middle East & Africa Electric Hand Drill Sales by Country (2017-2022)
  - 8.1.2 Middle East & Africa Electric Hand Drill Revenue by Country (2017-2022)
- 8.2 Middle East & Africa Electric Hand Drill Sales by Type



- 8.3 Middle East & Africa Electric Hand Drill Sales by Application
- 8.4 Egypt
- 8.5 South Africa
- 8.6 Israel
- 8.7 Turkey
- 8.8 GCC Countries

## 9 MARKET DRIVERS, CHALLENGES AND TRENDS

- 9.1 Market Drivers & Growth Opportunities
- 9.2 Market Challenges & Risks
- 9.3 Industry Trends

#### 10 MANUFACTURING COST STRUCTURE ANALYSIS

- 10.1 Raw Material and Suppliers
- 10.2 Manufacturing Cost Structure Analysis of Electric Hand Drill
- 10.3 Manufacturing Process Analysis of Electric Hand Drill
- 10.4 Industry Chain Structure of Electric Hand Drill

### 11 MARKETING, DISTRIBUTORS AND CUSTOMER

- 11.1 Sales Channel
  - 11.1.1 Direct Channels
  - 11.1.2 Indirect Channels
- 11.2 Electric Hand Drill Distributors
- 11.3 Electric Hand Drill Customer

# 12 WORLD FORECAST REVIEW FOR ELECTRIC HAND DRILL BY GEOGRAPHIC REGION

- 12.1 Global Electric Hand Drill Market Size Forecast by Region
  - 12.1.1 Global Electric Hand Drill Forecast by Region (2023-2028)
  - 12.1.2 Global Electric Hand Drill Annual Revenue Forecast by Region (2023-2028)
- 12.2 Americas Forecast by Country
- 12.3 APAC Forecast by Region
- 12.4 Europe Forecast by Country
- 12.5 Middle East & Africa Forecast by Country
- 12.6 Global Electric Hand Drill Forecast by Type



## 12.7 Global Electric Hand Drill Forecast by Application

#### 13 KEY PLAYERS ANALYSIS

1	2	1	R	lack	Ω.	$D_{\alpha}$	CL.	_r
1	.5	- 1	В	IACK	$\sim$	1 )(-	!( :K	eг

- 13.1.1 Black & Decker Company Information
- 13.1.2 Black & Decker Electric Hand Drill Product Offered
- 13.1.3 Black & Decker Electric Hand Drill Sales, Revenue, Price and Gross Margin (2020-2022)
  - 13.1.4 Black & Decker Main Business Overview
  - 13.1.5 Black & Decker Latest Developments

#### 13.2 Bosch

- 13.2.1 Bosch Company Information
- 13.2.2 Bosch Electric Hand Drill Product Offered
- 13.2.3 Bosch Electric Hand Drill Sales, Revenue, Price and Gross Margin (2020-2022)
- 13.2.4 Bosch Main Business Overview
- 13.2.5 Bosch Latest Developments
- 13.3 Craftsman
  - 13.3.1 Craftsman Company Information
  - 13.3.2 Craftsman Electric Hand Drill Product Offered
- 13.3.3 Craftsman Electric Hand Drill Sales, Revenue, Price and Gross Margin (2020-2022)
  - 13.3.4 Craftsman Main Business Overview
  - 13.3.5 Craftsman Latest Developments

#### **13.4 DEWALT**

- 13.4.1 DEWALT Company Information
- 13.4.2 DEWALT Electric Hand Drill Product Offered
- 13.4.3 DEWALT Electric Hand Drill Sales, Revenue, Price and Gross Margin (2020-2022)
  - 13.4.4 DEWALT Main Business Overview
  - 13.4.5 DEWALT Latest Developments

#### 13.5 Hilti

- 13.5.1 Hilti Company Information
- 13.5.2 Hilti Electric Hand Drill Product Offered
- 13.5.3 Hilti Electric Hand Drill Sales, Revenue, Price and Gross Margin (2020-2022)
- 13.5.4 Hilti Main Business Overview
- 13.5.5 Hilti Latest Developments
- 13.6 Hitachi
- 13.6.1 Hitachi Company Information



- 13.6.2 Hitachi Electric Hand Drill Product Offered
- 13.6.3 Hitachi Electric Hand Drill Sales, Revenue, Price and Gross Margin

#### (2020-2022)

- 13.6.4 Hitachi Main Business Overview
- 13.6.5 Hitachi Latest Developments
- 13.7 Makita
  - 13.7.1 Makita Company Information
  - 13.7.2 Makita Electric Hand Drill Product Offered
  - 13.7.3 Makita Electric Hand Drill Sales, Revenue, Price and Gross Margin (2020-2022)
  - 13.7.4 Makita Main Business Overview
  - 13.7.5 Makita Latest Developments
- 13.8 Metabo
- 13.8.1 Metabo Company Information
- 13.8.2 Metabo Electric Hand Drill Product Offered
- 13.8.3 Metabo Electric Hand Drill Sales, Revenue, Price and Gross Margin (2020-2022)
  - 13.8.4 Metabo Main Business Overview
  - 13.8.5 Metabo Latest Developments
- 13.9 Milwaukee
  - 13.9.1 Milwaukee Company Information
  - 13.9.2 Milwaukee Electric Hand Drill Product Offered
- 13.9.3 Milwaukee Electric Hand Drill Sales, Revenue, Price and Gross Margin (2020-2022)
  - 13.9.4 Milwaukee Main Business Overview
  - 13.9.5 Milwaukee Latest Developments
- 13.10 Panasonic
  - 13.10.1 Panasonic Company Information
  - 13.10.2 Panasonic Electric Hand Drill Product Offered
- 13.10.3 Panasonic Electric Hand Drill Sales, Revenue, Price and Gross Margin (2020-2022)
  - 13.10.4 Panasonic Main Business Overview
  - 13.10.5 Panasonic Latest Developments
- 13.11 PORTER-CABLE
  - 13.11.1 PORTER-CABLE Company Information
  - 13.11.2 PORTER-CABLE Electric Hand Drill Product Offered
- 13.11.3 PORTER-CABLE Electric Hand Drill Sales, Revenue, Price and Gross Margin (2020-2022)
  - 13.11.4 PORTER-CABLE Main Business Overview
  - 13.11.5 PORTER-CABLE Latest Developments



#### **13.12 RIDGID**

- 13.12.1 RIDGID Company Information
- 13.12.2 RIDGID Electric Hand Drill Product Offered
- 13.12.3 RIDGID Electric Hand Drill Sales, Revenue, Price and Gross Margin (2020-2022)
  - 13.12.4 RIDGID Main Business Overview
  - 13.12.5 RIDGID Latest Developments

#### 13.13 RYOBI

- 13.13.1 RYOBI Company Information
- 13.13.2 RYOBI Electric Hand Drill Product Offered
- 13.13.3 RYOBI Electric Hand Drill Sales, Revenue, Price and Gross Margin (2020-2022)
  - 13.13.4 RYOBI Main Business Overview
- 13.13.5 RYOBI Latest Developments

#### 13.14 SKIL

- 13.14.1 SKIL Company Information
- 13.14.2 SKIL Electric Hand Drill Product Offered
- 13.14.3 SKIL Electric Hand Drill Sales, Revenue, Price and Gross Margin (2020-2022)
- 13.14.4 SKIL Main Business Overview
- 13.14.5 SKIL Latest Developments

#### 14 RESEARCH FINDINGS AND CONCLUSION



## **List Of Tables**

#### LIST OF TABLES

- Table 1. Electric Hand Drill Annual Sales CAGR by Geographic Region (2017, 2022 &
- 2028) & (\$ millions)
- Table 2. Electric Hand Drill Annual Sales CAGR by Country/Region (2017, 2022 &
- 2028) & (\$ millions)
- Table 3. Major Players of Cable Type Electric Hand Drill
- Table 4. Major Players of Wireless Type Electric Hand Drill
- Table 5. Global Electric Hand Drill Sales by Type (2017-2022) & (K Units)
- Table 6. Global Electric Hand Drill Sales Market Share by Type (2017-2022)
- Table 7. Global Electric Hand Drill Revenue by Type (2017-2022) & (\$ million)
- Table 8. Global Electric Hand Drill Revenue Market Share by Type (2017-2022)
- Table 9. Global Electric Hand Drill Sale Price by Type (2017-2022) & (USD/Unit)
- Table 10. Global Electric Hand Drill Sales by Application (2017-2022) & (K Units)
- Table 11. Global Electric Hand Drill Sales Market Share by Application (2017-2022)
- Table 12. Global Electric Hand Drill Revenue by Application (2017-2022)
- Table 13. Global Electric Hand Drill Revenue Market Share by Application (2017-2022)
- Table 14. Global Electric Hand Drill Sale Price by Application (2017-2022) & (USD/Unit)
- Table 15. Global Electric Hand Drill Sales by Company (2020-2022) & (K Units)
- Table 16. Global Electric Hand Drill Sales Market Share by Company (2020-2022)
- Table 17. Global Electric Hand Drill Revenue by Company (2020-2022) (\$ Millions)
- Table 18. Global Electric Hand Drill Revenue Market Share by Company (2020-2022)
- Table 19. Global Electric Hand Drill Sale Price by Company (2020-2022) & (USD/Unit)
- Table 20. Key Manufacturers Electric Hand Drill Producing Area Distribution and Sales Area
- Table 21. Players Electric Hand Drill Products Offered
- Table 22. Electric Hand Drill Concentration Ratio (CR3, CR5 and CR10) & (2020-2022)
- Table 23. New Products and Potential Entrants
- Table 24. Mergers & Acquisitions, Expansion
- Table 25. Global Electric Hand Drill Sales by Geographic Region (2017-2022) & (K Units)
- Table 26. Global Electric Hand Drill Sales Market Share Geographic Region (2017-2022)
- Table 27. Global Electric Hand Drill Revenue by Geographic Region (2017-2022) & (\$ millions)
- Table 28. Global Electric Hand Drill Revenue Market Share by Geographic Region (2017-2022)



- Table 29. Global Electric Hand Drill Sales by Country/Region (2017-2022) & (K Units)
- Table 30. Global Electric Hand Drill Sales Market Share by Country/Region (2017-2022)
- Table 31. Global Electric Hand Drill Revenue by Country/Region (2017-2022) & (\$ millions)
- Table 32. Global Electric Hand Drill Revenue Market Share by Country/Region (2017-2022)
- Table 33. Americas Electric Hand Drill Sales by Country (2017-2022) & (K Units)
- Table 34. Americas Electric Hand Drill Sales Market Share by Country (2017-2022)
- Table 35. Americas Electric Hand Drill Revenue by Country (2017-2022) & (\$ Millions)
- Table 36. Americas Electric Hand Drill Revenue Market Share by Country (2017-2022)
- Table 37. Americas Electric Hand Drill Sales by Type (2017-2022) & (K Units)
- Table 38. Americas Electric Hand Drill Sales Market Share by Type (2017-2022)
- Table 39. Americas Electric Hand Drill Sales by Application (2017-2022) & (K Units)
- Table 40. Americas Electric Hand Drill Sales Market Share by Application (2017-2022)
- Table 41. APAC Electric Hand Drill Sales by Region (2017-2022) & (K Units)
- Table 42. APAC Electric Hand Drill Sales Market Share by Region (2017-2022)
- Table 43. APAC Electric Hand Drill Revenue by Region (2017-2022) & (\$ Millions)
- Table 44. APAC Electric Hand Drill Revenue Market Share by Region (2017-2022)
- Table 45. APAC Electric Hand Drill Sales by Type (2017-2022) & (K Units)
- Table 46. APAC Electric Hand Drill Sales Market Share by Type (2017-2022)
- Table 47. APAC Electric Hand Drill Sales by Application (2017-2022) & (K Units)
- Table 48. APAC Electric Hand Drill Sales Market Share by Application (2017-2022)
- Table 49. Europe Electric Hand Drill Sales by Country (2017-2022) & (K Units)
- Table 50. Europe Electric Hand Drill Sales Market Share by Country (2017-2022)
- Table 51. Europe Electric Hand Drill Revenue by Country (2017-2022) & (\$ Millions)
- Table 52. Europe Electric Hand Drill Revenue Market Share by Country (2017-2022)
- Table 53. Europe Electric Hand Drill Sales by Type (2017-2022) & (K Units)
- Table 54. Europe Electric Hand Drill Sales Market Share by Type (2017-2022)
- Table 55. Europe Electric Hand Drill Sales by Application (2017-2022) & (K Units)
- Table 56. Europe Electric Hand Drill Sales Market Share by Application (2017-2022)
- Table 57. Middle East & Africa Electric Hand Drill Sales by Country (2017-2022) & (K Units)
- Table 58. Middle East & Africa Electric Hand Drill Sales Market Share by Country (2017-2022)
- Table 59. Middle East & Africa Electric Hand Drill Revenue by Country (2017-2022) & (\$ Millions)
- Table 60. Middle East & Africa Electric Hand Drill Revenue Market Share by Country (2017-2022)
- Table 61. Middle East & Africa Electric Hand Drill Sales by Type (2017-2022) & (K



## Units)

- Table 62. Middle East & Africa Electric Hand Drill Sales Market Share by Type (2017-2022)
- Table 63. Middle East & Africa Electric Hand Drill Sales by Application (2017-2022) & (K Units)
- Table 64. Middle East & Africa Electric Hand Drill Sales Market Share by Application (2017-2022)
- Table 65. Key Market Drivers & Growth Opportunities of Electric Hand Drill
- Table 66. Key Market Challenges & Risks of Electric Hand Drill
- Table 67. Key Industry Trends of Electric Hand Drill
- Table 68. Electric Hand Drill Raw Material
- Table 69. Key Suppliers of Raw Materials
- Table 70. Electric Hand Drill Distributors List
- Table 71. Electric Hand Drill Customer List
- Table 72. Global Electric Hand Drill Sales Forecast by Region (2023-2028) & (K Units)
- Table 73. Global Electric Hand Drill Sales Market Forecast by Region
- Table 74. Global Electric Hand Drill Revenue Forecast by Region (2023-2028) & (\$ millions)
- Table 75. Global Electric Hand Drill Revenue Market Share Forecast by Region (2023-2028)
- Table 76. Americas Electric Hand Drill Sales Forecast by Country (2023-2028) & (K Units)
- Table 77. Americas Electric Hand Drill Revenue Forecast by Country (2023-2028) & (\$ millions)
- Table 78. APAC Electric Hand Drill Sales Forecast by Region (2023-2028) & (K Units)
- Table 79. APAC Electric Hand Drill Revenue Forecast by Region (2023-2028) & (\$ millions)
- Table 80. Europe Electric Hand Drill Sales Forecast by Country (2023-2028) & (K Units)
- Table 81. Europe Electric Hand Drill Revenue Forecast by Country (2023-2028) & (\$ millions)
- Table 82. Middle East & Africa Electric Hand Drill Sales Forecast by Country (2023-2028) & (K Units)
- Table 83. Middle East & Africa Electric Hand Drill Revenue Forecast by Country (2023-2028) & (\$ millions)
- Table 84. Global Electric Hand Drill Sales Forecast by Type (2023-2028) & (K Units)
- Table 85. Global Electric Hand Drill Sales Market Share Forecast by Type (2023-2028)
- Table 86. Global Electric Hand Drill Revenue Forecast by Type (2023-2028) & (\$ Millions)
- Table 87. Global Electric Hand Drill Revenue Market Share Forecast by Type



(2023-2028)

Table 88. Global Electric Hand Drill Sales Forecast by Application (2023-2028) & (K Units)

Table 89. Global Electric Hand Drill Sales Market Share Forecast by Application (2023-2028)

Table 90. Global Electric Hand Drill Revenue Forecast by Application (2023-2028) & (\$ Millions)

Table 91. Global Electric Hand Drill Revenue Market Share Forecast by Application (2023-2028)

Table 92. Black & Decker Basic Information, Electric Hand Drill Manufacturing Base, Sales Area and Its Competitors

Table 93. Black & Decker Electric Hand Drill Product Offered

Table 94. Black & Decker Electric Hand Drill Sales (K Units), Revenue (\$ Million), Price (USD/Unit) and Gross Margin (2020-2022)

Table 95. Black & Decker Main Business

Table 96. Black & Decker Latest Developments

Table 97. Bosch Basic Information, Electric Hand Drill Manufacturing Base, Sales Area and Its Competitors

Table 98. Bosch Electric Hand Drill Product Offered

Table 99. Bosch Electric Hand Drill Sales (K Units), Revenue (\$ Million), Price (USD/Unit) and Gross Margin (2020-2022)

Table 100. Bosch Main Business

Table 101. Bosch Latest Developments

Table 102. Craftsman Basic Information, Electric Hand Drill Manufacturing Base, Sales Area and Its Competitors

Table 103. Craftsman Electric Hand Drill Product Offered

Table 104. Craftsman Electric Hand Drill Sales (K Units), Revenue (\$ Million), Price (USD/Unit) and Gross Margin (2020-2022)

Table 105. Craftsman Main Business

Table 106. Craftsman Latest Developments

Table 107. DEWALT Basic Information, Electric Hand Drill Manufacturing Base, Sales Area and Its Competitors

Table 108. DEWALT Electric Hand Drill Product Offered

Table 109. DEWALT Electric Hand Drill Sales (K Units), Revenue (\$ Million), Price (USD/Unit) and Gross Margin (2020-2022)

Table 110. DEWALT Main Business

Table 111. DEWALT Latest Developments

Table 112. Hilti Basic Information, Electric Hand Drill Manufacturing Base, Sales Area and Its Competitors



Table 113. Hilti Electric Hand Drill Product Offered

Table 114. Hilti Electric Hand Drill Sales (K Units), Revenue (\$ Million), Price (USD/Unit)

and Gross Margin (2020-2022)

Table 115. Hilti Main Business

Table 116. Hilti Latest Developments

Table 117. Hitachi Basic Information, Electric Hand Drill Manufacturing Base, Sales

Area and Its Competitors

Table 118. Hitachi Electric Hand Drill Product Offered

Table 119. Hitachi Electric Hand Drill Sales (K Units), Revenue (\$ Million), Price

(USD/Unit) and Gross Margin (2020-2022)

Table 120. Hitachi Main Business

Table 121. Hitachi Latest Developments

Table 122. Makita Basic Information, Electric Hand Drill Manufacturing Base, Sales

Area and Its Competitors

Table 123. Makita Electric Hand Drill Product Offered

Table 124. Makita Electric Hand Drill Sales (K Units), Revenue (\$ Million), Price

(USD/Unit) and Gross Margin (2020-2022)

Table 125. Makita Main Business

Table 126. Makita Latest Developments

Table 127. Metabo Basic Information, Electric Hand Drill Manufacturing Base, Sales

Area and Its Competitors

Table 128. Metabo Electric Hand Drill Product Offered

Table 129. Metabo Electric Hand Drill Sales (K Units), Revenue (\$ Million), Price

(USD/Unit) and Gross Margin (2020-2022)

Table 130. Metabo Main Business

Table 131. Metabo Latest Developments

Table 132. Milwaukee Basic Information, Electric Hand Drill Manufacturing Base, Sales

Area and Its Competitors

Table 133. Milwaukee Electric Hand Drill Product Offered

Table 134. Milwaukee Electric Hand Drill Sales (K Units), Revenue (\$ Million), Price

(USD/Unit) and Gross Margin (2020-2022)

Table 135. Milwaukee Main Business

Table 136. Milwaukee Latest Developments

Table 137. Panasonic Basic Information, Electric Hand Drill Manufacturing Base, Sales

Area and Its Competitors

Table 138. Panasonic Electric Hand Drill Product Offered

Table 139. Panasonic Electric Hand Drill Sales (K Units), Revenue (\$ Million), Price

(USD/Unit) and Gross Margin (2020-2022)

Table 140. Panasonic Main Business



Table 141. Panasonic Latest Developments

Table 142. PORTER-CABLE Basic Information, Electric Hand Drill Manufacturing Base,

Sales Area and Its Competitors

Table 143. PORTER-CABLE Electric Hand Drill Product Offered

Table 144. PORTER-CABLE Electric Hand Drill Sales (K Units), Revenue (\$ Million),

Price (USD/Unit) and Gross Margin (2020-2022)

Table 145. PORTER-CABLE Main Business

Table 146. PORTER-CABLE Latest Developments

Table 147. RIDGID Basic Information, Electric Hand Drill Manufacturing Base, Sales

Area and Its Competitors

Table 148. RIDGID Electric Hand Drill Product Offered

Table 149. RIDGID Electric Hand Drill Sales (K Units), Revenue (\$ Million), Price

(USD/Unit) and Gross Margin (2020-2022)

Table 150. RIDGID Main Business

Table 151. RIDGID Latest Developments

Table 152. RYOBI Basic Information, Electric Hand Drill Manufacturing Base, Sales

Area and Its Competitors

Table 153. RYOBI Electric Hand Drill Product Offered

Table 154. RYOBI Electric Hand Drill Sales (K Units), Revenue (\$ Million), Price

(USD/Unit) and Gross Margin (2020-2022)

Table 155. RYOBI Main Business

Table 156. RYOBI Latest Developments

Table 157. SKIL Basic Information, Electric Hand Drill Manufacturing Base, Sales Area

and Its Competitors

Table 158. SKIL Electric Hand Drill Product Offered

Table 159. SKIL Electric Hand Drill Sales (K Units), Revenue (\$ Million), Price

(USD/Unit) and Gross Margin (2020-2022)

Table 160. SKIL Main Business

Table 161. SKIL Latest Developments



## **List Of Figures**

#### **LIST OF FIGURES**

- Figure 1. Picture of Electric Hand Drill
- Figure 2. Electric Hand Drill Report Years Considered
- Figure 3. Research Objectives
- Figure 4. Research Methodology
- Figure 5. Research Process and Data Source
- Figure 6. Global Electric Hand Drill Sales Growth Rate 2017-2028 (K Units)
- Figure 7. Global Electric Hand Drill Revenue Growth Rate 2017-2028 (\$ Millions)
- Figure 8. Electric Hand Drill Sales by Region (2021 & 2028) & (\$ millions)
- Figure 9. Product Picture of Cable Type Electric Hand Drill
- Figure 10. Product Picture of Wireless Type Electric Hand Drill
- Figure 11. Global Electric Hand Drill Sales Market Share by Type in 2021
- Figure 12. Global Electric Hand Drill Revenue Market Share by Type (2017-2022)
- Figure 13. Electric Hand Drill Consumed in Air Conditioning Installation
- Figure 14. Global Electric Hand Drill Market: Air Conditioning Installation (2017-2022) & (K Units)
- Figure 15. Electric Hand Drill Consumed in Billboard Installation
- Figure 16. Global Electric Hand Drill Market: Billboard Installation (2017-2022) & (K Units)
- Figure 17. Electric Hand Drill Consumed in Furniture Decoration
- Figure 18. Global Electric Hand Drill Market: Furniture Decoration (2017-2022) & (K Units)
- Figure 19. Electric Hand Drill Consumed in Construction Industry
- Figure 20. Global Electric Hand Drill Market: Construction Industry (2017-2022) & (K Units)
- Figure 21. Electric Hand Drill Consumed in Other
- Figure 22. Global Electric Hand Drill Market: Other (2017-2022) & (K Units)
- Figure 23. Global Electric Hand Drill Sales Market Share by Application (2017-2022)
- Figure 24. Global Electric Hand Drill Revenue Market Share by Application in 2021
- Figure 25. Electric Hand Drill Revenue Market by Company in 2021 (\$ Million)
- Figure 26. Global Electric Hand Drill Revenue Market Share by Company in 2021
- Figure 27. Global Electric Hand Drill Sales Market Share by Geographic Region (2017-2022)
- Figure 28. Global Electric Hand Drill Revenue Market Share by Geographic Region in 2021
- Figure 29. Global Electric Hand Drill Sales Market Share by Region (2017-2022)



- Figure 30. Global Electric Hand Drill Revenue Market Share by Country/Region in 2021
- Figure 31. Americas Electric Hand Drill Sales 2017-2022 (K Units)
- Figure 32. Americas Electric Hand Drill Revenue 2017-2022 (\$ Millions)
- Figure 33. APAC Electric Hand Drill Sales 2017-2022 (K Units)
- Figure 34. APAC Electric Hand Drill Revenue 2017-2022 (\$ Millions)
- Figure 35. Europe Electric Hand Drill Sales 2017-2022 (K Units)
- Figure 36. Europe Electric Hand Drill Revenue 2017-2022 (\$ Millions)
- Figure 37. Middle East & Africa Electric Hand Drill Sales 2017-2022 (K Units)
- Figure 38. Middle East & Africa Electric Hand Drill Revenue 2017-2022 (\$ Millions)
- Figure 39. Americas Electric Hand Drill Sales Market Share by Country in 2021
- Figure 40. Americas Electric Hand Drill Revenue Market Share by Country in 2021
- Figure 41. United States Electric Hand Drill Revenue Growth 2017-2022 (\$ Millions)
- Figure 42. Canada Electric Hand Drill Revenue Growth 2017-2022 (\$ Millions)
- Figure 43. Mexico Electric Hand Drill Revenue Growth 2017-2022 (\$ Millions)
- Figure 44. Brazil Electric Hand Drill Revenue Growth 2017-2022 (\$ Millions)
- Figure 45. APAC Electric Hand Drill Sales Market Share by Region in 2021
- Figure 46. APAC Electric Hand Drill Revenue Market Share by Regions in 2021
- Figure 47. China Electric Hand Drill Revenue Growth 2017-2022 (\$ Millions)
- Figure 48. Japan Electric Hand Drill Revenue Growth 2017-2022 (\$ Millions)
- Figure 49. South Korea Electric Hand Drill Revenue Growth 2017-2022 (\$ Millions)
- Figure 50. Southeast Asia Electric Hand Drill Revenue Growth 2017-2022 (\$ Millions)
- Figure 51. India Electric Hand Drill Revenue Growth 2017-2022 (\$ Millions)
- Figure 52. Australia Electric Hand Drill Revenue Growth 2017-2022 (\$ Millions)
- Figure 53. Europe Electric Hand Drill Sales Market Share by Country in 2021
- Figure 54. Europe Electric Hand Drill Revenue Market Share by Country in 2021
- Figure 55. Germany Electric Hand Drill Revenue Growth 2017-2022 (\$ Millions)
- Figure 56. France Electric Hand Drill Revenue Growth 2017-2022 (\$ Millions)
- Figure 57. UK Electric Hand Drill Revenue Growth 2017-2022 (\$ Millions)
- Figure 58. Italy Electric Hand Drill Revenue Growth 2017-2022 (\$ Millions)
- Figure 59. Russia Electric Hand Drill Revenue Growth 2017-2022 (\$ Millions)
- Figure 60. Middle East & Africa Electric Hand Drill Sales Market Share by Country in 2021
- Figure 61. Middle East & Africa Electric Hand Drill Revenue Market Share by Country in 2021
- Figure 62. Egypt Electric Hand Drill Revenue Growth 2017-2022 (\$ Millions)
- Figure 63. South Africa Electric Hand Drill Revenue Growth 2017-2022 (\$ Millions)
- Figure 64. Israel Electric Hand Drill Revenue Growth 2017-2022 (\$ Millions)
- Figure 65. Turkey Electric Hand Drill Revenue Growth 2017-2022 (\$ Millions)
- Figure 66. GCC Country Electric Hand Drill Revenue Growth 2017-2022 (\$ Millions)



Figure 67. Manufacturing Cost Structure Analysis of Electric Hand Drill in 2021

Figure 68. Manufacturing Process Analysis of Electric Hand Drill

Figure 69. Industry Chain Structure of Electric Hand Drill

Figure 70. Channels of Distribution

Figure 71. Distributors Profiles



## I would like to order

Product name: Global Electric Hand Drill Market Growth 2022-2028

Product link: <a href="https://marketpublishers.com/r/G0C3910B803EN.html">https://marketpublishers.com/r/G0C3910B803EN.html</a>

Price: US\$ 3,660.00 (Single User License / Electronic Delivery)

If you want to order Corporate License or Hard Copy, please, contact our Customer

Service:

info@marketpublishers.com

# **Payment**

To pay by Credit Card (Visa, MasterCard, American Express, PayPal), please, click button on product page <a href="https://marketpublishers.com/r/G0C3910B803EN.html">https://marketpublishers.com/r/G0C3910B803EN.html</a>

To pay by Wire Transfer, please, fill in your contact details in the form below:

First name:	
Last name:	
Email:	
Company:	
Address:	
City:	
Zip code:	
Country:	
Tel:	
Fax:	
Your message:	
	**All fields are required
	Custumer signature

Please, note that by ordering from marketpublishers.com you are agreeing to our Terms & Conditions at <a href="https://marketpublishers.com/docs/terms.html">https://marketpublishers.com/docs/terms.html</a>

To place an order via fax simply print this form, fill in the information below and fax the completed form to +44 20 7900 3970